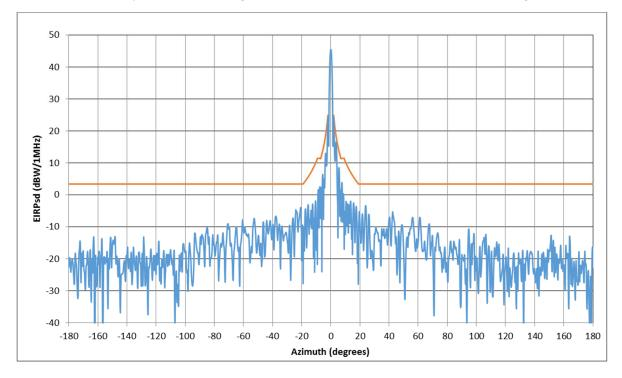
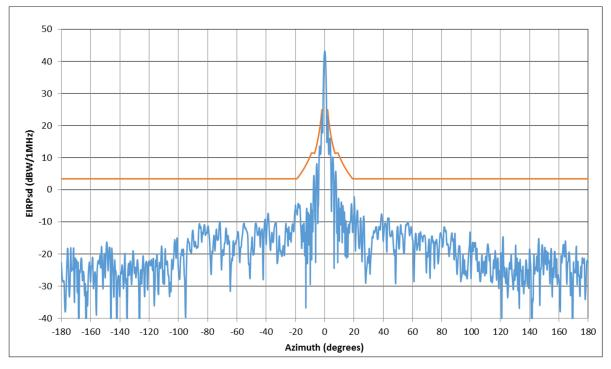
EXHIBIT B

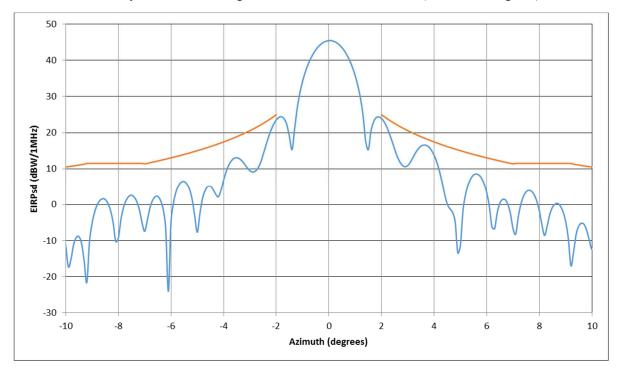
1.0 Panther II 60 Off-Axis EIRP Masks

Co-Pol EIRP density in the Plane Tangent to the GSO Arc 29.5 GHz (-180 to +180 degrees)



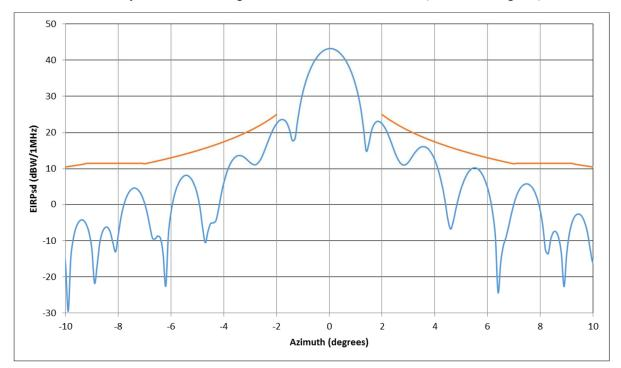
Co-Pol EIRP density in the Plane Tangent to the GSO Arc 30.0 GHz (-180 to +180 degrees)

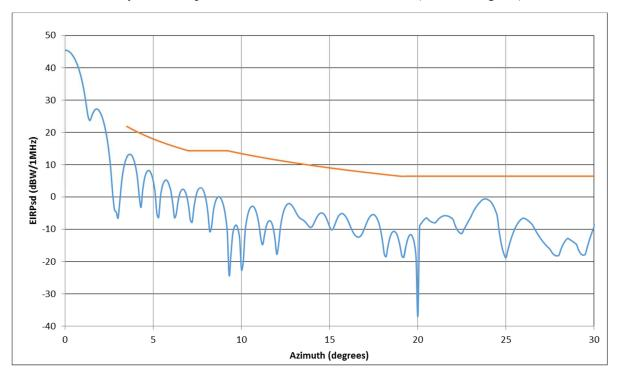




Co-Pol EIRP density in the Plane Tangent to the GSO Arc 29.5 GHz (-10 to +10 degrees)

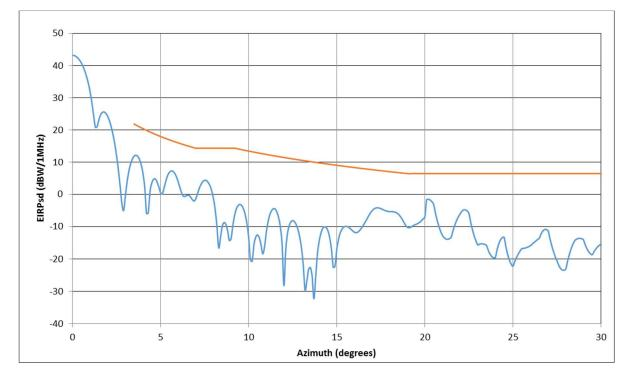
Co-Pol EIRP density in the Plane Tangent to the GSO Arc 30.0 GHZ (-10 to +10 degrees)

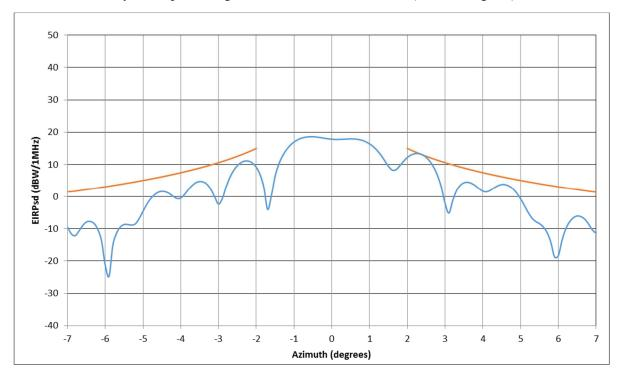




Co-Pol EIRP density in the Perpendicular to the GSO Arc 29.5 GHz (0 to +30 degrees)

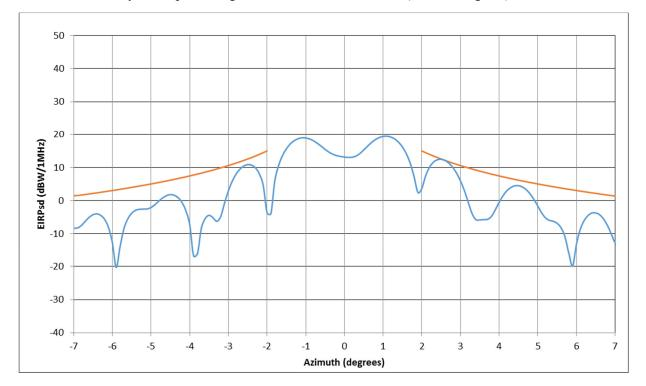
Co-Pol EIRP density in the Perpendicular to the GSO Arc 30.0 GHz (0 to +30 degrees)

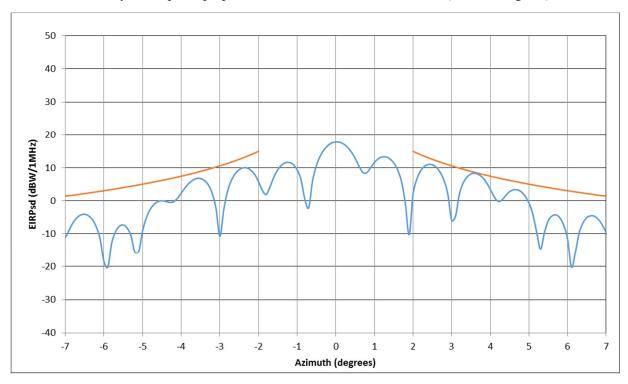




X-Pol EIRP density in the plane tangent to the GSO Arc 29.5 GHZ (-7 to +7 degrees)

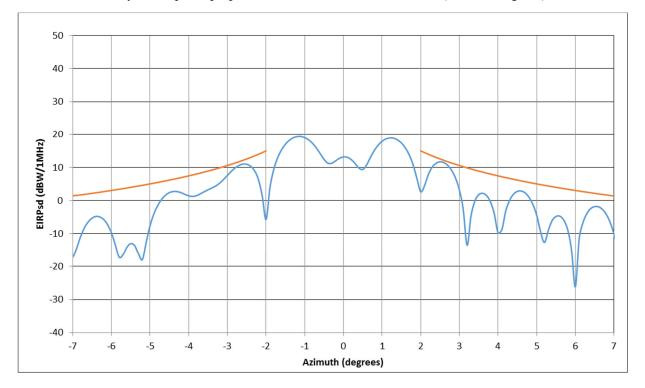
X-Pol EIRP density in the plane tangent to the GSO Arc 30 GHZ (-7 to +7 degrees)



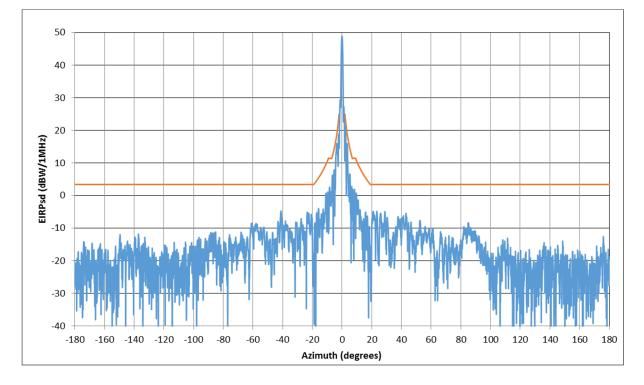


X-Pol EIRP density in the plane perpendicular to the GSO Arc 29.5 GHZ (-7 to +7 degrees)

X-Pol EIRP density in the plane perpendicular to the GSO Arc 30 GHZ (-7 to +7 degrees)

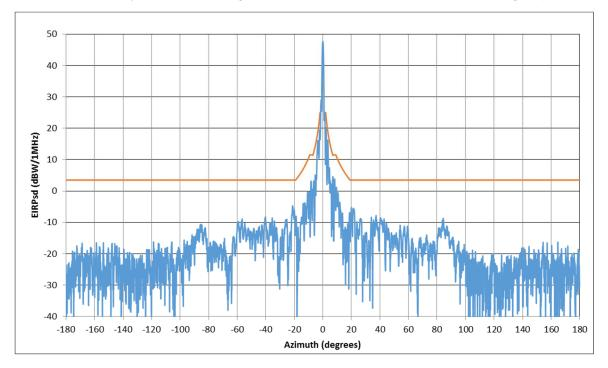


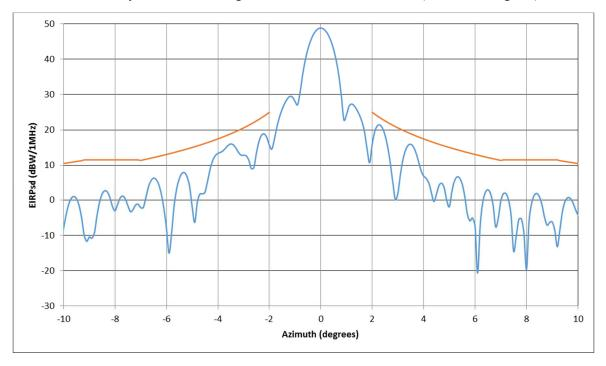
2.0 Panther II 96 Off-Axis EIRP Masks



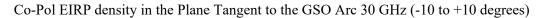
Co-Pol EIRP density in the Plane Tangent to the GSO Arc 29.5 GHz (-180 to +180 degrees)

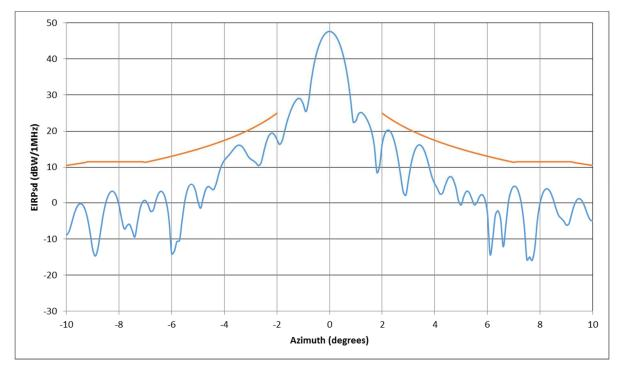
Co-Pol EIRP density in the Plane Tangent to the GSO Arc 30 GHZ (-180 to +180 degrees)

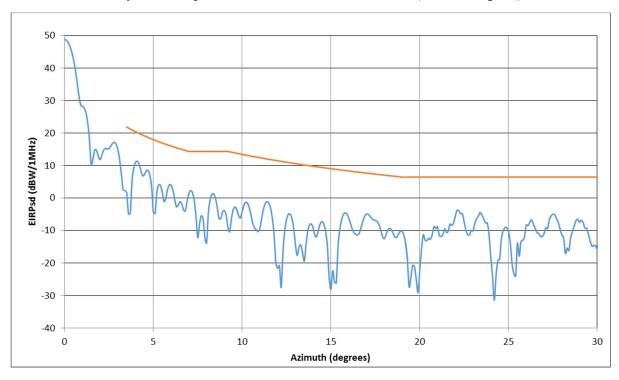




Co-Pol EIRP density in the Plane Tangent to the GSO Arc 29.5 GHz (-10 to +10 degrees)

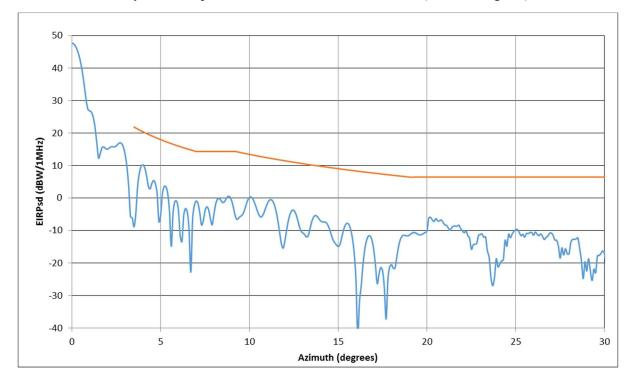


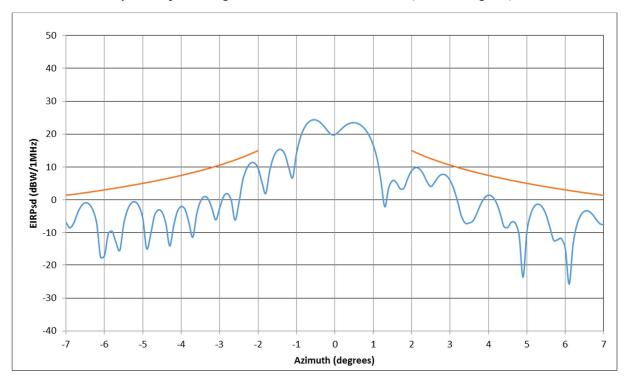




Co-Pol EIRP density in the Perpendicular to the GSO Arc 29.5 GHz (0 to +30 degrees)

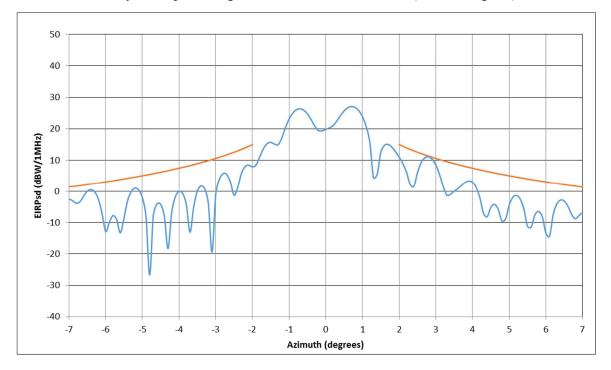
Co-Pol EIRP density in the Perpendicular to the GSO Arc 30.0 GHz (0 to +30 degrees)

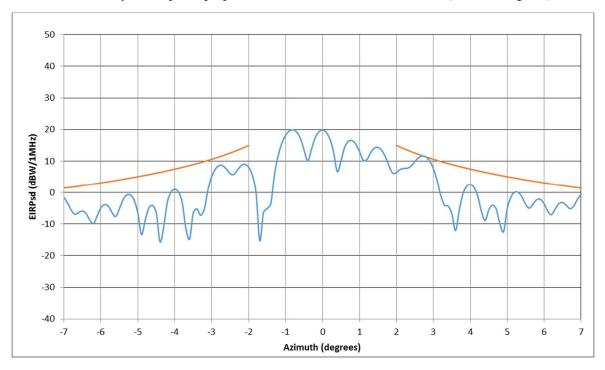




X-Pol EIRP density in the plane tangent to the GSO Arc 29.5 GHZ (-7 to +7 degrees)

X-Pol EIRP density in the plane tangent to the GSO Arc 30.0 GHz (-7 to +7 degrees)





X-Pol EIRP density in the plane perpendicular to the GSO Arc 29.5 GHZ (-7 to +7 degrees)

