18. TEST PHOTOGRAPH	18.	TEST	PHOT	OGRA	(PH
---------------------	-----	------	------	------	-----

See following Attached Pages for setup photographs.

FCC ID: A3LSMS918U	element	ment HAC (RF EMISSIONS) TEST REPORT	
Filename:	Test Dates:	DUT Type:	Dags 100 of 100
1M2209010098-25-R1.A3L	9/26/2022 - 11/3/2022	Portable Handset	Page 100 of 102




Figure 18-1 Ear Reference Point HAC Phantom Alignment




Figure 18-2 HAC Phantom Plane Alignment

FCC ID: A3LSMS918U	element	HAC (RF EMISSIONS) TEST REPORT	Approved by: Managing Director
Filename:	Test Dates:	DUT Type:	Page 101 of 102
1M2209010098-25-R1.A3L	9/26/2022 - 11/3/2022	Portable Handset	Page 101 of 102

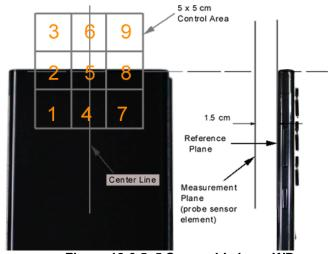


Figure 18-3 5x5 Scan grid above WD (Acoustic Centered Scan Area pictured)



Figure 18-4 E-Field WD Scan overlay (Acoustic Centered Scan Area pictured)

FCC ID: A3LSMS918U	element	HAC (RF EMISSIONS) TEST REPORT	Approved by: Managing Director
Filename:	Test Dates:	DUT Type:	Page 102 of 102
1M2209010098-25-R1.A3L	9/26/2022 - 11/3/2022	Portable Handset	Fage 102 01 102