

WARNING: Important safety instructions. Follow all instructions, since incorrect installation can lead to severe injury

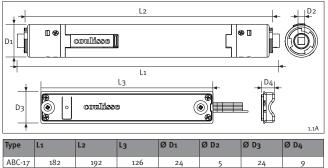
WARNING: Do not make repairs yourself. Do not attempt to open the device or disassemble it. You run the risk of electric shock and voiding the limited warranty. No user-serviceable parts are inside.



## 1. General information

The ABC-17 is a middle motor for the motorisation of the Absolute roman blind system of Collisse 2 mm venetian blinds and 20-2 mm pleated blinds. The motor can be operated with the Collisse remote control only. End positions and favourite positions can be programmed with the remote control. The motor is silent, energy efficient and equipped for the use of batteries as well for the use of solar energy.

## 1.1 General dimensions



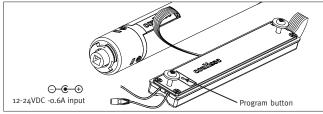
#### 1.2 Performances

21.5	Power supply	Rated Power	Max. lifting weight	Max. Torq - rpm		Max. channels to pair	
ABC-17	12-24VDC	0.6A-7W	4,5 kg	o.8Nm-28 rpm	5°-60°	32 channels	

## 1.3 Compatibility

Туре	Roman blinds	Venetian blind	Pleated blind
ABC-17	35 mm	25 mm	20-25 mm

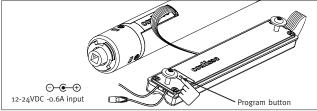
## 1.4 Connectors and buttons



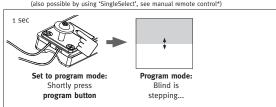
## 2. Programming and operating

2.1 First use

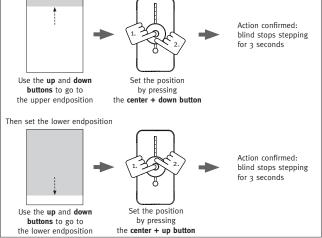
Step 1: Connect the motor to 12 - 24 VDC



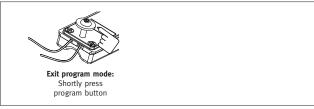
Step 2: Set the blind in program-mode by pushing the program button



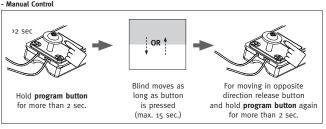
Step 5: Set endpositions (the positions can also be set after first installation) First set the upper endposition



## Step 6: Exit the program-mode by pressing the program button again



## 2.2 Normal use



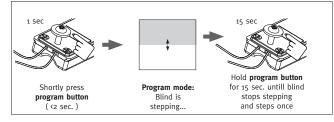
### 2.3 Resetten Reset to factory defaults

1 sec Program mode: Hold **program button** for 10 sec. untill blind Shortly press program button Blind is

stepping

stops stepping

Reset to factory defaults & Erase all paired channels/remo



## 2.4 Additional blind settings

(<2 sec.)

Additional blind settings:	Available
Switch rotation direction	Yes
Favorite position	Yes
BatteryMode/Solar	Yes

We refer to the manual of the Coulisse Remote control to set the additonal blind settings.

# 3. Tips & Troubleshooting

Please check www.coulisse.nl for the latest tips and troubleshooting guide.

## 4. Safety & Cleaning

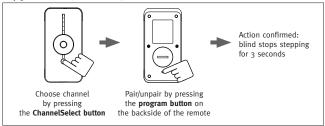
## 4.1 Safetv

- WARNING: Do not make repairs yourself. Do not attempt to open the device or disassemble it. You run the risk of electric shock and voiding the limited warranty. No user-serviceable parts are inside.
- Do not let children play with the blind and/or remote control.
  Only use powersupplies or batteries that comply with the specifications on the motor.
- In case of malfunction, unplug the device or remove the batteries and contact your dealer.
- Take care that the blind can move freely and is not blocked by objects. Take care that the powersupply cable is out of reach for children.
- Do not paint the device.
- Keep the device dry.

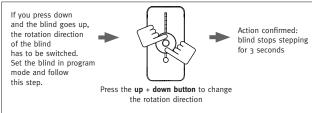
## 4.2 Cleaning

Follow these general rules when cleaning the outside of the device and its components: Make sure the device is unplugged.





#### Step 4: Draairichting veranderen



#### \*Manuals are also available on our website www.coulisse.nl

coulisse

- Use a damp, soft, lint-free cloth, Avoid getting moisture in openings
- Don't use aerosol sprays, solvents, alcohol, or abrasives.

## 5. Service & Support

WARNING: Do not make repairs yourself. Do not attempt to open the device or disassemble it. You run the risk of electric shock and voiding the limited warranty. No user-serviceable parts are inside.

### Online Resources

For the latest information and updated manuals go to www.coulisse.nl.

### Obtaining Warranty Service

First follow the advice in this booklet and then go to your local dealer. If the product appears to be damaged or does not function properly, go to your local dealer for instructions on how to obtain warranty service.

#### Disclaimer

All rights reserved. No part of this publication may be reproduced, stored in a retrieval system, or transmitted, in any form, by any means, electronic

en rights testerent, no part or mis publication may be reproduced, stored in a recrease system, or unsimilarity in any norm, or any many rescaled mechanical, photocopying, recording, digital or otherwise without the written permission of the publisher. Although this munual has been composed with the most care, Coulisse B.V. does not accept any responsibility for damage due to mistakes and/or faults in this manual.

Coulisse B.V. reserves the right to revise the manual and to revise and/or changes its content at any time, without obligation to notify any per or entity of such revisions or changes.

The most recent version replaces older versions of this manual. The most recent version is available at ww.coulisse.nl or contact your Coulisse contact person We invite you to send remarks and comments about this manual to Coulisse at manuals@coulisse.nl.

ABC-17-U\_Ro\_GBo