

Figure 9
Inside of the EUT



Figure 10
Inside of the EUT




Figure 11
Components Side of the PCB



Figure 12
Components Side of the PCB



Figure 13
Components Side of the PCB




Figure 14
Components Side of the PCB




Figure 15
Components Side of the PCB




Figure 16
Components Side of the PCB



Figure 17
Components Side of the PCB




Figure 18
Components Side of the PCB




Figure 19
Components Side of the PCB




Figure 20
Components Side of the PCB




Figure 21
Components Side of the PCB



Figure 22
Components Side of the PCB



Figure 23
Components Side of the PCB




Figure 24
Components Side of the PCB




Figure 25
Components Side of the PCB




Figure 26
Components Side of the PCB



Figure 29
Components Side of the PCB




Figure 30
Speaker




Figure 31
Speaker




Figure 32
Remote



Figure 33
Remote

