

# Appendix A. Test Photos


FCC ID: ZTT-RE2600M Page No. : A1 of A5






# 1. Photographs of Conducted Emissions Test Configuration

Test Mode: Mode 2



**FRONT VIEW** 



**REAR VIEW** 

FCC ID: ZTT-RE2600M Page No. : A2 of A5





# 2. Photographs of Radiated Emissions Test Configuration

Test Configuration:  $9kHz \sim 30MHz$  / Test Mode: Mode 1



**FRONT VIEW** 




**REAR VIEW** 

FCC ID: ZTT-RE2600M Page No. : A3 of A5






Test Configuration: 30MHz~1GHz / Test Mode: Mode 1

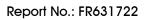


**FRONT VIEW** 




**REAR VIEW** 

FCC ID: ZTT-RE2600M Page No. : A4 of A5





## Test Configuration: Above 1GHz



#### **FRONT VIEW**



### **REAR VIEW**

FCC ID: ZTT-RE2600M Page No. : A5 of A5