TEST PHOTOGRAPHS 17.

See following Attached Pages for setup photographs.

FCC ID: ZNFX525WA	HAC (RF EMISSIONS) TEST REPORT		LG	Approved by: Quality Manager	
Filename:	Test Dates:	DUT Type:		Page 66 of 68	
1M1905300091-10-R1.ZNF	06/24/2019 - 06/27/2019	Portable Handset		rage oo oi oo	




Figure 17-1
Ear Reference Point HAC Phantom Alignment




Figure 17-2 HAC Phantom Plane Alignment

FCC ID: ZNFX525WA	HAC (RF EMISSIONS) TEST REPORT		(LG	Approved by: Quality Manager
Filename:	Test Dates:	DUT Type:		Dogg 67 of 60
1M1905300091-10-R1.ZNF	06/24/2019 - 06/27/2019	Portable Handset		Page 67 of 68

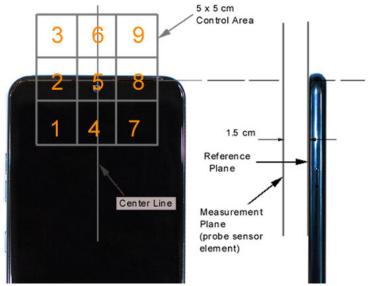


Figure 17-3 5x5 Scan grid above WD (Acoustic Centered scan area pictured)



Figure 17-4 E-Field WD Scan overlay (T-Coil Centered scan area pictured)

FCC ID: ZNFX525WA	HAC (RF EMISSIONS) TEST REPORT		(LG	Approved by: Quality Manager
Filename:	Test Dates:	DUT Type:		Dags 60 of 60
1M1905300091-10-R1.ZNF	06/24/2019 - 06/27/2019	Portable Handset		Page 68 of 68