

Report No.: ZR/2019/6003806

# **Appendix D**

### **Photographs**

- 1. SAR measurement System
- 2. Photographs of Tissue Simulate Liquid
- 3. Photographs of EUT test position
- 4. EUT Constructional Details






Report No.: ZR/2019/6003806

#### 1. SAR measurement System







### SGS-CSTC Standards Technical Services Co., Ltd. Shenzhen Branch

Report No.: ZR/2019/6003806

#### 2. Photographs of Tissue Simulate Liquid

Photo 1: Tissue Simulant Liquid for Head 750 Photo 2: Tissue Simulant Liquid for Head 835 Photo 3: Tissue Simulant Liquid for Head 1750 Photo 4: Tissue Simulant Liquid for Head 1900 Photo 5: Tissue Simulant Liquid for Head 2450 Photo 6: Tissue Simulant Liquid for Head 2600



### SGS-CSTC Standards Technical Services Co., Ltd. Shenzhen Branch

Report No.: ZR/2019/6003806

3. Photographs of EUT test position

Photo 7: Left touch cheek

Photo 8: Left tilted 15 degree




Photo 9: Right touch cheek





Photo 11: Front side 10mm

Photo 12: Back side 10mm








### SGS-CSTC Standards Technical Services Co., Ltd. Shenzhen Branch

Report No.: ZR/2019/6003806





## **SGS-CSTC Standards Technical Services Co., Ltd. Shenzhen Branch**

Report No.: ZR/2019/6003806

#### 4. EUT Constructional Details

