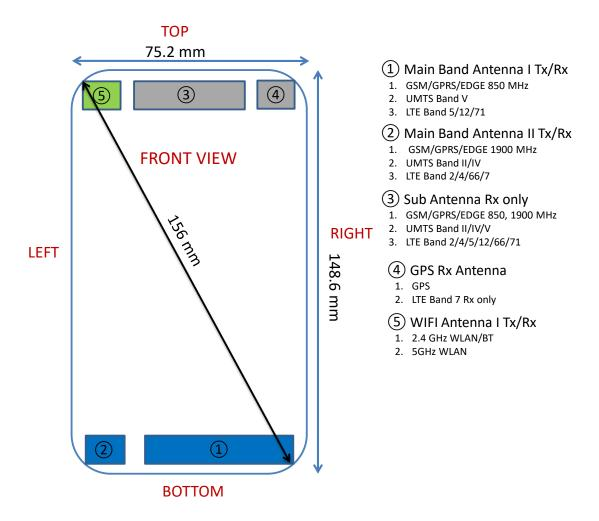
## APPENDIX F: DUT ANTENNA DIAGRAM & SAR TEST SETUP PHOTOGRAPHS


	FCC ID ZNFX410TK		SAR EVALUATION REPORT	🕒 LG	Approved by: Quality Manager
	Test Dates:	DUT Type:			APPENDIX F:
	02/07/18 - 02/26/18	Portable Handset			Page 1 of 8
© 201	8 PCTEST Engineering Laboratory,	Inc.			REV 20.07 M 01/30/2018



Note: Exact antenna dimensions and separation distances are shown in the Technical Descriptions in the FCC Filing.

Figure F-1 DUT Antenna Locations

	FCC ID ZNFX410TK		SAR EVALUATION REPORT	🕒 LG	Approved by: Quality Manager
	Test Dates:	DUT Type:			APPENDIX F:
	02/07/18 - 02/26/18	Portable Handset			Page 2 of 8
© 201	8 PCTEST Engineering Laboratory,	Inc.			REV 20.07 M 01/30/2018



SAR Test Setup Photo 1: Right Cheek



SAR Test Setup Photo 2: Right Tilt

	FCC ID ZNFX410TK		SAR EVALUATION REPORT	🕒 LG	Approved by: Quality Manager
	Test Dates:	DUT Type:			APPENDIX F:
	02/07/18 - 02/26/18	Portable Handset			Page 3 of 8
© 201	8 PCTEST Engineering Laboratory,	Inc.			REV 20.07 M 01/30/2018




SAR Test Setup Photo 3: Left Cheek



SAR Test Setup Photo 4: Left Tilt

	FCC ID ZNFX410TK		SAR EVALUATION REPORT	🕒 LG	Approved by: Quality Manager
	Test Dates:	DUT Type:			APPENDIX F:
	02/07/18 - 02/26/18	Portable Handset			Page 4 of 8
© 201	8 PCTEST Engineering Laboratory,	Inc.			REV 20.07 M 01/30/2018



SAR Test Setup Photo 5: Back at 1.0 cm



SAR Test Setup Photo 6: Front at 1.0 cm

	FCC ID ZNFX410TK		SAR EVALUATION REPORT	🕒 LG	Approved by: Quality Manager
	Test Dates:	DUT Type:			APPENDIX F:
	02/07/18 - 02/26/18	Portable Handset			Page 5 of 8
© 201	8 PCTEST Engineering Laboratory,	Inc.			REV 20.07 M 01/30/2018




SAR Test Setup Photo 7: Top at 1.0 cm



SAR Test Setup Photo 8: Bottom at 1.0 cm

	FCC ID ZNFX410TK		SAR EVALUATION REPORT	🕒 LG	Approved by: Quality Manager
	Test Dates:	DUT Type:			APPENDIX F:
	02/07/18 - 02/26/18	Portable Handset			Page 6 of 8
© 201	8 PCTEST Engineering Laboratory,	Inc.			REV 20.07 M 01/30/2018



SAR Test Setup Photo 9: Right at 1.0 cm



SAR Test Setup Photo 10: Left at 1.0 cm

	FCC ID ZNFX410TK		SAR EVALUATION REPORT	🕒 LG	Approved by: Quality Manager
	Test Dates:	DUT Type:			APPENDIX F:
	02/07/18 - 02/26/18	Portable Handset			Page 7 of 8
© 201	© 2018 PCTEST Engineering Laboratory, Inc.				REV 20.07 M 01/30/2018



SAR Test Setup Photo 11: Vertical and Horizontal Reference Lines

	FCC ID ZNFX410TK		SAR EVALUATION REPORT	🕒 LG	Approved by: Quality Manager
	Test Dates:	DUT Type:			APPENDIX F:
	02/07/18 - 02/26/18	Portable Handset			Page 8 of 8
© 201	8 PCTEST Engineering Laboratory, I	nc.			REV 20.07 M 01/30/2018