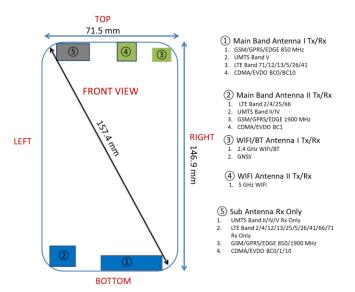

## APPENDIX F: DUT ANTENNA DIAGRAM & SAR TEST SETUP PHOTOGRAPHS

	FCC ID: ZNFX320TA		SAR EVALUATION REPORT	💽 LG	Approved by: Quality Manager
	Test Dates:	DUT Type:			APPENDIX F:
	06/12/19 - 07/07/19	Portable Handset			Page 1 of 8
© 201	019 PCTEST Engineering Laboratory, Inc.				REV 21.3 M 02/15/2019



Note: Exact antenna dimensions and separation distances are shown in the Technical Descriptions in the FCC Filing.

Figure F-1 DUT Antenna Locations




## SAR Test Setup Photo 1 – Right Cheek

FCC ID: ZNFX320TA		SAR EVALUATION REPORT	🕒 LG	Approved by: Quality Manager
Test Dates:	DUT Type:			APPENDIX F:
06/12/19 - 07/07/19	Portable Handset			Page 2 of 8
19 PCTEST Engineering Laboratory, Inc.				REV 21.3 M 02/15/2019



SAR Test Setup Photo 2 – Right Tilt




SAR Test Setup Photo 3 – Left Cheek

	FCC ID: ZNFX320TA		SAR EVALUATION REPORT	🕒 LG	Approved by: Quality Manager
	Test Dates:	DUT Type:			APPENDIX F:
	06/12/19 - 07/07/19	Portable Handset			Page 3 of 8
© 201	© 2019 PCTEST Engineering Laboratory, Inc.				REV 21.3 M 02/15/2019



SAR Test Setup Photo 4 – Left Tilt



SAR Test Setup Photo 5 – Back Side at 10mm

	FCC ID: ZNFX320TA		SAR EVALUATION REPORT	🕕 LG	Approved by: Quality Manager
	Test Dates:	DUT Type:			APPENDIX F:
	06/12/19 - 07/07/19	Portable Handset			Page 4 of 8
© 201	© 2019 PCTEST Engineering Laboratory, Inc.				REV 21.3 M 02/15/2019



SAR Test Setup Photo 6 – Front Side at 10mm



SAR Test Setup Photo 7 - Top Edge at 10mm

	FCC ID: ZNFX320TA		SAR EVALUATION REPORT	🕒 LG	Approved by: Quality Manager
	Test Dates:	DUT Type:			APPENDIX F:
	06/12/19 - 07/07/19	Portable Handset			Page 5 of 8
© 201	© 2019 PCTEST Engineering Laboratory, Inc.				REV 21.3 M 02/15/2019



SAR Test Setup Photo 8 – Bottom Edge at 10mm




SAR Test Setup Photo 9 – Right Edge at 10mm

	FCC ID: ZNFX320TA		SAR EVALUATION REPORT	🕒 LG	Approved by: Quality Manager
	Test Dates:	DUT Type:			APPENDIX F:
	06/12/19 - 07/07/19	Portable Handset			Page 6 of 8
© 201	© 2019 PCTEST Engineering Laboratory, Inc.				



SAR Test Setup Photo 10 – Left Edge at 10mm

	FCC ID: ZNFX320TA		SAR EVALUATION REPORT	🕒 LG	Approved by: Quality Manager
	Test Dates:	DUT Type:			APPENDIX F:
	06/12/19 - 07/07/19	Portable Handset			Page 7 of 8
© 20′	© 2019 PCTEST Engineering Laboratory, Inc.				REV 21.3 M 02/15/2019



SAR Test Setup Photo 11 – Horizontal and Vertical Reference Lines

	FCC ID: ZNFX320TA		SAR EVALUATION REPORT	🕒 LG	Approved by: Quality Manager
	Test Dates:	DUT Type:			APPENDIX F:
	06/12/19 - 07/07/19	Portable Handset			Page 8 of 8
© 201	© 2019 PCTEST Engineering Laboratory, Inc.				REV 21.3 M 02/15/2019