16. TEST SETUP PHOTOGRAPHS

FCC ID: ZNFX220PM	PCTEST INCIDENT LABORATORY, 14C.	HAC (T-COIL) TEST REPORT	① LG	Approved by: Quality Manager
Filename:	Test Dates:	DUT Type:		Page 79 of 81
1M1809240182-02.ZNF	9/28/2018 - 10/04/2018	Portable Handset		




Figure 16-1
Test Setup for Wireless Device




Figure 16-2 Test Setup for Wireless Device

FCC ID: ZNFX220PM	PCTEST:	HAC (T-COIL) TEST REPORT	① LG	Approved by: Quality Manager
Filename:	Test Dates:	DUT Type:		Page 80 of 81
1M1809240182-02.ZNF	9/28/2018 - 10/04/2018	Portable Handset		




Figure 16-3
T-Coil Scan Overlay Magnetic Field Distributions

Note: Final measurement locations are indicated by a cursor on the contour plots. The VoLTE over IMS Axial measurement location is indicated by a blue cursor.

FCC ID: ZNFX220PM	INCINETAINE LABORATORS, INC.	HAC (T-COIL) TEST REPORT	① LG	Approved by: Quality Manager
Filename:	Test Dates:	DUT Type:		Page 81 of 81
1M1809240182-02.ZNF	9/28/2018 - 10/04/2018	Portable Handset		

© 2018 PCTEST Engineering Laboratory, Inc.

REV 3.2.M 04/17/2018