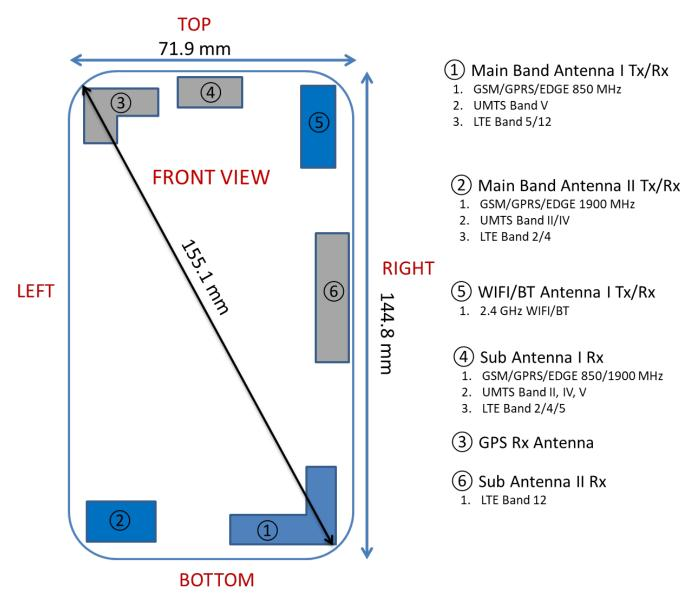
## APPENDIX F: DUT ANTENNA DIAGRAM & SAR TEST SETUP PHOTOGRAPHS


	FCC ID ZNFX210APM		SAR EVALUATION REPORT	🕕 LG	Approved by: Quality Manager
	Test Dates:	DUT Type:			APPENDIX F:
	11/08/17 - 11/18/17	Portable Handset			Page 1 of 8
© 201	7 PCTEST Engineering Laboratory, I	nc.			REV 20.04 M 11/01/2017



Note: Exact antenna dimensions and separation distances are shown in the Technical Descriptions in the FCC Filing.

Figure F-1 DUT Antenna Locations

	FCC ID ZNFX210APM		SAR EVALUATION REPORT	🕕 LG	Approved by: Quality Manager
	Test Dates:	DUT Type:			APPENDIX F:
	11/08/17 - 11/18/17	Portable Handset			Page 2 of 8
© 201	7 PCTEST Engineering Laboratory, I	nc.			REV 20.04 M 11/01/2017




SAR Test Setup Photo 1: Right Cheek




SAR Test Setup Photo 2: Right Tilt

	FCC ID ZNFX210APM		SAR EVALUATION REPORT	🕕 LG	Approved by: Quality Manager
	Test Dates:	DUT Type:			APPENDIX F:
	11/08/17 - 11/18/17	Portable Handset			Page 3 of 8
© 201	© 2017 PCTEST Engineering Laboratory, Inc.				




SAR Test Setup Photo 3: Left Cheek



SAR Test Setup Photo 4: Left Tilt

	FCC ID ZNFX210APM		SAR EVALUATION REPORT	🕕 LG	Approved by: Quality Manager
	Test Dates:	DUT Type:			APPENDIX F:
	11/08/17 - 11/18/17	Portable Handset			Page 4 of 8
© 20′	© 2017 PCTEST Engineering Laboratory, Inc.				REV 20.04 M 11/01/2017



SAR Test Setup Photo 5: Back Side at 1.0 cm




SAR Test Setup Photo 6: Front Side at 1.0 cm

	FCC ID ZNFX210APM		SAR EVALUATION REPORT	🕕 LG	Approved by: Quality Manager
	Test Dates:	DUT Type:			APPENDIX F:
	11/08/17 - 11/18/17	Portable Handset			Page 5 of 8
© 201	© 2017 PCTEST Engineering Laboratory, Inc.				REV 20.04 M 11/01/2017




SAR Test Setup Photo 7: Top Edge at 1.0 cm




SAR Test Setup Photo 8: Bottom Edge at 1.0 cm

	FCC ID ZNFX210APM		SAR EVALUATION REPORT	💽 LG	Approved by: Quality Manager
	Test Dates:	DUT Type:			APPENDIX F:
	11/08/17 - 11/18/17	Portable Handset			Page 6 of 8
© 201	© 2017 PCTEST Engineering Laboratory, Inc.				REV 20.04 M 11/01/2017



SAR Test Setup Photo 9: Right Edge at 1.0 cm



SAR Test Setup Photo 10: Left Edge at 1.0 cm

	FCC ID ZNFX210APM		SAR EVALUATION REPORT	🕕 LG	Approved by: Quality Manager
	Test Dates:	DUT Type:			APPENDIX F:
	11/08/17 - 11/18/17	Portable Handset			Page 7 of 8
© 201	© 2017 PCTEST Engineering Laboratory, Inc.				



SAR Test Setup Photo 11: Vertical and Horizontal Reference Lines

	FCC ID ZNFX210APM		SAR EVALUATION REPORT	🕕 LG	Approved by: Quality Manager
	Test Dates:	DUT Type:			APPENDIX F:
	11/08/17 - 11/18/17	Portable Handset			Page 8 of 8
© 201	7 PCTEST Engineering Laboratory, I	nc.			REV 20.04 M 11/01/2017