## **External Photos** 17.


Front View of the DUT




Rear View of the DUT



TEL: (510) 771-1000 FAX: (510) 661-0888 This report shall not be reproduced except in full, without the written approval of UL CCS.







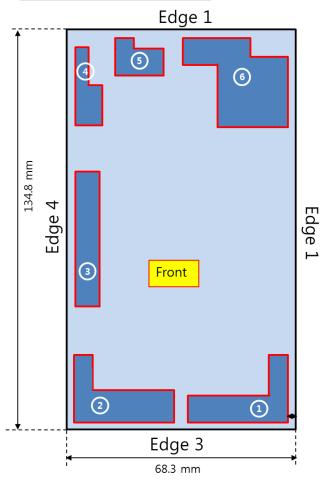


FORM NO: CCSUP4031G

ENICIA STREET, FREMONT, CA 94538, USA TEL: (510) 771-1000 FAX: (510) 661-0888 This report shall not be reproduced except in full, without the written approval of UL CCS.

## 18. Antenna Locations & Separation Distances

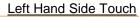





A 4	NAI -	Dl	
Antenna	Mode	Band	
1	CDMA	1X BC0 Tx, Rx	
	CDMA	1X BC1 Tx, Rx	
	CDMA	EVDO BC0 2 <sup>nd</sup> Rx	
	CDMA	EVDO BC0 2 <sup>nd</sup> Rx	
	GSM	GSM850 Tx, Rx	
	GSM	GSM900 Tx, Rx	
	GSM	GSM1800 Tx, Rx	
	GSM	GSM1900 Tx, Rx	
	W-CDMA	B2 2 <sup>nd</sup> Rx	
2	LTE	B13 Tx, Rx	
	CDMA EVDO BC1 T:		
	W-CDMA	B2 Tx	
3	LTE	B13 2 <sup>nd</sup> Rx	
4	CDMA	EVDO BC1 Rx	
	W-CDMA	B2 Rx	
(5)	Bluetooth	2.4GHz	
	Wi-Fi	2.4GHz	
	Wi-Fi	5GHz	
6	CDMA	EVDO BC0 Tx, Rx	
	GPS	1575.42MHz	


Antennas	Physical Separation Distance (mm)						
	Ant ①	Ant ②	Ant ③	Ant ④	Ant ⑤	Ant ⑥	
Ant ①		4.5 mm	41.5 mm	103 mm	110 mm	90 mm	
Ant ②	4.5 mm		20 mm	87.5 mm	105 mm	100 mm	
Ant ③	41.5 mm	20 mm		21.5 mm	39 mm	45 mm	
Ant ④	103 mm	87.5 mm	21.5 mm		5 mm	31.4 mm	
Ant ⑤	110 mm	105 mm	39 mm	5 mm		5.5 mm	
Ant ⑥	90 mm	100 mm	45 mm	31.4 mm	5.5 mm		

## 19. **Setup Photos**










FAX: (510) 661-0888

Left Hand Side Tilt (15°)




Right Hand Side Touch



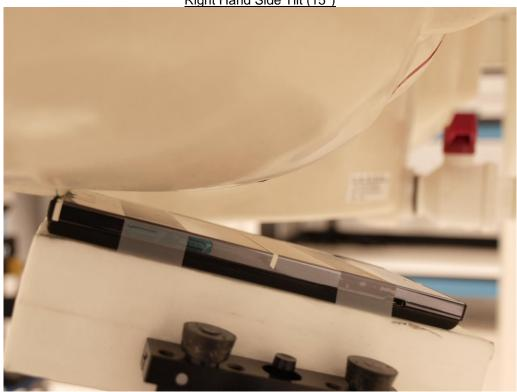
FORM NO: CCSUP4031G

47173 BENICIA STREET, FREMONT, CA 94538, USA TEL: (510) 771-1000 FAX: (510) 661-0888 This report shall not be reproduced except in full, without the written approval of UL CCS.

Right Hand Side Touch (with Wireless Charging Battery Cover)



Right Hand Side Tilt (15°)




47173 BENICIA STREET, FREMONT, CA 94538, USA TEL: (510) 771-1000 FAX: (510) 661-0888 This report shall not be reproduced except in full, without the written approval of UL CCS.

Right Hand Side Tilt (15°) (with Wireless Charging Battery Cover)



Body & Hotspot - Rear with 10 mm Separation



47173 BENICIA STREET, FREMONT, CA 94538, USA TEL: (510) 771-1000 FAX: (510) 6

This report shall not be reproduced except in full, without the written approval of UL CCS. FAX: (510) 661-0888

Body & Hotspot - Rear with 10 mm Separation (with Wireless Charging Battery Cover)




Body - Rear with 10 mm Separation (with Headset)



Body & Hotspot - Front with 10 mm Separation



Hotspot - Edge 1 with 10 mm Separation




Hotspot – Edge 1 with 10 mm Separation (with Wireless Charge)




Hotspot - Edge 2 with 10 mm Separation







Hotspot - Edge 4 with 10 mm Separation



**END OF REPORT** 

FORM NO: CCSUP4031G

47173 BENICIA STREET, FREMONT, CA 94538, USA TEL: (510) 771-1000 FAX: (510) 661-0888 This report shall not be reproduced except in full, without the written approval of UL CCS.