

# **15. SETUP PHOTOS**

### ANTENNA PORT CONDUCTED RF MEASUREMENT SETUP




## RADIATED RF MEASUREMENT SETUP (BELOW 1 GHz)




Page 178 of 183


UL VERIFICATION SERVICES INC. FORM NO: CCSUP4701J 47173 BENICIA STREET, FREMONT, CA 94538, USA TEL: (510) 771-1000 FAX: (510) 661-0888 This report shall not be reproduced except in full, without the written approval of UL Verification Services Inc.




# RADIATED RF MEASUREMENT SETUP (ABOVE 1 GHz)




Page 179 of 183




# RADIATED RF MEASUREMENT SETUP FOR PORTABLE CONFIGURATION




Page 180 of 183






Page 181 of 183

#### POWERLINE CONDUCTED EMISSIONS MEASUREMENT SETUP





Page 182 of 183

#### **DYNAMIC FREQUENCY SELECTION MEASUREMENT SETUP**





# **END REPORT**

Page 183 of 183