15. TEST SETUP PHOTOGRAPHS

FCC ID: ZNFVS500	PCTEST*	HAC (T-COIL) TEST REPORT	① LG	Reviewed by: Quality Manager
Filename:	Test Dates:	EUT Type:		Page 72 of 74
0Y1604010660.ZNF	04/06/2016 - 04/08/2016	Portable Handset		Page 12 01 14




Figure 15-1 Test Setup for Wireless Device





Figure 15-2
Test Setup for Wireless Device

FCC ID: ZNFVS500	PCTEST*	HAC (T-COIL) TEST REPORT	LG	Reviewed by: Quality Manager
Filename:	Test Dates:	EUT Type:		Page 73 of 74
0Y1604010660.ZNF	04/06/2016 - 04/08/2016	Portable Handset		





Axial Radial (Transverse)

Figure 15-3 T-Coil Scan Overlay Magnetic Field Distributions

Note: Final measurement locations are indicated by a cursor on the contour plots.

FCC ID: ZNFVS500	PCTEST*	HAC (T-COIL) TEST REPORT	① LG	Reviewed by: Quality Manager
Filename:	Test Dates:	EUT Type:		Page 74 of 74
0Y1604010660.ZNF	04/06/2016 - 04/08/2016	Portable Handset		Fage 14 01 14

© 2016 PCTEST Engineering Laboratory, Inc.

REV 3.1.M 12/9/2015