APPENDIX C: PROBE CALIBRATION

Calibration Laboratory of Schmid & Partner Engineering AG Zeughausstrasse 43, 8004 Zurich, Switzerland





S Schweizerischer Kalibrierdienst
Service suisse d'étalonnage
Servizio svizzero di taratura
S Wiss Calibration Service

Accreditation

Accreditation No.: SCS 0108

Accredited by the Swiss Accreditation Service (SAS)

The Swiss Accreditation Service is one of the signatories to the EA

Multilateral Agreement for the recognition of calibration certificates

Client

PC Test

Certificate No: D750V3-1034_May17

CALIBRATION CERTIFICATE

Object

D750V3 - SN:1034

Calibration procedure(s)

QA CAL-05.v9

Calibration procedure for dipole validation kits above 700 MHz

05-23-2017

Calibration date:

May 11, 2017

This calibration certificate documents the traceability to national standards, which realize the physical units of measurements (SI). The measurements and the uncertainties with confidence probability are given on the following pages and are part of the certificate.

All calibrations have been conducted in the closed laboratory facility: environment temperature (22 ± 3)°C and humidity < 70%.

Calibration Equipment used (M&TE critical for calibration)

Primary Standards	ID #	Cal Date (Certificate No.)	Scheduled Calibration
Power meter NRP	SN: 104778	04-Apr-17 (No. 217-02521/02522)	Apr-18
Power sensor NRP-Z91	SN: 103244	04-Apr-17 (No. 217-02521)	Apr-18
Power sensor NRP-Z91	SN: 103245	04-Apr-17 (No. 217-02522)	Apr-18
Reference 20 dB Attenuator	SN: 5058 (20k)	07-Apr-17 (No. 217-02528)	Apr-18
Type-N mismatch combination	SN: 5047.2 / 06327	07-Apr-17 (No. 217-02529)	Apr-18
Reference Probe EX3DV4	SN: 7349	31-Dec-16 (No. EX3-7349_Dec16)	Dec-17
DAE4	SN: 601	28-Mar-17 (No. DAE4-601_Mar17)	Mar-18
Secondary Standards	ID#	Check Date (in house)	Scheduled Check
Power meter EPM-442A	SN: GB37480704	07-Oct-15 (in house check Oct-16)	Iл house check: Oct-18
Power sensor HP 8481A	SN: US37292783	07-Oct-15 (in house check Oct-16)	In house check: Oct-18
Power sensor HP 8481A	SN: MY41092317	07-Oct-15 (in house check Oct-16)	In house check: Oct-18
RF generator R&S SMT-06	SN: 100972	15-Jun-15 (in house check Oct-16)	In house check: Oct-18
Network Analyzer HP 8753E	SN: US37390585	18-Oct-01 (in house check Oct-16)	In house check: Oct-17
	Name	Function	Signature
Calibrated by:	Johannes Kurikka	Laboratory Technician	Jun lu
Approved by:	Katja Pokovic	Technical Manager	10uc

Issued: May 11, 2017

This calibration certificate shall not be reproduced except in full without written approval of the laboratory.

Calibration Laboratory of

Schmid & Partner Engineering AG Zeughausstrasse 43, 8004 Zurich, Switzerland





S

Schweizerischer Kalibrierdienst Service suisse d'étalonnage C Servizio svizzero di taratura S **Swiss Calibration Service**

Accreditation No.: SCS 0108

Accredited by the Swiss Accreditation Service (SAS) The Swiss Accreditation Service is one of the signatories to the EA Multilateral Agreement for the recognition of calibration certificates

Glossary:

TSL

tissue simulating liquid

ConvF

sensitivity in TSL / NORM x,y,z

N/A

not applicable or not measured

Calibration is Performed According to the Following Standards:

- a) IEEE Std 1528-2013, "IEEE Recommended Practice for Determining the Peak Spatial-Averaged Specific Absorption Rate (SAR) in the Human Head from Wireless Communications Devices: Measurement Techniques", June 2013
- b) IEC 62209-1, "Procedure to measure the Specific Absorption Rate (SAR) for hand-held devices used in close proximity to the ear (frequency range of 300 MHz to 3 GHz)", February 2005
- c) IEC 62209-2, "Procedure to determine the Specific Absorption Rate (SAR) for wireless communication devices used in close proximity to the human body (frequency range of 30 MHz to 6 GHz)", March 2010
- d) KDB 865664, "SAR Measurement Requirements for 100 MHz to 6 GHz"

Additional Documentation:

e) DASY4/5 System Handbook

Methods Applied and Interpretation of Parameters:

- Measurement Conditions: Further details are available from the Validation Report at the end of the certificate. All figures stated in the certificate are valid at the frequency indicated.
- Antenna Parameters with TSL: The dipole is mounted with the spacer to position its feed point exactly below the center marking of the flat phantom section, with the arms oriented parallel to the body axis.
- Feed Point Impedance and Return Loss: These parameters are measured with the dipole positioned under the liquid filled phantom. The impedance stated is transformed from the measurement at the SMA connector to the feed point. The Return Loss ensures low reflected power. No uncertainty required.
- Electrical Delay: One-way delay between the SMA connector and the antenna feed point. No uncertainty required.
- SAR measured: SAR measured at the stated antenna input power.
- SAR normalized: SAR as measured, normalized to an input power of 1 W at the antenna connector.
- SAR for nominal TSL parameters: The measured TSL parameters are used to calculate the nominal SAR result.

The reported uncertainty of measurement is stated as the standard uncertainty of measurement multiplied by the coverage factor k=2, which for a normal distribution corresponds to a coverage probability of approximately 95%.

Measurement Conditions

DASY system configuration, as far as not given on page 1.

DASY Version	DASY5	V52.10.0
Extrapolation	Advanced Extrapolation	
Phantom	Modular Flat Phantom	
Distance Dipole Center - TSL	15 mm	with Spacer
Zoom Scan Resolution	dx, dy , $dz = 5 mm$	
Frequency	750 MHz ± 1 MHz	

Head TSL parameters
The following parameters and calculations were applied.

	Temperature	Permittivity	Conductivity
Nominal Head TSL parameters	22.0 °C	41.9	0.89 mho/m
Measured Head TSL parameters	(22.0 ± 0.2) °C	41.0 ± 6 %	0.91 mho/m ± 6 %
Head TSL temperature change during test	< 0.5 °C		

SAR result with Head TSL

SAR averaged over 1 cm³ (1 g) of Head TSL	Condition	
SAR measured	250 mW input power	2.10 W/kg
SAR for nominal Head TSL parameters	normalized to 1W	8.22 W/kg ± 17.0 % (k=2)

SAR averaged over 10 cm ³ (10 g) of Head TSL	condition	
SAR measured	250 mW input power	1.37 W/kg
SAR for nominal Head TSL parameters	normalized to 1W	5.39 W/kg ± 16.5 % (k=2)

Body TSL parameters

The following parameters and calculations were applied.

	Temperature	Permittivity	Conductivity
Nominal Body TSL parameters	22.0 °C	55.5	0.96 mho/m
Measured Body TSL parameters	(22.0 ± 0.2) °C	55.3 ± 6 %	0.96 mho/m ± 6 %
Body TSL temperature change during test	< 0.5 °C		

SAR result with Body TSL

SAR averaged over 1 cm ³ (1 g) of Body TSL	Condition	
SAR measured	250 mW input power	2.18 W/kg
SAR for nominal Body TSL parameters	normalized to 1W	8.71 W/kg ± 17.0 % (k=2)

SAR averaged over 10 cm ³ (10 g) of Body TSL	condition	
SAR measured	250 mW input power	1.44 W/kg
SAR for nominal Body TSL parameters	normalized to 1W	5.76 W/kg ± 16.5 % (k=2)

Certificate No: D750V3-1034_May17

Appendix (Additional assessments outside the scope of SCS 0108)

Antenna Parameters with Head TSL

Impedance, transformed to feed point	55.6 Ω + 0.9 jΩ
Return Loss	- 25.4 dB

Antenna Parameters with Body TSL

Impedance, transformed to feed point	50.4 Ω - 2.5 jΩ
Return Loss	- 32.0 dB

General Antenna Parameters and Design

	1000
Electrical Delay (one direction)	1.033 ns

After long term use with 100W radiated power, only a slight warming of the dipole near the feedpoint can be measured.

The dipole is made of standard semirigid coaxial cable. The center conductor of the feeding line is directly connected to the second arm of the dipole. The antenna is therefore short-circuited for DC-signals. On some of the dipoles, small end caps are added to the dipole arms in order to improve matching when loaded according to the position as explained in the "Measurement Conditions" paragraph. The SAR data are not affected by this change. The overall dipole length is still according to the Standard.

No excessive force must be applied to the dipole arms, because they might bend or the soldered connections near the feedpoint may be damaged.

Additional EUT Data

Manufactured by	SPEAG
Manufactured on	July 06, 2011

Certificate No: D750V3-1034_May17

DASY5 Validation Report for Head TSL

Date: 11.05.2017

Test Laboratory: SPEAG, Zurich, Switzerland

DUT: Dipole 750 MHz; Type: D750V3; Serial: D750V3 - SN:1034

Communication System: UID 0 - CW; Frequency: 750 MHz

Medium parameters used: f = 750 MHz; $\sigma = 0.91 \text{ S/m}$; $\varepsilon_r = 41$; $\rho = 1000 \text{ kg/m}^3$

Phantom section: Flat Section

Measurement Standard: DASY5 (IEEE/IEC/ANSI C63.19-2011)

DASY52 Configuration:

• Probe: EX3DV4 - SN7349; ConvF(10.17, 10.17, 10.17); Calibrated: 31.12.2016;

• Sensor-Surface: 1.4mm (Mechanical Surface Detection)

Electronics: DAE4 Sn601; Calibrated: 28.03.2017

Phantom: Flat Phantom 4.9 (front); Type: QD 00L P49 AA; Serial: 1001

• DASY52 52.10.0(1444); SEMCAD X 14.6.10(7416)

Dipole Calibration for Head Tissue/Pin=250 mW, d=15mm/Zoom Scan (7x7x7)/Cube 0:


Measurement grid: dx=5mm, dy=5mm, dz=5mm

Reference Value = 58.89 V/m; Power Drift = -0.04 dB

Peak SAR (extrapolated) = 3.13 W/kg

SAR(1 g) = 2.1 W/kg; SAR(10 g) = 1.37 W/kg

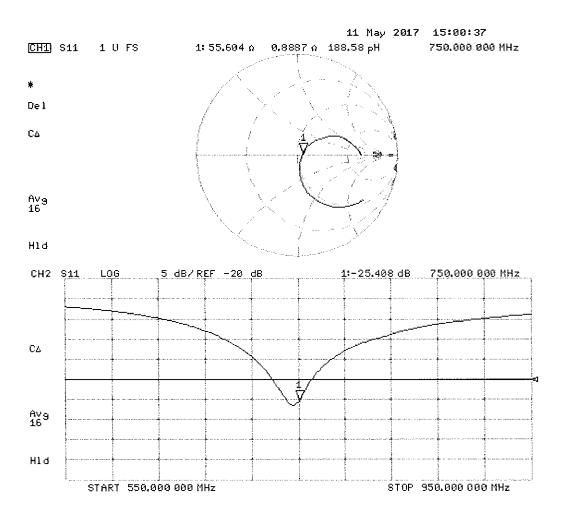
Maximum value of SAR (measured) = 2.80 W/kg



0 dB = 2.80 W/kg = 4.47 dBW/kg

Certificate No: D750V3-1034_May17 Page 5 of 8

Impedance Measurement Plot for Head TSL



DASY5 Validation Report for Body TSL

Date: 11.05.2017

Test Laboratory: SPEAG, Zurich, Switzerland

DUT: Dipole 750 MHz; Type: D750V3; Serial: D750V3 - SN:1034

Communication System: UID 0 - CW; Frequency: 750 MHz

Medium parameters used: f = 750 MHz; $\sigma = 0.96 \text{ S/m}$; $\varepsilon_r = 55.3$; $\rho = 1000 \text{ kg/m}^3$

Phantom section: Flat Section

Measurement Standard: DASY5 (IEEE/IEC/ANSI C63.19-2011)

DASY52 Configuration:

Probe: EX3DV4 - SN7349; ConvF(9.99, 9.99, 9.99); Calibrated: 31.12.2016;

Sensor-Surface: 1.4mm (Mechanical Surface Detection)

• Electronics: DAE4 Sn601; Calibrated: 28.03.2017

Phantom: Flat Phantom 4.9 (Back); Type: QD 00R P49 AA; Serial: 1005

• DASY52 52.10.0(1444); SEMCAD X 14.6.10(7416)

Dipole Calibration for Body Tissue/Pin=250 mW, d=15mm/Zoom Scan (7x7x7)/Cube 0:


Measurement grid: dx=5mm, dy=5mm, dz=5mm

Reference Value = 57.84 V/m; Power Drift = -0.02 dB

Peak SAR (extrapolated) = 3.17 W/kg

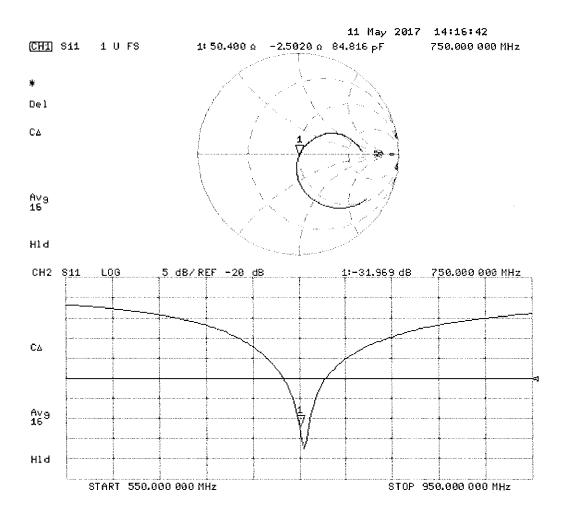
SAR(1 g) = 2.18 W/kg; SAR(10 g) = 1.44 W/kg

Maximum value of SAR (measured) = 2.85 W/kg



0 dB = 2.85 W/kg = 4.55 dBW/kg

Impedance Measurement Plot for Body TSL



Calibration Laboratory of Schmid & Partner Engineering AG Zeughausstrasse 43, 8004 Zurich, Switzerland





S Schweizerischer Kalibrierdienst
Service suisse d'étalonnage
Servizio svizzero di taratura
Swiss Calibration Service

Accredited by the Swiss Accreditation Service (SAS)

The Swiss Accreditation Service is one of the signatories to the EA
Multilateral Agreement for the recognition of calibration certificates

Accreditation No.: SCS 0108

Client

PC Test

Certificate No: D835V2-4d047_Jul16

CALIBRATION CERTIFICATE

Object

D835V2 - SN:4d047

Calibration procedure(s)

QA CAL-05.v9

Calibration procedure for dipole validation kits above 700 MHz

BNV 7/16/2016

Calibration date:

July 13, 2016

This calibration certificate documents the traceability to national standards, which realize the physical units of measurements (SI). The measurements and the uncertainties with confidence probability are given on the following pages and are part of the certificate.

All calibrations have been conducted in the closed laboratory facility: environment temperature (22 ± 3)°C and humidity < 70%.

Calibration Equipment used (M&TE critical for calibration)

Primary Standards	ID #	Cal Date (Certificate No.)	Scheduled Calibration
Power meter NRP	SN: 104778	06-Apr-16 (No. 217-02288/02289)	Apr-17
Power sensor NRP-Z91	SN: 103244	06-Apr-16 (No. 217-02288)	Apr-17
Power sensor NRP-Z91	SN: 103245	06-Apr-16 (No. 217-02289)	Apr-17
Reference 20 dB Attenuator	SN: 5058 (20k)	05-Apr-16 (No. 217-02292)	Apr-17
Type-N mismatch combination	SN: 5047.2 / 06327	05-Apr-16 (No. 217-02295)	Apr-17
Reference Probe EX3DV4	SN: 7349	15-Jun-16 (No. EX3-7349_Jun16)	Jun-17
DAE4	SN: 601	30-Dec-15 (No. DAE4-601_Dec15)	Dec-16
Secondary Standards	ID#	Check Date (in house)	Scheduled Check
Power meter EPM-442A	SN: GB37480704	07-Oct-15 (No. 217-02222)	In house check: Oct-16
Power sensor HP 8481A	SN: US37292783	07-Oct-15 (No. 217-02222)	In house check: Oct-16
Power sensor HP 8481A	SN: MY41092317	07-Oct-15 (No. 217-02223)	In house check: Oct-16
RF generator R&S SMT-06	SN: 100972	15-Jun-15 (in house check Jun-15)	In house check: Oct-16
Network Analyzer HP 8753E	SN: US37390585	18-Oct-01 (in house check Oct-15)	in house check: Oct-16
	Name	Function	Signature
Calibrated by:	Jeton Kastrati	Laboratory Technician	de le
Approved by:	Katja Pokovic	Technical Manager	1-0 101-
			por de

Issued: July 13, 2016

This calibration certificate shall not be reproduced except in full without written approval of the laboratory.

Certificate No: D835V2-4d047_Jul16

Page 1 of 8

Calibration Laboratory of

Schmid & Partner
Engineering AG
Zeughausstrasse 43, 8004 Zurich, Switzerland





S

Schweizerischer Kalibrierdienst Service sulsse d'étalonnage Servizio svizzero di taratura Swiss Calibration Service

Accreditation No.: SCS 0108

Accredited by the Swiss Accreditation Service (SAS)

The Swiss Accreditation Service is one of the signatories to the EA

Multilateral Agreement for the recognition of calibration certificates

Glossary:

TSL

tissue simulating liquid

ConvF N/A sensitivity in TSL / NORM x,y,z not applicable or not measured

Calibration is Performed According to the Following Standards:

- a) IEEE Std 1528-2013, "IEEE Recommended Practice for Determining the Peak Spatial-Averaged Specific Absorption Rate (SAR) in the Human Head from Wireless Communications Devices: Measurement Techniques", June 2013
- b) IEC 62209-1, "Procedure to measure the Specific Absorption Rate (SAR) for hand-held devices used in close proximity to the ear (frequency range of 300 MHz to 3 GHz)", February 2005
- c) IEC 62209-2, "Procedure to determine the Specific Absorption Rate (SAR) for wireless communication devices used in close proximity to the human body (frequency range of 30 MHz to 6 GHz)", March 2010
- d) KDB 865664, "SAR Measurement Requirements for 100 MHz to 6 GHz"

Additional Documentation:

e) DASY4/5 System Handbook

Methods Applied and Interpretation of Parameters:

- *Measurement Conditions:* Further details are available from the Validation Report at the end of the certificate. All figures stated in the certificate are valid at the frequency indicated.
- Antenna Parameters with TSL: The dipole is mounted with the spacer to position its feed
 point exactly below the center marking of the flat phantom section, with the arms oriented
 parallel to the body axis.
- Feed Point Impedance and Return Loss: These parameters are measured with the dipole
 positioned under the liquid filled phantom. The impedance stated is transformed from the
 measurement at the SMA connector to the feed point. The Return Loss ensures low
 reflected power. No uncertainty required.
- Electrical Delay: One-way delay between the SMA connector and the antenna feed point.
 No uncertainty required.
- SAR measured: SAR measured at the stated antenna input power.
- SAR normalized: SAR as measured, normalized to an input power of 1 W at the antenna connector.
- SAR for nominal TSL parameters: The measured TSL parameters are used to calculate the nominal SAR result.

The reported uncertainty of measurement is stated as the standard uncertainty of measurement multiplied by the coverage factor k=2, which for a normal distribution corresponds to a coverage probability of approximately 95%.

Certificate No: D835V2-4d047_Jul16

Measurement Conditions

DASY system configuration, as far as not given on page 1.

DASY Version	DASY5	V52.8.8
Extrapolation	Advanced Extrapolation	
Phantom	Modular Flat Phantom	
Distance Dipole Center - TSL	15 mm	with Spacer
Zoom Scan Resolution	dx, dy, dz = 5 mm	·
Frequency	835 MHz ± 1 MHz	

Head TSL parameters
The following parameters and calculations were applied.

	Temperature	Permittivity	Conductivity
Nominal Head TSL parameters	22.0 °C	41.5	0.90 mho/m
Measured Head TSL parameters	(22.0 ± 0.2) °C	40.6 ± 6 %	0.94 mho/m ± 6 %
Head TSL temperature change during test	< 0.5 °C		

SAR result with Head TSL

SAR averaged over 1 cm ³ (1 g) of Head TSL	Condition	
SAR measured	250 mW input power	2.37 W/kg
SAR for nominal Head TSL parameters	normalized to 1W	9.13 W/kg ± 17.0 % (k=2)

SAR averaged over 10 cm ³ (10 g) of Head TSL	condition	
SAR measured	250 mW input power	1.53 W/kg
SAR for nominal Head TSL parameters	normalized to 1W	5.95 W/kg ± 16.5 % (k=2)

Body TSL parameters

The following parameters and calculations were applied

	Temperature	Permittivity	Conductivity
Nominal Body TSL parameters	22.0 °C	55.2	0.97 mho/m
Measured Body TSL parameters	(22.0 ± 0.2) °C	54.9 ± 6 %	1.01 mho/m ± 6 %
Body TSL temperature change during test	< 0.5 °C		

SAR result with Body TSL

SAR averaged over 1 cm ³ (1 g) of Body TSL	Condition	
SAR measured	250 mW input power	2.47 W/kg
SAR for nominal Body TSL parameters	normalized to 1W	9.57 W/kg ± 17.0 % (k=2)

SAR averaged over 10 cm ³ (10 g) of Body TSL	condition	-
SAR measured	250 mW input power	1.60 W/kg
SAR for nominal Body TSL parameters	normalized to 1W	6.24 W/kg ± 16.5 % (k=2)

Appendix (Additional assessments outside the scope of SCS 0108)

Antenna Parameters with Head TSL

Impedance, transformed to feed point	49.8 Ω - 5.9 jΩ
Return Loss	- 24.5 dB

Antenna Parameters with Body TSL

Impedance, transformed to feed point	45.8 Ω - 8.2 jΩ	
Return Loss	- 20.3 dB	

General Antenna Parameters and Design

Electrical Delay (one direction) None ns

After long term use with 100W radiated power, only a slight warming of the dipole near the feedpoint can be measured.

The dipole is made of standard semirigid coaxial cable. The center conductor of the feeding line is directly connected to the second arm of the dipole. The antenna is therefore short-circuited for DC-signals. On some of the dipoles, small end caps are added to the dipole arms in order to improve matching when loaded according to the position as explained in the "Measurement Conditions" paragraph. The SAR data are not affected by this change. The overall dipole length is still according to the Standard.

No excessive force must be applied to the dipole arms, because they might bend or the soldered connections near the feedpoint may be damaged.

Additional EUT Data

Manufactured by	SPEAG
Manufactured on	August 16, 2006

DASY5 Validation Report for Head TSL

Date: 13.07.201

Test Laboratory: SPEAG, Zurich, Switzerland

DUT: Dipole 835 MHz D835V2; Type: D835V2; Serial: D835V2 - SN:4d047

Communication System: UID 0 - CW; Frequency: 835 MHz

Medium parameters used: f = 835 MHz; $\sigma = 0.94$ S/m; $\varepsilon_r = 40.6$; $\rho = 1000$ kg/m³

Phantom section: Flat Section

Measurement Standard: DASY5 (IEEE/IEC/ANSI C63.19-2011)

DASY52 Configuration:

Probe: EX3DV4 - SN7349; ConvF(9.72, 9.72, 9.72); Calibrated: 15.06.2016;

• Sensor-Surface: 1.4mm (Mechanical Surface Detection)

Electronics: DAE4 Sn601; Calibrated: 30.12.2015

Phantom: Flat Phantom 4.9L; Type: QD000P49AA; Serial: 1001

DASY52 52.8.8(1258); SEMCAD X 14.6.10(7372)

Dipole Calibration for Head Tissue/Pin=250 mW, d=15mm/Zoom Scan (7x7x7)/Cube 0:


Measurement grid: dx=5mm, dy=5mm, dz=5mm

Reference Value = 60.98 V/m; Power Drift = 0.01 dB

Peak SAR (extrapolated) = 3.56 W/kg

SAR(1 g) = 2.37 W/kg; SAR(10 g) = 1.53 W/kg

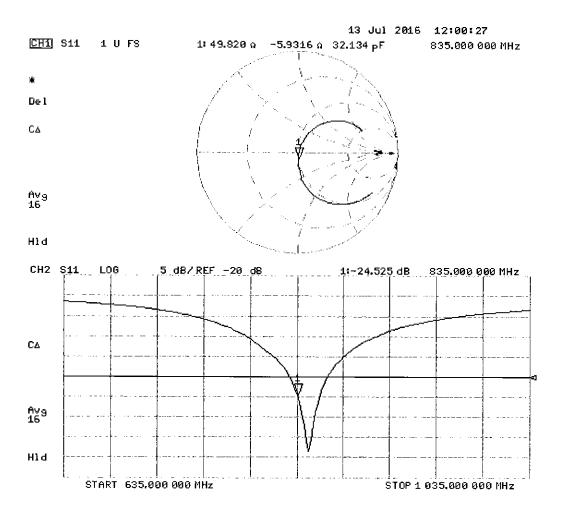
Maximum value of SAR (measured) = 3.17 W/kg



0 dB = 3.17 W/kg = 5.01 dBW/kg

Certificate No: D835V2-4d047_Jul16

Impedance Measurement Plot for Head TSL



DASY5 Validation Report for Body TSL

Date: 13.07.2016

Test Laboratory: SPEAG, Zurich, Switzerland

DUT: Dipole 835 MHz D835V2; Type: D835V2; Serial: D835V2 - SN:4d047

Communication System: UID 0 - CW; Frequency: 835 MHz

Medium parameters used: f = 835 MHz; $\sigma = 1.01$ S/m; $\varepsilon_r = 54.9$; $\rho = 1000$ kg/m³

Phantom section: Flat Section

Measurement Standard: DASY5 (IEEE/IEC/ANSI C63.19-2011)

DASY52 Configuration:

Probe: EX3DV4 - SN7349; ConvF(9.73, 9.73, 9.73); Calibrated: 15.06.2016;

• Sensor-Surface: 1.4mm (Mechanical Surface Detection)

• Electronics: DAE4 Sn601; Calibrated: 30.12.2015

Phantom: Flat Phantom 4.9L; Type: QD000P49AA; Serial: 1001

• DASY52 52.8.8(1258); SEMCAD X 14.6.10(7372)

Dipole Calibration for Body Tissue/Pin=250 mW, d=15mm/Zoom Scan (7x7x7)/Cube 0:

Measurement grid: dx=5mm, dy=5mm, dz=5mm

Reference Value = 59.88 V/m; Power Drift = -0.01 dB

Peak SAR (extrapolated) = 3.67 W/kg

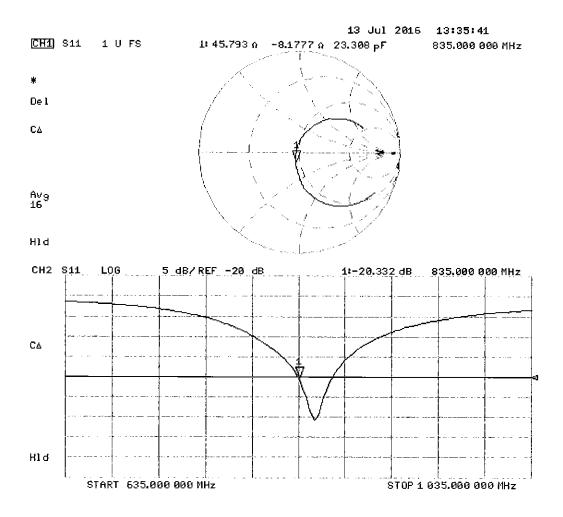
SAR(1 g) = 2.47 W/kg; SAR(10 g) = 1.6 W/kg

Maximum value of SAR (measured) = 3.27 W/kg



0 dB = 3.27 W/kg = 5.15 dBW/kg

Impedance Measurement Plot for Body TSL



Calibration Laboratory of Schmid & Partner Engineering AG Zeughausstrasse 43, 8004 Zurich, Switzerland





S Schweizerischer Kalibrierdienst
C Service suisse d'étalonnage
Servizio svizzero di taratura
S Swiss Calibration Service

Accreditation No.: SCS 0108

Accredited by the Swiss Accreditation Service (SAS)

The Swiss Accreditation Service is one of the signatories to the EA

Multilateral Agreement for the recognition of calibration certificates

Client

PC Test

Certificate No: D1750V2-1148_May17

CALIBRATION CERTIFICATE

Object D1750V2 - SN:1148

Calibration procedure(s) QA CAL-05.v9

Calibration procedure for dipole validation kits above 700 MHz

0(-23-2317

Calibration date:

May 09, 2017

This calibration certificate documents the traceability to national standards, which realize the physical units of measurements (SI). The measurements and the uncertainties with confidence probability are given on the following pages and are part of the certificate.

All calibrations have been conducted in the closed laboratory facility: environment temperature (22 ± 3)°C and humidity < 70%.

Calibration Equipment used (M&TE critical for calibration)

Primary Standards	ID#	Cal Date (Certificate No.)	Scheduled Calibration
Power meter NRP	SN: 104778	04-Apr-17 (No. 217-02521/02522)	Apr-18
Power sensor NRP-Z91	SN: 103244	04-Apr-17 (No. 217-02521)	Apr-18
Power sensor NRP-Z91	SN: 103245	04-Apr-17 (No. 217-02522)	Apr-18
Reference 20 dB Attenuator	SN: 5058 (20k)	07-Apr-17 (No. 217-02528)	Apr-18
Type-N mismatch combination	SN: 5047.2 / 06327	07-Apr-17 (No. 217-02529)	Apr-18
Reference Probe EX3DV4	SN: 7349	31-Dec-16 (No. EX3-7349_Dec16)	Dec-17
DAE4	SN: 601	28-Mar-17 (No. DAE4-601_Mar17)	Mar-18
Secondary Standards	ID #	Check Date (in house)	Scheduled Check
Power meter EPM-442A	SN: GB37480704	07-Oct-15 (in house check Oct-16)	In house check: Oct-18
Power sensor HP 8481A	SN: US37292783	07-Oct-15 (in house check Oct-16)	In house check: Oct-18
Power sensor HP 8481A	SN: MY41092317	07-Oct-15 (in house check Oct-16)	In house check: Oct-18
RF generator R&S SMT-06	SN: 100972	15-Jun-15 (in house check Oct-16)	In house check: Oct-18
Network Analyzer HP 8753E	SN: US37390585	18-Oct-01 (in house check Oct-16)	In house check: Oct-17
Calibrated by:	Name Claudio Leubier	Function Laboratory Technician	Signature
Approved by:	Katja Pokovic	Technical Manager	

Issued: May 11, 2017

This calibration certificate shall not be reproduced except in full without written approval of the laboratory.

Certificate No: D1750V2-1148_May17

Page 1 of 8

Calibration Laboratory of

Schmid & Partner
Engineering AG
Zeughausstrasse 43, 8004 Zurich, Switzerland





S

C

S

Schweizerischer Kalibrierdienst Service suisse d'étalonnage Servizio svizzero di taratura Swiss Calibration Service

Accreditation No.: SCS 0108

Accredited by the Swiss Accreditation Service (SAS)

The Swiss Accreditation Service is one of the signatories to the EA

Multilateral Agreement for the recognition of calibration certificates

Glossary:

TSL

tissue simulating liquid

ConvF

sensitivity in TSL / NORM x,y,z not applicable or not measured

N/A not applicable or not measure

Calibration is Performed According to the Following Standards:

- a) IEEE Std 1528-2013, "IEEE Recommended Practice for Determining the Peak Spatial-Averaged Specific Absorption Rate (SAR) in the Human Head from Wireless Communications Devices: Measurement Techniques", June 2013
- b) IEC 62209-1, "Procedure to measure the Specific Absorption Rate (SAR) for hand-held devices used in close proximity to the ear (frequency range of 300 MHz to 3 GHz)", February 2005
- c) IEC 62209-2, "Procedure to determine the Specific Absorption Rate (SAR) for wireless communication devices used in close proximity to the human body (frequency range of 30 MHz to 6 GHz)", March 2010
- d) KDB 865664, "SAR Measurement Requirements for 100 MHz to 6 GHz"

Additional Documentation:

e) DASY4/5 System Handbook

Methods Applied and Interpretation of Parameters:

- Measurement Conditions: Further details are available from the Validation Report at the end of the certificate. All figures stated in the certificate are valid at the frequency indicated.
- Antenna Parameters with TSL: The dipole is mounted with the spacer to position its feed
 point exactly below the center marking of the flat phantom section, with the arms oriented
 parallel to the body axis.
- Feed Point Impedance and Return Loss: These parameters are measured with the dipole
 positioned under the liquid filled phantom. The impedance stated is transformed from the
 measurement at the SMA connector to the feed point. The Return Loss ensures low
 reflected power. No uncertainty required.
- Electrical Delay: One-way delay between the SMA connector and the antenna feed point.
 No uncertainty required.
- SAR measured: SAR measured at the stated antenna input power.
- SAR normalized: SAR as measured, normalized to an input power of 1 W at the antenna connector.
- SAR for nominal TSL parameters: The measured TSL parameters are used to calculate the nominal SAR result.

The reported uncertainty of measurement is stated as the standard uncertainty of measurement multiplied by the coverage factor k=2, which for a normal distribution corresponds to a coverage probability of approximately 95%.

Measurement Conditions

DASY system configuration, as far as not given on page 1.

DASY Version	DASY5	V52.10.0
Extrapolation	Advanced Extrapolation	
Phantom	Modular Flat Phantom	
Distance Dipole Center - TSL	10 mm	with Spacer
Zoom Scan Resolution	dx, dy, dz = 5 mm	
Frequency	1750 MHz ± 1 MHz	

Head TSL parameters
The following parameters and calculations were applied.

	Temperature	Permittivity	Conductivity
Nominal Head TSL parameters	22.0 °C	40.1	1.37 mho/m
Measured Head TSL parameters	(22.0 ± 0.2) °C	39.0 ± 6 %	1.36 mho/m ± 6 %
Head TSL temperature change during test	< 0.5 °C		

SAR result with Head TSL

SAR averaged over 1 cm ³ (1 g) of Head TSL	Condition	
SAR measured	250 mW input power	9.11 W/kg
SAR for nominal Head TSL parameters	normalized to 1W	36.4 W/kg ± 17.0 % (k=2)

SAR averaged over 10 cm ³ (10 g) of Head TSL	condition	
SAR measured	250 mW input power	4.83 W/kg
SAR for nominal Head TSL parameters	normalized to 1W	19.3 W/kg ± 16.5 % (k=2)

Body TSL parameters

The following parameters and calculations were applied.

	Temperature	Permittivity	Conductivity
Nominal Body TSL parameters	22.0 °C	53.4	1.49 mho/m
Measured Body TSL parameters	(22.0 ± 0.2) °C	53.7 ± 6 %	1.47 mho/m ± 6 %
Body TSL temperature change during test	< 0.5 °C		

SAR result with Body TSL

SAR averaged over 1 cm ³ (1 g) of Body TSL	Condition	
SAR measured	250 mW input power	9.1 7 W/kg
SAR for nominal Body TSL parameters	normalized to 1W	37.0 W/kg ± 17.0 % (k=2)

SAR averaged over 10 cm ³ (10 g) of Body TSL	condition	
SAR measured	250 mW input power	4.93 W/kg
SAR for nominal Body TSL parameters	normalized to 1W	19.8 W/kg ± 16.5 % (k=2)

Page 3 of 8 Certificate No: D1750V2-1148_May17

Appendix (Additional assessments outside the scope of SCS 0108)

Antenna Parameters with Head TSL

Impedance, transformed to feed point	49.8 Ω - 0.7 jΩ
Return Loss	- 42.9 dB

Antenna Parameters with Body TSL

Impedance, transformed to feed point	45.7 Ω - 0.5 jΩ
Return Loss	- 26.9 dB

General Antenna Parameters and Design

	Y
Electrical Delay (one direction)	1.223 ns

After long term use with 100W radiated power, only a slight warming of the dipole near the feedpoint can be measured.

The dipole is made of standard semirigid coaxial cable. The center conductor of the feeding line is directly connected to the second arm of the dipole. The antenna is therefore short-circuited for DC-signals. On some of the dipoles, small end caps are added to the dipole arms in order to improve matching when loaded according to the position as explained in the "Measurement Conditions" paragraph. The SAR data are not affected by this change. The overall dipole length is still according to the Standard.

No excessive force must be applied to the dipole arms, because they might bend or the soldered connections near the feedpoint may be damaged.

Additional EUT Data

Manufactured by	SPEAG
Manufactured on	September 30, 2014

Certificate No: D1750V2-1148_May17 Page 4 of 8

DASY5 Validation Report for Head TSL

Date: 09.05.2017

Test Laboratory: SPEAG, Zurich, Switzerland

DUT: Dipole 1750 MHz; Type: D1750V2; Serial: D1750V2 - SN:1148

Communication System: UID 0 - CW; Frequency: 1750 MHz

Medium parameters used: f = 1750 MHz; $\sigma = 1.36 \text{ S/m}$; $\varepsilon_r = 39$; $\rho = 1000 \text{ kg/m}^3$

Phantom section: Flat Section

Measurement Standard: DASY5 (IEEE/IEC/ANSI C63.19-2011)

DASY52 Configuration:

• Probe: EX3DV4 - SN7349; ConvF(8.46, 8.46, 8.46); Calibrated: 31.12.2016;

• Sensor-Surface: 1.4mm (Mechanical Surface Detection)

Electronics: DAE4 Sn601; Calibrated: 28.03.2017

Phantom: Flat Phantom 5.0 (front); Type: QD000P50AA; Serial: 1001

DASY52 52.10.0(1442); SEMCAD X 14.6.10(7413)

Dipole Calibration for Head Tissue/Pin=250 mW, d=10mm/Zoom Scan (7x7x7)/Cube 0:


Measurement grid: dx=5mm, dy=5mm, dz=5mm

Reference Value = 105.4 V/m; Power Drift = -0.01 dB

Peak SAR (extrapolated) = 16.5 W/kg

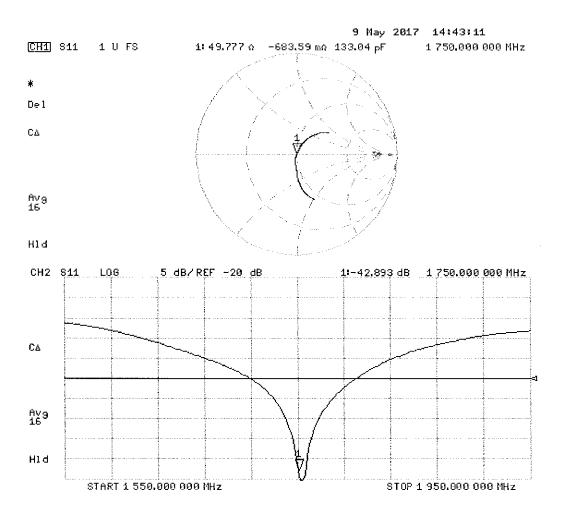
SAR(1 g) = 9.11 W/kg; SAR(10 g) = 4.83 W/kg

Maximum value of SAR (measured) = 13.9 W/kg



0 dB = 13.9 W/kg = 11.43 dBW/kg

Impedance Measurement Plot for Head TSL



DASY5 Validation Report for Body TSL

Date: 09.05.2017

Test Laboratory: SPEAG, Zurich, Switzerland

DUT: Dipole 1750 MHz; Type: D1750V2; Serial: D1750V2 - SN:1148

Communication System: UID 0 - CW; Frequency: 1750 MHz

Medium parameters used: f = 1750 MHz; $\sigma = 1.47 \text{ S/m}$; $\varepsilon_r = 53.7$; $\rho = 1000 \text{ kg/m}^3$

Phantom section: Flat Section

Measurement Standard: DASY5 (IEEE/IEC/ANSI C63.19-2011)

DASY52 Configuration:

Probe: EX3DV4 - SN7349; ConvF(8.25, 8.25, 8.25); Calibrated: 31.12.2016;

Sensor-Surface: 1.4mm (Mechanical Surface Detection)

Electronics: DAE4 Sn601; Calibrated: 28.03.2017

Phantom: Flat Phantom 5.0 (back); Type: QD 000 P50 AA; Serial: 1002

• DASY52 52.10.0(1442); SEMCAD X 14.6.10(7413)

Dipole Calibration for Body Tissue/Pin=250 mW, d=10mm/Zoom Scan (7x7x7)/Cube 0:


Measurement grid: dx=5mm, dy=5mm, dz=5mm

Reference Value = 99.49 V/m; Power Drift = -0.04 dB

Peak SAR (extrapolated) = 15.9 W/kg

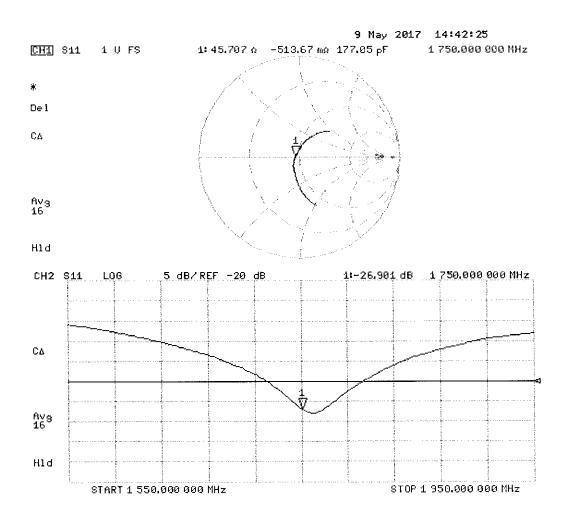
SAR(1 g) = 9.17 W/kg; SAR(10 g) = 4.93 W/kg

Maximum value of SAR (measured) = 13.1 W/kg



0 dB = 13.1 W/kg = 11.17 dBW/kg

Impedance Measurement Plot for Body TSL



Calibration Laboratory of Schmid & Partner Engineering AG Zeughausstrasse 43, 8004 Zurich, Switzerland





S Schweizerischer Kalibrierdienst
Service suisse d'étalonnage
Servizio svizzero di taratura
Swiss Calibration Service

Accreditation No.: SCS 0108

Accredited by the Swiss Accreditation Service (SAS)

The Swiss Accreditation Service is one of the signatories to the EA

Multilateral Agreement for the recognition of calibration certificates

Client

PC Test

| Certificate No: D1900V2-5d080_Jul16

CALIBRATION CERTIFICATE

Object

D1900V2 - SN:5d080

Calibration procedure(s)

QA CAL-05.v9

Calibration procedure for dipole validation kits above 700 MHz

3NV

Calibration date:

July 08, 2016

This calibration certificate documents the traceability to national standards, which realize the physical units of measurements (SI). The measurements and the uncertainties with confidence probability are given on the following pages and are part of the certificate.

All calibrations have been conducted in the closed laboratory facility: environment temperature (22 ± 3)°C and humidity < 70%.

Calibration Equipment used (M&TE critical for calibration)

Primary Standards	ID#	Cal Date (Certificate No.)	Scheduled Calibration
Power meter NRP	SN: 104778	06-Apr-16 (No. 217-02288/02289)	Apr-17
Power sensor NRP-Z91	SN: 103244	06-Apr-16 (No. 217-02288)	Apr-17
Power sensor NRP-Z91	SN: 103245	06-Apr-16 (No. 217-02289)	Apr-17
Reference 20 dB Attenuator	SN: 5058 (20k)	05-Apr-16 (No. 217-02292)	Apr-17
Type-N mismatch combination	SN: 5047.2 / 06327	05-Apr-16 (No. 217-02295)	Apr-17
Reference Probe EX3DV4	SN: 7349	15-Jun-16 (No. EX3-7349_Jun16)	Jun-17
DAE4	SN: 601	30-Dec-15 (No. DAE4-601_Dec15)	Dec-16
Secondary Standards	ID#	Check Date (in house)	Scheduled Check
Power meter EPM-442A	SN: GB37480704	07-Oct-15 (No. 217-02222)	In house check: Oct-16
Power sensor HP 8481A	SN: US37292783	07-Oct-15 (No. 217-02222)	In house check: Oct-16
Power sensor HP 8481A	SN: MY41092317	07-Oct-15 (No. 217-02223)	In house check: Oct-16
RF generator R&S SMT-06	SN: 100972	15-Jun-15 (in house check Jun-15)	In house check: Oct-16
Network Analyzer HP 8753E	SN: US37390585	18-Oct-01 (in house check Oct-15)	In house check: Oct-16
	Name	Function	Signature
Calibrated by:	Jeton Kastrati	Laboratory Technician	I Ma
Approved by:	Katja Pokovic	Technical Manager	All-
	4 9		

Issued: July 13, 2016

This calibration certificate shall not be reproduced except in full without written approval of the laboratory.

Calibration Laboratory of

Schmid & Partner
Engineering AG
Zeughausstrasse 43, 8004 Zurich, Switzerland





S Schweizerischer Kalibrierdienst
C Service suisse d'étalonnage
Servizio svizzero di taratura
S Swiss Calibration Service

Accreditation No.: SCS 0108

Accredited by the Swiss Accreditation Service (SAS)

The Swiss Accreditation Service is one of the signatories to the EA

Multilateral Agreement for the recognition of calibration certificates

Glossary:

TSL

tissue simulating liquid

ConvF

sensitivity in TSL / NORM x,y,z

N/A

not applicable or not measured

Calibration is Performed According to the Following Standards:

- a) IEEE Std 1528-2013, "IEEE Recommended Practice for Determining the Peak Spatial-Averaged Specific Absorption Rate (SAR) in the Human Head from Wireless Communications Devices: Measurement Techniques", June 2013
- b) IEC 62209-1, "Procedure to measure the Specific Absorption Rate (SAR) for hand-held devices used in close proximity to the ear (frequency range of 300 MHz to 3 GHz)", February 2005
- c) IEC 62209-2, "Procedure to determine the Specific Absorption Rate (SAR) for wireless communication devices used in close proximity to the human body (frequency range of 30 MHz to 6 GHz)", March 2010
- d) KDB 865664, "SAR Measurement Requirements for 100 MHz to 6 GHz"

Additional Documentation:

e) DASY4/5 System Handbook

Methods Applied and Interpretation of Parameters:

- Measurement Conditions: Further details are available from the Validation Report at the end of the certificate. All figures stated in the certificate are valid at the frequency indicated.
- Antenna Parameters with TSL: The dipole is mounted with the spacer to position its feed
 point exactly below the center marking of the flat phantom section, with the arms oriented
 parallel to the body axis.
- Feed Point Impedance and Return Loss: These parameters are measured with the dipole
 positioned under the liquid filled phantom. The impedance stated is transformed from the
 measurement at the SMA connector to the feed point. The Return Loss ensures low
 reflected power. No uncertainty required.
- Electrical Delay: One-way delay between the SMA connector and the antenna feed point.
 No uncertainty required.
- SAR measured: SAR measured at the stated antenna input power.
- SAR normalized: SAR as measured, normalized to an input power of 1 W at the antenna connector.
- SAR for nominal TSL parameters: The measured TSL parameters are used to calculate the nominal SAR result.

The reported uncertainty of measurement is stated as the standard uncertainty of measurement multiplied by the coverage factor k=2, which for a normal distribution corresponds to a coverage probability of approximately 95%.

Measurement Conditions

DASY system configuration, as far as not given on page 1.

DASY Version	DASY5	V52.8.8
Extrapolation	Advanced Extrapolation	
Phantom	Modular Flat Phantom	
Distance Dipole Center - TSL	10 mm	with Spacer
Zoom Scan Resolution	dx, dy , $dz = 5 mm$	
Frequency	1900 MHz ± 1 MHz	

Head TSL parameters

The following parameters and calculations were applied.

	Temperature	Permittivity	Conductivity
Nominal Head TSL parameters	22.0 °C	40.0	1.40 mho/m
Measured Head TSL parameters	(22.0 ± 0.2) °C	39.8 ± 6 %	1.38 mho/m ± 6 %
Head TSL temperature change during test	< 0.5 °C		

SAR result with Head TSL

SAR averaged over 1 cm ³ (1 g) of Head TSL	Condition	
SAR measured	250 mW input power	9.76 W/kg
SAR for nominal Head TSL parameters	normalized to 1W	39.3 W/kg ± 17.0 % (k=2)

SAR averaged over 10 cm ³ (10 g) of Head TSL	condition	
SAR measured	250 mW input power	5.10 W/kg
SAR for nominal Head TSL parameters	normalized to 1W	20.5 W/kg ± 16.5 % (k=2)

Body TSL parametersThe following parameters and calculations were applied.

·	Temperature	Permittivity	Conductivity
Nominal Body TSL parameters	22.0 °C	53.3	1.52 mho/m
Measured Body TSL parameters	(22.0 ± 0.2) °C	52.7 ± 6 %	1.51 mho/m ± 6 %
Body TSL temperature change during test	< 0.5 °C		

SAR result with Body TSL

SAR averaged over 1 cm³ (1 g) of Body TSL	Condition	
SAR measured	250 mW input power	9.75 W/kg
SAR for nominal Body TSL parameters	normalized to 1W	39.1 W/kg ± 17.0 % (k=2)

SAR averaged over 10 cm ³ (10 g) of Body TSL	condition	
SAR measured	250 mW input power	5.17 W/kg
SAR for nominal Body TSL parameters	normalized to 1W	20.7 W/kg ± 16.5 % (k=2)

Certificate No: D1900V2-5d080_Jul16 Page 3 of 8

Appendix (Additional assessments outside the scope of SCS 0108)

Antenna Parameters with Head TSL

Impedance, transformed to feed point	52.1 Ω + 5.3 jΩ	
Return Loss	- 25.1 dB	

Antenna Parameters with Body TSL

Impedance, transformed to feed point	$47.4 \Omega + 6.8 j\Omega$	
Return Loss	- 22.6 dB	

General Antenna Parameters and Design

Electrical Delay (one direction)	1.192 ns
----------------------------------	----------

After long term use with 100W radiated power, only a slight warming of the dipole near the feedpoint can be measured.

The dipole is made of standard semirigid coaxial cable. The center conductor of the feeding line is directly connected to the second arm of the dipole. The antenna is therefore short-circuited for DC-signals. On some of the dipoles, small end caps are added to the dipole arms in order to improve matching when loaded according to the position as explained in the "Measurement Conditions" paragraph. The SAR data are not affected by this change. The overall dipole length is still according to the Standard.

No excessive force must be applied to the dipole arms, because they might bend or the soldered connections near the feedpoint may be damaged.

Additional EUT Data

Manufactured by	SPEAG
Manufactured on	June 28, 2006

DASY5 Validation Report for Head TSL

Date: 08.07.2016

Test Laboratory: SPEAG, Zurich, Switzerland

DUT: Dipole 1900 MHz; Type: D1900V2; Serial: D1900V2 - SN:5d080

Communication System: UID 0 - CW; Frequency: 1900 MHz

Medium parameters used: f = 1900 MHz; $\sigma = 1.38 \text{ S/m}$; $\varepsilon_r = 39.8$; $\rho = 1000 \text{ kg/m}^3$

Phantom section: Flat Section

Measurement Standard: DASY5 (IEEE/IEC/ANSI C63.19-2011)

DASY52 Configuration:

• Probe: EX3DV4 - SN7349; ConvF(7.99, 7.99, 7.99); Calibrated: 15.06.2016;

Sensor-Surface: 1.4mm (Mechanical Surface Detection)

• Electronics: DAE4 Sn601; Calibrated: 30.12.2015

Phantom: Flat Phantom 5.0 (front); Type: QD000P50AA; Serial: 1001

DASY52 52.8.8(1258); SEMCAD X 14.6.10(7372)

Dipole Calibration for Head Tissue/Pin=250 mW, d=10mm/Zoom Scan (7x7x7)/Cube 0:

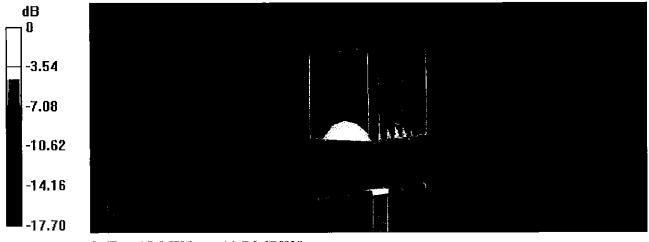
Measurement grid: dx=5mm, dy=5mm, dz=5mm

Reference Value = 106.6 V/m; Power Drift = -0.04 dB

Peak SAR (extrapolated) = 18.4 W/kg

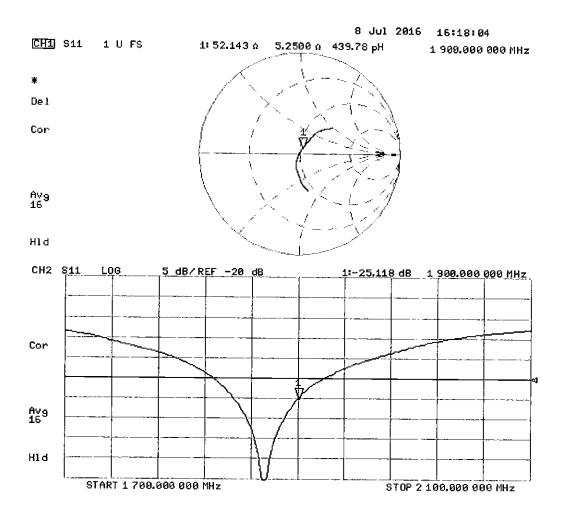
SAR(1 g) = 9.76 W/kg; SAR(10 g) = 5.1 W/kg

Maximum value of SAR (measured) = 15.0 W/kg



0 dB = 15.0 W/kg = 11.76 dBW/kg

Impedance Measurement Plot for Head TSL



DASY5 Validation Report for Body TSL

Date: 08.07.2016

Test Laboratory: SPEAG, Zurich, Switzerland

DUT: Dipole 1900 MHz; Type: D1900V2; Serial: D1900V2 - SN:5d080

Communication System: UID 0 - CW; Frequency: 1900 MHz

Medium parameters used: f = 1900 MHz; $\sigma = 1.51 \text{ S/m}$; $\varepsilon_r = 52.7$; $\rho = 1000 \text{ kg/m}^3$

Phantom section: Flat Section

Measurement Standard: DASY5 (IEEE/IEC/ANSI C63.19-2011)

DASY52 Configuration:

Probe: EX3DV4 - SN7349; ConvF(8.03, 8.03, 8.03); Calibrated: 15.06.2016;

• Sensor-Surface: 1.4mm (Mechanical Surface Detection)

• Electronics: DAE4 Sn601; Calibrated: 30.12.2015

Phantom: Flat Phantom 5.0 (back); Type: QD000P50AA; Serial: 1002

• DASY52 52.8.8(1258); SEMCAD X 14.6.10(7372)

Dipole Calibration for Body Tissue/Pin=250 mW, d=10mm/Zoom Scan (7x7x7)/Cube 0:


Measurement grid: dx=5mm, dy=5mm, dz=5mm

Reference Value = 103.1 V/m; Power Drift = -0.02 dB

Peak SAR (extrapolated) = 17.1 W/kg

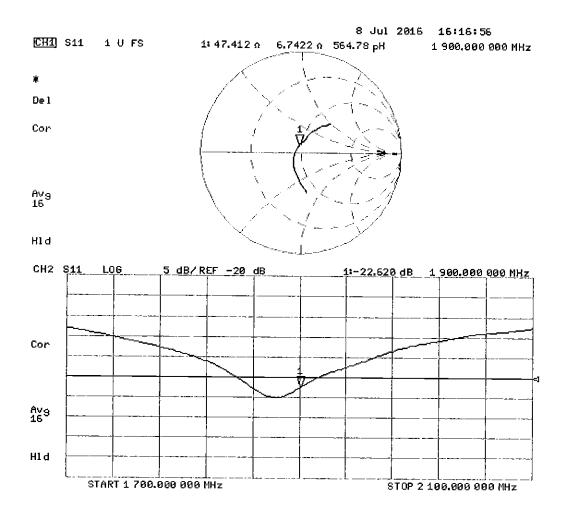
SAR(1 g) = 9.75 W/kg; SAR(10 g) = 5.17 W/kg

Maximum value of SAR (measured) = 14.7 W/kg



0 dB = 14.7 W/kg = 11.67 dBW/kg

Impedance Measurement Plot for Body TSL



Calibration Laboratory of

Schmid & Partner
Engineering AG
Zeughausstrasse 43, 8004 Zurich, Switzerland





S

Schweizerischer Kalibrierdienst Service suisse d'étalonnage Servizio svizzero di taratura Swiss Calibration Service

Accreditation No.: SCS 0108

Accredited by the Swiss Accreditation Service (SAS)

The Swiss Accreditation Service is one of the slane.

The Swiss Accreditation Service is one of the signatories to the EA Multilateral Agreement for the recognition of calibration certificates

Client

PC Test

Certificate No: D2450V2-797 Sep16

CALIBRATION CERTIFICATE

Object D2450V2 - SN:797

Calibration procedure(s)

QA CAL-05.v9

Calibration procedure for dipole validation kits above 700 MHz

19-29-2016

Calibration date:

September 13, 2016

This calibration certificate documents the traceability to national standards, which realize the physical units of measurements (SI). The measurements and the uncertainties with confidence probability are given on the following pages and are part of the certificate.

All calibrations have been conducted in the closed laboratory facility: environment temperature (22 ± 3)°C and humidity < 70%.

Calibration Equipment used (M&TE critical for calibration)

Approved by:	Katja Pokovic	Technical Manager	Il lly
Calibrated by:	Jeton Kastrati	Laboratory Technician	1 - 1/1 -
	Name	Function	Signature
Network Analyzer HP 8753E	SN: US37390585	18-Oct-01 (in house check Oct-15)	In house check: Oct-16
RF generator R&S SMT-06	SN: 100972	15-Jun-15 (in house check Jun-15)	In house check: Oct-16
Power sensor HP 8481A	SN: MY41092317	07-Oct-15 (No. 217-02223)	In house check: Oct-16
Power sensor HP 8481A	SN: US37292783	07-Oct-15 (No. 217-02222)	In house check: Oct-16
Power meter EPM-442A	SN: GB37480704	07-Oct-15 (No. 217-02222)	In house check: Oct-16
Secondary Standards	ID#	Check Date (in house)	Scheduled Check
DAE4	SN: 601	30-Dec-15 (No. DAE4-601_Dec15)	Dec-16
Reference Probe EX3DV4	SN: 7349	15-Jun-16 (No. EX3-7349_Jun16)	Jun-17
Type-N mismatch combination	SN: 5047.2 / 06327	05-Apr-16 (No. 217-02295)	Apr-17
Reference 20 dB Altenuator	SN: 5058 (20k)	05-Apr-16 (No. 217-02292)	Apr-17
Power sensor NRP-Z91	SN: 103245	06-Apr-16 (No. 217-02289)	Apr-17
Power sensor NRP-Z91	SN: 103244	06-Apr-16 (No. 217-02288)	Apr-17
Power meter NRP	SN: 104778	06-Apr-16 (No. 217-02288/02289)	Apr-17
Primary Standards	ID #	Cal Date (Certificate No.)	Scheduled Calibration

Issued: September 13, 2016

This calibration certificate shall not be reproduced except in full without written approval of the laboratory.

Certificate No: D2450V2-797_Sep16

Calibration Laboratory of

Schmid & Partner
Engineering AG
Zeughausstrasse 43, 8004 Zurich, Switzerland





S Schweizerischer Kalibrierdienst
C Service suisse d'étalonnage
Servizio svizzero di taratura
Swiss Calibration Service

Accreditation No.: SCS 0108

Accredited by the Swiss Accreditation Service (SAS)

The Swiss Accreditation Service is one of the signatories to the EA

Multilateral Agreement for the recognition of calibration certificates

Glossary:

TSL

tissue simulating liquid

ConvF N/A sensitivity in TSL / NORM x,y,z not applicable or not measured

Calibration is Performed According to the Following Standards:

- a) IEEE Std 1528-2013, "IEEE Recommended Practice for Determining the Peak Spatial-Averaged Specific Absorption Rate (SAR) in the Human Head from Wireless Communications Devices: Measurement Techniques", June 2013
- b) IEC 62209-1, "Procedure to measure the Specific Absorption Rate (SAR) for hand-held devices used in close proximity to the ear (frequency range of 300 MHz to 3 GHz)", February 2005
- c) IEC 62209-2, "Procedure to determine the Specific Absorption Rate (SAR) for wireless communication devices used in close proximity to the human body (frequency range of 30 MHz to 6 GHz)", March 2010
- d) KDB 865664, "SAR Measurement Requirements for 100 MHz to 6 GHz"

Additional Documentation:

e) DASY4/5 System Handbook

Methods Applied and Interpretation of Parameters:

- *Measurement Conditions:* Further details are available from the Validation Report at the end of the certificate. All figures stated in the certificate are valid at the frequency indicated.
- Antenna Parameters with TSL: The dipole is mounted with the spacer to position its feed
 point exactly below the center marking of the flat phantom section, with the arms oriented
 parallel to the body axis.
- Feed Point Impedance and Return Loss: These parameters are measured with the dipole positioned under the liquid filled phantom. The impedance stated is transformed from the measurement at the SMA connector to the feed point. The Return Loss ensures low reflected power. No uncertainty required.
- Electrical Delay: One-way delay between the SMA connector and the antenna feed point.
 No uncertainty required.
- SAR measured: SAR measured at the stated antenna input power.
- SAR normalized: SAR as measured, normalized to an input power of 1 W at the antenna connector.
- SAR for nominal TSL parameters: The measured TSL parameters are used to calculate the nominal SAR result.

The reported uncertainty of measurement is stated as the standard uncertainty of measurement multiplied by the coverage factor k=2, which for a normal distribution corresponds to a coverage probability of approximately 95%.

Measurement Conditions

DASY system configuration, as far as not given on page 1.

DASY Version	DASY5	V 52.8.8
Extrapolation	Advanced Extrapolation	
Phantom	Modular Flat Phantom	
Distance Dipole Center - TSL	10 mm	with Spacer
Zoom Scan Resolution	dx, dy , $dz = 5 mm$	
Frequency	2450 MHz ± 1 MHz	· · · · · · · · · · · · · · · · ·

Head TSL parameters

The following parameters and calculations were applied.

	Temperature	Permittivity	Conductivity
Nominal Head TSL parameters	22.0 °C	39.2	1.80 mho/m
Measured Head TSL parameters	(22.0 ± 0.2) °C	37.9 ± 6 %	1.88 mho/m ± 6 %
Head TSL temperature change during test	< 0.5 °C		

SAR result with Head TSL

SAR averaged over 1 cm ³ (1 g) of Head TSL	Condition	
SAR measured	250 mW input power	13.4 W/kg
SAR for nominal Head TSL parameters	normalized to 1W	52.1 W/kg ± 17.0 % (k=2)

SAR averaged over 10 cm ³ (10 g) of Head TSL	condition	
SAR measured	250 mW input power	6.26 W/kg
SAR for nominal Head TSL parameters	normalized to 1W	24.6 W/kg ± 16.5 % (k=2)

Body TSL parameters

The following parameters and calculations were applied.

	Temperature	Permittivity	Conductivity
Nominal Body TSL parameters	22.0 °C	52. 7	1.95 m ho/m
Measured Body TSL parameters	(22.0 ± 0 .2) °C	51.6 ± 6 %	2.04 mho/m ± 6 %
Body TSL temperature change during test	< 0.5 °C		

SAR result with Body TSL

SAR averaged over 1 cm ³ (1 g) of Body TSL	Condition	
SAR measured	250 mW input power	13.0 W/kg
SAR for nominal Body TSL parameters	normalized to 1W	50.7 W/kg ± 17.0 % (k=2)

SAR averaged over 10 cm ³ (10 g) of Body TSL	condition	
SAR measured	250 mW input power	6.13 W/kg
SAR for nominal Body TSL parameters	normalized to 1W	24.2 W/kg ± 16.5 % (k=2)

Certificate No: D2450V2-797_Sep16 Page 3 of 8

Appendix (Additional assessments outside the scope of SCS 0108)

Antenna Parameters with Head TSL

Impedance, transformed to feed point	53.8 Ω + 6.0 jΩ
Return Loss	- 23.3 dB

Antenna Parameters with Body TSL

Impedance, transformed to feed point	$50.8~\Omega + 8.0~\mathrm{j}\Omega$
Return Loss	- 22.0 dB

General Antenna Parameters and Design

Electrical Delay (one direction)	1.160 ns
----------------------------------	----------

After long term use with 100W radiated power, only a slight warming of the dipole near the feedpoint can be measured.

The dipole is made of standard semirigid coaxial cable. The center conductor of the feeding line is directly connected to the second arm of the dipole. The antenna is therefore short-circuited for DC-signals. On some of the dipoles, small end caps are added to the dipole arms in order to improve matching when loaded according to the position as explained in the "Measurement Conditions" paragraph. The SAR data are not affected by this change. The overall dipole length is still according to the Standard.

No excessive force must be applied to the dipole arms, because they might bend or the soldered connections near the feedpoint may be damaged.

Additional EUT Data

Manufactured by	SPEAG
Manufactured on	January 24, 2006

Certificate No: D2450V2-797_Sep16 Page 4 of 8

DASY5 Validation Report for Head TSL

Date: 13.09.2016

Test Laboratory: SPEAG, Zurich, Switzerland

DUT: Dipole 2450 MHz; Type: D2450V2; Serial: D2450V2 - SN:797

Communication System: UID 0 - CW; Frequency: 2450 MHz

Medium parameters used: f = 2450 MHz; $\sigma = 1.88 \text{ S/m}$; $\varepsilon_r = 37.9$; $\rho = 1000 \text{ kg/m}^3$

Phantom section: Flat Section

Measurement Standard: DASY5 (IEEE/IEC/ANSI C63.19-2011)

DASY52 Configuration:

Probe: EX3DV4 - SN7349; ConvF(7.72, 7.72, 7.72); Calibrated: 15.06.2016;

• Sensor-Surface: 1.4mm (Mechanical Surface Detection)

Electronics: DAE4 Sn601; Calibrated: 30.12.2015

Phantom: Flat Phantom 5.0 (front); Type: QD000P50AA; Serial: 1001

• DASY52 52.8.8(1258); SEMCAD X 14.6.10(7372)

Dipole Calibration for Head Tissue/Pin=250 mW, d=10mm/Zoom Scan (7x7x7)/Cube 0:


Measurement grid: dx=5mm, dy=5mm, dz=5mm

Reference Value = 113.4 V/m; Power Drift = -0.02 dB

Peak SAR (extrapolated) = 26.9 W/kg

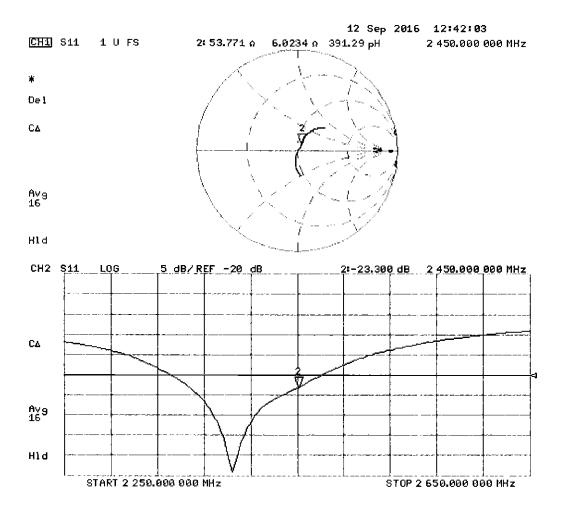
SAR(1 g) = 13.4 W/kg; SAR(10 g) = 6.26 W/kg

Maximum value of SAR (measured) = 21.9 W/kg



0 dB = 21.9 W/kg = 13.40 dBW/kg

Impedance Measurement Plot for Head TSL



DASY5 Validation Report for Body TSL

Date: 13.09.2016

Test Laboratory: SPEAG, Zurich, Switzerland

DUT: Dipole 2450 MHz; Type: D2450V2; Serial: D2450V2 - SN:797

Communication System: UID 0 - CW; Frequency: 2450 MHz

Medium parameters used: f = 2450 MHz; $\sigma = 2.04 \text{ S/m}$; $\varepsilon_r = 51.6$; $\rho = 1000 \text{ kg/m}^3$

Phantom section: Flat Section

Measurement Standard: DASY5 (IEEE/IEC/ANSI C63.19-2011)

DASY52 Configuration:

• Probe: EX3DV4 - SN7349; ConvF(7.79, 7.79, 7.79); Calibrated: 15.06.2016;

Sensor-Surface: 1.4mm (Mechanical Surface Detection)

Electronics: DAE4 Sn601; Calibrated: 30.12.2015

Phantom: Flat Phantom 5.0 (back); Type: QD000P50AA; Serial: 1002

• DASY52 52.8.8(1258); SEMCAD X 14.6.10(7372)

Dipole Calibration for Body Tissue/Pin=250 mW, d=10mm/Zoom Scan (7x7x7)/Cube 0:


Measurement grid: dx=5mm, dy=5mm, dz=5mm

Reference Value = 106.5 V/m; Power Drift = -0.04 dB

Peak SAR (extrapolated) = 25.6 W/kg

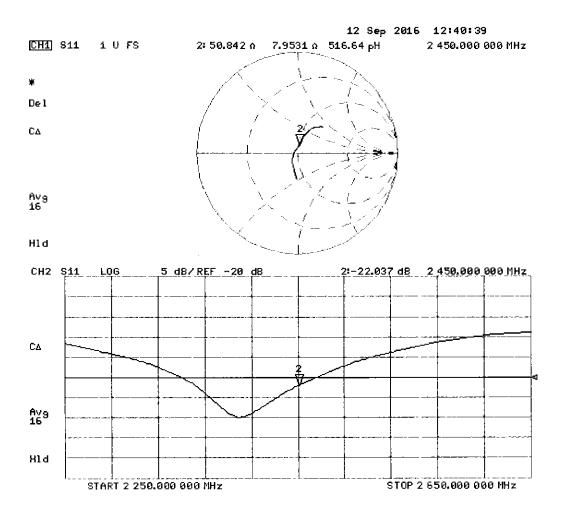
SAR(1 g) = 13 W/kg; SAR(10 g) = 6.13 W/kg

Maximum value of SAR (measured) = 21.2 W/kg



0 dB = 21.2 W/kg = 13.26 dBW/kg

Impedance Measurement Plot for Body TSL



Calibration Laboratory of Schmid & Partner Engineering AG Zeughausstrasse 43, 8004 Zurich, Switzerland





C

Schweizerischer Kallbrierdienst Service suisse d'étalonnage Servizio svizzero di taratura Swiss Calibration Service

Accreditation No.: SCS 0108

Accredited by the Swiss Accreditation Service (SAS)

The Swiss Accreditation Service is one of the signatories to the EA

Multilateral Agreement for the recognition of calibration certificates

Client

PC Test

Certificate No: D750V3-1003_Jan17

CALIBRATION CERTIFICATE

Object

D750V3 - SN:1003

Calibration procedure(s)

QA CAL-05.v9

Calibration procedure for dipole validation kits above 700 MHz

BNV 01/26/2017

Calibration date:

January 11, 2017

This calibration certificate documents the traceability to national standards, which realize the physical units of measurements (SI). The measurements and the uncertainties with confidence probability are given on the following pages and are part of the certificate.

All calibrations have been conducted in the closed laboratory facility: environment temperature (22 ± 3)°C and humidity < 70%.

Calibration Equipment used (M&TE critical for calibration)

Primary Standards	ID#	Cal Date (Certificate No.)	Scheduled Calibration
Power meter NRP	SN: 104778	06-Apr-16 (No. 217-02288/02289)	Apr-17
Power sensor NRP-Z91	SN: 103244	06-Apr-16 (No. 217-02288)	Apr-17
Power sensor NRP-Z91	SN: 103245	06-Apr-16 (No. 217-02289)	Apr-17
Reference 20 dB Attenuator	SN: 5058 (20k)	05-Apr-16 (No. 217-02292)	Apr-17
Type-N mismatch combination	SN: 5047.2 / 06327	05-Apr-16 (No. 217-02295)	Apr-17
Reference Probe EX3DV4	SN: 7349	31-Dec-16 (No. EX3-7349_Dec16)	Dec-17
DAE4	SN: 601	04-Jan-17 (No. DAE4-601_Jan17)	Jan-18
Secondary Standards	ID#	Check Date (in house)	Scheduled Check
Power meter EPM-442A	SN: GB37480704	07-Oct-15 (in house check Oct-16)	In house check: Oct-18
Power sensor HP 8481A	SN: US37292783	07-Oct-15 (in house check Oct-16)	In house check: Oct-18
Power sensor HP 8481A	SN: MY41092317	07-Oct-15 (in house check Oct-16)	In house check: Oct-18
RF generator R&S SMT-06	SN: 100972	15-Jun-15 (in house check Oct-16)	In house check: Oct-18
Network Analyzer HP 8753E	SN: US3739 0 585	18-Oct-01 (in house check Oct-16)	In house check: Oct-17
	Name	Function	Signature
Calibrated by:	Jeton Kastrati	Laboratory Technician	Colle
Approved by:	Katja Pokovic	Technical Manager	RUS

Issued: January 11, 2017

This calibration certificate shall not be reproduced except in full without written approval of the laboratory.

Calibration Laboratory of

Schmid & Partner
Engineering AG
Zeughausstrasse 43, 8004 Zurich, Switzerland





S Schweizerischer Kalibrierdienst
Service suisse d'étalonnage
Servizio svizzero di taratura
Swiss Calibration Service

Accreditation No.: SCS 0108

Accredited by the Swiss Accreditation Service (SAS)

The Swiss Accreditation Service is one of the signatories to the EA

Multilateral Agreement for the recognition of calibration certificates

Glossary:

TSL

tissue simulating liquid

ConvF N/A sensitivity in TSL / NORM x,y,z

not applicable or not measured

Calibration is Performed According to the Following Standards:

- a) IEEE Std 1528-2013, "IEEE Recommended Practice for Determining the Peak Spatial-Averaged Specific Absorption Rate (SAR) in the Human Head from Wireless Communications Devices: Measurement Techniques", June 2013
- b) IEC 62209-1, "Procedure to measure the Specific Absorption Rate (SAR) for hand-held devices used in close proximity to the ear (frequency range of 300 MHz to 3 GHz)", February 2005
- c) IEC 62209-2, "Procedure to determine the Specific Absorption Rate (SAR) for wireless communication devices used in close proximity to the human body (frequency range of 30 MHz to 6 GHz)", March 2010
- d) KDB 865664, "SAR Measurement Requirements for 100 MHz to 6 GHz"

Additional Documentation:

e) DASY4/5 System Handbook

Methods Applied and Interpretation of Parameters:

- Measurement Conditions: Further details are available from the Validation Report at the end of the certificate. All figures stated in the certificate are valid at the frequency indicated.
- Antenna Parameters with TSL: The dipole is mounted with the spacer to position its feed
 point exactly below the center marking of the flat phantom section, with the arms oriented
 parallel to the body axis.
- Feed Point Impedance and Return Loss: These parameters are measured with the dipole positioned under the liquid filled phantom. The impedance stated is transformed from the measurement at the SMA connector to the feed point. The Return Loss ensures low reflected power. No uncertainty required.
- Electrical Delay: One-way delay between the SMA connector and the antenna feed point. No uncertainty required.
- SAR measured: SAR measured at the stated antenna input power.
- SAR normalized: SAR as measured, normalized to an input power of 1 W at the antenna connector.
- SAR for nominal TSL parameters: The measured TSL parameters are used to calculate the nominal SAR result.

The reported uncertainty of measurement is stated as the standard uncertainty of measurement multiplied by the coverage factor k=2, which for a normal distribution corresponds to a coverage probability of approximately 95%.

Measurement Conditions

DASY system configuration, as far as not given on page 1.

DASY Version	DASY5	V52.8.8
Extrapolation	Advanced Extrapolation	
Phantom	Modular Flat Phantom	
Distance Dipole Center - TSL	15 mm	with Spacer
Zoom Scan Resolution	dx, dy, dz = 5 mm	
Frequency	750 MHz ± 1 MHz	

Head TSL parameters

The following parameters and calculations were applied.

	Temperature	Permittivity	Conductivity
Nominal Head TSL parameters	22.0 °C	41.9	0.89 mho/m
Measured Head TSL parameters	(22.0 ± 0.2) °C	41.6 ± 6 %	0.89 mho/m ± 6 %
Head TSL temperature change during test	< 0.5 °C		

SAR result with Head TSL

SAR averaged over 1 cm ³ (1 g) of Head TSL	Condition	
SAR measured	250 mW input power	2.10 W/kg
SAR for nominal Head TSL parameters	normalized to 1W	8.39 W/kg ± 17.0 % (k=2)

SAR averaged over 10 cm ³ (10 g) of Head TSL	condition	
SAR measured	250 mW input power	1.36 W/kg
SAR for nominal Head TSL parameters	normalized to 1W	5.43 W/kg ± 16.5 % (k=2)

Body TSL parameters

The following parameters and calculations were applied.

	Temperature	Permittivity	Conductivity
Nominal Body TSL parameters	22.0 °C	55.5	0.96 mho/m
Measured Body TSL parameters	(22.0 ± 0.2) °C	54.2 ± 6 %	0.96 mho/m ± 6 %
Body TSL temperature change during test	< 0.5 °C		

SAR result with Body TSL

SAR averaged over 1 cm³ (1 g) of Body TSL	Condition	
SAR measured	250 mW input power	2.21 W/kg
SAR for nominal Body TSL parameters	normalized to 1W	8.79 W/kg ± 17.0 % (k=2)

SAR averaged over 10 cm ³ (10 g) of Body TSL	condition	
SAR measured	250 mW input power	1.45 W/kg
SAR for nominal Body TSL parameters	normalized to 1W	5.78 W/kg ± 16.5 % (k=2)

Certificate No: D750V3-1003_Jan17

Appendix (Additional assessments outside the scope of SCS 0108)

Antenna Parameters with Head TSL

Impedance, transformed to feed point	54.3 Ω - 1.4 jΩ
Return Loss	- 27.3 dB

Antenna Parameters with Body TSL

Impedance, transformed to feed point	49.4 Ω - 6.0 jΩ
Return Loss	- 24.4 dB

General Antenna Parameters and Design

Electrical Delay (one direction)	1.034 ns

After long term use with 100W radiated power, only a slight warming of the dipole near the feedpoint can be measured.

The dipole is made of standard semirigid coaxial cable. The center conductor of the feeding line is directly connected to the second arm of the dipole. The antenna is therefore short-circuited for DC-signals. On some of the dipoles, small end caps are added to the dipole arms in order to improve matching when loaded according to the position as explained in the "Measurement Conditions" paragraph. The SAR data are not affected by this change. The overall dipole length is still according to the Standard.

No excessive force must be applied to the dipole arms, because they might bend or the soldered connections near the feedpoint may be damaged.

Additional EUT Data

Manufactured by	SPEAG
Manufactured on	January 21, 2009

Certificate No: D750V3-1003_Jan17

DASY5 Validation Report for Head TSL

Date: 11.01.2017

Test Laboratory: SPEAG, Zurich, Switzerland

DUT: Dipole 750 MHz; Type: D750V3; Serial: D750V3 - SN:1003

Communication System: UID 0 - CW; Frequency: 750 MHz

Medium parameters used: f = 750 MHz; $\sigma = 0.89 \text{ S/m}$; $\varepsilon_r = 41.6$; $\rho = 1000 \text{ kg/m}^3$

Phantom section: Flat Section

Measurement Standard: DASY5 (IEEE/IEC/ANSI C63.19-2011)

DASY52 Configuration:

• Probe: EX3DV4 - SN7349; ConvF(10.17, 10.17, 10.17); Calibrated: 31.12.2016;

• Sensor-Surface: 1.4mm (Mechanical Surface Detection)

Electronics: DAE4 Sn601; Calibrated: 04.01.2017

Phantom: Flat Phantom 4.9 (front); Type: QD 00L P49 AA; Serial: 1001

DASY52 52.8.8(1258); SEMCAD X 14.6.10(7372)

Dipole Calibration for Head Tissue/Pin=250 mW, d=15mm/Zoom Scan (7x7x7)/Cube 0:


Measurement grid: dx=5mm, dy=5mm, dz=5mm

Reference Value = 59.38 V/m; Power Drift = -0.01 dB

Peak SAR (extrapolated) = 3.20 W/kg

SAR(1 g) = 2.1 W/kg; SAR(10 g) = 1.36 W/kg

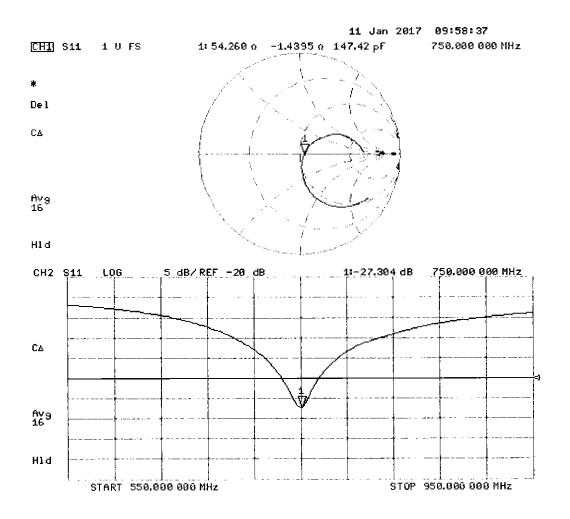
Maximum value of SAR (measured) = 2.82 W/kg



0 dB = 2.82 W/kg = 4.50 dBW/kg

Certificate No: D750V3-1003_Jan17

Impedance Measurement Plot for Head TSL



DASY5 Validation Report for Body TSL

Date: 10.01,2017

Test Laboratory: SPEAG, Zurich, Switzerland

DUT: Dipole 750 MHz; Type: D750V3; Serial: D750V3 - SN:1003

Communication System: UID 0 - CW; Frequency: 750 MHz

Medium parameters used: f = 750 MHz; $\sigma = 0.96 \text{ S/m}$; $\varepsilon_r = 54.2$; $\rho = 1000 \text{ kg/m}^3$

Phantom section: Flat Section

Measurement Standard: DASY5 (IEEE/IEC/ANSI C63.19-2011)

DASY52 Configuration:

Probe: EX3DV4 - SN7349; ConvF(9.99, 9.99, 9.99); Calibrated: 31.12.2016;

Sensor-Surface: 1.4mm (Mechanical Surface Detection)

Electronics: DAE4 Sn601; Calibrated: 04.01.2017

• Phantom: Flat Phantom 4.9 (Back); Type: QD 00R P49 AA; Serial: 1005

• DASY52 52.8.8(1258); SEMCAD X 14.6.10(7372)

Dipole Calibration for Body Tissue/Pin=250 mW, d=15mm/Zoom Scan (7x7x7)/Cube 0:

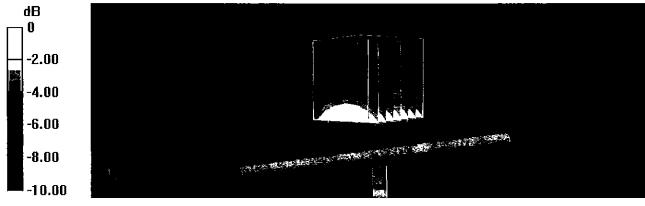
Measurement grid: dx=5mm, dy=5mm, dz=5mm

Reference Value = 58.22 V/m; Power Drift = -0.02 dB

Peak SAR (extrapolated) = 3.40 W/kg

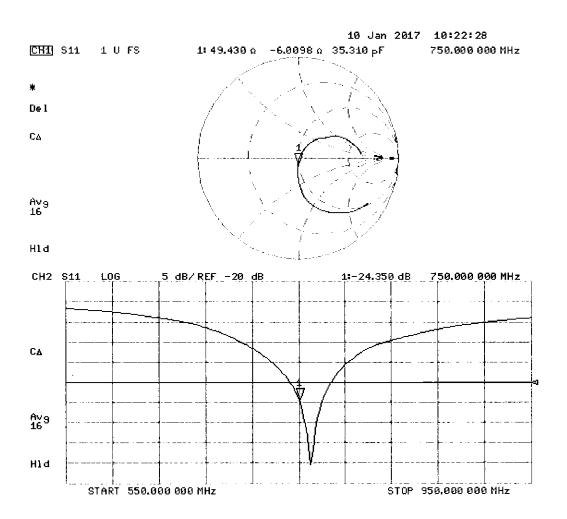
SAR(1 g) = 2.21 W/kg; SAR(10 g) = 1.45 W/kg

Maximum value of SAR (measured) = 2.98 W/kg



0 dB = 2.98 W/kg = 4.74 dBW/kg

Impedance Measurement Plot for Body TSL



Calibration Laboratory of

Schmid & Partner **Engineering AG** Zeughausstrasse 43, 8004 Zurich, Switzerland





Schweizerischer Kallbrierdienst Service suisse d'étalonnage Servizio svizzero di taratura **Swiss Calibration Service**

Accredited by the Swiss Accreditation Service (SAS) The Swiss Accreditation Service is one of the signatories to the EA Multilateral Agreement for the recognition of calibration certificates

Accreditation No.: SCS 0108

Client

PC Test

Certificate No: D835V2-4d133 Jul16

CALIBRATION CERTIFICATE

Object

D835V2 - SN:4d133

Calibration procedure(s)

QA CAL-05.v9

Calibration procedure for dipole validation kits above 700 MHz

Calibration date:

July 14, 2016

This calibration certificate documents the traceability to national standards, which realize the physical units of measurements (SI). The measurements and the uncertainties with confidence probability are given on the following pages and are part of the certificate.

All calibrations have been conducted in the closed laboratory facility: environment temperature (22 ± 3)°C and humidity < 70%.

Calibration Equipment used (M&TE critical for calibration)

Primary Standards	ID#	Cal Date (Certificate No.)	Scheduled Calibration
Power meter NRP	SN: 104778	06-Apr-16 (No. 217-02288/02289)	Apr-17
Power sensor NRP-Z91	SN: 103244	06-Apr-16 (No. 217-02288)	Apr-17
Power sensor NRP-Z91	SN: 103245	06-Apr-16 (No. 217-02289)	Apr-17
Reference 20 dB Attenuator	SN: 5058 (20k)	05-Apr-16 (No. 217-02292)	Apr-17
Type-N mismatch combination	SN: 5047.2 / 06327	05-Apr-16 (No. 217-02295)	Apr-17
Reference Probe EX3DV4	SN: 7349	15-Jun-16 (No. EX3-7349_Jun16)	Jun-17
DAE4	SN: 601	30-Dec-15 (No. DAE4-601_Dec15)	Dec-16
Secondary Standards	ID#	Check Date (in house)	Scheduled Check
Power meter EPM-442A	SN: GB37480704	07-Oct-15 (No. 217-02222)	In house check: Oct-16
Power sensor HP 8481A	SN: US37292783	07-Oct-15 (No. 217-02222)	In house check: Oct-16
Power sensor HP 8481A	SN: MY41092317	07-Oct-15 (No. 217-02223)	In house check: Oct-16
RF generator R&S SMT-06	SN: 100972	15-Jun-15 (in house check Jun-15)	In house check: Oct-16
Network Analyzer HP 8753E	SN: US37390585	18-Oct-01 (in house check Oct-15)	In house check: Oct-16
	Name	Function	Signalure
Calibrated by:	Jeton Kastrati	Laboratory Technician	242
Approved by:	Kalja Pokovic	Technical Manager	W.

Issued: July 14, 2016

This calibration certificate shall not be reproduced except in full without written approval of the laboratory.

Certificate No: D835V2-4d133_Jul16

Page 1 of 8

Calibration Laboratory of

Schmid & Partner
Engineering AG
Zeughausstrasse 43, 8004 Zurich, Switzerland





S

Schweizerischer Kalibrierdienst Service suisse d'étalonnage Servizio svizzero di taratura Swiss Calibration Service

Accreditation No.: SCS 0108

Accredited by the Swiss Accreditation Service (SAS)

The Swiss Accreditation Service is one of the signatories to the EA

Multilateral Agreement for the recognition of calibration certificates

Glossary:

TSL

tissue simulating liquid

ConvF

sensitivity in TSL / NORM x,y,z

N/A not applicable or not measured

Calibration is Performed According to the Following Standards:

- a) IEEE Std 1528-2013, "IEEE Recommended Practice for Determining the Peak Spatial-Averaged Specific Absorption Rate (SAR) in the Human Head from Wireless Communications Devices: Measurement Techniques", June 2013
- b) IEC 62209-1, "Procedure to measure the Specific Absorption Rate (SAR) for hand-held devices used in close proximity to the ear (frequency range of 300 MHz to 3 GHz)", February 2005
- c) IEC 62209-2, "Procedure to determine the Specific Absorption Rate (SAR) for wireless communication devices used in close proximity to the human body (frequency range of 30 MHz to 6 GHz)", March 2010
- d) KDB 865664, "SAR Measurement Requirements for 100 MHz to 6 GHz"

Additional Documentation:

e) DASY4/5 System Handbook

Methods Applied and Interpretation of Parameters:

- *Measurement Conditions:* Further details are available from the Validation Report at the end of the certificate. All figures stated in the certificate are valid at the frequency indicated.
- Antenna Parameters with TSL: The dipole is mounted with the spacer to position its feed
 point exactly below the center marking of the flat phantom section, with the arms oriented
 parallel to the body axis.
- Feed Point Impedance and Return Loss: These parameters are measured with the dipole positioned under the liquid filled phantom. The impedance stated is transformed from the measurement at the SMA connector to the feed point. The Return Loss ensures low reflected power. No uncertainty required.
- Electrical Delay: One-way delay between the SMA connector and the antenna feed point.
 No uncertainty required.
- SAR measured: SAR measured at the stated antenna input power.
- SAR normalized: SAR as measured, normalized to an input power of 1 W at the antenna connector.
- SAR for nominal TSL parameters: The measured TSL parameters are used to calculate the nominal SAR result.

The reported uncertainty of measurement is stated as the standard uncertainty of measurement multiplied by the coverage factor k=2, which for a normal distribution corresponds to a coverage probability of approximately 95%.

Certificate No: D835V2-4d133_Jul16

Page 2 of 8

Measurement Conditions

DASY system configuration, as far as not given on page 1

DASY Version	DASY5	V52.8.8
Extrapolation	Advanced Extrapolation	
Phantom	Modular Flat Phantom	
Distance Dipole Center - TSL	15 mm	with Spacer
Zoom Scan Resolution	dx, dy , $dz = 5 mm$	
Frequency	835 MHz ± 1 MHz	

Head TSL parameters

The following parameters and calculations were applied.

	Temperature	Permittivity	Conductivity
Nominal Head TSL parameters	22.0 °C	41.5	0.90 mho/m
Measured Head TSL parameters	(22.0 ± 0.2) °C	40.6 ± 6 %	0.94 mho/m ± 6 %
Head TSL temperature change during test	< 0.5 °C		

SAR result with Head TSL

SAR averaged over 1 cm ³ (1 g) of Head TSL	Condition	
SAR measured	250 mW input power	2.42 W/kg
SAR for nominal Head TSL parameters	normalized to 1W	9.32 W/kg ± 17.0 % (k=2)

SAR averaged over 10 cm ³ (10 g) of Head TSL	condition	
SAR measured	250 mW input power	1.57 W/kg
SAR for nominal Head TSL parameters	normalized to 1W	6.10 W/kg ± 16.5 % (k=2)

Body TSL parameters

The following parameters and calculations were applied.

	Temperature	Permittivity	Conductivity
Nominal Body TSL parameters	22.0 °C	55.2	0.97 mho/m
Measured Body TSL parameters	(22.0 ± 0.2) °C	54.9 ± 6 %	1.01 mho/m ± 6 %
Body TSL temperature change during test	< 0.5 °C		

SAR result with Body TSL

SAR averaged over 1 cm³ (1 g) of Body TSL	Condition	
SAR measured	250 mW input power	2.45 W/kg
SAR for nominal Body TSL parameters	normalized to 1W	9.50 W/kg ± 17.0 % (k=2)

SAR averaged over 10 cm ³ (10 g) of Body TSL	condition	
SAR measured	250 mW input power	1.59 W/kg
SAR for nominal Body TSL parameters	normalized to 1W	6.20 W/kg ± 16.5 % (k=2)

Certificate No: D835V2-4d133_Jul16 Page 3 of 8

Appendix (Additional assessments outside the scope of SCS 0108)

Antenna Parameters with Head TSL

Impedance, transformed to feed point	50.5 Ω - 5.1 jΩ
Return Loss	- 25.7 dB

Antenna Parameters with Body TSL

Impedance, transformed to feed point	46.4 Ω - 7.5 jΩ
Return Loss	- 21.3 dB

General Antenna Parameters and Design

Electrical Delay (one direction) 1.395 ns

After long term use with 100W radiated power, only a slight warming of the dipole near the feedpoint can be measured.

The dipole is made of standard semirigid coaxial cable. The center conductor of the feeding line is directly connected to the second arm of the dipole. The antenna is therefore short-circuited for DC-signals. On some of the dipoles, small end caps are added to the dipole arms in order to improve matching when loaded according to the position as explained in the "Measurement Conditions" paragraph. The SAR data are not affected by this change. The overall dipole length is still according to the Standard.

No excessive force must be applied to the dipole arms, because they might bend or the soldered connections near the feedpoint may be damaged.

Additional EUT Data

Manufactured by	SPEAG
Manufactured on	July 22, 2011

Certificate No: D835V2-4d133_Jul16

DASY5 Validation Report for Head TSL

Date: 14.07.2016

Test Laboratory: SPEAG, Zurich, Switzerland

DUT: Dipole 835 MHz; Type: D835V2; Serial: D835V2 - SN:4d133

Communication System: UID 0 - CW; Frequency: 835 MHz

Medium parameters used: f = 835 MHz; $\sigma = 0.94 \text{ S/m}$; $\varepsilon_r = 40.6$; $\rho = 1000 \text{ kg/m}^3$

Phantom section: Flat Section

Measurement Standard: DASY5 (IEEE/IEC/ANSI C63.19-2011)

DASY52 Configuration:

• Probe: EX3DV4 - SN7349; ConvF(9.72, 9.72, 9.72); Calibrated: 15.06.2016;

• Sensor-Surface: 1.4mm (Mechanical Surface Detection)

Electronics: DAE4 Sn601; Calibrated: 30.12.2015

• Phantom: Flat Phantom 4.9L; Type: QD000P49AA; Serial: 1001

• DASY52 52.8.8(1258); SEMCAD X 14.6.10(7372)

Dipole Calibration for Head Tissue/Pin=250 mW, d=15mm/Zoom Scan (7x7x7)/Cube 0:

Measurement grid: dx=5mm, dy=5mm, dz=5mm

Reference Value = 61.36 V/m; Power Drift = 0.03 dB

Peak SAR (extrapolated) = 3.64 W/kg

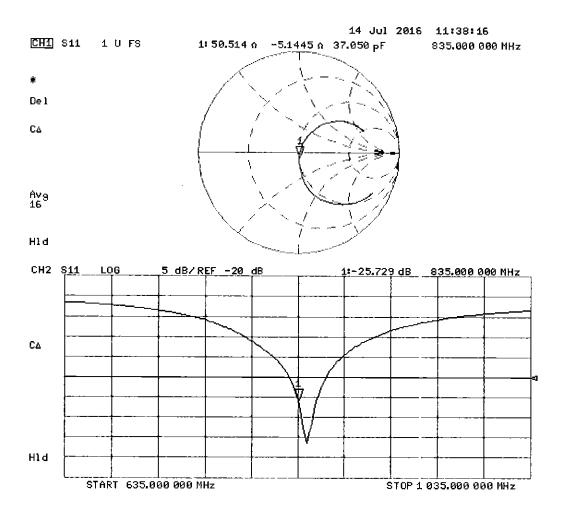
SAR(1 g) = 2.42 W/kg; SAR(10 g) = 1.57 W/kg

Maximum value of SAR (measured) = 3.23 W/kg



0 dB = 3.23 W/kg = 5.09 dBW/kg

Impedance Measurement Plot for Head TSL



DASY5 Validation Report for Body TSL

Date: 13.07.2016

Test Laboratory: SPEAG, Zurich, Switzerland

DUT: Dipole 835 MHz; Type: D835V2; Serial: D835V2 - SN:4d133

Communication System: UID 0 - CW; Frequency: 835 MHz

Medium parameters used: f = 835 MHz; $\sigma = 1.01$ S/m; $\epsilon_r = 54.9$; $\rho = 1000$ kg/m³

Phantom section: Flat Section

Measurement Standard: DASY5 (IEEE/IEC/ANSI C63.19-2011)

DASY52 Configuration:

Probe: EX3DV4 - SN7349; ConvF(9.73, 9.73, 9.73); Calibrated: 15.06.2016;

• Sensor-Surface: 1.4mm (Mechanical Surface Detection)

• Electronics: DAE4 Sn601; Calibrated: 30.12.2015

Phantom: Flat Phantom 4.9L; Type: QD000P49AA; Serial: 1001

DASY52 52.8.8(1258); SEMCAD X 14.6.10(7372)

Dipole Calibration for Body Tissue/Pin=250 mW, d=15mm/Zoom Scan (7x7x7)/Cube 0:


Measurement grid: dx=5mm, dy=5mm, dz=5mm

Reference Value = 59.93 V/m; Power Drift = -0.02 dB

Peak SAR (extrapolated) = 3.62 W/kg

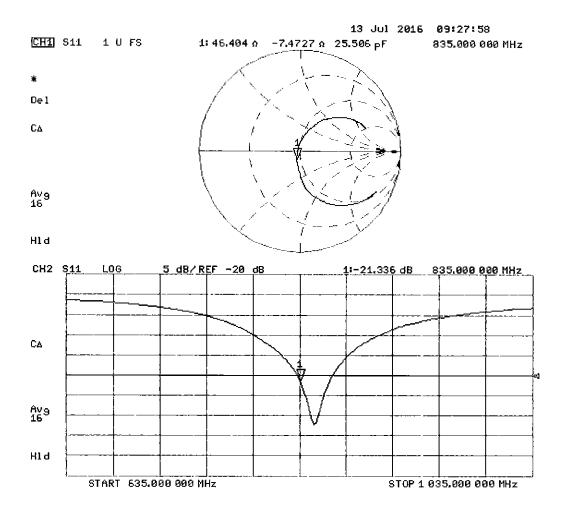
SAR(1 g) = 2.45 W/kg; SAR(10 g) = 1.59 W/kg

Maximum value of SAR (measured) = 3.24 W/kg



0 dB = 3.24 W/kg = 5.11 dBW/kg

Impedance Measurement Plot for Body TSL



Calibration Laboratory of Schmid & Partner Engineering AG Zeughausstrasse 43, 8004 Zurich, Switzerland





S Schweizerischer Kalibrierdienst
C Service suisse d'étalonnage
Servizio svizzero di taratura
S Swiss Calibration Service

Accredited by the Swiss Accreditation Service (SAS)

The Swiss Accreditation Service Is one of the signatories to the EA

Multilateral Agreement for the recognition of calibration certificates

Accreditation No.: SCS 0108

Client

PC Test

Certificate No: D2450V2-981_Jul16

CALIBRATION CERTIFICATE

Object

D2450V2 - SN:981

Calibration procedure(s)

QA CAL-05.v9

Calibration procedure for dipole validation kits above 700 MHz

8/9/16

Calibration date:

July 25, 2016

This calibration certificate documents the traceability to national standards, which realize the physical units of measurements (SI). The measurements and the uncertainties with confidence probability are given on the following pages and are part of the certificate.

All calibrations have been conducted in the closed laboratory facility: environment temperature (22 ± 3)°C and humidity < 70%.

Calibration Equipment used (M&TE critical for calibration)

Primary Standards	ID#	Cal Date (Certificate No.)	Scheduled Calibration
Power meter NRP	SN: 104778	06-Apr-16 (No. 217-02288/02289)	Apr-17
Power sensor NRP-Z91	SN: 103244	06-Apr-16 (No. 217-02288)	Apr-17
Power sensor NRP-Z91	SN: 103245	06-Apr-16 (No. 217-02289)	Apr-17
Reference 20 dB Attenuator	SN: 5058 (20k)	05-Apr-16 (No. 217-02292)	Apr-17
Type-N mismatch combination	SN: 5047.2 / 06327	05-Apr-16 (No. 217-02295)	Apr-17
Reference Probe EX3DV4	SN: 7349	15-Jun-16 (No. EX3-7349_Jun16)	Jun-17
DAE4	SN: 601	30-Dec-15 (No. DAE4-601_Dec15)	Dec-16
Secondary Standards	ID#	Check Dale (in house)	Scheduled Check
Power meter EPM-442A	SN: GB37480704	07-Oct-15 (No. 217-02222)	In house check: Oct-16
Power sensor HP 8481A	SN: US37292783	07-Ocl-15 (No. 217-02222)	In house check: Oct-16
Power sensor HP 8481A	SN: MY41092317	07-Oct-15 (No. 217-02223)	In house check: Oct-16
RF generator R&S SMT-06	SN: 100972	15-Jun-15 (in house check Jun-15)	In house check: Oct-16
Network Analyzer HP 8753E	SN: US37390585	18-Oct-01 (in house check Oct-15)	In house check: Oct-16
	Name	Function	Signalure
Calibrated by:	Michael Weber	Laboratory Technician	Miller
Approved by:	Katja Pokovic	Technical Manager	RUL

Issued: July 27, 2016

This calibration certificate shall not be reproduced except in full without written approval of the laboratory.

Certificate No: D2450V2-981_Jul16

Page 1 of 8

Calibration Laboratory of

Schmid & Partner
Engineering AG
Zeughausstrasse 43, 8004 Zurich, Switzerland





S Schweizerischer Kalibrierdienst
C Service suisse d'étalonnage
Servizio svizzero di taratura
S Swiss Calibration Service

Accreditation No.: SCS 0108

Accredited by the Swiss Accreditation Service (SAS)

The Swiss Accreditation Service is one of the signatories to the EA

Multilateral Agreement for the recognition of calibration certificates

Glossary:

TSL

tissue simulating liquid

ConvF N/A sensitivity in TSL / NORM x,y,z not applicable or not measured

Calibration is Performed According to the Following Standards:

- a) IEEE Std 1528-2013, "IEEE Recommended Practice for Determining the Peak Spatial-Averaged Specific Absorption Rate (SAR) in the Human Head from Wireless Communications Devices: Measurement Techniques", June 2013
- b) IEC 62209-1, "Procedure to measure the Specific Absorption Rate (SAR) for hand-held devices used in close proximity to the ear (frequency range of 300 MHz to 3 GHz)", February 2005
- c) IEC 62209-2, "Procedure to determine the Specific Absorption Rate (SAR) for wireless communication devices used in close proximity to the human body (frequency range of 30 MHz to 6 GHz)", March 2010
- d) KDB 865664, "SAR Measurement Requirements for 100 MHz to 6 GHz"

Additional Documentation:

e) DASY4/5 System Handbook

Methods Applied and Interpretation of Parameters:

- *Measurement Conditions:* Further details are available from the Validation Report at the end of the certificate. All figures stated in the certificate are valid at the frequency indicated.
- Antenna Parameters with TSL: The dipole is mounted with the spacer to position its feed
 point exactly below the center marking of the flat phantom section, with the arms oriented
 parallel to the body axis.
- Feed Point Impedance and Return Loss: These parameters are measured with the dipole
 positioned under the liquid filled phantom. The impedance stated is transformed from the
 measurement at the SMA connector to the feed point. The Return Loss ensures low
 reflected power. No uncertainty required.
- Electrical Delay: One-way delay between the SMA connector and the antenna feed point.
 No uncertainty required.
- SAR measured: SAR measured at the stated antenna input power.
- SAR normalized: SAR as measured, normalized to an input power of 1 W at the antenna connector.
- SAR for nominal TSL parameters: The measured TSL parameters are used to calculate the nominal SAR result.

The reported uncertainty of measurement is stated as the standard uncertainty of measurement multiplied by the coverage factor k=2, which for a normal distribution corresponds to a coverage probability of approximately 95%.

Certificate No: D2450V2-981_Jul16 Page 2 of 8

Measurement Conditions

DASY system configuration, as far as not given on page 1.

DASY Version	DASY5	V52.8.8
Extrapolation	Advanced Extrapolation	
Phantom	Modular Flat Phantom	
Distance Dipole Center - TSL	10 mm	with Spacer
Zoom Scan Resolution	dx, dy , $dz = 5 mm$	
Frequency	2450 MHz ± 1 MHz	

Head TSL parameters

The following parameters and calculations were applied.

	Temperature	Permittivity	Conductivity
Nominal Head TSL parameters	22.0 °C	39.2	1.80 mho/m
Measured Head TSL parameters	(22.0 ± 0.2) °C	38.0 ± 6 %	1.86 mho/m ± 6 %
Head TSL temperature change during test	< 0.5 °C		

SAR result with Head TSL

SAR averaged over 1 cm ³ (1 g) of Head TSL	Condition	
SAR measured	250 mW input power	13.5 W/kg
SAR for nominal Head TSL parameters	normalized to 1W	52.8 W/kg ± 17.0 % (k=2)

SAR averaged over 10 cm ³ (10 g) of Head TSL	condition	
SAR measured	250 mW input power	6.26 W/kg
SAR for nominal Head TSL parameters	normalized to 1W	24.7 W/kg ± 16.5 % (k=2)

Body TSL parameters

The following parameters and calculations were applied.

	Temperature	Permittivity_	Conductivity
Nominal Body TSL parameters	22.0 °C	52.7	1.95 mho/m
Measured Body TSL parameters	(22.0 ± 0.2) °C	51.8 ± 6 %	2.03 mho/m ± 6 %
Body TSL temperature change during test	< 0.5 °C		****

SAR result with Body TSL

SAR averaged over 1 cm ³ (1 g) of Body TSL	Condition	
SAR measured	250 mW input power	13.0 W/kg
SAR for nominal Body TSL parameters	normalized to 1W	50.8 W/kg ± 17.0 % (k=2)

SAR averaged over 10 cm ³ (10 g) of Body TSL	condition	
SAR measured	250 mW input power	6.04 W/kg
SAR for nominal Body TSL parameters	normalized to 1W	23.8 W/kg ± 16.5 % (k=2)

Certificate No: D2450V2-981_Jul16 Page 3 of 8

Appendix (Additional assessments outside the scope of SCS 0108)

Antenna Parameters with Head TSL

Impedance, transformed to feed point	53.2 Ω + 3.4 jΩ
Return Loss	- 26.9 dB

Antenna Parameters with Body TSL

Impedance, transformed to feed point	50.2 Ω + 4.5 jΩ
Return Loss	- 27.0 dB

General Antenna Parameters and Design

Electrical Delay (one direction)	1.162 ns
----------------------------------	----------

After long term use with 100W radiated power, only a slight warming of the dipole near the feedpoint can be measured.

The dipole is made of standard semirigid coaxial cable. The center conductor of the feeding line is directly connected to the second arm of the dipole. The antenna is therefore short-circuited for DC-signals. On some of the dipoles, small end caps are added to the dipole arms in order to improve matching when loaded according to the position as explained in the "Measurement Conditions" paragraph. The SAR data are not affected by this change. The overall dipole length is still according to the Standard.

No excessive force must be applied to the dipole arms, because they might bend or the soldered connections near the feedpoint may be damaged.

Additional EUT Data

Manufactured by	SPEAG
Manufactured on	December 30, 2014

Certificate No: D2450V2-981_Jul16

DASY5 Validation Report for Head TSL

Date: 13.07.2016

Test Laboratory: SPEAG, Zurich, Switzerland

DUT: Dipole 2450 MHz D2450V2; Type: D2450V2; Serial: D2450V2 - SN:981

Communication System: UID 0 - CW; Frequency: 2450 MHz

Medium parameters used: f = 2450 MHz; $\sigma = 1.86 \text{ S/m}$; $\varepsilon_r = 38$; $\rho = 1000 \text{ kg/m}^3$

Phantom section: Flat Section

Measurement Standard: DASY5 (IEEE/IEC/ANSI C63.19-2011)

DASY52 Configuration:

• Probe: EX3DV4 - SN7349; ConvF(7.72, 7.72, 7.72); Calibrated: 15.06.2016;

Sensor-Surface: 1.4mm (Mechanical Surface Detection)

• Electronics: DAE4 Sn601; Calibrated: 30.12.2015

Phantom: Flat Phantom 5.0 (front); Type: QD000P50AA; Serial: 1001

• DASY52 52.8.8(1258); SEMCAD X 14.6.10(7372)

Dipole Calibration for Head Tissue/Pin=250 mW, d=10mm/Zoom Scan (7x7x7)/Cube 0:

Measurement grid: dx=5mm, dy=5mm, dz=5mm

Reference Value = 115.8 V/m; Power Drift = 0.02 dB

Peak SAR (extrapolated) = 27.4 W/kg

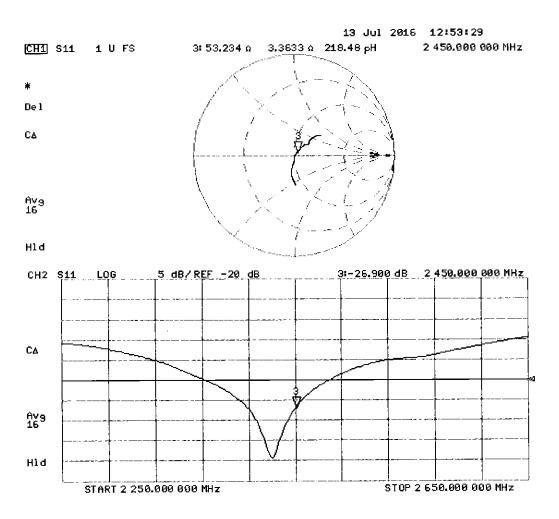
SAR(1 g) = 13.5 W/kg; SAR(10 g) = 6.26 W/kg

Maximum value of SAR (measured) = 22.5 W/kg



0 dB = 22.5 W/kg = 13.52 dBW/kg

Impedance Measurement Plot for Head TSL



DASY5 Validation Report for Body TSL

Date: 25.07.2016

Test Laboratory: SPEAG, Zurich, Switzerland

DUT: Dipole 2450 MHz D2450V2; Type: D2450V2; Serial: D2450V2 - SN:981

Communication System: UID 0 - CW; Frequency: 2450 MHz

Medium parameters used: f = 2450 MHz; $\sigma = 2.03 \text{ S/m}$; $\varepsilon_r = 51.8$; $\rho = 1000 \text{ kg/m}^3$

Phantom section: Flat Section

Measurement Standard: DASY5 (IEEE/IEC/ANSI C63.19-2011)

DASY52 Configuration:

Probe: EX3DV4 - SN7349; ConvF(7.79, 7.79, 7.79); Calibrated: 15.06.2016;

• Sensor-Surface: 1.4mm (Mechanical Surface Detection)

Electronics: DAE4 Sn601; Calibrated: 30.12.2015

Phantom: Flat Phantom 5.0 (back); Type: QD000P50AA; Serial: 1002

• DASY52 52.8.8(1258); SEMCAD X 14.6.10(7372)

Dipole Calibration for Body Tissue/Pin=250 mW, d=10mm/Zoom Scan (7x7x7)/Cube θ:


Measurement grid: dx=5mm, dy=5mm, dz=5mm

Reference Value = 107.1 V/m; Power Drift = -0.02 dB

Peak SAR (extrapolated) = 26.0 W/kg

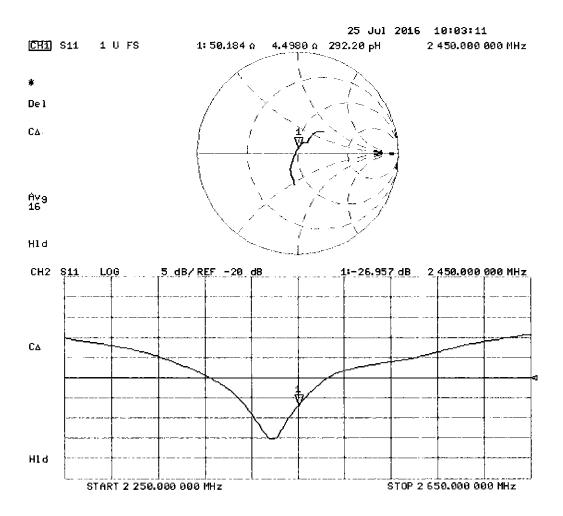
SAR(1 g) = 13 W/kg; SAR(10 g) = 6.04 W/kg

Maximum value of SAR (measured) = 21.4 W/kg



0 dB = 21.4 W/kg = 13.30 dBW/kg

Impedance Measurement Plot for Body TSL



Calibration Laboratory of Schmid & Partner Engineering AG Zeughausstrasse 43, 8004 Zurich, Switzerland





S Schweizerischer Kalibrierdienst
C Service suisse d'étalonnage
Servizio svizzero di taratura
Swiss Calibration Service

Accreditation No.: SCS 0108

Certificate No: ES3-3209 Mar17

Accredited by the Swiss Accreditation Service (SAS)

The Swiss Accreditation Service is one of the signatories to the EA Multilateral Agreement for the recognition of calibration certificates

Client

PC Test

CALIBRATION CERTIFICATE

Object

ES3DV3 - SN:3209

Calibration procedure(s)

QA CAL-01.v9, QA CAL-23.v5, QA CAL-25.v6
Calibration procedure for dosimetric E-field probes

13-27-2017

Calibration date:

March 14, 2017

This calibration certificate documents the traceability to national standards, which realize the physical units of measurements (SI). The measurements and the uncertainties with confidence probability are given on the following pages and are part of the certificate.

All calibrations have been conducted in the closed laboratory facility: environment temperature (22 ± 3)°C and humidity < 70%.

Calibration Equipment used (M&TE critical for calibration)

Primary Standards	ID	Cal Date (Certificate No.)	Scheduled Calibration
Power meter NRP	SN: 104778	06-Apr-16 (No. 217-02288/02289)	Apr-17
Power sensor NRP-Z91	SN: 103244	06-Apr-16 (No. 217-02288)	Apr-17
Power sensor NRP-Z91	SN: 103245	06-Apr-16 (No. 217-02289)	Apr-17
Reference 20 dB Attenuator	SN: S5277 (20x)	05-Apr-16 (No. 217-02293)	Apr-17
Reference Probe ES3DV2	SN: 3013	31-Dec-16 (No. ES3-3013_Dec16)	Dec-17
DAE4	SN: 660	7-Dec-16 (No. DAE4-660_Dec16)	Dec-17
Secondary Standards	ID	Check Date (in house)	Scheduled Check
Power meter E4419B	SN: GB41293874	06-Apr-16 (in house check Jun-16)	In house check: Jun-18
Power sensor E4412A	SN: MY41498087	06-Apr-16 (in house check Jun-16)	In house check: Jun-18
Power sensor E4412A	SN: 000110210	06-Apr-16 (in house check Jun-16)	In house check: Jun-18
RF generator HP 8648C	SN: US3642U01700	04-Aug-99 (in house check Jun-16)	In house check: Jun-18
Network Analyzer HP 8753E	SN: US37390585	18-Oct-01 (in house check Oct-16)	In house check: Oct-17

Name Function Signature

Calibrated by: Jeton Kastrati Laboratory Technician

Approved by: Katja Pokovic Technical Manager

Issued: March 16, 2017

This calibration certificate shall not be reproduced except in full without written approval of the laboratory.

Certificate No: ES3-3209_Mar17

Page 1 of 38

Calibration Laboratory of

Schmid & Partner Enaineerina AG Zeughausstrasse 43, 8004 Zurich, Switzerland





Schweizerischer Kalibrierdienst S Service suisse d'étalonnage C Servizio svizzero di taratura S Swiss Calibration Service

Accreditation No.: SCS 0108

Accredited by the Swiss Accreditation Service (SAS)

The Swiss Accreditation Service is one of the signatories to the EA Multilateral Agreement for the recognition of calibration certificates

Glossarv:

TSL

tissue simulating liquid NORMx,y,z sensitivity in free space

ConvF

sensitivity in TSL / NORMx,y,z diode compression point

DCP CF

crest factor (1/duty cycle) of the RF signal

A, B, C, D

modulation dependent linearization parameters

Polarization ϕ

φ rotation around probe axis

Polarization 9

9 rotation around an axis that is in the plane normal to probe axis (at measurement center),

i.e., $\theta = 0$ is normal to probe axis

Connector Angle

Certificate No: ES3-3209_Mar17

information used in DASY system to align probe sensor X to the robot coordinate system

Calibration is Performed According to the Following Standards:

- a) IEEE Std 1528-2013, "IEEE Recommended Practice for Determining the Peak Spatial-Averaged Specific Absorption Rate (SAR) in the Human Head from Wireless Communications Devices: Measurement Techniques", June 2013
- b) IEC 62209-1, "Procedure to measure the Specific Absorption Rate (SAR) for hand-held devices used in close proximity to the ear (frequency range of 300 MHz to 3 GHz)", February 2005
- IEC 62209-2. "Procedure to determine the Specific Absorption Rate (SAR) for wireless communication devices used in close proximity to the human body (frequency range of 30 MHz to 6 GHz)", March 2010
- KDB 865664, "SAR Measurement Requirements for 100 MHz to 6 GHz"

Methods Applied and Interpretation of Parameters:

- *NORMx,y,z*: Assessed for E-field polarization 9 = 0 (f ≤ 900 MHz in TEM-cell; f > 1800 MHz: R22 waveguide). NORMx,y,z are only intermediate values, i.e., the uncertainties of NORMx,y,z does not affect the E2-field uncertainty inside TSL (see below ConvF).
- NORM(f)x,y,z = NORMx,y,z * frequency response (see Frequency Response Chart). This linearization is implemented in DASY4 software versions later than 4.2. The uncertainty of the frequency response is included in the stated uncertainty of ConvF.
- DCPx.v.z: DCP are numerical linearization parameters assessed based on the data of power sweep with CW signal (no uncertainty required). DCP does not depend on frequency nor media.
- PAR: PAR is the Peak to Average Ratio that is not calibrated but determined based on the signal characteristics
- Ax,y,z; Bx,y,z; Cx,y,z; Dx,y,z; VRx,y,z: A, B, C, D are numerical linearization parameters assessed based on the data of power sweep for specific modulation signal. The parameters do not depend on frequency nor media. VR is the maximum calibration range expressed in RMS voltage across the diode.
- ConvF and Boundary Effect Parameters: Assessed in flat phantom using E-field (or Temperature Transfer Standard for f ≤ 800 MHz) and inside waveguide using analytical field distributions based on power measurements for f > 800 MHz. The same setups are used for assessment of the parameters applied for boundary compensation (alpha, depth) of which typical uncertainty values are given. These parameters are used in DASY4 software to improve probe accuracy close to the boundary. The sensitivity in TSL corresponds to NORMx,y,z * ConvF whereby the uncertainty corresponds to that given for ConvF. A frequency dependent ConvF is used in DASY version 4.4 and higher which allows extending the validity from ± 50 MHz to ± 100
- Spherical isotropy (3D deviation from isotropy): in a field of low gradients realized using a flat phantom exposed by a patch antenna.
- Sensor Offset: The sensor offset corresponds to the offset of virtual measurement center from the probe tip (on probe axis). No tolerance required.
- Connector Angle: The angle is assessed using the information gained by determining the NORMx (no uncertainty required).

March 14, 2017

Probe ES3DV3

SN:3209

Manufactured: Calibrated:

October 14, 2008 March 14, 2017

Calibrated for DASY/EASY Systems (Note: non-compatible with DASY2 system!)

March 14, 2017

DASY/EASY - Parameters of Probe: ES3DV3 - SN:3209

Basic Calibration Parameters

	Sensor X	Sensor Y	Sensor Z	Unc (k=2)	
Norm (μV/(V/m) ²) ^A	1.31	1.28	1.10	± 10.1 %	
DCP (mV) ^B	98.7	100.9	101.0		

Modulation Calibration Parameters

מוט	Communication System Name		A dB	B dB√μV	С	D dB	VR mV	Unc [⊨] (k=2)
0	CW	Х	0.0	0.0	1.0	0.00	185.7	±3.5 %
		Y	0.0	0.0	1.0		188.4	
		Z	0.0	0.0	1.0		174.0	

Note: For details on UID parameters see Appendix.

Sensor Model Parameters

	C1	C2	α	T1	T2	Т3	T4	T5	T6
	fF	fF	V-1	ms.V⁻²	ms.V ⁻¹	ms	V-2	V-1	
X	55.02	400.2	36.4	24.81	1.139	5.1	1.332	0.294	1.012
Y	53.76	389.5	36.01	25.47	1.401	5.1	1.486	0.333	1.011
Z	54.22	392	35.92	24.25	1.184	5.1	1.305	0.356	1.012

The reported uncertainty of measurement is stated as the standard uncertainty of measurement multiplied by the coverage factor k=2, which for a normal distribution corresponds to a coverage probability of approximately 95%.

B Numerical linearization parameter: uncertainty not required.

^A The uncertainties of Norm X,Y,Z do not affect the E²-field uncertainty inside TSL (see Pages 5 and 6).

E Uncertainty is determined using the max, deviation from linear response applying rectangular distribution and is expressed for the square of the field value.

ES3DV3- SN:3209 March 14, 2017

DASY/EASY - Parameters of Probe: ES3DV3 - SN:3209

Calibration Parameter Determined in Head Tissue Simulating Media

f (MHz) ^C	Relative Permittivity ^f	Conductivity (S/m) ^F	ConvF X	ConvF Y	ConvF Z	Alpha ^G	Depth ^G (mm)	Unc (k=2)
750	41.9	0.89	6.76	6.76	6.76	0.80	1.17	± 12.0 %
835	41.5	0.90	6.36	6.36	6.36	0.63	1.31	± 12.0 %
1750	40.1	1.37	5.50	5.50	5.50	0.74	1.16	± 12.0 %
1900	40.0	1.40	5.31	5.31	5.31	0.63	1.30	± 12.0 %
2300	39.5	1.67	4.92	4.92	4.92	0.80	1.20	± 12.0 %
2450	39.2	1.80	4.72	4.72	4.72	0.71	1.33	± 12.0 %
2600	39.0	1.96	4.53	4.53	4.53	0.69	1.37	± 12.0 %

^c Frequency validity above 300 MHz of ± 100 MHz only applies for DASY v4.4 and higher (see Page 2), else it is restricted to ± 50 MHz. The uncertainty is the RSS of the ConvF uncertainty at calibration frequency and the uncertainty for the indicated frequency band. Frequency validity below 300 MHz is ± 10, 25, 40, 50 and 70 MHz for ConvF assessments at 30, 64, 128, 150 and 220 MHz respectively. Above 5 GHz frequency validity can be extended to ± 110 MHz.

validity can be extended to ± 110 MHz.

F At frequencies below 3 GHz, the validity of tissue parameters (ε and σ) can be relaxed to ± 10% if liquid compensation formula is applied to measured SAR values. At frequencies above 3 GHz, the validity of tissue parameters (ε and σ) is restricted to ± 5%. The uncertainty is the RSS of the ConvF uncertainty for indicated target tissue parameters.

G Alpha/Depth are determined during calibration. SPEAG warrants that the remaining deviation due to the boundary effect after compensation is

⁶ Alpha/Depth are determined during calibration. SPEAG warrants that the remaining deviation due to the boundary effect after compensation is always less than ± 1% for frequencies below 3 GHz and below ± 2% for frequencies between 3-6 GHz at any distance larger than half the probe tip diameter from the boundary.

March 14, 2017

Certificate No: ES3-3209_Mar17

DASY/EASY - Parameters of Probe: ES3DV3 - SN:3209

Calibration Parameter Determined in Body Tissue Simulating Media

f (MHz) ^C	Relative Permittivity ^F	Conductivity (S/m) F	ConvF X	ConvF Y	ConvF Z	Alpha ^G	Depth ^G (mm)	Unc (k=2)
750	55.5	0.96	6.44	6.44	6.44	0.80	1.17	± 12.0 %
835	55.2	0.97	6.36	6.36	6.36	0.80	1.20	± 12.0 %
1750	53.4	1.49	5.13	5.13	5.13	0.51	1.53	± 12.0 %
1900	53.3	1.52	4.93	4.93	4.93	0.50	1.59	± 12.0 %
2300	52.9	1.81	4.62	4.62	4.62	0.80	1.24	± 12.0 %
2450	52.7	1.95	4.48	4.48	4.48	0.80	1.24	± 12.0 %
2600	52.5	2.16	4.26	4.26	4.26	0.80	1.20	± 12.0 %

^c Frequency validity above 300 MHz of ± 100 MHz only applies for DASY v4.4 and higher (see Page 2), else it is restricted to ± 50 MHz. The uncertainty is the RSS of the ConvF uncertainty at calibration frequency and the uncertainty for the indicated frequency band. Frequency validity below 300 MHz is ± 10, 25, 40, 50 and 70 MHz for ConvF assessments at 30, 64, 128, 150 and 220 MHz respectively. Above 5 GHz frequency validity can be extended to ± 110 MHz.

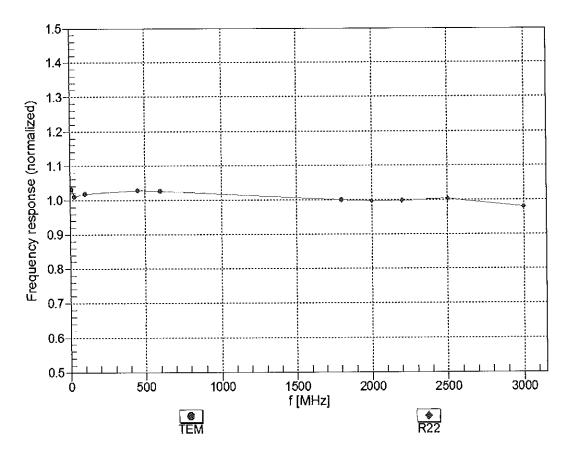
validity can be extended to ± 110 MHz.

F At frequencies below 3 GHz, the validity of tissue parameters (ε and σ) can be relaxed to ± 10% if liquid compensation formula is applied to measured SAR values. At frequencies above 3 GHz, the validity of tissue parameters (ε and σ) is restricted to ± 5%. The uncertainty is the RSS of the Comp properties of the comp parameters.

the CorvF uncertainty for indicated target tissue parameters.

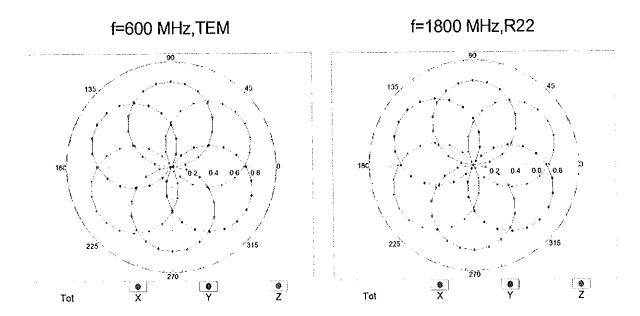
Galpha/Depth are determined during calibration. SPEAG warrants that the remaining deviation due to the boundary effect after compensation is always less than ± 1% for frequencies below 3 GHz and below ± 2% for frequencies between 3-6 GHz at any distance larger than half the probe tip diameter from the boundary.

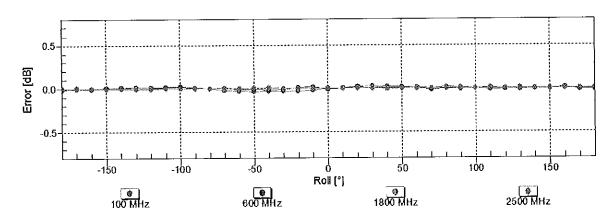
Frequency Response of E-Field (TEM-Cell:ifi110 EXX, Waveguide: R22)



Uncertainty of Frequency Response of E-field: ± 6.3% (k=2)

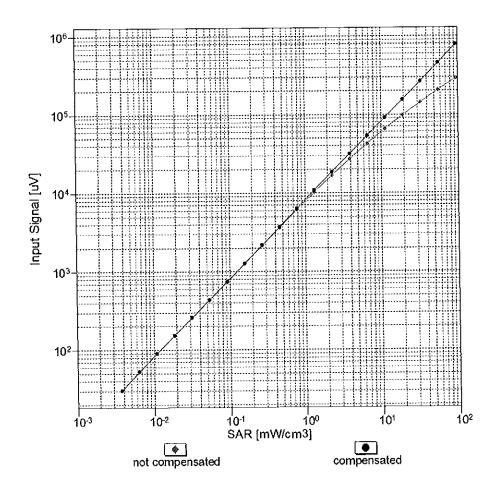
Receiving Pattern (ϕ), $\vartheta = 0^{\circ}$

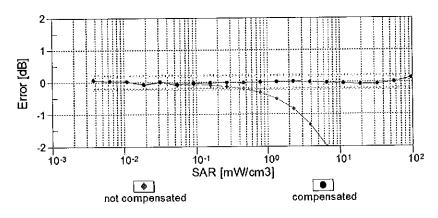




Uncertainty of Axial Isotropy Assessment: ± 0.5% (k=2)

Dynamic Range f(SAR_{head}) (TEM cell , f_{eval}= 1900 MHz)

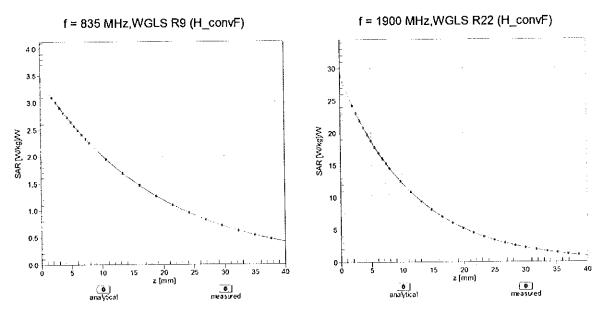




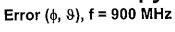
Uncertainty of Linearity Assessment: $\pm 0.6\%$ (k=2)

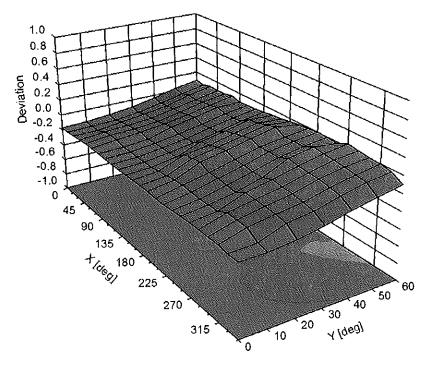
March 14, 2017


Conversion Factor Assessment



Deviation from Isotropy in Liquid







March 14, 2017

DASY/EASY - Parameters of Probe: ES3DV3 - SN:3209

Other Probe Parameters

Triangular
-39.9
enabled
disabled
337 mm
10 mm
10 mm
4 mm
2 mm
2 mm
2 mm
3 mm

ES3DV3-SN:3209

Appendix: Modulation Calibration Parameters

UID	Communication System Name		A dB	B dB√μV	С	D dB	VR mV	Max Unc ^E (k=2)
0	CW	Х	0.00	0.00	1.00	0.00	185.7	± 3.5 %
		Υ	0.00	0.00	1.00		188.4	
		Z	0.00	0.00	1.00		174.0	
10010- CAA	SAR Validation (Square, 100ms, 10ms)	X	16.56	89.85	21.07	10.00	25.0	± 9.6 %
		Υ	14.18	87.91	20.84		25.0	
		Ζ	16.46	89.94	21.19		25.0	
10011- CAB	UMTS-FDD (WCDMA)	X	1.31	71.34	17.73	0.00	150.0	± 9.6 %
		Y	1.07	67.38	15.30		150.0	
40040	IEEE 000 145 MEE 0 4 OH- (D000 1	Z	1.14	68.61	16.10	0.44	150.0	1000
10012- CAB	IEEE 802.11b WiFi 2.4 GHz (DSSS, 1 Mbps)	X	1.33	65.77	16.71	0.41	150.0	± 9.6 %
		Υ	1.28	64.69	15.69		150.0	
10013-	1EEE 900 446 WIEL 2 4 OU - /DOOG	Z	1.29	65.03	16.02	1.40	150.0	± 9.6 %
CAB	IEEE 802.11g WiFi 2.4 GHz (DSSS- OFDM, 6 Mbps)	X	5.11 5.08	67.29 67.12	17.66 17.41	1.46	150.0	I 9.0 %
		Z	5.08	67.12	17.41	1	150.0	
10021- DAC	GSM-FDD (TDMA, GMSK)	X	100.00	120.30	31.44	9.39	50.0	± 9.6 %
		Υ	100.00	121.02	32.06		50.0	
	-	Z	100.00	120.74	31.69	-	50.0	
10023- DAC	GPRS-FDD (TDMA, GMSK, TN 0)	Х	100.00	120.21	31.45	9.57	50.0	± 9.6 %
		Y	100.00	120.94	32.08		50.0	
		Z	100.00	120.65	31.69		50.0	
10024- DAC	GPRS-FDD (TDMA, GMSK, TN 0-1)	Х	100.00	118.31	29.49	6.56	60.0	± 9.6 %
		Υ	100.00	118.38	29.74		60.0	
		Z	100.00	118.51	29.61		60.0	
10025- DAC	EDGE-FDD (TDMA, 8PSK, TN 0)	Х	79.79	164.11	61.22	12.57	50.0	± 9.6 %
		Y	21.03	115.56	45.00		50.0	
		Z	21.02	118.33	46.74		50.0	
10026- DAC	EDGE-FDD (TDMA, 8PSK, TN 0-1)	X	56.10	137.19	47.52	9.56	60.0	± 9.6 %
		Y	22.58	110.81	38.90		60.0	
10027-	GPRS-FDD (TDMA, GMSK, TN 0-1-2)	Z X	30.67 100.00	120.33 118.60	42.31 28.85	4.80	60.0 80.0	± 9.6 %
DAC		Y	100.00	117.96	28.73	+	80.0	
		Z	100.00	117.50	28.81		80.0	
10028- DAC	GPRS-FDD (TDMA, GMSK, TN 0-1-2-3)	X	100.00	120.37	28.91	3.55	100.0	± 9.6 %
		Υ	100.00	118.79	28.36		100.0	
		Z	100.00	119.82	28.67		100.0	
10029- DAC	EDGE-FDD (TDMA, 8PSK, TN 0-1-2)	Х	18.11	107.13	37.13	7.80	80.0	± 9.6 %
		Y	12,22	95.66	32.56		80.0	
		Z	13.69	99.54	34.27		80.0	
10030- CAA	IEEE 802.15.1 Bluetooth (GFSK, DH1)	X	100.00	117.23	28.52	5.30	70.0	± 9.6 %
		Y	100.00	116.90	28.56	<u> </u>	70.0	ļ
		Z	100.00	117.22	28.54	1	70.0	
10031- CAA	IEEE 802.15.1 Bluetooth (GFSK, DH3)	X	100.00	124.45	29.19	1.88	100.0	± 9.6 %
		Y	100.00	120.00	27.42	1	100.0	
		Z	100.00	122.22	28.25	1	100.0	

10032- CAA	IEEE 802.15.1 Bluetooth (GFSK, DH5)	X	100.00	134.81	32.39	1.17	100.0	± 9.6 %
0,00		Y	100.00	125.40	28.63	<u> </u>	100.0	-
		Z	100.00	129.61	30.26	 	100.0	-
10033- CAA	IEEE 802.15.1 Bluetooth (PI/4-DQPSK, DH1)	Х	100.00	129.27	35.65	5.30	70.0	± 9.6 %
ļ		Υ	49.54	115.99	32.11		70.0	
40004		Z	90.11	126.99	34.97		70.0	
10034- CAA	IEEE 802.15.1 Bluetooth (PI/4-DQPSK, DH3)	X	16.84	102.10	27.13	1.88	100.0	± 9.6 %
		Y	7.82	89.20	22.87		100.0	
10035-	IEEE 802.15.1 Bluetooth (PI/4-DQPSK,	Z	9.48	92.81	24.19		100.0	
CAA	DH5)	Y	3.84	89.65	23.23	1.17	100.0	± 9.6 %
		Z	4.40	80.35 82.90	19.62		100.0	ļ
10036- CAA	IEEE 802.15.1 Bluetooth (8-DPSK, DH1)	X	100.00	129.52	20.73 35.77	5.30	70.0	± 9.6 %
		Y	85.34	125.22	34.45	 	70.0	-
		Z	100.00	128.99	35.51	-	70.0	
10037- CAA	IEEE 802.15.1 Bluetooth (8-DPSK, DH3)	Х	15.79	101.19	26.84	1.88	100.0	± 9.6 %
		Υ	7.32	88.29	22.54		100.0	
10038-	IEEE 000 45 4 DL 4 11 12 DESCRIPTION	Z	8.88	91.91	23.88		100.0	
CAA	IEEE 802.15.1 Bluetooth (8-DPSK, DH5)	X	6.96	90.64	23.66	1.17	100.0	±9.6 %
.		Υ	3.95	81.00	19.95		100.0	
10039-	CDMA2000 (1xRTT, RC1)	Z	4.52	83.60	21.07		100.0	
CAB	CDMA2000 (TXRTT, RCT)	Х	2.68	77.46	18.66	0.00	150.0	± 9.6 %
		Y	1.87	71.76	15.92	ļ	150.0	
10042- CAB	IS-54 / IS-136 FDD (TDMA/FDM, PI/4- DQPSK, Halfrate)	Z X	2.09 100.00	73.47 116.28	16.81 28.75	7.78	150.0 50.0	± 9.6 %
	- at on the manage	Y	100.00	116.68	29.16		500	
		Z	100.00	116.58	28.91		50.0 50.0	
10044- CAA	IS-91/EIA/TIA-553 FDD (FDMA, FM)	X	0.01	103.03	6.46	0.00	150.0	± 9.6 %
		Υ	0.01	95.61	0.65		150.0	
400.40		Ζ	0.02	122.64	11.17		150.0	
10048- CAA	DECT (TDD, TDMA/FDM, GFSK, Full Slot, 24)	Х	100.00	122.27	33.78	13.80	25.0	± 9.6 %
		Υ	88.36	120.80	33.95		25.0	
10049-	DECT (TDD TDMA/EDM OFOX Downley	Z	100.00	122.70	34.06		25.0	<u> </u>
CAA	DECT (TDD, TDMA/FDM, GFSK, Double Slot, 12)	X	100.00	120.46	31.88	10.79	40.0	± 9.6 %
·		Y Z	100.00 100.00	121.38	32.63		40.0	
10056- CAA	UMTS-TDD (TD-SCDMA, 1.28 Mcps)	X	64.71	120.92 119.17	32.14 33.88	9.03	40.0 50.0	± 9.6 %
		Υ	31.81	105.88	30.24		50.0	
		Z	48.79	114.06	32.52		50.0	<u> </u>
10058- DAC	EDGE-FDD (TDMA, 8PSK, TN 0-1-2-3)	Х	10.31	93.78	31.68	6.55	100.0	± 9.6 %
 . ,,		Y	8.35	87.44	28.76		100.0	
10059- CAB	IEEE 802.11b WiFi 2.4 GHz (DSSS, 2 Mbps)	Z	8.74 1.47	89.37 67.98	29.77 17.85	0.61	100.0 110.0	± 9.6 %
٠ب		Y	1.41	66.57	16.67		440.0	
							110.0	
		7	142	KK UK I	7 / / 1/2 1		1400	
10060- CAB	IEEE 802.11b WiFi 2.4 GHz (DSSS, 5.5 Mbps)	Z X	1.42 100.00	66.96 138.63	17.03 36.70	1.30	110.0 110.0	± 9.6 %
	IEEE 802.11b WiFi 2.4 GHz (DSSS, 5.5 Mbps)					1.30		± 9.6 %

ES3DV3- SN:3209 March 14, 2017

10061- CAB	IEEE 802.11b WIFI 2.4 GHz (DSSS, 11 Mbps)	X	21.25	113.68	33.06	2.04	110.0	± 9.6 %
····	F - 7	Y	8.67	95.89	27.33		110.0	
		Z	10.38	100.06	28.88		110.0	
10062- CAB	IEEE 802.11a/h WiFi 5 GHz (OFDM, 6 Mbps)	Х	4.87	67.16	16.99	0.49	100.0	± 9.6 %
		Υ	4.83	66.94	16.72		100.0	
		Z	4.84	67.02	16.80		100.0	
10063- CAB	IEEE 802.11a/h WiFi 5 GHz (OFDM, 9 Mbps)	Х	4.90	67.29	17.12	0.72	100.0	± 9.6 %
		Υ	4.86	67.08	16.85		100.0	
		Z	4.87	67.15	16.93		100.0	
10064- CAB	IEEE 802.11a/h WiFi 5 GHz (OFDM, 12 Mbps)	X	5.22	67.61	17.38	0.86	100.0	± 9.6 %
		Y	5.17	67.40	17.11		100.0	
		Z	5.19	67.47	17.19		100.0	
10065- CAB	IEEE 802.11a/h WiFi 5 GHz (OFDM, 18 Mbps)	Х	5.10	67.59	17.53	1.21	100.0	± 9.6 %
		Y	5.06	67.39	17.27		100.0	
10000		Z	5.07	67.45	17.34		100.0	
10066- CAB	IEEE 802.11a/h WiFi 5 GHz (OFDM, 24 Mbps)	Х	5.14	67.68	17.74	1.46	100.0	± 9.6 %
		Y	5.10	67.48	17.48		100.0	
		Z	5.11	67.54	17.56		100.0	
10067- CAB	IEEE 802.11a/h WiFi 5 GHz (OFDM, 36 Mbps)	X	5.44	67.85	18.21	2.04	100.0	± 9.6 %
		Υ	5.41	67.66	17.95		100.0	
		Z	5.41	67.71	18.02		100.0	
10068- CAB	IEEE 802.11a/h WiFi 5 GHz (OFDM, 48 Mbps)	X	5.54	68.11	18.56	2.55	100.0	± 9.6 %
		Y	5.51	67.91	18.28		100.0	
		Z	5.51	67.95	18.36		100.0	
10069- CAB	IEEE 802.11a/h WiFi 5 GHz (OFDM, 54 Mbps)	Х	5.62	68.08	18.75	2.67	100.0	±9.6 %
		Υ	5.59	67.88	18.46		100.0	
		Z	5.59	67.92	18.55		100.0	
10071- CAB	IEEE 802.11g WiFi 2.4 GHz (DSSS/OFDM, 9 Mbps)	X	5.23	67.47	18.03	1.99	100.0	± 9.6 %
		Y	5.20	67.30	17.78		100.0	
		Z	5.20	67.34	17.85		100.0	
10072- CAB	IEEE 802.11g WiFi 2.4 GHz (DSSS/OFDM, 12 Mbps)	X	5.25	67.96	18.33	2.30	100.0	± 9.6 %
		Y	5.23	67.77	18.07		100.0	
		Z	5.22	67.81	18.14		100.0	
10073- CAB	IEEE 802.11g WiFi 2.4 GHz (DSSS/OFDM, 18 Mbps)	X	5.35	68.24	18.74	2.83	100.0	± 9.6 %
		Y	5.33	68.06	18.47		100.0	
		Z	5.32	68.08	18.54		100.0	
10074- CAB	IEEE 802.11g WiFi 2.4 GHz (DSSS/OFDM, 24 Mbps)	X	5.35	68.21	18.96	3.30	100.0	± 9.6 %
		Υ	5.34	68.06	18.69	1	100.0	
		Z	5.32	68.06	18.76	ļ	100.0	
10075- CAB	IEEE 802.11g WiFi 2.4 GHz (DSSS/OFDM, 36 Mbps)	X	5.45	68.57	19.42	3.82	90.0	± 9.6 %
		Y	5.44	68.40	19.14	ļ	90.0	
		Z	5.42	68.40	19.20		90.0	
10076- CAB	IEEE 802.11g WiFi 2.4 GHz (DSSS/OFDM, 48 Mbps)	X	5.44	68.33	19.53	4.15	90.0	± 9.6 %
		Y	5.45	68.18	19.25		90.0	
		Z	5.42	68.16	19.32		90.0	
10077- CAB	IEEE 802.11g WiFi 2.4 GHz (DSSS/OFDM, 54 Mbps)	Х	5.47	68.40	19.63	4.30	90.0	± 9.6 %
		Y	5.48	68.26	19.35		90.0	
		Z	5.45	68.24	19.42		90.0	1

10081- CAB	CDMA2000 (1xRTT, RC3)	X	1.23	71.08	15.82	0.00	150.0	± 9.6 %
		Y	0.91	66.28	13.04		150.0	
		Z	0.99	67.64	13.91		150.0	<u> </u>
10082- CAB	IS-54 / IS-136 FDD (TDMA/FDM, PI/4- DQPSK, Fullrate)	Х	1.44	62.24	7.11	4.77	80.0	± 9.6 %
		Y	1.55	62.44	7.40		80.0	
		Z	1.44	62.17	7.10		80.0	
10090- DAC	GPRS-FDD (TDMA, GMSK, TN 0-4)	Х	100.00	118.36	29.54	6.56	60.0	± 9.6 %
		Y	100.00	118.45	29.79		60.0	
		Z	100.00	118.56	29.65		60.0	Ī
10097- CAB	UMTS-FDD (HSDPA)	Х	2.01	69.10	16.79	0.00	150.0	± 9.6 %
		Y	1.86	67.49	15.67		150.0	
		Z	1.91	68.05	16.06		150.0	
10098- CAB	UMTS-FDD (HSUPA, Subtest 2)	X	1.98	69.12	16.80	0.00	150.0	± 9.6 %
		Y	1.82	67.46	15.64		150.0	
10055		Z	1.87	68.03	16.04		150.0	
10099- DAC	EDGE-FDD (TDMA, 8PSK, TN 0-4)	Х	56.10	137.12	47.49	9.56	60.0	± 9.6 %
		Y	22.61	110.79	38.89		60.0	
40400	LTG FDD (00 FDV)	Z	30.74	120.33	42.30		60.0	
10100- CAC	LTE-FDD (SC-FDMA, 100% RB, 20 MHz, QPSK)	Х	3.46	71.82	17.60	0.00	150.0	± 9.6 %
		Υ	3.20	70.34	16.69		150.0	
10.10.1		Z	3.29	70.87	17.01		150.0	
10101- CAC	LTE-FDD (SC-FDMA, 100% RB, 20 MHz, 16-QAM)	Х	3,44	68.35	16.55	0.00	150.0	± 9.6 %
		Υ	3.33	67.66	16.01		150.0	
		Z	3.37	67.92	16.20		150.0	
10102- CAC	LTE-FDD (SC-FDMA, 100% RB, 20 MHz, 64-QAM)	Х	3.53	68.21	16.59	0.00	150.0	± 9.6 %
		Υ	3.43	67.60	16.09		150.0	**
		Ζ	3.46	67.83	16.26		150.0	
10103- CAC	LTE-TDD (SC-FDMA, 100% RB, 20 MHz, QPSK)	Х	8.71	80.18	22.43	3.98	65.0	± 9.6 %
		Y	8.63	79.54	22.01		65.0	
		Z	8.72	80.06	22.29		65.0	
10104- CAC	LTE-TDD (SC-FDMA, 100% RB, 20 MHz, 16-QAM)	X	8.41	78.26	22.59	3.98	65.0	± 9.6 %
		Υ	8.16	77.17	21.90		65.0	
		Z	8.16	77.51	22.15		65.0	
10105- CAC	LTE-TDD (SC-FDMA, 100% RB, 20 MHz, 64-QAM)	Х	7.75	76.58	22.19	3.98	65.0	± 9.6 %
		Υ	7.29	74.89	21.22		65.0	
10100		Z	7.40	75.53	21.60		65.0	
10108- CAD	LTE-FDD (SC-FDMA, 100% RB, 10 MHz, QPSK)	X	3.04	71.09	17.48	0.00	150.0	± 9.6 %
		Υ	2.81	69.59	16.53		150.0	
10100		Z	2.89	70.12	16.86		150.0	
10109- CAD	LTE-FDD (SC-FDMA, 100% RB, 10 MHz, 16-QAM)	X	3.10	68.24	16.51	0.00	150.0	± 9.6 %
		Y	2.98	67.47	15.91		150.0	
40410	177 770 (00 77)	Z	3.02	67.76	16.12		150.0	
10110- CAD	LTE-FDD (SC-FDMA, 100% RB, 5 MHz, QPSK)	X	2.51	70.39	17.27	0.00	150.0	± 9.6 %
		Y	2.30	68.71	16.17		150.0	
404::		Z	2.37	69.29	16.55		150.0	
10111- CAD	LTE-FDD (SC-FDMA, 100% RB, 5 MHz, 16-QAM)	X	2.80	68.98	16.82	0.00	150.0	± 9.6 %
		Y	2.67	68.08	16.14		150.0	
	· · · · · · · · · · · · · · · · · · ·	Z		00.00	10,14		150.0	

10112- CAD	LTE-FDD (SC-FDMA, 100% RB, 10	Х	3.21	68.13	16.51	0.00	150.0	± 9.6 %
UNU	MHz, 64-QAM)	Y	2 4 4	67.44	45.00		450.0	
			3.11	67.44	15.96		150.0	
10112	LTE EDD (CC EDMA 100% DD 5 MILE	Z	3.14	67.70	16.15	0.00	150.0	. 0 0 0/
10113- CAD	LTE-FDD (SC-FDMA, 100% RB, 5 MHz, 64-QAM)	X	2,94	69.00	16.88	0.00	150.0	± 9.6 %
		Υ	2.83	68.20	16.26		150.0	
		Ζ	2.87	68.48	16.47		150.0	
10114- CAB	IEEE 802.11n (HT Greenfield, 13.5 Mbps, BPSK)	X	5.29	67.60	16.80	0.00	150.0	±9.6 %
····		Υ	5.23	67.37	16.54		150.0	
		Z	5.25	67.46	16.62		150.0	
10115- CAB	IEEE 802.11n (HT Greenfield, 81 Mbps, 16-QAM)	Х	5.64	67.91	16.97	0.00	150.0	± 9.6 %
		Y	5.58	67.65	16.70		150.0	
		Z	5.60	67.75	16.78		150.0	
10116- CAB	IEEE 802.11n (HT Greenfield, 135 Mbps, 64-QAM)	X	5.42	67.88	16.87	0.00	150.0	± 9.6 %
		Y	5.35	67.63	16.60		150.0	
-		Z	5.37	67.72	16.68		150.0	
10117- CAB	IEEE 802.11n (HT Mixed, 13.5 Mbps, BPSK)	X	5.27	67.51	16.78	0.00	150.0	± 9.6 %
		Y	5.21	67.27	16.51		150.0	
		z	5.23	67.37	16.60		150.0	
10118-	IEEE 802.11n (HT Mixed, 81 Mbps, 16-	X	5.75	68.18	17.12	0.00	150.0	± 9.6 %
CAB	QAM)	Y	5.68	67.91	16.83	0.00	150.0	2 0.0 70
		Z			16.92		150.0	
40440	IEEE 000 44 - /LITABirod 405 Mbro. C4		5.70	68.00		0.00		1000
10119- CAB	IEEE 802.11n (HT Mixed, 135 Mbps, 64-QAM)	X	5.39	67.82	16.85	0.00	150.0	± 9.6 %
		Υ	5.33	67.57	16.58		150.0	
		Z	5.35	67.66	16.66		150.0	
10140- CAC	LTE-FDD (SC-FDMA, 100% RB, 15 MHz, 16-QAM)	Х	3.57	68.23	16.51	0.00	150.0	± 9.6 %
		Υ	3.47	67.61	16.01		150.0	
		Z	3.51	67.84	16.19		150.0	
10141- CAC	LTE-FDD (SC-FDMA, 100% RB, 15 MHz, 64-QAM)	X	3.69	68.24	16.63	0.00	150.0	± 9.6 %
<u> </u>		Y	3.59	67.69	16.17		150.0	
		Z	3.63	67.89	16.33		150.0	
10142- CAD	LTE-FDD (SC-FDMA, 100% RB, 3 MHz, QPSK)	X	2.30	70.61	17.13	0.00	150.0	± 9.6 %
0/10	- Grotty	Y	2.07	68.65	15.88		150.0	
		Z	2.15	69.31	16.31	 	150.0	ļ <u> </u>
10143- CAD	LTE-FDD (SC-FDMA, 100% RB, 3 MHz, 16-QAM)	X	2.70	69.93	16.73	0.00	150.0	± 9.6 %
		Y	2.53	68.73	15.89		150.0	
		Ż	2.59	69.14	16.18		150.0	
10144- CAD	LTE-FDD (SC-FDMA, 100% RB, 3 MHz, 64-QAM)	X	2.50	67.93	15.31	0.00	150.0	± 9.6 %
V, (D		Y	2.35	66.79	14.47	1	150.0	
		Ż	2.40	67.20	14.77		150.0	1
10145- CAD	LTE-FDD (SC-FDMA, 100% RB, 1.4 MHz, QPSK)	X	1.61	68.59	14.32	0.00	150.0	± 9.6 %
J, 1D	1111 (E) SELVIN	Y	1.36	65.99	12.68	 	150.0	
		Ż	1.44	66.83	13.25		150.0	
10146- CAD	LTE-FDD (SC-FDMA, 100% RB, 1.4 MHz, 16-QAM)	X	4.12	76.15	17.00	0.00	150.0	± 9.6 %
UND	THE IC-CONTENT	T	3.13	71.87	14.86	1	150.0	
		Z	3.61	74.04	16.00	 	150.0	1
10147-	LTE-FDD (SC-FDMA, 100% RB, 1.4	X	5.91	81.17	19.01	0.00	150.0	±9.6 %
CAD	MHz, 64-QAM)	1	4.04	75.00	40.04	1	150.0	1
		Y	4.21	75.86	16.64		150.0	<u> </u>
		Z	5.05	78.62	17.93	1	150.0	

10149- CAC	LTE-FDD (SC-FDMA, 50% RB, 20 MHz, 16-QAM)	X	3.10	68.30	16.55	0.00	150.0	± 9.6 %
		Υ	2.99	67.53	15.95		150.0	
		Z	3.03	67.81	16.16		150.0	<u> </u>
10150- CAC	LTE-FDD (SC-FDMA, 50% RB, 20 MHz, 64-QAM)	Х	3.22	68.17	16.55	0.00	150.0	± 9.6 %
		Υ	3.11	67.49	16.00		150.0	
101-1		Z	3.15	67.74	16.19		150.0	
10151- CAC	LTE-TDD (SC-FDMA, 50% RB, 20 MHz, QPSK)	X	9.92	84.00	24.01	3.98	65.0	± 9.6 %
		Υ	9.28	82.23	23.13		65.0	
40450	LTC TOD (OO DOWN	Z	9.42	82.88	23.47		65.0	
10152- CAC	LTE-TDD (SC-FDMA, 50% RB, 20 MHz, 16-QAM)	X	8.12	78.81	22.58	3.98	65.0	± 9.6 %
·		Υ	7.79	77.46	21.77		65.0	
10153-	LTE TOD (CO FDM FOX DD CO LIV	Z	7.82	77.90	22.06		65.0	
CAC	LTE-TDD (SC-FDMA, 50% RB, 20 MHz, 64-QAM)	X	8.47	79.51	23.20	3.98	65.0	± 9.6 %
		Y	8.19	78.31	22.47		65.0	
10154-	LITE EDD (SO EDMA 50% DD 40.10)	Z	8.19	78.67	22.72		65.0	
CAD	LTE-FDD (SC-FDMA, 50% RB, 10 MHz, QPSK)	X	2.56	70.77	17.50	0.00	150.0	± 9.6 %
		Υ	2.35	69.09	16.42		150.0	
10155-	LTC CDD (OO EDIAL COV DD 40 AUL	Z	2.42	69.67	16.79		150.0	
CAD	LTE-FDD (SC-FDMA, 50% RB, 10 MHz, 16-QAM)	X	2.80	68.99	16.83	0.00	150.0	± 9.6 %
		Y	2.68	68.09	16.15		150.0	
10156-	LTC EDD (CO EDMA EQUI DD EASIL	Z	2.72	68.40	16.38		150.0	
CAD	LTE-FDD (SC-FDMA, 50% RB, 5 MHz, QPSK)	X	2.18	71.04	17.14	0.00	150.0	± 9.6 %
		Y	1.92	68.76	15.73		150.0	
40457		Z	2.01	69.52	16.21		150.0	
10157- CAD	LTE-FDD (SC-FDMA, 50% RB, 5 MHz, 16-QAM)	X	2.37	68.82	15.55	0.00	150.0	± 9.6 %
		Υ	2.18	67.35	14.55		150.0	
12.22		Z	2.25	67.86	14.90		150.0	
10158- CAD	LTE-FDD (SC-FDMA, 50% RB, 10 MHz, 64-QAM)	Х	2.95	69.05	16.92	0.00	150.0	± 9.6 %
		Υ	2.83	68.25	16.30	-	150.0	
		Z	2.87	68.52	16.51		150.0	
10159- CAD	LTE-FDD (SC-FDMA, 50% RB, 5 MHz, 64-QAM)	Х	2.48	69.16	15.77	0.00	150.0	± 9.6 %
		Υ	2.29	67.76	14.81		150.0	*
		Z	2.35	68.25	15.15		150.0	
10160- CAC	LTE-FDD (SC-FDMA, 50% RB, 15 MHz, QPSK)	X	3.02	70.00	17.21	0.00	150.0	± 9.6 %
		Υ	2.84	68.79	16.39		150.0	
40404	175 500 400 500	Z	2.90	69.20	16.66		150.0	
10161- CAC	LTE-FDD (SC-FDMA, 50% RB, 15 MHz, 16-QAM)	X	3.11	68.10	16.49	0.00	150.0	± 9.6 %
		Υ	3.01	67.41	15.93		150.0	
40400	177	Z	3.04	67.66	16.12		150.0	
10162- CAC	LTE-FDD (SC-FDMA, 50% RB, 15 MHz, 64-QAM)	Х	3.22	68.18	16.56	0.00	150.0	± 9.6 %
		Υ	3.11	67.53	16.02		150.0	
40400		Ζ	3.15	67.77	16.21		150.0	
10166- CAD	LTE-FDD (SC-FDMA, 50% RB, 1.4 MHz, QPSK)	Х	4.01	71.57	20.55	3.01	150.0	± 9.6 %
		Υ	3.96	70.99	19.97	•	150.0	
40407	LTD MDD (DD = 1)	Z	4.00	71.24	20.22		150.0	
10167- CAD	LTE-FDD (SC-FDMA, 50% RB, 1.4 MHz, 16-QAM)	Х	5.34	76.03	21.61	3.01	150.0	± 9.6 %
		Υ	5.04	75.44	00.00			
		Z	5.24 5.29	75.14	20.90		150.0	

10168- CAD	LTE-FDD (SC-FDMA, 50% RB, 1.4 MHz, 64-QAM)	Х	5.92	78.26	22.84	3.01	150.0	± 9.6 %
		Υ	5.88	77.64	22,28		150.0	
		Ζ	5.88	77.74	22.45		150.0	
10169- CAC	LTE-FDD (SC-FDMA, 1 RB, 20 MHz, QPSK)	Х	3.56	72.83	21.25	3.01	150.0	± 9.6 %
		Y	3.54	72.03	20.47		150.0	
		Z	3.57	72.33	20.78		150.0	
10170- CAC	LTE-FDD (SC-FDMA, 1 RB, 20 MHz, 16-QAM)	Х	5.89	82.52	24.81	3.01	150.0	± 9.6 %
		Υ	5.80	81.18	23.85		150.0	
		Z	5.77	81.27	24.06		150.0	
10171- AAC	LTE-FDD (SC-FDMA, 1 RB, 20 MHz, 64-QAM)	X	4.66	77.30	21.81	3.01	150.0	± 9.6 %
		Υ	4.48	75.56	20.63		150.0	
		Z	4.56	76.10	21.06		150.0	
10172- CAC	LTE-TDD (SC-FDMA, 1 RB, 20 MHz, QPSK)	X	100.00	142.02	43.67	6.02	65.0	± 9.6 %
		Υ	29.14	113.86	35.69		65.0	
		Z	42.14	122,72	38.48		65.0	
10173- CAC	LTE-TDD (SC-FDMA, 1 RB, 20 MHz, 16-QAM)	Х	100.00	131.99	38.44	6.02	65.0	± 9.6 %
		Υ	100.00	129.98	37.53		65.0	
		Z	100.00	131.24	38.14		65.0	
10174- CAC	LTE-TDD (SC-FDMA, 1 RB, 20 MHz, 64-QAM)	Х	100.00	130.14	37.45	6.02	65.0	± 9.6 %
		Y	100.00	127.86	36.41		65.0	
		Z	91.70	127.77	36.74		65.0	
10175- CAD	LTE-FDD (SC-FDMA, 1 RB, 10 MHz, QPSK)	X	3.52	72.50	21.01	3.01	150.0	± 9.6 %
		Y	3.49	71.66	20.21		150.0	
		Z	3.53	71.99	20.53		150.0	
10176- CAD	LTE-FDD (SC-FDMA, 1 RB, 10 MHz, 16-QAM)	Х	5.90	82.55	24.82	3.01	150.0	± 9.6 %
		Y	5.81	81.21	23.86		150.0	
		Z	5.78	81.30	24.07		150.0	
10177- CAF	LTE-FDD (SC-FDMA, 1 RB, 5 MHz, QPSK)	X	3.55	72.66	21.10	3.01	150.0	± 9.6 %
		Y	3.52	71.84	20.31		150.0	
		Z	3.56	72.16	20.62		150.0	
10178- CAD	LTE-FDD (SC-FDMA, 1 RB, 5 MHz, 16-QAM)	X	5.82	82.23	24.68	3.01	150.0	± 9.6 %
		Y	5.72	80.87	23.70		150.0	
		Z	5.70	80.99	23.93		150.0	
10179- CAD	LTE-FDD (SC-FDMA, 1 RB, 10 MHz, 64-QAM)	X	5.25	79.82	23.19	3.01	150.0	± 9.6 %
		Υ	5.07	78.18	22.08		150.0	
		Z	5.12	78.56	22.43		150.0	
10180- CAD	LTE-FDD (SC-FDMA, 1 RB, 5 MHz, 64-QAM)	Х	4.65	77.21	21.76	3.01	150.0	±9.6 %
		Υ	4.46	75.45	20.57		150.0	
		Z	4.54	76.00	21.00		150.0	
10181- CAC	LTE-FDD (SC-FDMA, 1 RB, 15 MHz, QPSK)	X	3.55	72.65	21.10	3.01	150.0	± 9.6 %
		Υ	3.51	71.82	20.30		150.0	ļ <u>.</u>
		Z	3.55	72.14	20.62	1	150.0	
10182- CAC	LTE-FDD (SC-FDMA, 1 RB, 15 MHz, 16-QAM)	Х	5.81	82.20	24.67	3.01	150.0	± 9.6 %
		Y	5.71	80.84	23.69	ļ	150.0	<u> </u>
		Z	5.69	80.96	23.92		150.0	
10183- AAB	LTE-FDD (SC-FDMA, 1 RB, 15 MHz, 64-QAM)	X	4.64	77.18	21.74	3.01	150.0	± 9.6 %
		Υ	4.45	75.42	20.56		150.0	1
		Z	4.53	75.97	20.99		150.0	

10184- CAD	LTE-FDD (SC-FDMA, 1 RB, 3 MHz, QPSK)	X	3.56	72.69	21.12	3.01	150.0	± 9.6 %
		Y	3.53	71.87	20.33	<u> </u>	150.0	
		Z	3.57	72.19	20.64	-	150.0	
10185- CAD	LTE-FDD (SC-FDMA, 1 RB, 3 MHz, 16-QAM)	Х	5.84	82.29	24.71	3.01	150.0	± 9.6 %
		Υ	5.74	80.94	23.73		150.0	
		Z	5.72	81.05	23.96		150.0	
10186- _AAD	LTE-FDD (SC-FDMA, 1 RB, 3 MHz, 64-QAM)	X	4.67	77.27	21.78	3.01	150.0	± 9.6 %
		Y	4.47	75.51	20.59		150.0	
		Z	4.56	76.06	21.03		150.0	<u> </u>
10187- CAD	LTE-FDD (SC-FDMA, 1 RB, 1.4 MHz, QPSK)	Х	3.57	72.74	21.18	3.01	150.0	± 9.6 %
· · · · · · · · · · · · · · · · · · ·		Υ	3.54	71.92	20.39		150.0	
		Z	3.58	72.24	20.70		150.0	<u> </u>
10188- CAD	LTE-FDD (SC-FDMA, 1 RB, 1.4 MHz, 16-QAM)	Х	6.08	83.16	25.13	3.01	150.0	±9.6%
		Υ	6.00	81.87	24.19		150.0	1
		Z	5.95	81.90	24.38	-	150.0	†
10189- AAD	LTE-FDD (SC-FDMA, 1 RB, 1.4 MHz, 64-QAM)	Х	4.80	77.83	22.09	3.01	150.0	± 9.6 %
		Υ	4.61	76.08	20.92	<u> </u>	150.0	
45.45.5		Z	4.69	76.60	21.33		150.0	
10193- CAB	IEEE 802.11n (HT Greenfield, 6.5 Mbps, BPSK)	X	4.68	66.98	16.53	0.00	150.0	± 9.6 %
		Y	4.62	66.73	16.24		150.0	
		Z	4.64	66.83	16.34		150.0	
10194- CAB	IEEE 802.11n (HT Greenfield, 39 Mbps, 16-QAM)	Х	4.86	67.32	16.65	0.00	150.0	± 9.6 %
·		Y	4.81	67.07	16.37		150.0	
		Z	4.83	67.17	16.46		150.0	
10195- CAB	IEEE 802.11n (HT Greenfield, 65 Mbps, 64-QAM)	X	4.91	67.35	16.66	0.00	150.0	± 9.6 %
		Υ	4.85	67.10	16.38		150.0	-
		Z	4.87	67.20	16.47		150.0	
10196- CAB	IEEE 802.11n (HT Mixed, 6.5 Mbps, BPSK)	Х	4.69	67.06	16.56	0.00	150.0	± 9.6 %
		Υ	4.63	66.81	16.27		150.0	
		Z	4.65	66.91	16.37		150.0	
10197- CAB	IEEE 802.11n (HT Mixed, 39 Mbps, 16-QAM)	Х	4.88	67.35	16.66	0.00	150.0	± 9.6 %
_		Y	4.82	67.09	16.38		150.0	
45455		Ζ	4.84	67.19	16.47	- ·	150.0	
10198- CAB	IEEE 802.11n (HT Mixed, 65 Mbps, 64- QAM)	Х	4.91	67.37	16.68	0.00	150.0	± 9.6 %
·		Υ	4.85	67.12	16.39		150.0	
		Z	4.87	67.22	16.49		150.0	
10219- CAB	IEEE 802.11n (HT Mixed, 7.2 Mbps, BPSK)	Х	4.64	67.08	16.52	0.00	150.0	± 9.6 %
		Υ	4.58	66.82	16.23	-	150.0	
		Z	4.60	66.92	16.33		150.0	
10220- CAB	IEEE 802.11n (HT Mixed, 43.3 Mbps, 16-QAM)	Х	4.88	67.33	16.66	0.00	150.0	± 9.6 %
		Υ	4.82	67.07	16.37		150.0	
		Z	4.84	67.17	16.47		150.0	
10221- CAB	IEEE 802.11n (HT Mixed, 72.2 Mbps, 64-QAM)	Х	4.92	67.29	16.66	0.00	150.0	± 9.6 %
		Υ	4.86	67.05	16.38		150.0	
		Z	4.88	67.14	16.47		150.0	
10222- CAB	IEEE 802.11n (HT Mixed, 15 Mbps, BPSK)	Х	5.24	67.52	16.77	0.00	150.0	± 9.6 %
		Υ	5.18	67.28	16.51		150.0	
		Z	5.21					

ES3DV3- SN:3209 March 14, 2017

10223- CAB	IEEE 802.11n (HT Mixed, 90 Mbps, 16-QAM)	Х	5.57	67.76	16.92	0.00	150.0	± 9.6 %
		Υ	5.51	67.51	16.65		150.0	
		Z	5.53	67.60	16.73		150.0	
10224- CAB	IEEE 802.11n (HT Mixed, 150 Mbps, 64-QAM)	Х	5.29	67.62	16.75	0.00	150.0	± 9.6 %
		Υ	5.23	67.38	16.48	,	150.0	
		Z	5.25	67.47	16.57		150.0	
10225- CAB	UMTS-FDD (HSPA+)	Х	2.96	66.72	15.94	0.00	150.0	± 9.6 %
		Υ	2.88	66.18	15.44		150.0	
		Z	2.91	66.38	15.61		150.0	
10226- CAA	LTE-TDD (SC-FDMA, 1 RB, 1.4 MHz, 16-QAM)	Х	100.00	132.19	38.58	6.02	65.0	± 9.6 %
		Y	100.00	130.20	37.67		65.0	
		Z	100.00	131.44	38.27		65.0	
10227- CAA	LTE-TDD (SC-FDMA, 1 RB, 1.4 MHz, 64-QAM)	X	100.00	129.74	37.30	6.02	65.0	± 9.6 %
		Υ	100.00	127.95	36.49		65.0	
		Z	100.00	129.11	37.05		65.0	
10228- CAA	LTE-TDD (SC-FDMA, 1 RB, 1.4 MHz, QPSK)	Х	100.00	141.90	43.60	6.02	65.0	± 9.6 %
		Υ	64.28	130.08	40.04		65.0	
.,		Z	94.90	139.78	42.86		65.0	
10229- CAB	LTE-TDD (SC-FDMA, 1 RB, 3 MHz, 16-QAM)	Х	100.00	131.97	38.44	6.02	65.0	± 9.6 %
		Y	100.00	129.97	37.54		65.0	
		Z	100.00	131.22	38.14		65.0	
10230- CAB	LTE-TDD (SC-FDMA, 1 RB, 3 MHz, 64-QAM)	X	100.00	129.60	37.20	6.02	65.0	± 9.6 %
		Y	100.00	127.79	36.39		65.0	
		Z	100.00	128.96	36.95		65.0	
10231- CAB	LTE-TDD (SC-FDMA, 1 RB, 3 MHz, QPSK)	Х	100.00	141.75	43.50	6.02	65.0	± 9.6 %
		Y	57.85	127.76	39.37		65.0	
		Z	84.57	137.19	42.14		65.0	
10232- CAC	LTE-TDD (SC-FDMA, 1 RB, 5 MHz, 16-QAM)	X	100.00	131.99	38.45	6.02	65.0	± 9.6 %
		Y	100.00	129.98	37.54		65.0	
		Z	100.00	131.24	38.14		65.0	
10233- CAC	LTE-TDD (SC-FDMA, 1 RB, 5 MHz, 64-QAM)	X	100.00	129.61	37.21	6.02	65.0	± 9.6 %
		Y	100.00	127.81	36.39		65.0	İ
		Z	100.00	128.97	36.95		65.0	
10234- CAC	LTE-TDD (SC-FDMA, 1 RB, 5 MHz, QPSK)	X	100.00	141.44	43.31	6.02	65.0	± 9.6 %
		Y	52.53	125.50	38.67		65.0	
		Z	75.93	134.62	41.39		65.0	
10235- CAC	LTE-TDD (SC-FDMA, 1 RB, 10 MHz, 16-QAM)	Х	100.00	132.00	38.45	6.02	65.0	± 9.6 %
		Υ	100.00	130.00	37.54	ļ.	65.0	
		Z	100.00	131.25	38.15		65.0	
10236- CAC	LTE-TDD (SC-FDMA, 1 RB, 10 MHz, 64-QAM)	Х	100.00	129.56	37.18	6.02	65.0	± 9.6 %
		Υ	100.00	127.76	36.37		65.0	
		Z	100.00	128.92	36.93		65.0	
10237- CAC	LTE-TDD (SC-FDMA, 1 RB, 10 MHz, QPSK)	Х	100.00	141.78	43.50	6.02	65.0	± 9.6 %
		Y	58.86	128.14	39.47		65.0	
		Z	86.67	137.73	42.28		65.0	
10238- CAC	LTE-TDD (SC-FDMA, 1 RB, 15 MHz, 16-QAM)	X	100.00	132.00	38.45	6.02	65.0	± 9.6 %
<u> </u>		Y	100.00	129.99	37.54		65.0	
		Ż	100.00	131.25	38.14		65.0	

10239- CAC	LTE-TDD (SC-FDMA, 1 RB, 15 MHz, 64-QAM)	X	100.00	129.64	37.21	6.02	65.0	± 9.6 %
		Υ	100.00	127.83	36.40	 	65.0	
		Z	100.00	129.00	36.96		65.0	
10240- CAC	LTE-TDD (SC-FDMA, 1 RB, 15 MHz, QPSK)	Х	100.00	141.80	43.51	6.02	65.0	± 9.6 %
		Y	58.51	128.03	39.44		65.0	
10011		Z	86.02	137.59	42.24		65.0	
10241- CAA	LTE-TDD (SC-FDMA, 50% RB, 1.4 MHz, 16-QAM)	×	13.65	92.13	30.26	6.98	65.0	± 9.6 %
		Y	12.73	89.47	28.84		65.0	
10242-	LTE TOD (CO EDIM FOW DD 4 (14)	Z	12.83	90.19	29.33		65.0	
CAA	LTE-TDD (SC-FDMA, 50% RB, 1.4 MHz, 64-QAM)	X	11.56	88.33	28.75	6.98	65.0	± 9.6 %
		Y	12.17	88.47	28.39		65.0	
10243-	LTE-TDD (SC-FDMA, 50% RB, 1.4 MHz,	Z	10.55	85.79	27.57		65.0	
CAA	QPSK)	X	8.75	83.84	28.04	6.98	65.0	± 9.6 %
		Y	9.16	83.97	27.64		65.0	
10244-	LTE-TDD (SC-FDMA, 50% RB, 3 MHz,	Z	8.20	81.83	26.97		65.0	
CAB	16-QAM)	Х	11.15	85.22	22.92	3.98	65.0	± 9.6 %
·		Y	10.49	83.51	22.06		65.0	
10245-	LTE-TDD (SC-FDMA, 50% RB, 3 MHz,	Z	10.74	84.39	22.53	<u></u>	65.0	
CAB	64-QAM)	X	10.71	84.28	22.53	3.98	65.0	± 9.6 %
		Y	10.12	82.65	21.69		65.0	<u> </u>
10246-	LTE TOD (SO FOMA FOR ON TO	Z	10.34	83.48	22.15		65.0	
CAB	LTE-TDD (SC-FDMA, 50% RB, 3 MHz, QPSK)	X	11.99	89.44	24.35	3.98	65.0	± 9.6 %
		Υ	10.01	85.73	22.85		65.0	
10247-	LTE TOO (CC FOMA FOR FAIL	Z	10.59	87.16	23.46		65.0	
CAC	LTE-TDD (SC-FDMA, 50% RB, 5 MHz, 16-QAM)	Х	7.78	79.88	21.56	3.98	65.0	± 9.6 %
		Υ	7.39	78.44	20.77		65.0	
10248-	LTE TOD (OO FOMA FOR FAIL	Ζ	7.42	78.92	21.06		65.0	
CAC	LTE-TDD (SC-FDMA, 50% RB, 5 MHz, 64-QAM)	Х	7.68	79.17	21.27	3.98	65.0	± 9.6 %
		Υ	7.29	77.74	20.47		65.0	
10040	LTE TOP (OC FOLK)	Ζ	7.33	78.22	20.77		65.0	
10249- CAC	LTE-TDD (SC-FDMA, 50% RB, 5 MHz, QPSK)	Х	13.65	92.24	26.09	3.98	65.0	± 9.6 %
		Y	11.34	88.25	24.50		65.0	
10250-	LTE TOD (OO FOLIA GOV DE 10 III)	Z	12.01	89.77	25.14		65.0	
CAC	LTE-TDD (SC-FDMA, 50% RB, 10 MHz, 16-QAM)	X	8.65	81.91 	23.79	3.98	65.0	± 9.6 %
		Y	8.26	80.45	22.98		65.0	
10251-	LTE-TDD (SC-FDMA, 50% RB, 10 MHz,	Z	8.27	80.90	23.26		65.0	
CAC	64-QAM)	Х	8.08	79.43	22.51	3.98	65.0	± 9.6 %
		Y	7.71	78.00	21.68		65.0	
10252-	LTE-TOD (SC EDMA 500/ DD 40 M)	Z	7.74	78.46	21.99		65.0	
CAC	LTE-TDD (SC-FDMA, 50% RB, 10 MHz, QPSK)	X	11.90	89.42	25.97	3.98	65.0	± 9.6 %
		Y	10.50	86.42	24.67		65.0	
10253-	LTE-TDD (SC-FDMA, 50% RB, 15 MHz,	Z X	10.87 7.84	87.52 78.03	25.18 22.28	3.98	65.0 65.0	± 9.6 %
CAC	16-QAM)	Υ	7 = 7					
		Z	7.57	76.80	21.51		65.0	
10254-	LTE-TDD (SC-FDMA, 50% RB, 15 MHz,	X	7.57 8.21	77.19	21.79	2.00	65.0	
CAC	64-QAM)			78.77	22.87	3.98	65.0	± 9.6 %
		Y	7.97	77.64	22.16		65.0	
		Z	7.95	77.97	22.41		65.0	

10255- CAC	LTE-TDD (SC-FDMA, 50% RB, 15 MHz, QPSK)	X	9.44	83.41	24.04	3.98	65.0	± 9.6 %
		Υ	8.86	81.64	23.14		65.0	
		Ζ	8.96	82.26	23.48		65.0	
10256- CAA	LTE-TDD (SC-FDMA, 100% RB, 1.4 MHz, 16-QAM)	Х	9.33	81.69	20.68	3.98	65.0	±9.6%
		Υ	8.73	79.97	19.81		65.0	
		Z	9.01	80.96	20.33		65.0	
10257- CAA	LTE-TDD (SC-FDMA, 100% RB, 1.4 MHz, 64-QAM)	Х	8.80	80.36	20.09	3.98	65.0	± 9.6 %
		Y	8.27	78.77	19.26		65.0	
40050		Z	8.51	79.68	19.75		65.0	
10258- CAA	LTE-TDD (SC-FDMA, 100% RB, 1.4 MHz, QPSK)	X	9.10	84.22	21.80	3.98	65.0	± 9.6 %
		Y	7.87	81.28	20.53		65.0	
40050	LTE TOD (OO EDMA 4000) DD O MIL	Z	8.20	82.41	21.04	0.00	65.0	
10259- CAB	LTE-TDD (SC-FDMA, 100% RB, 3 MHz, 16-QAM)	X	8.13	80.62	22.35	3.98	65.0	± 9.6 %
		Y	7.73	79.15	21.54		65.0	
40000	LITE TOD (OC COMA 4000) DD 0441	Z	7.76	79.63	21.84	0.00	65.0	1000
10260- CAB	LTE-TDD (SC-FDMA, 100% RB, 3 MHz, 64-QAM)	X	8.07	80.16	22.18	3.98	65.0	± 9.6 %
		Y	7.70	78.77	21.40		65.0	
10001	LITE TOD (CO CDMA 4000) DD 0 MIL	Z	7.73	79.22	21.69	0.00	65.0	1000
10261- CAB	LTE-TDD (SC-FDMA, 100% RB, 3 MHz, QPSK)	X	11.98	89.88	25.68	3.98	65.0	± 9.6 %
		Y	10.32	86.47	24.25		65.0	
40000	LTE TOD (OC FOMA 4000/ DD 5 MI)-	Z	10.77	87.74	24.81	2.00	65.0	1000
10262- CAC	LTE-TDD (SC-FDMA, 100% RB, 5 MHz, 16-QAM)	X	8.64	81.87	23.76	3.98	65.0	± 9.6 %
		Y	8.25	80.40	22.94		65.0	
40000	1.75 TDD (00 5D) 44 4000 DD 5 1111	Z	8.26	80.85	23.23	0.00	65.0	. 0 0 0/
10263- CAC	LTE-TDD (SC-FDMA, 100% RB, 5 MHz, 64-QAM)	X	8.06	79.41	22.51	3.98	65.0	± 9.6 %
		Υ	7.70	77.98	21.68		65.0	
10001	175 700 (00 5011) (000) 50 5111	Z	7.73	78.44	21.98		65.0	
10264- CAC	LTE-TDD (SC-FDMA, 100% RB, 5 MHz, QPSK)	X	11.79	89.22	25.88	3.98	65.0	± 9.6 %
		Υ	10.40	86.22	24.58		65.0	
		Z	10.77	87.33	25.09		65.0	
10265- CAC	LTE-TDD (SC-FDMA, 100% RB, 10 MHz, 16-QAM)	X	8.12	78.81	22.58	3.98	65.0	± 9.6 %
		Υ	7.79	77.46	21.77		65.0	
10000	LITE TOP (OC POLITY ASSOCIATION	Z	7.81	77.90	22.07	0.00	65.0	1000
10266- CAC	LTE-TDD (SC-FDMA, 100% RB, 10 MHz, 64-QAM)	X	8.47	79.50	23.19	3.98	65.0	± 9.6 %
		Y	8.19	78.30	22.46		65.0	ļ <u>.</u>
1000=	LITE TOD (OC EDIA) (OCC. DE (O	Z	8.19	78.66	22.72		65.0	1000
10267- CAC	LTE-TDD (SC-FDMA, 100% RB, 10 MHz, QPSK)	X	9.89	83.95	23.99	3.98	65.0	± 9.6 %
		Y	9.26	82.18	23.11		65.0	
10000		Z	9.39	82.83	23.45	0.00	65.0	1000
10268- CAC	LTE-TDD (SC-FDMA, 100% RB, 15 MHz, 16-QAM)	X	8.44	77.80	22.53	3.98	65.0	± 9.6 %
		Y	8.24	76.84	21.89		65.0	1
10269-	LTE-TDD (SC-FDMA, 100% RB, 15	Z X	8.22 8.33	77.13 77.26	22.11	3.98	65.0 65.0	± 9.6 %
CAC	MHz, 64-QAM)	<u> </u>						-
		<u>Y</u>	8.15	76.36	21.76		65.0	
	<u> </u>	Z	8.12	76.62	21.97	0.00	65.0	1.0.0.04
10270- CAC	LTE-TDD (SC-FDMA, 100% RB, 15 MHz, QPSK)	X	8.75	79.75	22.52	3.98	65.0	± 9.6 %
		Υ	8.49	78.72	21.92		65.0	1
		Z	8.50	79.07	22.14		65.0	1

10274- CAB	UMTS-FDD (HSUPA, Subtest 5, 3GPP Rel8.10)	X	2.73	67.18	15.92	0.00	150.0	± 9.6 %
		Υ	2.64	66.46	15.31	-	150.0	
		Z	2.68	66.73	15.52		150.0	
10275- CAB	UMTS-FDD (HSUPA, Subtest 5, 3GPP Rel8.4)	Х	1.87	70.21	17.08	0.00	150.0	± 9.6 %
		Υ	1.66	67.87	15.58		150.0	
		Z	1.73	68.66	16.09		150.0	
10277- CAA	PHS (QPSK)	Х	3.84	66.56	11.27	9.03	50.0	± 9.6 %
		Υ	4.12	66.98	11.68		50.0	
40070	PLIC (ODO) (DIV oo () IV - IV	Z	3.85	66.55	11.29		50.0	
10278- CAA	PHS (QPSK, BW 884MHz, Rolloff 0.5)	X	11.65	86.02	22.30	9.03	50.0	± 9.6 %
		Υ	10.21	83.31	21.39		50.0	
10279-	DIO (ODOK DW OO AND DU (CO OO)	Z	10.96	84.97	21.93		50.0	
CAA	PHS (QPSK, BW 884MHz, Rolloff 0.38)	X	11.92	86.31	22.44	9.03	50.0	± 9.6 %
		Υ	10.38	83.50	21.49		50.0	
40000	ODITION TO THE PROPERTY OF THE	Z	11.18	85.20	22.04		50.0	
10290- AAB	CDMA2000, RC1, SO55, Full Rate	Х	2.05	73.37	16.75	0.00	150.0	± 9.6 %
· .		Υ	1.54	68.94	14.39		150.0	
10001		Z	1.68	70.29	15.17		150.0	
10291- AAB	CDMA2000, RC3, SO55, Full Rate	Х	1.19	70.69	15.63	0.00	150.0	± 9.6 %
		Υ	0.89	66.06	12.92		150.0	
·		Z	0.97	67.37	13.76		150.0	
10292- AAB	CDMA2000, RC3, SO32, Full Rate	Х	1.82	77.98	19.13	0.00	150.0	± 9.6 %
		Υ	1.09	69.78	15.12		150.0	
		Ζ	1.26	72.00	16.33		150.0	
10293- AAB	CDMA2000, RC3, SO3, Full Rate	Х	3.13	86.75	22.80	0.00	150.0	± 9.6 %
		Y	1.53	74.84	17.78		150.0	
		Z	1.85	77.92	19.23		150.0	
10295- AAB	CDMA2000, RC1, SO3, 1/8th Rate 25 fr.	X	16.24	95.47	28.50	9.03	50.0	± 9.6 %
		Y	13.39	90.69	26.64		50.0	
		Z	14.20	92.62	27.44		50.0	
10297- AAB	LTE-FDD (SC-FDMA, 50% RB, 20 MHz, QPSK)	Х	3.05	71.18	17.54	0.00	150.0	± 9.6 %
		Υ	2.82	69.68	16.59		150.0	
		Z	2.90	70.21	16.92		150.0	
10298- AAC	LTE-FDD (SC-FDMA, 50% RB, 3 MHz, QPSK)	Х	1.96	70.66	16.14	0.00	150.0	± 9.6 %
		Υ	1.66	67.94	14.50		150.0	
1000-		Z	1.76	68.83	15.06		150.0	
10299- AAC	LTE-FDD (SC-FDMA, 50% RB, 3 MHz, 16-QAM)	Х	4.77	78.24	18.75	0.00	150.0	± 9.6 %
		Y	3.92	74.76	16.99		150.0	
		Z	4.32	76.42	17.88		150.0	
10300- AAC	LTE-FDD (SC-FDMA, 50% RB, 3 MHz, 64-QAM)	Х	3.00	70.52	14.82	0.00	150.0	± 9.6 %
		Υ	2.63	68.29	13.44		150.0	
1000		Z	2.81	69.37	14.14		150.0	
10301- AAA	IEEE 802.16e WiMAX (29:18, 5ms, 10MHz, QPSK, PUSC)	Х	5.51	68.11	19.09	4.17	80.0	± 9.6 %
		Υ	5.33	67.16	18.33		80.0	
		Z	5.40	67.58	18.66		80.0	
10302- AAA	IEEE 802.16e WIMAX (29:18, 5ms, 10MHz, QPSK, PUSC, 3 CTRL symbols)	Х	5.91	68.43	19.68	4.96	80.0	± 9.6 %
		Υ	5.80	67.70	19.02		80.0	
							00.0	

10303- AAA	IEEE 802.16e WiMAX (31:15, 5ms, 10MHz, 64QAM, PUSC)	X	5.70	68.33	19.67	4.96	80.0	± 9.6 %
		Y	5.59	67.57	18.98		80.0	
		Z	5.60	67.78	19.21		80.0	
10304- AAA	IEEE 802.16e WIMAX (29:18, 5ms, 10MHz, 64QAM, PUSC)	Х	5.41	67.77	18.89	4.17	80.0	± 9.6 %
		Υ	5.31	67.11	18.28		80.0	
		Z	5.33	67.30	18.48		80.0	
10305- AAA	IEEE 802.16e WIMAX (31:15, 10ms, 10MHz, 64QAM, PUSC, 15 symbols)	X	6.16	75.00	23.87	6.02	50.0	± 9.6 %
		Y	6.03	73.79	22.78		50.0	
*****		Z	5.90	73.64	22.94		50.0	
10306- AAA	IEEE 802.16e WIMAX (29:18, 10ms, 10MHz, 64QAM, PUSC, 18 symbols)	Х	5.76	70.24	21.37	6.02	50.0	± 9.6 %
		Υ	5.59	69.03	20.35		50.0	
		Z	5.60	69.33	20.68		50.0	L
10307- AAA	IEEE 802.16e WiMAX (29:18, 10ms, 10MHz, QPSK, PUSC, 18 symbols)	X	5.75	70.76	21.47	6.02	50.0	± 9.6 %
		Υ	5.78	71.13	21.51		50.0	
		Z	5.57	69.74	20.73		50.0	
10308- AAA	IEEE 802.16e WIMAX (29:18, 10ms, 10MHz, 16QAM, PUSC)	X	5.77	71.12	21.68	6.02	50.0	± 9.6 %
		Y	5.80	71.54	21.74		50.0	
		Z	5.57	70.05	20.90		50.0	
10309- AAA	IEEE 802.16e WiMAX (29:18, 10ms, 10MHz, 16QAM, AMC 2x3, 18 symbols)	X	5.87	70.63	21.59	6.02	50.0	± 9.6 %
		Y	5.68	69.33	20.52		50.0	
		Z	5.69	69.66	20.87		50.0	
10310- AAA	IEEE 802.16e WiMAX (29:18, 10ms, 10MHz, QPSK, AMC 2x3, 18 symbols)	X	5.74	70.42	21.38	6.02	50.0	± 9.6 %
		Υ	5.56	69.17	20.34		50.0	
		Z	5.57	69.47	20.67		50.0	
10311- AAB	LTE-FDD (SC-FDMA, 100% RB, 15 MHz, QPSK)	Х	3.41	70.28	17.06	0.00	150.0	± 9.6 %
		Y	3.18	68.96	16.24		150.0	
		Z	3.26	69.44	16.53		150.0	
10313- AAA	IDEN 1:3	Х	11.93	87.85	22.00	6.99	70.0	± 9.6 %
		Υ	8.95	83.03	20.34		70.0	
		Z	9.92	85.08	21.06		70.0	
10314- AAA	iDEN 1:6	Х	19.66	101.09	29.03	10.00	30.0	± 9.6 %
		Y	13.64	93.68	26.63		30.0	
		Z	14.94	96.21	27.54		30.0	
10315- AAB	IEEE 802.11b WiFi 2.4 GHz (DSSS, 1 Mbps, 96pc duty cycle)	Х	1.20	65.36	16.48	0.17	150.0	± 9.6 %
		Υ	1.15	64.26	15.42		150.0	
		Z	1.17	64.62	15.77		150.0	
10316- AAB	IEEE 802.11g WiFi 2.4 GHz (ERP- OFDM, 6 Mbps, 96pc duty cycle)	Х	4.76	67.14	16.74	0.17	150.0	± 9.6 %
		Υ	4.71	66.90	16.45		150.0	
		Z	4.73	66.99	16.55		150.0	
10317- AAB	IEEE 802.11a WiFi 5 GHz (OFDM, 6 Mbps, 96pc duty cycle)	Х	4.76	67.14	16.74	0.17	150.0	± 9.6 %
		Υ	4.71	66.90	16.45		150.0	
		Z	4.73	66.99	16.55		150.0	
10400- AAC	IEEE 802.11ac WiFi (20MHz, 64-QAM, 99pc duty cycle)	Х	4.87	67.43	16.68	0.00	150.0	± 9.6 %
		Y	4.81	67.14	16.37		150.0	
		Z	4.83	67.26	16.47		150.0	
10401- AAC	IEEE 802.11ac WiFi (40MHz, 64-QAM, 99pc duty cycle)	X	5.57	67.64	16.85	0.00	150.0	± 9.6 %
AAC		Y	5.51	67.40	16.57		150.0	
ł			0.01	, ,,,,,		1	100.0	

10402-	IEEE 802.11ac WiFi (80MHz, 64-QAM,	Τx	5.83	67.94	16.82	0.00	150.0	+060/
AAC	99pc duty cycle)					0.00	130.0	± 9.6 %
		Y	5.77	67.71	16.58		150.0	
10403-	CDM42000 (4)-EV DO D 0)	Z	5.79	67.80	16.65		150.0	
AAB	CDMA2000 (1xEV-DO, Rev. 0)	Х	2.05	73.37	16.75	0.00	115.0	± 9.6 %
		Υ	1.54	68.94	14.39		115.0	
10404-	CDMA2000 (4.5) (DO D	Z	1.68	70.29	15.17		115.0	
AAB	CDMA2000 (1xEV-DO, Rev. A)	X	2.05	73.37	16.75	0.00	115.0	± 9.6 %
		Y	1.54	68.94	14.39	ļ	115.0	
10406-	CDMA2000 DC2 CO20 COUR F II	Z	1.68	70.29	15.17		115.0	
AAB	CDMA2000, RC3, SO32, SCH0, Full Rate	X	100.00	124.58	31.94	0.00	100.0	±9.6%
		Y	100.00	121.04	30.37		100.0	
10410-	LTE TOD (CO EDMA 4 DD 40 MI)	Z	100.00	123.01	31.32		100.0	
AAB	LTE-TDD (SC-FDMA, 1 RB, 10 MHz, QPSK, UL Subframe=2,3,4,7,8,9)	X	100.00	125.25	32.53	3.23	80.0	± 9.6 %
		Y	100.00	122.76	31.43		0.08	
10445	IEEE 000 445 MEET 0 4 000 FEBRUARY	Z	100.00	124.49	32.22		80.0	
10415- AAA	IEEE 802.11b WiFi 2.4 GHz (DSSS, 1 Mbps, 99pc duty cycle)	X	1.07	64.01	15.66	0.00	150.0	± 9.6 %
·		Υ	1.03	63.00	14.62		150.0	
40440	1555 000 44 1455 0 4 014 455	Z	1.05	63.37	14.98		150.0	
10416- AAA	IEEE 802.11g WiFi 2.4 GHz (ERP- OFDM, 6 Mbps, 99pc duty cycle)	X	4.68	67.03	16.59	0.00	150.0	± 9.6 %
		Y	4.63	66.78	16.30		150.0	
40447	1555 000 44 5 1455	Z	4.65	66.88	16.40		150.0	
10417- AAA	IEEE 802.11a/h WiFi 5 GHz (OFDM, 6 Mbps, 99pc duty cycle)	Х	4.68	67.03	16.59	0.00	150.0	± 9.6 %
		Υ	4.63	66.78	16.30		150.0	
40440		Z	4.65	66.88	16.40		150.0	
10418- AAA	IEEE 802.11g WiFi 2.4 GHz (DSSS- OFDM, 6 Mbps, 99pc duty cycle, Long preambule)	X	4.67	67.18	16.60	0.00	150.0	± 9.6 %
		Y	4.61	66.92	16.31		150.0	
40440	IEEE OOG 11 119E O 1 CON 1 CON 1	Z	4.64	67.02	16.41		150.0	
10419- AAA	IEEE 802.11g WiFi 2.4 GHz (DSSS- OFDM, 6 Mbps, 99pc duty cycle, Short preambule)	Х	4.69	67.13	16.61	0.00	150.0	± 9.6 %
		Ϋ́	4.64	66.87	16.32		150.0	
		Z	4.66	66.98	16.42		150.0	
10422- AAA	IEEE 802.11n (HT Greenfield, 7.2 Mbps, BPSK)	X	4.82	67.13	16.62	0.00	150.0	± 9.6 %
		Υ	4.76	66.89	16.34		150.0	
		Z	4.78	66.98	16.43		150.0	
10423- AAA	IEEE 802.11n (HT Greenfield, 43.3 Mbps, 16-QAM)	Х	5.00	67.48	16.75	0.00	150.0	± 9.6 %
		Υ	4.94	67.23	16.47		150.0	" ,
10101		Z	4.96	67.33	16.56		150.0	
10424- AAA	IEEE 802.11n (HT Greenfield, 72.2 Mbps, 64-QAM)	Х	4.92	67.43	16.72	0.00	150.0	± 9.6 %
		Υ	4.86	67.17	16.43		150.0	
1010-		Z	4.88	67.27	16.53		150.0	
10425- AAA	IEEE 802.11n (HT Greenfield, 15 Mbps, BPSK)	Х	5.54	67.85	16.94	0.00	150.0	± 9.6 %
		Υ	5.48	67.60	16.67		150.0	
		Ζ	5.50	67.69	16.75		150.0	
10426- AAA	IEEE 802.11n (HT Greenfield, 90 Mbps, 16-QAM)	Х	5.55	67.86	16.94	0.00	150.0	± 9.6 %
	10 00 1111		1					
	10 Quany	Y	5.48	67.61	16.67		150.0	

10427- AAA	IEEE 802.11n (HT Greenfield, 150 Mbps, 64-QAM)	X	5.55	67.81	16.91	0.00	150.0	± 9.6 %
		Υ	5.49	67.57	16.65		150.0	
		Z	5.51	67.66	16.73		150.0	
10430- AAA	LTE-FDD (OFDMA, 5 MHz, E-TM 3.1)	Х	4.30	70.44	18.21	0.00	150.0	± 9.6 %
		Y	4.27	70.38	18.04		150.0	
		Z	4.27	70.33	18.05		150.0	
10431- AAA	LTE-FDD (OFDMA, 10 MHz, E-TM 3.1)	Х	4.40	67.65	16.65	0.00	150.0	± 9.6 %
		Υ	4.32	67.31	16.31		150.0	
		Z	4.35	67.44	16.43		150.0	
10432- AAA	LTE-FDD (OFDMA, 15 MHz, E-TM 3.1)	X	4.69	67.49	16.69	0.00	150.0	± 9.6 %
		Y	4.62	67.20	16.38		150.0	
		Z	4.65	67.32	16.48		150.0	
10433- AAA	LTE-FDD (OFDMA, 20 MHz, E-TM 3.1)	X	4.93	67.46	16.74	0.00	150.0	± 9.6 %
		Υ	4.87	67.20	16.45		150.0	
10101	1	Z	4.89	67.31	16.55		150.0	
10434- AAA	W-CDMA (BS Test Model 1, 64 DPCH)	Х	4.38	71.21	18.18	0.00	150.0	± 9.6 %
		Y	4.35	71.12	17.99		150.0	
		Z	4.34	71.07	18.01		150.0	
10435- AAB	LTE-TDD (SC-FDMA, 1 RB, 20 MHz, QPSK, UL Subframe=2,3,4,7,8,9)	Х	100.00	125.05	32.43	3.23	80.0	± 9.6 %
		Y	100.00	122.57	31.34		80.0	
		Z	100.00	124.29	32.13		80.0	
10447- AAA	LTE-FDD (OFDMA, 5 MHz, E-TM 3.1, Clipping 44%)	X	3.71	67.79	16.12	0.00	150.0	± 9.6 %
		Υ	3.61	67.29	15.67		150.0	
		Z	3.65	67.48	15.83		150.0	
10448- AAA	LTE-FDD (OFDMA, 10 MHz, E-TM 3.1, Clippin 44%)	X	4.22	67.42	16.51	0.00	150.0	± 9.6 %
		Υ	4.15	67.08	16.17		150.0	
		Z	4.18	67.21	16.28		150.0	
10449- AAA	LTE-FDD (OFDMA, 15 MHz, E-TM 3.1, Cliping 44%)	Х	4.49	67.31	16.58	0.00	150.0	± 9.6 %
		Υ	4.42	67.02	16.27		150.0	
		Z	4.45	67.13	16.38		150.0	
10450- AAA	LTE-FDD (OFDMA, 20 MHz, E-TM 3.1, Clipping 44%)	Х	4.67	67.22	16.59	0.00	150.0	± 9.6 %
		Υ	4.62	66.95	16.30		150.0	
		Z	4.64	67.06	16.40		150.0	
10451- AAA	W-CDMA (BS Test Model 1, 64 DPCH, Clipping 44%)	Х	3.63	68.08	15.83	0.00	150.0	± 9.6 %
		Y	3.51	67.49	15.33		150.0	
		Z	3.56	67.71	15.51		150.0	
10456- AAA	IEEE 802.11ac WiFi (160MHz, 64-QAM, 99pc duty cycle)	X	6.40	68.36	17.05	0.00	150.0	± 9.6 %
		Υ	6.34	68.15	16.82		150.0	
		Z	6.36	68.22	16.89		150.0	
10457- AAA	UMTS-FDD (DC-HSDPA)	X	3.89	65.64	16.31	0.00	150.0	± 9.6 %
		Υ	3.85	65.40	16.01		150.0	ļ
		Z	3.87	65.50	16.11		150.0	
10458- AAA	CDMA2000 (1xEV-DO, Rev. B, 2 carriers)	X	3.46	67.50	15.35	0.00	150.0	± 9.6 %
		Υ	3.34	66.87	14.80		150.0	
		Z	3.39	67.11	15.01		150.0	
10459- AAA	CDMA2000 (1xEV-DO, Rev. B, 3 carriers)	X	4.52	65.47	16.05	0.00	150.0	± 9.6 %
	,	Y	4.52	65.47	15.86	1	150.0	
		Z	4.43	65.14	15.75		150.0	

10460- AAA	UMTS-FDD (WCDMA, AMR)	Х	1.17	72.68	18.90	0.00	150.0	± 9.6 %
////		Y	0.92	67.07	45.00		450.0	ļ <u>.</u>
		Z	0.92	67.87 69.33	15.98 16.91		150.0	
10461- AAA	LTE-TDD (SC-FDMA, 1 RB, 1.4 MHz, QPSK, UL Subframe=2,3,4,7,8,9)	X	100.00	132.17	35.74	3.29	80.0	± 9.6 %
		Υ	100.00	128.42	34.08		80.0	
40400		Z	100.00	130.59	35.07		80.0	
10462- AAA	LTE-TDD (SC-FDMA, 1 RB, 1.4 MHz, 16-QAM, UL Subframe=2,3,4,7,8,9)	X	100.00	113.31	26.72	3.23	80.0	±9.6 %
		Y	100.00	110.59	25.58		80.0	
10463-	LTE-TDD (SC-FDMA, 1 RB, 1.4 MHz,	Z	100.00 100.00	112.57	26.48	0.00	80.0	
AAA	64-QAM, UL Subframe=2,3,4,7,8,9)	Y	100.00	109.35 106.97	24.86	3.23	80.0	± 9.6 %
		Z	100.00	108.85	23.86 24.71		80.0	
10464- AAA	LTE-TDD (SC-FDMA, 1 RB, 3 MHz, QPSK, UL Subframe=2,3,4,7,8,9)	X	100.00	130.18	34.63	3.23	80.0	± 9.6 %
		Υ	100.00	126.36	32.95		80.0	
		Z	100.00	128.62	33.98		80.0	
10465- AAA	LTE-TDD (SC-FDMA, 1 RB, 3 MHz, 16-QAM, UL Subframe=2,3,4,7,8,9)	Х	100.00	112.71	26.43	3.23	80.0	± 9.6 %
		Υ	100.00	110.00	25.29		80.0	
40400		Z	100.00	111.98	26.19		80.0	
10466- AAA	LTE-TDD (SC-FDMA, 1 RB, 3 MHz, 64- QAM, UL Subframe=2,3,4,7,8,9)	Х	100.00	108.78	24.59	3.23	80.0	± 9.6 %
		Y	100.00	106.43	23.61		80.0	
10467-	LTE-TDD (SC-FDMA, 1 RB, 5 MHz,	Z	100.00	108.29	24.45	0.00	80.0	
AAB	QPSK, UL Subframe=2,3,4,7,8,9)	<u></u>	100.00	130.44	34.75	3.23	80.0	± 9.6 %
		Z	100.00	126.60	33.07		80.0	
10468- AAB	LTE-TDD (SC-FDMA, 1 RB, 5 MHz, 16- QAM, UL Subframe=2,3,4,7,8,9)	X	100.00 100.00	128.86 112.91	34.09 26.52	3.23	80.0 80.0	± 9.6 %
	2,0,1,1,0,0	Y	100.00	110.19	25.38		80.0	
		Z	100.00	112.17	26.28		80.0	
10469- AAB	LTE-TDD (SC-FDMA, 1 RB, 5 MHz, 64- QAM, UL Subframe=2,3,4,7,8,9)	Х	100.00	108.81	24.59	3.23	80.0	± 9.6 %
		Υ	100.00	106.45	23.61		80.0	
		Z	100.00	108.32	24.46		80.0	
10470- AAB	LTE-TDD (SC-FDMA, 1 RB, 10 MHz, QPSK, UL Subframe=2,3,4,7,8,9)	Х	100.00	130.49	34.76	3.23	80.0	± 9.6 %
		Y	100.00	126.64	33.07		80.0	
10471-	LTE TOD (CO COMA 4 DD 40 MIL) 40	Z	100.00	128.91	34.11		80.0	
AAB	LTE-TDD (SC-FDMA, 1 RB, 10 MHz, 16-QAM, UL Subframe=2,3,4,7,8,9)	X	100.00	112.85	26.49	3.23	80.0	± 9.6 %
		Y	100.00 100.00	110.13	25.35		80.0	
10472- AAB	LTE-TDD (SC-FDMA, 1 RB, 10 MHz, 64- QAM, UL Subframe=2,3,4,7,8,9)	X	100.00	112.12 108.74	26.25 24.56	3.23	80.0 80.0	± 9.6 %
	, , , , , , , , , , , , , , , , , , , ,	Υ	100.00	106.39	23.57		80.0	
		Z	100.00	108.26	24.42	-	80.0	
10473- AAB	LTE-TDD (SC-FDMA, 1 RB, 15 MHz, QPSK, UL Subframe=2,3,4,7,8,9)	Х	100.00	130.46	34.75	3.23	80.0	± 9.6 %
		Υ	100.00	126.61	33.06		80.0	
		Ζ	100.00	128.88	34.09		80.0	
10474- AAB	LTE-TDD (SC-FDMA, 1 RB, 15 MHz, 16-QAM, UL Subframe=2,3,4,7,8,9)	Х	100.00	112.87	26.49	3.23	80.0	± 9.6 %
		Y	100.00	110.14	25.35		80.0	
10475	LTE TOD (CO FDMA 4 DD 45 ML C)	Z	100.00	112.13	26.25		80.0	
10475- AAB	LTE-TDD (SC-FDMA, 1 RB, 15 MHz, 64-QAM, UL Subframe=2,3,4,7,8,9)	X	100.00	108.76	24.57	3.23	80.0	± 9.6 %
		Y	100.00	106.40	23.58		80.0	
<u> </u>		Ζ	100.00	108.28	24.43		80.0	

10477- AAB	LTE-TDD (SC-FDMA, 1 RB, 20 MHz, 16-QAM, UL Subframe=2,3,4,7,8,9)	Х	100.00	112.67	26.40	3.23	80.0	± 9.6 %
		Υ	100.00	109.96	25.26		80.0	
		Z	100.00	111.94	26.16		80.0	
10478- AAB	LTE-TDD (SC-FDMA, 1 RB, 20 MHz, 64-QAM, UL Subframe=2,3,4,7,8,9)	Х	100.00	108.69	24.54	3.23	80.0	± 9.6 %
		Υ	100.00	106.34	23.55		80.0	
*******		Z	100.00	108.21	24.40		80.0	
10479- AAA	LTE-TDD (SC-FDMA, 50% RB, 1.4 MHz, QPSK, UL Subframe=2,3,4,7,8,9)	Х	40.01	113.99	32.23	3.23	80.0	± 9.6 %
		Y	25.66	104.98	29.34		80.0	,
10480- AAA	LTE-TDD (SC-FDMA, 50% RB, 1.4 MHz, 16-QAM, UL Subframe=2,3,4,7,8,9)	Z X	28.59 65.50	107.69 112.78	30.37 29.57	3.23	80.0 80.0	± 9.6 %
7001	10-QAM, OL Oubilanie-2,5,4,7,6,9)	Υ	38.67	103.69	26.87		80.0	
		Z	45.46	106.90	27.97		80.0	
10481- AAA	LTE-TDD (SC-FDMA, 50% RB, 1.4 MHz, 64-QAM, UL Subframe=2,3,4,7,8,9)	X	43.66	105.54	27.32	3.23	80.0	± 9.6 %
		Υ	27.51	97.77	24.89		80.0	
		Z	32.53	100.89	25.98		80.0	
10482- AAA	LTE-TDD (SC-FDMA, 50% RB, 3 MHz, QPSK, UL Subframe=2,3,4,7,8,9)	Х	7.07	83.64	21.75	2.23	80.0	± 9.6 %
		Υ	5.28	78.63	19.68		80.0	
		Z	5.64	80.01	20.31		80.0	
10483- AAA	LTE-TDD (SC-FDMA, 50% RB, 3 MHz, 16-QAM, UL Subframe=2,3,4,7,8,9)	×	12.44	88.49	23.12	2.23	80.0	± 9.6 %
		Υ	10.70	85.40	21.78		80.0	
		Z	11.46	86.94	22.49		80.0	
10484- AAA	LTE-TDD (SC-FDMA, 50% RB, 3 MHz, 64-QAM, UL Subframe=2,3,4,7,8,9)	X	10.60	85.91	22.30	2.23	80.0	± 9.6 %
		Y	9.30	83.19	21.06		80.0	
		Z	9.88	84.56	21.72		80.0	
10485- AAB	LTE-TDD (SC-FDMA, 50% RB, 5 MHz, QPSK, UL Subframe=2,3,4,7,8,9)	Х	6.73	83.37	22.54	2.23	80.0	±9.6%
		Y	5.38	79.13	20.71		80.0	
10100	175 755 (60 55) (4 50) 50	Z	5.62	80.23	21.24		80.0	/
10486- AAB	LTE-TDD (SC-FDMA, 50% RB, 5 MHz, 16-QAM, UL Subframe=2,3,4,7,8,9)	X	4.83	74.76	18.90	2.23	80.0	± 9.6 %
		Y	4.43	72.99	17.93		80.0	
10487- AAB	LTE-TDD (SC-FDMA, 50% RB, 5 MHz, 64-QAM, UL Subframe=2,3,4,7,8,9)	Z	4.49 4.73	73.45 74.06	18.22 18.61	2.23	80.0 80.0	± 9.6 %
7010	04 @ 611, 02 Oddiratilo 2,0,4,7,0,0)	Υ	4.38	72.45	17.70		80.0	
		Z	4.42	72.86	17.97		80.0	
10488- AAB	LTE-TDD (SC-FDMA, 50% RB, 10 MHz, QPSK, UL Subframe=2,3,4,7,8,9)	X	5.94	79.74	21.83	2.23	80.0	± 9.6 %
		Υ	5.18	76.93	20.48		80.0	
		Z	5.31	77.65	20.88		80.0	
10489- AAB	LTE-TDD (SC-FDMA, 50% RB, 10 MHz, 16-QAM, UL Subframe=2,3,4,7,8,9)	Х	4.65	72.93	19.25	2.23	80.0	± 9.6 %
		Y	4.44	71.79	18.53		80.0	
		Z	4.45	72.03	18.73	ļ	80.0	1
10490- AAB	LTE-TDD (SC-FDMA, 50% RB, 10 MHz, 64-QAM, UL Subframe=2,3,4,7,8,9)	X	4.70	72.53	19.10	2.23	80.0	± 9.6 %
		Y	4.51	71.49	18.42		80.0	
40404	LTE TOD (OC TOLL) FOR CO.	Z	4.51	71.71	18.61	0.00	80.0	1000
10491- AAB	LTE-TDD (SC-FDMA, 50% RB, 15 MHz, QPSK, UL Subframe=2,3,4,7,8,9)	X	5.47	76.11	20.55	2.23	80.0	± 9.6 %
		Y	5.05	74.35	19.60	ļ	80.0	1
40400	1 TE TOD (00 FDMA 500/ DD 45 M)	Z	5.11	74.80	19.88		80.0	1000
10492- AAB	LTE-TDD (SC-FDMA, 50% RB, 15 MHz, 16-QAM, UL Subframe=2,3,4,7,8,9)	Х	4.82	71.43	18.89	2.23	80.0	± 9.6 %
		Y	4.68	70.61	18.31		80.0	
(Z	4.67	70.78	18.47		80.0	1

10493- AAB	LTE-TDD (SC-FDMA, 50% RB, 15 MHz, 64-QAM, UL Subframe=2,3,4,7,8,9)	X	4.87	71.19	18.80	2.23	80.0	± 9.6 %
		Υ	4.73	70.41	18.24		80.0	<u> </u>
		Z	4.72	70.57	18.39	† · · · · · · · · · · · · · · · · · · ·	80.0	
10494- AAB	LTE-TDD (SC-FDMA, 50% RB, 20 MHz, QPSK, UL Subframe=2,3,4,7,8,9)	Х	6.24	78.41	21.24	2.23	80.0	± 9.6 %
		Υ	5.62	76.22	20.16		80.0	
		Z	5.73	76.81	20.48		80.0	
10495- AAB	LTE-TDD (SC-FDMA, 50% RB, 20 MHz, 16-QAM, UL Subframe=2,3,4,7,8,9)	X	4.91	72.01	19.14	2.23	80.0	± 9.6 %
		Υ	4.75	71.11	18.53		80.0	
		Z	4.74	71.30	18.69		80.0	
10496- AAB	LTE-TDD (SC-FDMA, 50% RB, 20 MHz, 64-QAM, UL Subframe=2,3,4,7,8,9)	Х	4.93	71.51	18.96	2.23	80.0	± 9.6 %
		Υ	4.79	70.71	18.40		80.0	
		Ζ	4.78	70.87	18.55		80.0	
10497- AAA	LTE-TDD (SC-FDMA, 100% RB, 1.4 MHz, QPSK, UL Subframe=2,3,4,7,8,9)	X	5.37	79.10	19.27	2.23	80.0	± 9.6 %
		Y	4.01	74.46	17.26		80.0	
		Z	4.32	75.84	17.92		80.0	
10498- AAA	LTE-TDD (SC-FDMA, 100% RB, 1.4 MHz, 16-QAM, UL Subframe=2,3,4,7,8,9)	Х	3.20	69.04	14.31	2.23	80.0	± 9.6 %
		Y	2.73	66.72	13.06		80.0	
		Z	2.85	67.49	13.50		80.0	
10499- AAA	LTE-TDD (SC-FDMA, 100% RB, 1.4 MHz, 64-QAM, UL Subframe=2,3,4,7,8,9)	Х	3.04	68.09	13.76	2.23	80.0	± 9.6 %
		Υ	2.62	65.95	12.57		80.0	
		Ζ	2.73	66.66	12.99		80.0	
10500- AAA	LTE-TDD (SC-FDMA, 100% RB, 3 MHz, QPSK, UL Subframe=2,3,4,7,8,9)	Х	6.09	81.07	21.99	2.23	80.0	± 9.6 %
		_Y]	5.13	77.67	20.43		80.0	
		Z	5.29	78.55	20.89		80.0	
10501- AAA	LTE-TDD (SC-FDMA, 100% RB, 3 MHz, 16-QAM, UL Subframe=2,3,4,7,8,9)	Х	4.73	73.89	18.97	2.23	80.0	± 9.6 %
		Υ	4.43	72.44	18.13		80.0	
		Ζ	4.46	72.79	18.37		80.0	
10502- AAA	LTE-TDD (SC-FDMA, 100% RB, 3 MHz, 64-QAM, UL Subframe=2,3,4,7,8,9)	Х	4.76	73.56	18.78	2.23	80.0	± 9.6 %
		Y	4.47	72.19	17.97		80.0	
		Z	4.49	72.52	18.21		80.0	
10503- AAB	LTE-TDD (SC-FDMA, 100% RB, 5 MHz, QPSK, UL Subframe=2,3,4,7,8,9)	Х	5.85	79.51	21.73	2.23	80.0	± 9.6 %
		Y	5.11	76.71	20.38		0.08	
4000		Z	5.24	77.44	20.78		80.0	
10504- AAB	LTE-TDD (SC-FDMA, 100% RB, 5 MHz, 16-QAM, UL Subframe=2,3,4,7,8,9)	X	4.63	72.85	19.20	2.23	80.0	± 9.6 %
		Υ	4.42	71.70	18.48		80.0	
40505		Z	4.43	71.95	18.68		80.0	
10505- AAB	LTE-TDD (SC-FDMA, 100% RB, 5 MHz, 64-QAM, UL Subframe=2,3,4,7,8,9)	Х	4.68	72.44	19.05	2.23	80.0	± 9.6 %
		Y	4.49	71.39	18.37		80.0	
40500	LITE TOP (00 TO	Z	4.49	71.62	18.56		80.0	
10506- AAB	LTE-TDD (SC-FDMA, 100% RB, 10 MHz, QPSK, UL Subframe=2,3,4,7,8,9)	Х	6.19	78.25	21.17	2.23	80.0	± 9.6 %
		Y	5.58	76.07	20.08		0.08	
4050=		Z	5.68	76.66	20.41		80.0	
10507- AAB	LTE-TDD (SC-FDMA, 100% RB, 10	X	4.89	71.95	19.11	2.23	80.0	± 9.6 %
AAB	MHz, 16-QAM, UL Subframe=2,3,4,7,8,9)		!					
AAB		Y	4.73	71.04	18.50		80.0	

10508- AAB	LTE-TDD (SC-FDMA, 100% RB, 10 MHz, 64-QAM, UL Subframe=2,3,4,7,8,9)	X	4.92	71.45	18.93	2.23	80.0	±9.6 %
		Υ	4.78	70.64	18.36		80.0	
		Z	4.77	70.80	18.51		80.0	
10509- AAB	LTE-TDD (SC-FDMA, 100% RB, 15 MHz, QPSK, UL Subframe=2,3,4,7,8,9)	Х	5.95	75.24	19.99	2.23	80.0	± 9.6 %
		Y	5.60	73.90	19.24		80.0	
10510	1 TE TOD (00 DOLL)	Z	5.65	74.26	19.47		80.0	
10510- AAB	LTE-TDD (SC-FDMA, 100% RB, 15 MHz, 16-QAM, UL Subframe=2,3,4,7,8,9)	X	5.29	71.15	18.83	2.23	80.0	±9.6 %
		Υ	5.16	70.46	18.33		80.0	
40544	LTE TOD (OO FOLIA (OO)) DD 45	Z	5.15	70.61	18.47		80.0	
10511- AAB	LTE-TDD (SC-FDMA, 100% RB, 15 MHz, 64-QAM, UL Subframe=2,3,4,7,8,9)	X	5.30	70.75	18.70	2.23	80.0	± 9.6 %
		Y	5.19	70.12	18.23		80.0	
10515		Z	5.17	70.25	18.36		80.0	
10512- AAB	LTE-TDD (SC-FDMA, 100% RB, 20 MHz, QPSK, UL Subframe=2,3,4,7,8,9)	X	6.65	77.81	20.82	2.23	80.0	± 9.6 %
		Y	6.08	75.94	19.88		80.0	
10513- AAB	LTE-TDD (SC-FDMA, 100% RB, 20 MHz, 16-QAM, UL Subframe=2,3,4,7,8,9)	X	6.18 5.24	76.48 71.68	20.17 19.04	2.23	80.0 80.0	± 9.6 %
	2,5,7,7,15,15/	Y	5.09	70.89	18.50		80.0	
		Z	5.08	71.06	18.65		80.0	
10514- AAB	LTE-TDD (SC-FDMA, 100% RB, 20 MHz, 64-QAM, UL Subframe=2,3,4,7,8,9)	Х	5.18	71.04	18.83	2.23	80.0	± 9.6 %
		Υ	5.06	70.34	18.33		80.0	
		Z	5.05	70.49	18.47		80.0	
10515- AAA	IEEE 802.11b WiFi 2.4 GHz (DSSS, 2 Mbps, 99pc duty cycle)	Х	1.04	64.30	15.79	0.00	150.0	± 9.6 %
		Y	1.00	63.17	14.68		150.0	
40540	1555 000 445 MSS 0 4 OU - (DC00 5 5	Z	1.01	63.58	15.06	0.00	150.0	
10516- AAA	IEEE 802.11b WiFi 2.4 GHz (DSSS, 5.5 Mbps, 99pc duty cycle)	X	0.61	82.68	23.48 16.88	0.00	150.0	± 9.6 %
		Z	0.61	69.65 72.79	18.69	1	150.0 150.0	
10517- AAA	IEEE 802.11b WiFi 2.4 GHz (DSSS, 11 Mbps, 99pc duty cycle)	X	0.94	67.44	17.14	0.00	150.0	± 9.6 %
,,,,,	i i i i i i i i i i i i i i i i i i i	Υ	0.85	65.01	15.25		150.0	
		Z	0.88	65.81	15.88		150.0	
10518- AAA	IEEE 802.11a/h WiFi 5 GHz (OFDM, 9 Mbps, 99pc duty cycle)	Х	4.68	67.10	16.57	0.00	150.0	± 9.6 %
		Y	4.62	66.85	16.28		150.0	
10-11		Z	4.64	66.95	16.38		150.0	
10519- AAA	IEEE 802.11a/h WiFi 5 GHz (OFDM, 12 Mbps, 99pc duty cycle)	X	4.88	67.37	16.70	0.00	150.0	± 9.6 %
		Y	4.82	67.11	16.42	_	150.0	
10520	IEEE 900 44a/b WIELE OUT /OFDM 40	Z	4.84	67.21	16.51	0.00	150.0	TO 6 0/
10520- AAA	IEEE 802.11a/h WiFi 5 GHz (OFDM, 18 Mbps, 99pc duty cycle)	X	4.73	67.35 67.07	16.63	0.00	150.0 150.0	± 9.6 %
		Z	4.69	67.18	16.43	 	150.0	
10521- AAA	IEEE 802.11a/h WiFi 5 GHz (OFDM, 24 Mbps, 99pc duty cycle)	X	4.66	67.35	16.62	0.00	150.0	± 9.6 %
	, , , , , , , , , , , , , , , , , , , ,	Υ	4.60	67.06	16.32		150.0	
		Z	4.62	67.17	16.42		150.0	
10522- AAA	IEEE 802.11a/h WiFi 5 GHz (OFDM, 36 Mbps, 99pc duty cycle)	Х	4.72	67.40	16.69	0.00	150.0	± 9.6 %
		Y	4.66	67.13	16.39		150.0	
		Z	4.68	67.24	16.49		150.0	

Certificate No: ES3-3209_Mar17

10523- AAA	IEEE 802.11a/h WiFi 5 GHz (OFDM, 48 Mbps, 99pc duty cycle)	X	4.59	67.26	16.53	0.00	150.0	± 9.6 %
		Υ	4.53	66.98	16.23	1	150.0	
		Z	4.55	67.09	16.33	<u> </u>	150.0	
10524- AAA	IEEE 802.11a/h WiFi 5 GHz (OFDM, 54 Mbps, 99pc duty cycle)	Х	4.66	67.34	16.66	0.00	150.0	±9.6 %
		Y	4.60	67.06	16.36		150.0	
40505		Z	4.63	67.17	16.46		150.0	
10525- AAA	IEEE 802.11ac WiFi (20MHz, MCS0, 99pc duty cycle)	Х	4.64	66.35	16.23	0.00	150.0	± 9.6 %
		Y	4.58	66.08	15.94		150.0	
10526-	IEEE DOO 44 - WEEL (OO) HILL A COO (Z	4.60	66.19	16.04		150.0	
AAA	IEEE 802.11ac WiFi (20MHz, MCS1, 99pc duty cycle)	X	4.82	66.75	16.38	0.00	150.0	± 9.6 %
		Y	4.76	66.47	16.09		150.0	
10527-	IEEE 802.11ac WiFi (20MHz, MCS2,	Z	4.78	66.58	16.19		150.0	
AAA	99pc duty cycle)	Х	4.74	66.71	16.33	0.00	150.0	± 9.6 %
		Y	4.68	66.42	16.03		150.0	
10528-	IEEE 902 1100 WIE: /2014 I - 14000	Z	4.70	66.54	16.13		150.0	
AAA	IEEE 802.11ac WiFi (20MHz, MCS3, 99pc duty cycle)	Х	4.76	66.73	16.36	0.00	150.0	± 9.6 %
		Y	4.69	66.44	16.07		150.0	
10529-	TEEE 000 44- MEE: (00MIL MOO)	Z	4.72	66.56	16.17		150.0	
AAA	IEEE 802.11ac WiFi (20MHz, MCS4, 99pc duty cycle)	Х	4.76	66.73	16.36	0.00	150.0	± 9.6 %
-		Y	4.69	66.44	16.07		150.0	
10531-	IEEE 900 44 co WIC: (00MIL - MOOO	Z	4.72	66.56	16.17		150.0	
AAA	IEEE 802.11ac WiFi (20MHz, MCS6, 99pc duty cycle)	X	4.76	66.87	16.39	0.00	150.0	± 9.6 %
		Ÿ	4.69	66.56	16.08		150.0	
40500	1555 000 44 MUST (001 H) 144 0	Z	4.72	66.68	16.19		150.0	
10532- AAA	IEEE 802.11ac WiFi (20MHz, MCS7, 99pc duty cycle)	X	4.62	66.72	16.33	0.00	150.0	±9.6%
		Y	4.55	66.41	16.02		150.0	
40500		Z	4.57	66.53	16.12		150.0	
10533- AAA	IEEE 802.11ac WiFi (20MHz, MCS8, 99pc duty cycle)	Х	4.77	66.77	16.35	0.00	150.0	± 9.6 %
		Y	4.70	66.48	16.05		150.0	
40504	ICCC 000 44 MICH (100 H)	Z	4.73	66.60	16.15		150.0	
10534- AAA	IEEE 802.11ac WiFi (40MHz, MCS0, 99pc duty cycle)	Х	5.29	66.84	16.41	0.00	150.0	± 9.6 %
		Y	5.23	66.60	16.14		150.0	
10535-	IEEE 000 dd - ANIE! (40ML) - MOOd	Z	5.25	66.69	16.23		150.0	
AAA	IEEE 802.11ac WiFi (40MHz, MCS1, 99pc duty cycle)	X	5.37	67.02	16.49	0.00	150.0	± 9.6 %
		Y	5.30	66.78	16.22		150.0	
10536-	IEEE 802.11ac WiFi (40MHz, MCS2,	Z	5.32	66.87	16.31		150.0	
AAA	99pc duty cycle)	Х	5.23	66.97	16.44	0.00	150.0	± 9.6 %
		Y	5.17	66.72	16.17		150.0	
10537-	IEEE 902 1100 MIE: /40MI = 14000	Z	5.19	66.82	16.26		150.0	
AAA	IEEE 802.11ac WiFi (40MHz, MCS3, 99pc duty cycle)	X	5.29	66.95	16.43	0.00	150.0	± 9.6 %
		Y	5.23	66.69	16.17		150.0	
10538- AAA	IEEE 802.11ac WiFi (40MHz, MCS4, 99pc duty cycle)	Z X	5.25 5.39	66.79 66.99	16.25 16.50	0.00	150.0 150.0	± 9.6 %
	oopo datij ojoloj	Y	5.33	66.74	16.00	-	450.0	
		Z	5.35	66.74	16.23		150.0	
10540-	IEEE 802.11ac WiFi (40MHz, MCS6,	X	5.32	66.84 66.99	16.31	0.00	150.0	1000
AAA	99pc duty cycle)				16.51	0.00	150.0	± 9.6 %
		Y 7	5.25	66.74	16.24		150.0	
		Z	5.27	66.83	16.33		150.0	

10541- AAA	IEEE 802.11ac WiFi (40MHz, MCS7, 99pc duty cycle)	X	5.28	66.83	16.43	0.00	150.0	± 9.6 %
	550 4417 070107	Y	5.22	66.59	16.16		150.0	
		Ż	5.24	66.69	16.10		150.0	
10542- AAA	IEEE 802.11ac WiFi (40MHz, MCS8, 99pc duty cycle)	X	5.44	66.91	16.48	0.00	150.0	± 9.6 %
		Y	5.38	66.68	16.22		150.0	
		Z	5.40	66.77	16.30		150.0	
10543- AAA	IEEE 802.11ac WiFi (40MHz, MCS9, 99pc duty cycle)	X	5.53	66.97	16.53	0.00	150.0	± 9.6 %
		Υ	5.47	66.73	16.27		150.0	
		Z	5.49	66.82	16.35		150.0	
10544- AAA	IEEE 802.11ac WiFi (80MHz, MCS0, 99pc duty cycle)	X	5.59	66.91	16.37	0.00	150.0	± 9.6 %
		Υ	5.53	66.70	16.13		150.0	
		Z	5.55	66.79	16.21		150.0	
10545- AAA	IEEE 802.11ac WiFi (80MHz, MCS1, 99pc duty cycle)	X	5.82	67.42	16.57	0.00	150.0	± 9.6 %
		Y	5.75	67.17	16.32		150.0	
		Z	5.77	67.26	16.40		150.0	
10546- AAA	IEEE 802.11ac WiFi (80MHz, MCS2, 99pc duty cycle)	Х	5.68	67.19	16.48	0.00	150.0	± 9.6 %
		Y	5.61	66.95	16.22		150.0	
		Z	5.64	67.05	16.30		150.0	
10547- AAA	IEEE 802.11ac WiFi (80MHz, MCS3, 99pc duty cycle)	X	5.77	67.28	16.51	0.00	150.0	± 9.6 %
		Y	5.70	67.03	16.25		150.0	
		Z	5.72	67.12	16.33		150.0	•
10548- AAA	IEEE 802.11ac WiFi (80MHz, MCS4, 99pc duty cycle)	X	6.16	68.66	17.18	0.00	150.0	± 9.6 %
		Y	6.05	68.25	16.83		150.0	
		Z	6.07	68.36	16.93		150.0	
10550- AAA	IEEE 802.11ac WiFi (80MHz, MCS6, 99pc duty cycle)	Х	5.70	67.18	16.48	0.00	150.0	± 9.6 %
		Y	5.64	66.95	16.23		150.0	
		Z	5.66	67.04	16.31		150.0	
10551- AAA	IEEE 802.11ac WiFi (80MHz, MCS7, 99pc duty cycle)	X	5.70	67.20	16.45	0.00	150.0	± 9.6 %
		Y	5.64	66.98	16.21		150.0	
		Z	5.66	67.07	16.28		150.0	
10552- AAA	IEEE 802.11ac WiFi (80MHz, MCS8, 99pc duty cycle)	X	5.60	66.97	16.34	0.00	150.0	±9.6 %
		Υ	5.55	66.76	16.11		150.0	
		Z	5.57	66.85	16.18		150.0	
10553- AAA	IEEE 802.11ac WiFi (80MHz, MCS9, 99pc duty cycle)	X	5.69	67.02	16.40	0.00	150.0	± 9.6 %
		Y	5.64	66.81	16.16		150.0	
		Z	5.66	66.90	16.24		150.0	
10554- AAA	IEEE 1602.11ac WiFi (160MHz, MCS0, 99pc duty cycle)	Х	6.00	67.29	16.47	0.00	150.0	± 9.6 %
		Υ	5.95	67.09	16.23		150.0	
		Z	5.96	67.17	16.31		150.0	
10555- AAA	IEEE 1602.11ac WiFi (160MHz, MCS1, 99pc duty cycle)	X	6.15	67.65	16.62	0.00	150.0	± 9.6 %
		Υ	6.09	67.42	16.38		150.0	
		Z	6.11	67.51	16.45		150.0	
10556- AAA	IEEE 1602.11ac WiFi (160MHz, MCS2, 99pc duty cycle)	X	6.17	67.68	16.63	0.00	150.0	± 9.6 %
		Υ	6.11	67.45	16.39		150.0	
		Z	6.13	67.54	16.46		150.0	
10557- AAA	IEEE 1602.11ac WiFi (160MHz, MCS3, 99pc duty cycle)	X	6.14	67.59	16.60	0.00	150.0	± 9.6 %
		Υ	6.07	67.36	16.36		150.0	1
		Z	6.09	67.45	16.44	1	150.0	1

10558- AAA	IEEE 1602.11ac WiFi (160MHz, MCS4, 99pc duty cycle)	X	6.20	67.79	16.72	0.00	150.0	± 9.6 %
		Y	6.13	67.55	16.47	 	150.0	
· 		Z	6.15	67.64	16.55		150.0	<u> </u>
10560- AAA	IEEE 1602.11ac WiFi (160MHz, MCS6, 99pc duty cycle)	X	6.18	67.59	16.66	0.00	150.0	± 9.6 %
		Υ	6.11	67.37	16.42		150.0	
40-01		Z	6.14	67.46	16.49		150.0	" "
10561- AAA	IEEE 1602.11ac WiFi (160MHz, MCS7, 99pc duty cycle)	X	6.10	67.58	16.69	0.00	150.0	± 9.6 %
··		Y	6.04	67.35	16.45		150.0	
10562-	IFF 4000 44 14/15: (400) 11 - 14000	Z	6.06	67.44	16.52	<u>L</u>	150.0	
AAA	IEEE 1602.11ac WiFi (160MHz, MCS8, 99pc duty cycle)	X	6.27	68.10	16.96	0.00	150.0	± 9.6 %
		Y	6.19	67.81	16.68		150.0	
10563-	IEEE 1602.11ac WiFi (160MHz, MCS9,	Z	6.21	67.92	16.77	0.00	150.0	
AAA	99pc duty cycle)	Y	6.68	68,88	17.30	0.00	150.0	± 9.6 %
		Z		68.48	16.97		150.0	
10564-	IEEE 802.11g WiFi 2.4 GHz (DSSS-	X	6.59 5.02	68.61 67.23	17.07 16.76	0.40	150.0	1000
AAA	OFDM, 9 Mbps, 99pc duty cycle)	Y	4.96	66.98		0.46	150.0	± 9.6 %
		Z	4.98		16.48		150.0	
10565-	IEEE 802.11g WiFi 2.4 GHz (DSSS-	X	5.26	67.08 67.67	16.57	0.40	150.0	
AAA	OFDM, 12 Mbps, 99pc duty cycle)	^ _	5.20	67.43	17.06	0.46	150.0	± 9.6 %
		Z	5.22	67.52	16.88		150.0	
10566- AAA	IEEE 802.11g WiFi 2.4 GHz (DSSS- OFDM, 18 Mbps, 99pc duty cycle)	X	5.09	67.55	16.90	0.46	150.0 150.0	± 9.6 %
	or any to improve debt daty eyeld	Y	5.03	67.29	16.62		4500	
		† ż	5.05	67.39	16.71		150.0 150.0	
10567- AAA	IEEE 802.11g WiFi 2.4 GHz (DSSS- OFDM, 24 Mbps, 99pc duty cycle)	X	5.11	67.86	17.20	0.46	150.0	± 9.6 %
		Y	5.05	67.64	16.94		150.0	
		Z	5.07	67.72	17.02		150.0	
10568- AAA	IEEE 802.11g WiFi 2.4 GHz (DSSS- OFDM, 36 Mbps, 99pc duty cycle)	Х	5.02	67.38	16.73	0.46	150.0	±9.6 %
		Y	4.95	67.09	16.41		150.0	
		Z	4.98	67.21	16.52		150.0	-
10569- AAA	IEEE 802.11g WiFi 2.4 GHz (DSSS- OFDM, 48 Mbps, 99pc duty cycle)	X	5.05	67.90	17.23	0.46	150.0	± 9.6 %
· ·		Y	5.00	67.70	16.99		150.0	
10570	1555 000 44 1455 0 4 011 15 0 0 0	Z	5.02	67.78	17.06		150.0	
10570- AAA	IEEE 802.11g WiFi 2.4 GHz (DSSS- OFDM, 54 Mbps, 99pc duty cycle)	X	5.10	67.80	17.20	0.46	150.0	± 9.6 %
		Y	5.05	67.57	16.93		150.0	
10571-	IEEE 802.11b WiFi 2.4 GHz (DSSS, 1	Z	5.07	67.66	17.02		150.0	
AAA	Mbps, 90pc duty cycle)	X	1.35	66.69	17.17	0.46	130.0	± 9.6 %
		Y	1.30	65.45	16.06		130.0	
10572-	IEEE 802.11b WiFi 2.4 GHz (DSSS, 2	Z	1.31	65.81	16.41		130.0	
AAA	Mbps, 90pc duty cycle)	X	1.38	67.41	17.59	0.46	130.0	± 9.6 %
		Y	1.32	66.05	16.42		130.0	
10573- AAA	IEEE 802.11b WiFi 2.4 GHz (DSSS, 5.5 Mbps, 90pc duty cycle)	X	1.33 100.00	66.44 151.66	16.78 41.18	0.46	130.0 130.0	± 9.6 %
		Y	3.17	90.18	24.53		130.0	· .
		Z	5.56	100.47	28.08		130.0	
10574- AAA	IEEE 802.11b WiFi 2.4 GHz (DSSS, 11 Mbps, 90pc duty cycle)	X	1.74	75.66	21.49	0.46	130.0	± 9.6 %
VV4		Y	4.50	70.40	10.00			
		Z	1.50	72.10	19.33		130.0	

10575-	IEEE 802.11g WiFi 2.4 GHz (DSSS-	X	4.81	67.07	16.85	0.46	130.0	± 9.6 %
AAA	OFDM, 6 Mbps, 90pc duty cycle)						, , , , ,	
		Υ	4.77	66.83	16.57		130.0	
40570	VEET COO AL LUVELO A COLL VEETO	Z	4.78	66.92	16.66		130.0	
10576- AAA	IEEE 802.11g WiFi 2.4 GHz (DSSS- OFDM, 9 Mbps, 90pc duty cycle)	X	4.84	67.21	16.90	0.46	130.0	± 9.6 %
		Y	4.79	66.98	16.63		130.0	
40577	1555 000 dd 11870 0 d 000 d	Z	4.81	67.07	16.71		130.0	·····
10577- AAA	IEEE 802.11g WiFi 2.4 GHz (DSSS- OFDM, 12 Mbps, 90pc duty cycle)	X	5.05	67.51	17.07	0.46	130.0	± 9.6 %
		Y	5.00	67.28	16.80		130.0	
40570	JEEE 000 44 - MUST 0 4 OUT (D000	Z	5.02	67.37	16.88	0.40	130.0	
10578- <u>A</u> AA	IEEE 802.11g WiFi 2.4 GHz (DSSS- OFDM, 18 Mbps, 90pc duty cycle)	Х	4.95	67.65	17.15	0.46	130.0	± 9.6 %
		Y	4.90	67.43	16.89		130.0	
10579-	JEEE 902 445 WEE: 2 4 CH = /D000	Z	4.91	67.51	16.97	0.40	130.0	1000
AAA	IEEE 802.11g WiFi 2.4 GHz (DSSS- OFDM, 24 Mbps, 90pc duty cycle)	X	4.73	67.10	16.58	0.46	130.0	± 9.6 %
		Y	4.67	66.80	16.26		130.0	
10500	IEEE 802 11a WIEI 2 4 OUE (DSSS	Z	4.70	66.92	16.37	0.40	130.0	+0.00/
10580- AAA	IEEE 802.11g WiFi 2.4 GHz (DSSS- OFDM, 36 Mbps, 90pc duty cycle)	X	4.79	67.13	16.61	0.46	130.0	± 9.6 %
		Y Z	4.72	66.82	16.27 16.39		130.0 130.0	
10581-	IEEE 802.11g WiFi 2.4 GHz (DSSS-	X	4.74	66.95		0.46	130.0	+0.69/
AAA	OFDM, 48 Mbps, 90pc duty cycle)	Y	4.85	67.72	17.11	0.46		± 9.6 %
		Z	4.80	67.57	16.84		130.0	
10582- AAA	IEEE 802.11g WiFi 2.4 GHz (DSSS- OFDM, 54 Mbps, 90pc duty cycle)	X	4.81 4.69	66.92	16.92 16.42	0.46	130.0 130.0	± 9.6 %
7001	Of Diff, of Inops, sope daty cycle)	Y	4.62	66.58	16.06		130.0	
		Ż	4.65	66.72	16.19		130.0	
10583- AAA	IEEE 802.11a/h WiFi 5 GHz (OFDM, 6 Mbps, 90pc duty cycle)	X	4.81	67.07	16.85	0.46	130.0	± 9.6 %
	mope, cope and system	Υ	4.77	66.83	16.57		130.0	
		Z	4.78	66.92	16.66		130.0	
10584- AAA	IEEE 802.11a/h WiFi 5 GHz (OFDM, 9 Mbps, 90pc duty cycle)	X	4.84	67.21	16.90	0.46	130.0	± 9.6 %
		Y	4.79	66.98	16.63		130.0	
	İ	Z	4.81	67.07	16.71		130.0	
10585- AAA	IEEE 802.11a/h WiFi 5 GHz (OFDM, 12 Mbps, 90pc duty cycle)	Х	5.05	67.51	17.07	0.46	130.0	± 9.6 %
		Υ	5.00	67.28	16.80		130.0	
		Z	5.02	67.37	16.88		130.0	
10586- AAA	IEEE 802.11a/h WiFi 5 GHz (OFDM, 18 Mbps, 90pc duty cycle)	Х	4.95	67.65	17.15	0.46	130.0	± 9.6 %
		Y	4.90	67.43	16.89		130.0	
		Z	4.91	67.51	16.97		130.0	
10587- AAA	IEEE 802.11a/h WiFi 5 GHz (OFDM, 24 Mbps, 90pc duty cycle)	Х	4.73	67.10	16.58	0.46	130.0	± 9.6 %
		Υ	4.67	66.80	16.26		130.0	
		Z	4.70	66.92	16.37		130.0	
10588- AAA	IEEE 802.11a/h WiFi 5 GHz (OFDM, 36 Mbps, 90pc duty cycle)	X	4.79	67.13	16.61	0.46	130.0	± 9.6 %
		Y	4.72	66.82	16.27	ļ	130.0	ļ
10589-	IEEE 802.11a/h WiFi 5 GHz (OFDM, 48	X	4.74 4.85	66.95 67.72	16.39 17.11	0.46	130.0 130.0	± 9.6 %
AAA	Mbps, 90pc duty cycle)	-	4 00	67.40	10.04		120.0	
		Y Z	4.80	67.49	16.84 16.92		130.0	ļ
10590-	IEEE 802.11a/h WiFi 5 GHz (OFDM, 54	X	4.81	67.57		0.46	130.0	± 9.6 %
AAA	Mbps, 90pc duty cycle)		4.69	66.92	16.42	V.46		E 3.0 %
	-	Z	4.62	66.58	16.06		130.0	
		1 4	4.65	66.72	16.19		130.0	1

10591-	IEEE 802.11n (HT Mixed, 20MHz,	Х	4.96	67.09	16.93	0.46	130.0	± 9.6 %
AAA	MCS0, 90pc duty cycle)	- 1 ,,						
		Y	4.92	66.88	16.66	<u></u>	130.0	
10592-	IEEE 802.11n (HT Mixed, 20MHz,	Z	4.93	66.96	16.75		130.0	ļ
AAA	MCS1, 90pc duty cycle)	Х	5.13	67.44	17.05	0.46	130.0	± 9.6 %
		Υ	5.08	67.22	16.79		130.0	
40500		Z	5.09	67.30	16.87		130.0	
10593- AAA	IEEE 802.11n (HT Mixed, 20MHz, MCS2, 90pc duty cycle)	X	5.05	67.38	16.96	0.46	130.0	± 9.6 %
		Y	5.00	67.15	16.69		130.0	1
40-04	·	Z	5.02	67.24	16.77		130.0	
10594- AAA	IEEE 802.11n (HT Mixed, 20MHz, MCS3, 90pc duty cycle)	X	5.10	67.52	17.09	0.46	130.0	± 9.6 %
		Y	5.05	67.30	16.83		130.0	
		Z	5.07	67.38	16.91		130.0	
10595- AAA	IEEE 802.11n (HT Mixed, 20MHz, MCS4, 90pc duty cycle)	X	5.08	67.50	17.01	0.46	130.0	± 9.6 %
		Υ	5.02	67.26	16.73		130.0	
		Z	5.04	67.35	16.82		130.0	
10596- AAA	IEEE 802.11n (HT Mixed, 20MHz, MCS5, 90pc duty cycle)	X	5.02	67.52	17.02	0.46	130.0	± 9.6 %
		Y	4.96	67.27	16.74		130.0	
		Z	4.98	67.36	16.83		130.0	
10597- AAA	IEEE 802.11n (HT Mixed, 20MHz, MCS6, 90pc duty cycle)	X	4.97	67.44	16.92	0.46	130.0	± 9.6 %
		Y	4.91	67.18	16.63	*	130.0	
		Z	4.93	67.28	16.72		130.0	
10598- AAA	IEEE 802.11n (HT Mixed, 20MHz, MCS7, 90pc duty cycle)	Х	4.94	67.63	17.14	0.46	130.0	± 9.6 %
		Y	4.89	67.40	16.88		130.0	
		Z	4.91	67.48	16.96		130.0	
10599- AAA	IEEE 802.11n (HT Mixed, 40MHz, MCS0, 90pc duty cycle)	X	5.64	67.68	17.14	0.46	130.0	± 9.6 %
		Y	5.59	67.47	16.88		130.0	
		Z	5.61	67.54	16.96		130.0	
10600- AAA	IEEE 802.11n (HT Mixed, 40MHz, MCS1, 90pc duty cycle)	Х	5.87	68.41	17.49	0.46	130.0	± 9.6 %
		Y	5.79	68.09	17.17		130.0	
		Z	5.81	68.18	17.26		130.0	
10601- AAA	IEEE 802.11n (HT Mixed, 40MHz, MCS2, 90pc duty cycle)	X	5.71	67.98	17.28	0.46	130.0	± 9.6 %
		Y	5.65	67.72	17.00		130.0	
		Z	5.66	67.81	17.08	· · · · · ·	130.0	
10602- AAA	IEEE 802.11n (HT Mixed, 40MHz, MCS3, 90pc duty cycle)	Х	5.79	67.98	17.21	0.46	130.0	± 9.6 %
		Υ	5.73	67.73	16.93		130.0	
		Z	5.75	67.82	17.01		130.0	
10603- AAA	IEEE 802.11n (HT Mixed, 40MHz, MCS4, 90pc duty cycle)	X	5.87	68.25	17.46	0.46	130.0	± 9.6 %
		Y	5.81	68.01	17.19		130.0	
		Z	5.83	68.09	17.27		130.0	
10604- AAA	IEEE 802.11n (HT Mixed, 40MHz, MCS5, 90pc duty cycle)	X	5.65	67.64	17.14	0.46	130.0	± 9.6 %
		Y	5.60	67.42	16.89		130.0	·
<u></u>		Z	5.61	67.50	16.96		130.0	
10605- AAA	IEEE 802.11n (HT Mixed, 40MHz, MCS6, 90pc duty cycle)	Х	5.80	68.11	17.39	0.46	130.0	± 9.6 %
		Υ	5.73	67.85	17.10		130.0	
		Z	5.75	67.93	17.19		130.0	
10606- AAA	IEEE 802.11n (HT Mixed, 40MHz, MCS7, 90pc duty cycle)	X	5.53	67.43	16.92	0.46	130.0	± 9.6 %
		Y	5.48	67.20	16.64		130.0	

10607- AAA	IEEE 802.11ac WiFi (20MHz, MCS0, 90pc duty cycle)	X	4.80	66.40	16.54	0.46	130.0	± 9.6 %
		Υ	4.75	66.17	16.27		130.0	
		Z	4.76	66.26	16.35		130.0	
10608- AAA	IEEE 802.11ac WiFi (20MHz, MCS1, 90pc duty cycle)	Х	5.00	66.83	16.71	0.46	130.0	± 9.6 %
		Υ	4.94	66.59	16.44		130.0	
		Z	4.96	66.68	16.52		130.0	
10609- AAA	IEEE 802.11ac WiFi (20MHz, MCS2, 90pc duty cycle)	Х	4.89	66.71	16.57	0.46	130.0	± 9.6 %
		Y	4.83	66.45	16.28		130.0	
·····		Z	4.85	66.55	16.38		130.0	
10610- AAA	IEEE 802.11ac WiFi (20MHz, MCS3, 90pc duty cycle)	X	4.94	66.85	16.71	0.46	130.0	± 9.6 %
		Y	4.88	66.60	16.44		130.0	
		Z	4.90	66.69	16.53		130.0	
10611- AAA	IEEE 802.11ac WiFi (20MHz, MCS4, 90pc duty cycle)	X	4.86	66.68	16.58	0.46	130.0	± 9.6 %
		Y	4.80	66.42	16.30		130.0	
		Z	4.82	66.52	16.39	ļ	130.0	
10612- AAA	IEEE 802.11ac WiFi (20MHz, MCS5, 90pc duty cycle)	×	4.88	66.87	16.65	0.46	130.0	± 9.6 %
		Y	4.82	66.59	16.35		130.0	
		Z	4.84	66.69	16.44		130.0	
10613- AAA	IEEE 802.11ac WiFi (20MHz, MCS6, 90pc duty cycle)	X	4.89	66.78	16.55	0.46	130.0	± 9.6 %
		Y	4.82	66.49	16.24		130.0	
		Z	4.85	66.60	16.34		130.0	
10614- AAA	IEEE 802.11ac WiFi (20MHz, MCS7, 90pc duty cycle)	X	4.81	66.89	16.73	0.46	130.0	± 9.6 %
		Υ	4.75	66.64	16.45		130.0	
		Z	4.77	66.73	16.54		130.0	
10615- AAA	IEEE 802.11ac WiFi (20MHz, MCS8, 90pc duty cycle)	Х	4.87	66.56	16.40	0.46	130.0	± 9.6 %
		Y	4.81	66.27	16.09	[130.0	
		Z	4.83	66.38	16.19		130.0	
10616- AAA	IEEE 802.11ac WiFi (40MHz, MCS0, 90pc duty cycle)	X	5.46	66.92	16.73	0.46	130.0	± 9.6 %
•		Y	5.41	66.70	16.48		130.0	
		Z	5.43	66.79	16.56		130.0	
10617- AAA	IEEE 802.11ac WiFi (40MHz, MCS1, 90pc duty cycle)	Х	5.54	67.11	16.80	0.46	130.0	± 9.6 %
		Y	5.48	66.88	16.54		130.0	
		Z	5.50	66.96	16.62		130.0	
10618- AAA	IEEE 802.11ac WiFi (40MHz, MCS2, 90pc duty cycle)	X	5.42	67.11	16.81	0.46	130.0	± 9.6 %
		Y	5.36	66.88	16.56		130.0	
		Z	5.38	66.97	16.63		130.0	
10619- AAA	IEEE 802.11ac WiFi (40MHz, MCS3, 90pc duty cycle)	X	5.45	66.98	16.69	0.46	130.0	± 9.6 %
		Y	5.39	66.74	16.43		130.0	
		Z	5.41	66.83	16.51		130.0	
10620- AAA	IEEE 802.11ac WiFi (40MHz, MCS4, 90pc duty cycle)	X	5.55	67.03	16.77	0.46	130.0	± 9.6 %
		Y	5.49	66.78	16.50		130.0	[
		Z	5.51	66.88	16.58		130.0	
10621- AAA	IEEE 802.11ac WiFi (40MHz, MCS5, 90pc duty cycle)	Х	5.51	67.03	16.86	0.46	130.0	± 9.6 %
		Y	5.46	66.84	16.63		130.0	
		Z	5.48	66.91	16.70	L	130.0	
10622- AAA	IEEE 802.11ac WiFi (40MHz, MCS6, 90pc duty cycle)	X	5.54	67.25	16.97	0.46	130.0	± 9.6 %
	1	Υ	5.49	67.04	16.73		130.0	
		Z	5.50	67.11	16.80		130.0	

10623- AAA	IEEE 802.11ac WiFi (40MHz, MCS7, 90pc duty cycle)	X	5.41	66.79	16.63	0.46	130.0	± 9.6 %
		Y	5.36	66.56	16.37		130.0	
		Z	5.38	66.65	16.45	-	130.0	
10624- AAA	IEEE 802.11ac WiFi (40MHz, MCS8, 90pc duty cycle)	X	5.62	67.00	16.79	0.46	130.0	± 9.6 %
		Y	5.56	66.77	16.54		130.0	
		Z	5.58	66.86	16.62		130.0	
10625- AAA	IEEE 802.11ac WiFi (40MHz, MCS9, 90pc duty cycle)	Х	6.10	68.33	17.51	0.46	130.0	± 9.6 %
		Υ	6.00	67.98	17.19		130.0	-
		Z	6.02	68.08	17.28		130.0	
10626- AAA	IEEE 802.11ac WiFi (80MHz, MCS0, 90pc duty cycle)	Х	5.74	66.93	16.65	0.46	130.0	± 9.6 %
		Y	5.69	66.74	16.43		130.0	I
		Z	5.71	66.82	16.50		130.0	
10627- AAA	IEEE 802.11ac WiFi (80MHz, MCS1, 90pc duty cycle)	Х	6.03	67.63	16.96	0.46	130.0	± 9.6 %
		Υ	5.97	67.40	16.71		130.0	
		Z	5.98	67.48	16.79		130.0	
10628- AAA	IEEE 802.11ac WiFi (80MHz, MCS2, 90pc duty cycle)	Х	5.81	67.14	16.66	0.46	130.0	± 9.6 %
		Υ	5.75	66.90	16.41		130.0	
		Z	5.77	67.00	16.49		130.0	
10629- AAA	IEEE 802.11ac WiFi (80MHz, MCS3, 90pc duty cycle)	Х	5.89	67.21	16,69	0.46	130.0	± 9.6 %
		Y	5.84	67.00	16.45		130.0	
		Z	5.85	67.08	16.52		130.0	
10630- AAA	IEEE 802.11ac WiFi (80MHz, MCS4, 90pc duty cycle)	Х	6.58	69.47	17.83	0.46	130.0	± 9.6 %
		Y	6.44	68.97	17.43		130.0	"
		Z	6.47	69.10	17.53		130.0	
10631- AAA	IEEE 802.11ac WiFi (80MHz, MCS5, 90pc duty cycle)	Х	6.29	68.65	17.58	0.46	130.0	± 9.6 %
		Y	6.21	68.38	17.32		130.0	-
		Z	6.23	68.46	17.39		130.0	
10632- AAA	IEEE 802.11ac WiFi (80MHz, MCS6, 90pc duty cycle)	X	5.97	67.59	17.06	0.46	130.0	± 9.6 %
		Y	5.92	67.40	16.84		130.0	
		Z	5.93	67.46	16.90	-	130.0	
10633- _AAA	IEEE 802.11ac WiFi (80MHz, MCS7, 90pc duty cycle)	Х	5.86	67.25	16.74	0.46	130.0	± 9.6 %
		Υ	5.80	67.03	16.49		130.0	
		Z	5.82	67.11	16.57		130.0	
10634- AAA	IEEE 802.11ac WiFi (80MHz, MCS8, 90pc duty cycle)	X	5.83	67.23	16.78	0.46	130.0	± 9.6 %
		Y	5.78	67.04	16.55		130.0	
10555		Z	5.80	67.11	16.62		130.0	
10635- AAA	IEEE 802.11ac WiFi (80MHz, MCS9, 90pc duty cycle)	X	5.74	66.71	16.29	0.46	130.0	± 9.6 %
		Y	5.68	66.44	16.01		130.0	
40505	1	Z	5.70	66.56	16.11		130.0	
10636- AAA	IEEE 1602.11ac WiFi (160MHz, MCS0, 90pc duty cycle)	Х	6.17	67.34	16.76	0.46	130.0	± 9.6 %
		Y	6.11	67.15	16.53		130.0	
1000=	1555 4000 44 144	Z	6.13	67.22	16.60		130.0	
10637- AAA	IEEE 1602.11ac WiFi (160MHz, MCS1, 90pc duty cycle)	Х	6.35	67.79	16.97	0.46	130.0	± 9.6 %
		Y	6.29	67.57	16.73		130.0	
1000		Z	6.30	67.65	16.80		130.0	
10638- AAA	IEEE 1602.11ac WiFi (160MHz, MCS2, 90pc duty cycle)	Х	6.35	67.77	16.94	0.46	130.0	± 9.6 %
		Υ	6.29	67.54	16.69		130.0	
		Z	6.30	67.62	16.76		130.0	

10639- AAA	IEEE 1602.11ac WiFi (160MHz, MCS3, 90pc duty cycle)	X	6.32	67.69	16.93	0.46	130.0	± 9.6 %
		Y	6.26	67.48	16.70		130.0	
		Z	6.28	67.56	16.77		130.0	
10640- AAA	IEEE 1602.11ac WiFi (160MHz, MCS4, 90pc duty cycle)	Х	6.35	67.80	16.94	0.46	130.0	± 9.6 %
		Y	6.28	67.54	16.68		130.0	
		Z	6.30	67.64	16.76		130.0	
10641- AAA	IEEE 1602.11ac WiFi (160MHz, MCS5, 90pc duty cycle)	X	6.36	67.58	16.85	0.46	130.0	± 9.6 %
		Υ	6.30	67.37	16.61		130.0	
		Z	6.32	67.45	16.69		130.0	
10642- AAA	IEEE 1602.11ac WiFi (160MHz, MCS6, 90pc duty cycle)	Х	6.40	67.80	17.11	0.46	130.0	± 9.6 %
		Y	6.34	67.61	16.89		130.0	
		Z	6.36	67.68	16.96		130.0	
10643- AAA	IEEE 1602.11ac WiFi (160MHz, MCS7, 90pc duty cycle)	Х	6.25	67.58	16.92	0.46	130.0	± 9.6 %
		Υ	6.19	67.34	16.66		130.0	
		Z	6.21	67.43	16.74		130.0	
10644- AAA	IEEE 1602.11ac WiFi (160MHz, MCS8, 90pc duty cycle)	X	6.47	68.26	17.28	0.46	130.0	± 9.6 %
		Y	6.39	67.96	16.99		130.0	
		Z	6.42	68.06	17.08		130.0	
10645- AAA	IEEE 1602.11ac WiFi (160MHz, MCS9, 90pc duty cycle)	Х	7.06	69.52	17.87	0.46	130.0	± 9.6 %
		Υ	6.93	69.10	17.52		130.0	
		Z	6.96	69.22	17.62		130.0	
10646- AAC	LTE-TDD (SC-FDMA, 1 RB, 5 MHz, QPSK, UL Subframe=2,7)	X	100.00	148.85	48.77	9.30	60.0	± 9.6 %
		Y	80.54	141.06	46.17		60.0	
		Z	100.00	148.08	48.38		60.0	
10647- AAB	LTE-TDD (SC-FDMA, 1 RB, 20 MHz, QPSK, UL Subframe=2,7)	Х	100.00	150.12	49.32	9.30	60.0	± 9.6 %
		Υ	73.97	140.10	46.12		60.0	
		Z	100.00	149.31	48.92		60.0	
10648- AAA	CDMA2000 (1x Advanced)	X	0.92	66.97	13.32	0.00	150.0	± 9.6 %
		Υ	0.75	63.96	11.29		150.0	
		Z	0.80	64.80	11.93		150.0	1

^E Uncertainty is determined using the max. deviation from linear response applying rectangular distribution and is expressed for the square of the field value.

Calibration Laboratory of Schmid & Partner Engineering AG Zeughausstrasse 43, 8004 Zurich, Switzerland





S Schweizerischer Kalibrierdienst
C Service suisse d'étalonnage
Servizio svizzero di taratura
Swiss Calibration Service

Accredited by the Swiss Accreditation Service (SAS)

The Swiss Accreditation Service is one of the signatories to the EA

Multilateral Agreement for the recognition of calibration certificates

Accreditation No.: SCS 0108

Client

PC Test

Certificate No: ES3-3213_Feb17

CALIBRATION CERTIFICATE

Object

ES3DV3 - SN:3213

Calibration procedure(s)

QA CAL-01.v9, QA CAL-23.v5, QA CAL-25.v6
Calibration procedure for dosimetric E-field probes

3717

Calibration date:

February 10, 2017

This calibration certificate documents the traceability to national standards, which realize the physical units of measurements (SI). The measurements and the uncertainties with confidence probability are given on the following pages and are part of the certificate.

All calibrations have been conducted in the closed laboratory facility: environment temperature (22 ± 3)°C and humidity < 70%.

Calibration Equipment used (M&TE critical for calibration)

rimary Standards ID Cal Date (Certificate No.)		Cal Date (Certificate No.)	Scheduled Calibration
Power meter NRP	SN: 104778	06-Apr-16 (No. 217-02288/02289)	Apr-17
Power sensor NRP-Z91	SN: 103244	06-Apr-16 (No. 217-02288)	Apr-17
Power sensor NRP-Z91	SN: 103245	06-Apr-16 (No. 217-02289)	Apr-17
Reference 20 dB Attenuator	SN: S5277 (20x)	05-Apr-16 (No. 217-02293)	Apr-17
Reference Probe ES3DV2	SN: 3013	31-Dec-16 (No. ES3-3013_Dec16)	Dec-17
DAE4	SN: 660	7-Dec-16 (No. DAE4-660_Dec16)	Dec-17
Secondary Standards	ID	Check Date (in house)	Scheduled Check
Power meter E4419B	SN: GB41293874	06-Apr-16 (in house check Jun-16)	In house check: Jun-18
Power sensor E4412A	SN: MY41498087	06-Apr-16 (in house check Jun-16)	In house check: Jun-18
Power sensor E4412A	SN: 000110210	06-Apr-16 (in house check Jun-16)	In house check: Jun-18
RF generator HP 8648C	SN: US3642U01700	04-Aug-99 (in house check Jun-16)	In house check: Jun-18
Network Analyzer HP 8753E	SN: US37390585	18-Oct-01 (in house check Oct-16)	In house check: Oct-17

Calibrated by:

Claudio Leubler

Claudio Leubler

Approved by:

Kalja Pokovic

Technical Manager

Issued: February 13, 2017

This calibration certificate shall not be reproduced except in full without written approval of the laboratory.

Certificate No: ES3-3213_Feb17

Page 1 of 38

Calibration Laboratory of

Schmid & Partner
Engineering AG
Zeughausstrasse 43, 8004 Zurich, Switzerland





S Schweizerischer Kalibrierdienst
C Service suisse d'étalonnage
Servizio svizzero di taratura
Swiss Calibration Service

Accreditation No.: SCS 0108

Accredited by the Swiss Accreditation Service (SAS)

The Swiss Accreditation Service is one of the signatories to the EA Multilateral Agreement for the recognition of calibration certificates

Glossary:

TSL tissue simulating liquid

NORMx,y,z sensitivity in free space ConvF sensitivity in TSL / NORMx,y,z

DCP diode compression point

CF crest factor (1/duty_cycle) of the RF signal A, B, C, D modulation dependent linearization parameters

Polarization φ φ rotation around probe axis

Polarization 9 9 rotation around an axis that is in the plane normal to probe axis (at measurement center),

i.e., 9 = 0 is normal to probe axis

Connector Angle information used in DASY system to align probe sensor X to the robot coordinate system

Calibration is Performed According to the Following Standards:

 a) IEEE Std 1528-2013, "IEEE Recommended Practice for Determining the Peak Spatial-Averaged Specific Absorption Rate (SAR) in the Human Head from Wireless Communications Devices: Measurement Techniques", June 2013

b) IEC 62209-1, "Procedure to measure the Specific Absorption Rate (SAR) for hand-held devices used in close proximity to the ear (frequency range of 300 MHz to 3 GHz)", February 2005

c) IEC 62209-2, "Procedure to determine the Specific Absorption Rate (SAR) for wireless communication devices used in close proximity to the human body (frequency range of 30 MHz to 6 GHz)", March 2010

d) KDB 865664, "SAR Measurement Requirements for 100 MHz to 6 GHz"

Methods Applied and Interpretation of Parameters:

- NORMx,y,z: Assessed for E-field polarization θ = 0 (f ≤ 900 MHz in TEM-cell; f > 1800 MHz: R22 waveguide).
 NORMx,y,z are only intermediate values, i.e., the uncertainties of NORMx,y,z does not affect the E²-field uncertainty inside TSL (see below ConvF).
- NORM(f)x,y,z = NORMx,y,z * frequency_response (see Frequency Response Chart). This linearization is
 implemented in DASY4 software versions later than 4.2. The uncertainty of the frequency response is included
 in the stated uncertainty of ConvF.
- DCPx,y,z: DCP are numerical linearization parameters assessed based on the data of power sweep with CW signal (no uncertainty required). DCP does not depend on frequency nor media.
- PAR: PAR is the Peak to Average Ratio that is not calibrated but determined based on the signal characteristics
- Ax,y,z; Bx,y,z; Cx,y,z; Dx,y,z; VRx,y,z: A, B, C, D are numerical linearization parameters assessed based on the data of power sweep for specific modulation signal. The parameters do not depend on frequency nor media. VR is the maximum calibration range expressed in RMS voltage across the diode.
- ConvF and Boundary Effect Parameters: Assessed in flat phantom using E-field (or Temperature Transfer Standard for f ≤ 800 MHz) and inside waveguide using analytical field distributions based on power measurements for f > 800 MHz. The same setups are used for assessment of the parameters applied for boundary compensation (alpha, depth) of which typical uncertainty values are given. These parameters are used in DASY4 software to improve probe accuracy close to the boundary. The sensitivity in TSL corresponds to NORMx,y,z * ConvF whereby the uncertainty corresponds to that given for ConvF. A frequency dependent ConvF is used in DASY version 4.4 and higher which allows extending the validity from ± 50 MHz to ± 100 MHz.
- Spherical isotropy (3D deviation from isotropy): in a field of low gradients realized using a flat phantom exposed by a patch antenna.
- Sensor Offset: The sensor offset corresponds to the offset of virtual measurement center from the probe tip (on probe axis). No tolerance required.
- Connector Angle: The angle is assessed using the information gained by determining the NORMx (no uncertainty required).

Certificate No: ES3-3213_Feb17 Page 2 of 38

Probe ES3DV3

SN:3213

Manufactured: October 14, 2008

Calibrated:

February 10, 2017

Calibrated for DASY/EASY Systems

(Note: non-compatible with DASY2 system!)

DASY/EASY - Parameters of Probe: ES3DV3 - SN:3213

Basic Calibration Parameters

	Sensor X	Sensor Y	Sensor Z	Unc (k=2)
Norm (µV/(V/m) ²) ^A	1.44	1.32	1.29	± 10.1 %
DCP (mV) ^B	101.3	102.3	101.6	

Modulation Calibration Parameters

UID	Communication System Name		A dB	B dB√μV	С	D dB	VR m∨	Unc ^E (k=2)	
0	CW	X	0.0	0.0	1.0	0.00	228.2	±3.5 %	
		Y	0.0	0.0	1.0		230.0		
		Z	0.0	0.0	1.0		221.7		

Note: For details on UID parameters see Appendix.

Sensor Model Parameters

	C1 fF	C2 fF	α V⁻¹	T1 ms.V ⁻²	T2 ms.V ⁻¹	T3 ms	T4 V ⁻²	T5 V⁻¹	T6
Х	56.23	407.2	35.93	28.85	2.251	5.1	1.129	0.439	1.012
Y	55.47	400.7	35.87	28.65	2.277	5.1	1.321	0.386	1.013
Z	51.67	374.7	36	28.45	2.103	5.1	0.358	0.504	1.009

The reported uncertainty of measurement is stated as the standard uncertainty of measurement multiplied by the coverage factor k=2, which for a normal distribution corresponds to a coverage probability of approximately 95%.

^B Numerical linearization parameter: uncertainty not required.

^A The uncertainties of Norm X,Y,Z do not affect the E²-field uncertainty inside TSL (see Pages 5 and 6).

E Uncertainty is determined using the max. deviation from linear response applying rectangular distribution and is expressed for the square of the field value.

ES3DV3-SN:3213

Certificate No: ES3-3213_Feb17

DASY/EASY - Parameters of Probe: ES3DV3 - SN:3213

Calibration Parameter Determined in Head Tissue Simulating Media

f (MHz) ^C	Relative Permittivity ^F	Conductivity (S/m) ^F	ConvF X	ConvF Y	ConvF Z	Alpha ^G	Depth ^G (mm)	Unc (k=2)
750	41.9	0.89	6.85	6.85	6.85	0.80	1.18	± 12.0 %
835	41.5	0.90	6.49	6.49	6.49	0.49	1.52	± 12.0 %
1750	40.1	1.37	5.49	5.49	5.49	0.60	1.35	± 12.0 %
1900	40.0	1.40	5.29	5.29	5,29	0.68	1.27	± 12.0 %
2300	39.5	1.67	4.95	4.95	4.95	0.70	1.28	± 12.0 %
2450	39.2	1.80	4.70	4.70	4.70	0.80	1.24	± 12.0 %
2600	39.0	1.96	4.52	4.52	4.52	0.78	1.28	± 12.0 %

^c Frequency validity above 300 MHz of ± 100 MHz only applies for DASY v4.4 and higher (see Page 2), else it is restricted to ± 50 MHz. The uncertainty is the RSS of the ConvF uncertainty at calibration frequency and the uncertainty for the indicated frequency band. Frequency validity below 300 MHz is ± 10, 25, 40, 50 end 70 MHz for ConvF assessments at 30, 64, 128, 150 and 220 MHz respectively. Above 5 GHz frequency validity can be extended to ± 110 MHz.

At frequencies below 3 GHz the validity of these parameters (a set 1) and 100 MHz.

F At frequencies below 3 GHz, the validity of tissue parameters (ε and σ) can be relaxed to ± 10% if liquid compensation formula is applied to measured SAR values. At frequencies above 3 GHz, the validity of tissue parameters (ε and σ) is restricted to ± 5%. The uncertainty is the RSS of the ConvF uncertainty for indicated target tissue parameters.

G Alpha/Depth are determined during calibration. SPEAG warrants that the remaining deviation due to the boundary effect after compensation is

⁶ Alpha/Depth are determined during calibration. SPEAG warrants that the remaining deviation due to the boundary effect after compensation is always less than ± 1% for frequencies below 3 GHz and below ± 2% for frequencies between 3-6 GHz at any distance larger than half the probe tip diameter from the boundary.

DASY/EASY - Parameters of Probe: ES3DV3 - SN:3213

Calibration Parameter Determined in Body Tissue Simulating Media

			•		_			
f (MHz) ^C	Relative Permittivity ^F	Conductivity (S/m) F	ConvF X	ConvF Y	ConvF Z	Alpha ^G	Depth ^G (mm)	Unc (k=2)
750	55.5	0.96	6.38	6.38	6.38	0.60	1.31	± 12.0 %
835	55.2	0.97	6.28	6.28	6.28	0.80	1.20	± 12.0 %
1750	53.4	1.49	5.09	5.09	5.09	0.66	1.33	± 12.0 %
1900	53.3	1.52	4.94	4.94	4.94	0.40	1.85	± 12.0 %
2300	52.9	1.81	4.69	4.69	4.69	0.80	1.24	± 12.0 %
2450	52.7	1.95	4.53	4.53	4.53	0.72	1.28	± 12.0 %
2600	52.5	2.16	4.32	4.32	4.32	0.80	1.20	± 12.0 %

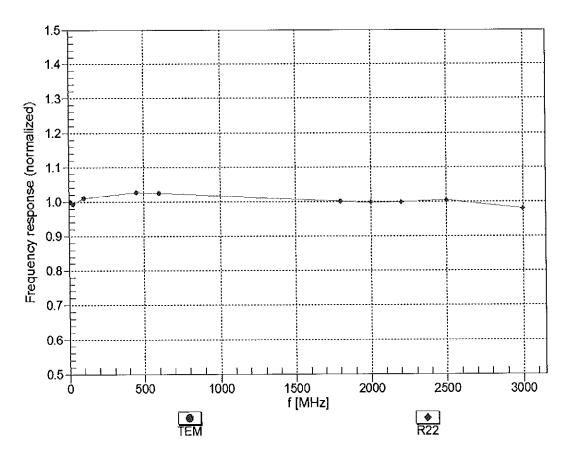
 $^{^{\}rm C}$ Frequency validity above 300 MHz of \pm 100 MHz only applies for DASY v4.4 and higher (see Page 2), else it is restricted to \pm 50 MHz. The uncertainty is the RSS of the ConvF uncertainty at calibration frequency and the uncertainty for the indicated frequency band. Frequency validity below 300 MHz is \pm 10, 25, 40, 50 and 70 MHz for ConvF assessments at 30, 64, 128, 150 and 220 MHz respectively. Above 5 GHz frequency validity can be extended to \pm 110 MHz.

F At frequencies below 3 GHz, the validity of tissue parameters (ε and σ) can be relaxed to ± 10% if liquid compensation formula is applied to measured SAR values. At frequencies above 3 GHz, the validity of tissue parameters (ε and σ) is restricted to ± 5%. The uncertainty is the RSS of the ConvF uncertainty for indicated target tissue parameters.

^G Alpha/Depth are determined during calibration. SPEAG warrants that the remaining deviation due to the boundary effect after compensation is always less than ± 1% for frequencies below 3 GHz and below ± 2% for frequencies between 3-6 GHz at any distance larger than half the probe tip diameter from the boundary.

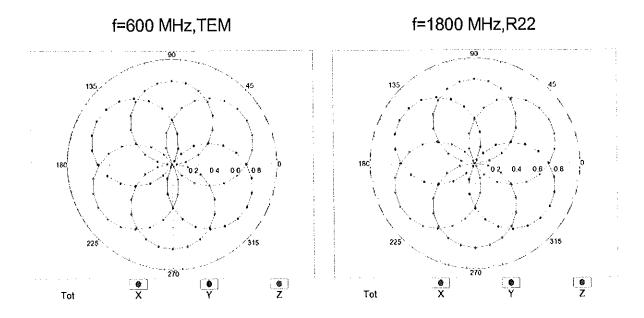
February 10, 2017

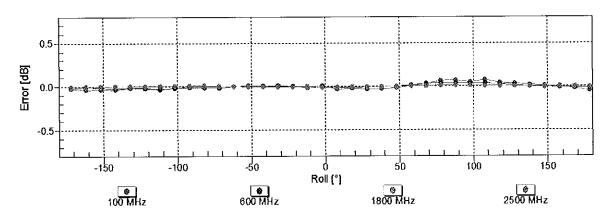
Frequency Response of E-Field (TEM-Cell:ifi110 EXX, Waveguide: R22)



Uncertainty of Frequency Response of E-field: ± 6.3% (k=2)

Receiving Pattern (ϕ), $\vartheta = 0^{\circ}$



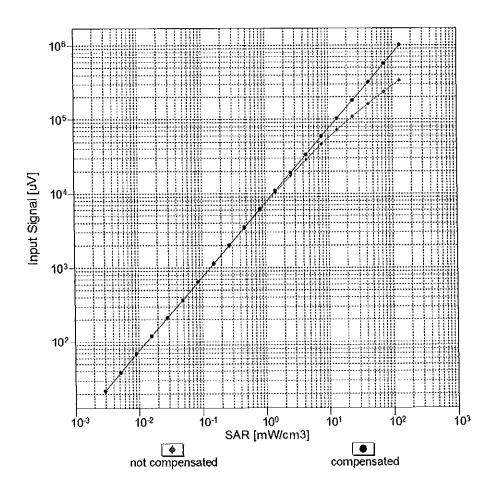


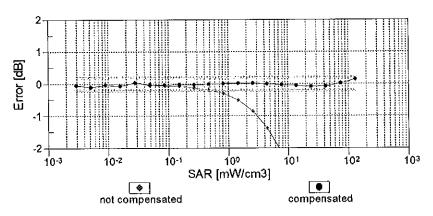
Uncertainty of Axial Isotropy Assessment: ± 0.5% (k=2)

Certificate No: ES3-3213_Feb17

Dynamic Range f(SAR_{head})

(TEM cell , f_{eval}= 1900 MHz)

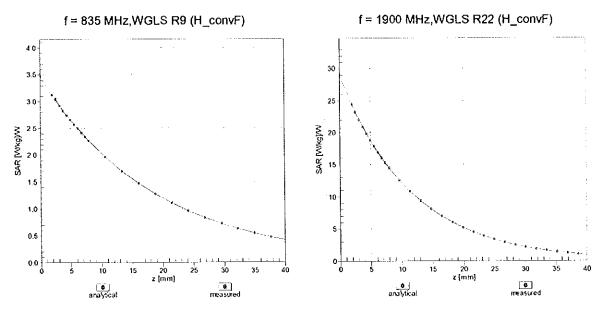




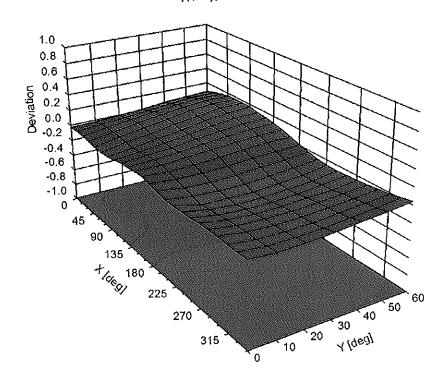
Uncertainty of Linearity Assessment: ± 0.6% (k=2)


February 10, 2017

Conversion Factor Assessment



Deviation from Isotropy in Liquid Error (ϕ, ϑ) , f = 900 MHz





ES3DV3-SN:3213

DASY/EASY - Parameters of Probe: ES3DV3 - SN:3213

Other Probe Parameters

Sensor Arrangement	Triangular
Connector Angle (°)	98.2
Mechanical Surface Detection Mode	enabled
Optical Surface Detection Mode	disabled
Probe Overall Length	337 mm
Probe Body Diameter	10 mm
Tip Length	10 mm
Tip Diameter	4 mm
Probe Tip to Sensor X Calibration Point	2 mm
Probe Tip to Sensor Y Calibration Point	2 mm
Probe Tip to Sensor Z Calibration Point	2 mm
Recommended Measurement Distance from Surface	3 mm

ES3DV3-- SN:3213

Appendix: Modulation Calibration Parameters

UID	Communication System Name		A dB	B dB√μV	С	D dB	VR mV	Max Unc ^E (k=2)
0	CW	Х	0.00	0.00	1.00	0.00	228.2	± 3.5 %
		Υ	0.00	0.00	1.00		230.0	
		Ζ	0.00	0.00	1.00		221.7	
10010- CAA	SAR Validation (Square, 100ms, 10ms)	Х	11.07	84.26	20.62	10.00	25.0	± 9.6 %
		Y	10.49	83.36	20.27		25.0	
10011	LINETO EDO AMODAMA	Z	11.03	84.22	20.43		25.0	
10011- CAB	UMTS-FDD (WCDMA)	X	1.04	66.65	14.82	0.00	150.0	± 9.6 %
		Υ	1.16	69.13	16.33		150.0	
10010		Z	1.01	66.30	14.54		150.0	
10012- CAB	IEEE 802.11b WiFi 2.4 GHz (DSSS, 1 Mbps)	Х	1.30	64.60	15.49	0.41	150.0	± 9.6 %
		Υ	1.33	65.49	16.22		150.0	
40040		Z	1.28	64.47	15.36		150.0	
10013- CAB	IEEE 802.11g WiFi 2.4 GHz (DSSS- OFDM, 6 Mbps)	Х	5.14	67.15	17.39	1.46	150.0	± 9.6 %
		Y	5.14	67.35	17.57		150.0	
10021-	GSM-FDD (TDMA, GMSK)	Z	5.09 62.94	67.17 114.81	17.37 31.61	9.39	150.0 50.0	± 9.6 %
DAC								
		Y	41.95	107.82	29.66		50.0	
40000	ODDO FDD /TDIM ONOV THO	Z	94.76	121.25	33.03		50.0	- 0 0 0/
10023- DAC	GPRS-FDD (TDMA, GMSK, TN 0)	Х	46.50	109.76	30.33	9.57	50.0	± 9.6 %
		_	33.70	104.15	28.69		50.0	
10024- DAC	GPRS-FDD (TDMA, GMSK, TN 0-1)	Z	62.69 100.00	114.46 119.19	31.37 30.75	6.56	50.0 60.0	± 9.6 %
DAC		Υ	100.00	118.97	30.64		60.0	
		Z	100.00	118.83	30.48		60.0	
10025- DAC	EDGE-FDD (TDMA, 8PSK, TN 0)	X	18.95	107.68	41.29	12.57	50.0	± 9.6 %
<i>D710</i>		Υ	31.91	124.81	47.58		50.0	
		Z	17.05	104.98	40.36		50.0	
10026- DAC	EDGE-FDD (TDMA, 8PSK, TN 0-1)	Х	20.29	105.23	36.57	9.56	60.0	± 9.6 %
		Υ	28.92	114.92	39.99		60.0	
		Z	20.11	105.49	36.71		60.0	
10027- DAC	GPRS-FDD (TDMA, GMSK, TN 0-1-2)	X	100.00	118.17	29.38	4.80	80.0	± 9.6 %
		Υ	100.00	118.12	29.34		80.0	
		Z	100.00	117.81	29.12		80.0	
10028- DAC	GPRS-FDD (TDMA, GMSK, TN 0-1-2-3)	Х	100.00	118.40	28.68	3.55	100.0	± 9.6 %
		Υ	100.00	118.60	28.76		100.0	
		Z	100.00	118.00	28.41		100.0	
10029- DAC	EDGE-FDD (TDMA, 8PSK, TN 0-1-2)	Х	12.78	94.46	31.72	7.80	80.0	± 9.6 %
·		Υ	16.27	100.85	34.22		80.0	.
10030-	IEEE 802.15.1 Bluetooth (GFSK, DH1)	Z X	12.37 100.00	94.11 117.61	31.64 29.45	5.30	80.0 70.0	± 9.6 %
CAA		١.,	400.00	147.50	00.40	<u> </u>	700	
		Y	100.00	117.52	29.40		70.0	1
10031-	IEEE 802.15.1 Bluetooth (GFSK, DH3)	X	100.00 100.00	117.17 119.11	29.14 27.47	1.88	70.0	± 9.6 %
CAA		Y	100.00	120.30	27.96	-	100.0	1
	1	ìΙ	100.00	120.00	1 61.00	1	100.0	. l

10032- CAA	IEEE 802.15.1 Bluetooth (GFSK, DH5)	X	100.00	123.13	28.10	1.17	100.0	± 9.6 %
		Y	100.00	125.86	29.19	 	100.0	
		Z	100.00	121.81	27.46	<u> </u>	100.0	-
10033- CAA	IEEE 802.15.1 Bluetooth (PI/4-DQPSK, DH1)	X	19.81	99.27	27.58	5.30	70.0	± 9.6 %
		Υ	23.75	102.32	28.48		70.0	
		Z	20.10	99.19	27.31		70.0	
10034- CAA	IEEE 802.15.1 Bluetooth (PI/4-DQPSK, DH3)	X	6.18	84.61	21.36	1.88	100.0	± 9.6 %
		Y	8.74	90.01	23.19		100.0	
40005		Z	6.07	84.02	20.83	"	100.0	
10035- CAA	IEEE 802.15.1 Bluetooth (PI/4-DQPSK, DH5)	X	3.50	78.04	18.75	1.17	100.0	± 9.6 %
		Y	4.77	82.88	20.59		100.0	
10036-	JEEC 000 45 4 DL 1 4 40 DDOX DLA	Z	3.40	77.42	18.19		100.0	
CAA	IEEE 802.15.1 Bluetooth (8-DPSK, DH1)	X	25.06	103.36	28.83	5.30	70.0	± 9.6 %
		Y	30.48	106.66	29.76		70.0	
40007	IEEE 000 45 4 PL	Z	25.78	103.46	28.61		70.0	
10037- CAA	IEEE 802.15.1 Bluetooth (8-DPSK, DH3)	X	5.91	84.02	21.13	1.88	100.0	± 9.6 %
		Y	8.37	89.43	22.97		100.0	
40000	LEEE COO AS A DIVINION OF THE COURSE	Z	5.74	83.28	20.55		100.0	
10038- CAA	IEEE 802.15.1 Bluetooth (8-DPSK, DH5)	Х	3.58	78.59	19.05	1.17	100.0	± 9.6 %
		Υ	4.93	83.62	20.94		100.0	
40000		Z	3.47	77.94	18.48		100.0	
10039- CAB	CDMA2000 (1xRTT, RC1)	Х	1.75	70.49	15.41	0.00	150.0	± 9.6 %
		Y	2.11	73.63	16.88		150.0	
10010		Z	1.63	69.80	14.78		150.0	
10042- CAB	IS-54 / IS-136 FDD (TDMA/FDM, PI/4- DQPSK, Halfrate)	Х	100.00	117.99	30.44	7.78	50.0	± 9.6 %
		Υ	100.00	117.70	30.30		50.0	·
		Z	100.00	117.57	30.13		50.0	
10044- CAA	IS-91/EIA/TIA-553 FDD (FDMA, FM)	Х	0.01	92.86	0.28	0.00	150.0	± 9.6 %
		Υ	0.00	128.30	10.22		150.0	
10010		Z	0.01	91.94	0.27	-	150.0	
10048- CAA	DECT (TDD, TDMA/FDM, GFSK, Full Slot, 24)	Х	16.43	91.36	26.72	13.80	25.0	± 9.6 %
		Υ	14.26	88.55	25.69		25.0	
10010		Z	18.21	93.36	27.20		25.0	
10049- CAA	DECT (TDD, TDMA/FDM, GFSK, Double Slot, 12)	Х	21.81	96.95	27.09	10.79	40.0	± 9.6 %
		Y	18.36	93.74	25.99		40.0	
40050	LINETO TOP (TO TOP)	Z	24.94	99.20	27.59		40.0	
10056- CAA	UMTS-TDD (TD-SCDMA, 1.28 Mcps)	X	16.12	92.43	26.40	9.03	50.0	± 9.6 %
		Υ	16.40	92.69	26.46		50.0	
100E0	EDOE EDD /FOLL ODG!	Z	16.84	93.23	26.48		50.0	
10058- DAC	EDGE-FDD (TDMA, 8PSK, TN 0-1-2-3)	X	9.13	87.64	28.49	6.55	100.0	± 9.6 %
		Y	10.85	92.11	30.40		100.0	
10059-	IEEE 802.11b WiFi 2.4 GHz (DSSS, 2	_ Z X	8.80 1.45	87.14 66.53	28.33 16.46	0.61	100.0 110.0	± 9.6 %
CAB	Mbps)							2 0.0 /0
		Y	1.51	67.75	17.33		110.0	
10060-	IEEE 802 11h W/Ei 2 4 CU = (D200 F F	Z	1.43	66.36	16.31		110.0	
CAB	IEEE 802.11b WiFi 2.4 GHz (DSSS, 5.5 Mbps)	Х	71.32	126.43	32.69	1.30	110.0	± 9.6 %
		Y	100.00	133.00	34.47		110.0	
		Z	56.46	122.77	31.74		110.0	

10061- CAB	IEEE 802.11b WiFi 2.4 GHz (DSSS, 11 Mbps)	X	7.70	91.83	25.70	2.04	110.0	± 9.6 %
		Υ	12.85	101.15	28.77		110.0	
		Z	7.42	91.30	25.47		110.0	
10062- CAB	IEEE 802.11a/h WiFi 5 GHz (OFDM, 6 Mbps)	X	4.86	66.91	16.67	0.49	100.0	±9.6 %
		Y	4.87	67.10	16.85		100.0	1111 21 11111
		Z	4.81	66.91	16.64		100.0	
10063- CAB	IEEE 802.11a/h WiFi 5 GHz (OFDM, 9 Mbps)	Х	4.90	67.06	16.81	0.72	100.0	± 9.6 %
		Υ	4.91	67.26	16.99		100.0	
		Z	4.85	67.06	16.78		100.0	
10064- CAB	IEEE 802.11a/h WiFi 5 GHz (OFDM, 12 Mbps)	Х	5.22	67.40	17.08	0.86	100.0	± 9.6 %
		Υ	5.23	67.59	17.25		100.0	
		Z	5.16	67.38	17.04		100.0	
10065- CAB	IEEE 802.11a/h WiFi 5 GHz (OFDM, 18 Mbps)	X	5.12	67.42	17.25	1.21	100.0	± 9.6 %
		Y	5.13	67.61	17.43		100.0	
		Z	5.06	67.40	17.21		100.0	
10066- CAB	IEEE 802.11a/h WiFi 5 GHz (OFDM, 24 Mbps)	X	5.18	67.55	17.48	1.46	100.0	± 9.6 %
		Υ	5.19	67.76	17.66		100.0	
		Z	5.11	67.52	17.44		100.0	
10067- CAB	IEEE 802.11a/h WiFi 5 GHz (OFDM, 36 Mbps)	X	5.50	67.74	17.95	2.04	100.0	± 9.6 %
		Y	5.51	67.96	18.15		100.0	
		Z	5.44	67.76	17.93		100.0	
10068- CAB	IEEE 802.11a/h WiFi 5 GHz (OFDM, 48 Mbps)	X	5.63	68.06	18.32	2.55	100.0	± 9.6 %
		Y	5.64	68.30	18.53		100.0	
		Z	5.56	68.03	18.28		100.0	
10069- CAB	IEEE 802.11a/h WiFi 5 GHz (OFDM, 54 Mbps)	Х	5.71	68.03	18.50	2.67	100.0	± 9.6 %
		İΥ	5.72	68.29	18.74		100.0	
		Z	5.64	68.03	18.48		100.0	
10071- CAB	IEEE 802.11g WiFi 2.4 GHz (DSSS/OFDM, 9 Mbps)	Х	5.28	67.38	17.78	1.99	100.0	± 9.6 %
		Y	5.29	67.59	17.97		100.0	
		Z	5.23	67.40	17.76		100.0	
10072- CAB	IEEE 802.11g WiFi 2.4 GHz (DSSS/OFDM, 12 Mbps)	Х	5.33	67.91	18.09	2.30	100.0	± 9.6 %
		Y	5.34	68.14	18.30		100.0	
		Z	5.28	67.91	18.07		100.0	
10073- CAB	IEEE 802.11g WiFi 2.4 GHz (DSSS/OFDM, 18 Mbps)	X	5.46	68.24	18.51	2.83	100.0	± 9.6 %
		Υ	5.48	68.51	18.74		100.0	
		Z	5.40	68.25	18.50		100.0	
10074- CAB	IEEE 802.11g WiFi 2.4 GHz (DSSS/OFDM, 24 Mbps)	Х	5.49	68.30	18.76	3.30	100.0	± 9.6 %
		Y	5.51	68.58	19.00		100.0	
		Z	5.44	68.31	18.74		100.0	
10075- CAB	IEEE 802.11g WiFi 2.4 GHz (DSSS/OFDM, 36 Mbps)	X	5.63	68.74	19.25	3.82	90.0	± 9.6 %
		Y	5.66	69.06	19.51		90.0	
		Z	5.57	68.71	19.21		90.0	
10076- CAB	IEEE 802.11g WiFi 2.4 GHz (DSSS/OFDM, 48 Mbps)	Х	5.64	68.56	19.38	4.15	90.0	± 9.6 %
		Y	5.68	68.89	19.66		90.0	
		Z	5.60	68.57	19.36	1	90.0	
10077- CAB	IEEE 802.11g WiFi 2.4 GHz (DSSS/OFDM, 54 Mbps)	X	5.68	68.64	19.49	4.30	90.0	± 9.6 %
	, (= ~~~, ~, ~, m, ~ m, ~,		ļ		+	1		
- Ο/ (D		Y	5.71	68.99	19.77		90.0	Į.

10081- CAB	CDMA2000 (1xRTT, RC3)	X	0.88	65.55	12.70	0.00	150.0	± 9.6 %
		Y	1.01	67.94	14.05	 	150.0	
		Z	0.82	64.98	12.07	 	150.0	
10082- CAB	IS-54 / IS-136 FDD (TDMA/FDM, PI/4- DQPSK, Fullrate)	Х	2.05	63.91	8.77	4.77	80.0	± 9.6 %
		Y	2.06	64.02	8.81		80.0	
10000		Z	1.95	63.58	8.48		80.0	-
10090- DAC	GPRS-FDD (TDMA, GMSK, TN 0-4)	X	100.00	119.26	30.80	6.56	60.0	± 9.6 %
		Y	100.00	119.04	30.70		60.0	
10097-	UMTS-FDD (HSDPA)	Z	100.00	118.90	30.53		60.0	
CAB	OWIS-FDD (HSDPA)	X	1.83	67.01	15.38	0.00	150.0	± 9.6 %
		Y	1.91	68.15	16.11		150.0	
10098-	UMTS-FDD (HSUPA, Subtest 2)	Z	1.80	66.92	15.21		150.0	<u> </u>
CAB	OM13-1 DD (1130PA, Sublest 2)		1.79	66.97	15.34	0.00	150.0	± 9.6 %
		Y Z	1.88	68.14	16.10		150.0	
10099-	EDGE-FDD (TDMA, 8PSK, TN 0-4)	X	1.76 20.23	66.87	15.18		150.0	
DAC		Y		105.10	36.53	9.56	60.0	± 9.6 %
		Y Z	28.70	114.68	39.91		60.0	
10100-	LTE-FDD (SC-FDMA, 100% RB, 20	$\frac{1}{X}$	20.06 3.16	105.38	36.67	0.00	60.0	
CAC	MHz, QPSK)	^ Y		69.99	16.45	0.00	150.0	± 9.6 %
			3.31	71.03	17.06		150.0	
10101-	LTE-FDD (SC-FDMA, 100% RB, 20	Z	3.09	69.73	16.33		150.0	
CAC	MHz, 16-QAM)		3.32	67.51	15.87	0.00	150.0	± 9.6 %
- ·		Y	3.38	68.00	16.23		150.0	
10102-	LTE-FDD (SC-FDMA, 100% RB, 20	Z	3.27	67.36	15.78		150.0	
CAC	MHz, 64-QAM)	X	3.43	67.46	15.96	0.00	150.0	± 9.6 %
		Y	3.47	67.89	16.28		150.0	
10103-	LTE-TDD (SC-FDMA, 100% RB, 20	Z	3.37	67.33	15.88	<u> </u>	150.0	
CAC	MHz, QPSK)	Х	8.65	78.54	21.48	3.98	65.0	± 9.6 %
		Y	8.85	79.12	21.77		65.0	
10104-	LTE-TDD (SC-FDMA, 100% RB, 20	Z	8.48	78.45	21.46		65.0	
CAC	MHz, 16-QAM)	Х	8.46	76.91	21.67	3.98	65.0	± 9.6 %
 .		Y	8.66	77.60	22.06	·	65.0	
10105-	LTE-TDD (SC-FDMA, 100% RB, 20	Z	8.34	76.89	21.66		65.0	
CAC	MHz, 64-QAM)	X	7.58	74.70	20.99	3.98	65.0	± 9.6 %
 -		Y	7.79	75.45	21.40		65.0	
10108-	LTE-FDD (SC-FDMA, 100% RB, 10	Z	7.31	74.25	20.79		65.0	
CAD	MHz, QPSK)	X	2.79	69.24	16.28	0.00	150.0	± 9.6 %
		Y	2.91	70.28	16.91	·	150.0	
10109-	LTE-FDD (SC-FDMA, 100% RB, 10	Z	2.71	69.00	16.16		150.0	
CAD	MHz, 16-QAM)	X	2.98	67.28	15.76	0.00	150.0	± 9.6 %
		Y	3.03	67.83	16.15		150.0	
10110-	LTE-FDD (SC-FDMA, 100% RB, 5 MHz,	Z	2.92	67.15	15.65		150.0	
CAD	QPSK) QPSK)	X	2.28	68.31	15.91	0.00	150.0	± 9.6 %
		Y	2.39	69.47	16.63		150.0	
10111-	LITE-EDD (SC EDMA 4000/ PD 514)	Z	2.21	68.09	15.75		150.0	
CAD	LTE-FDD (SC-FDMA, 100% RB, 5 MHz, 16-QAM)	Х	2.66	67.75	15.94	0.00	150.0	± 9.6 %
		Y	2.72	68.40	16.37		150.0	
	<u></u>	Z	2.60	67.66	15.80		150.0	

10112- CAD	LTE-FDD (SC-FDMA, 100% RB, 10 MHz, 64-QAM)	Х	3.11	67.26	15.82	0.00	150.0	± 9.6 %
UND	mile, ottochini	Υ	3.15	67.75	16.17		150.0	
		Z	3.05	67.15	15.72		150.0	
10113- CAD	LTE-FDD (SC-FDMA, 100% RB, 5 MHz, 64-QAM)	X	2.82	67.88	16.07	0.00	150.0	± 9.6 %
UAD	04-QAIVI)	Y	2.87	68.46	16.46		150.0	
							150.0	
40444	1555 000 44 - (UT O6-14 40 5	Z	2.76	67.81	15.94	0.00		1001
10114- CAB	IEEE 802.11n (HT Greenfield, 13.5 Mbps, BPSK)	Х	5.24	67.28	16.46	0.00	150.0	± 9.6 %
		Υ	5.25	67.46	16.63		150.0	
		Z	5.20	67.29	16.46		150.0	
10115- CAB	IEEE 802.11n (HT Greenfield, 81 Mbps, 16-QAM)	X	5.61	67.64	16.65	0.00	150.0	± 9.6 %
		Y	5.61	67.79	16.81		150.0	
		Z	5.52	67.52	16.58		150.0	
10116- CAB	IEEE 802.11n (HT Greenfield, 135 Mbps, 64-QAM)	Х	5.36	67.55	16.52	0.00	150.0	± 9.6 %
		Υ	5.37	67.74	16.69		150.0	
		Z	5.32	67.53	16.51		150.0	
10117- CAB	IEEE 802.11n (HT Mixed, 13.5 Mbps, BPSK)	X	5.22	67.23	16.45	0.00	150.0	± 9.6 %
OND	DI ON	Υ	5.23	67.39	16.61		150.0	
		Z	5.17	67.16	16.41		150.0	
10118-	IEEE 802.11n (HT Mixed, 81 Mbps, 16-	X	5.69	67.85	16.77	0.00	150.0	± 9.6 %
CAB	QAM)		E 70	60.00	16.93		150.0	
		Y	5.70	68.02			150.0	
	LEEE COO 44 (UZAL) LAGELU CA	Z	5.63	67.79	16.73	0.00		1000
10119- CAB	IEEE 802.11n (HT Mixed, 135 Mbps, 64-QAM)	X	5.34	67.49	16.51	0.00	150.0	± 9.6 %
		Υ	5.35	67.67	16.67		150.0	
		Z	5.29	67.47	16.49		150.0	
10140- CAC	LTE-FDD (SC-FDMA, 100% RB, 15 MHz, 16-QAM)	X	3.47	67.47	15.89	0.00	150.0	± 9.6 %
		Y	3.51	67.91	16.21		150.0	
		Z	3.41	67.34	15.80		150.0	
10141- CAC	LTE-FDD (SC-FDMA, 100% RB, 15 MHz, 64-QAM)	X	3.59	67.54	16.05	0.00	150.0	± 9.6 %
0,10		Y	3.63	67.94	16.35		150.0	
		Z	3.53	67.43	15.97		150.0	
10142- CAD	LTE-FDD (SC-FDMA, 100% RB, 3 MHz, QPSK)	X	2.05	68.16	15.60	0.00	150.0	± 9.6 %
J, 10	<u> </u>	Y	2.17	69.48	16.39	 	150.0	1
		Ż	1.97	67.92	15.36		150.0	
10143- CAD	LTE-FDD (SC-FDMA, 100% RB, 3 MHz, 16-QAM)	X	2.51	68.28	15.68	0.00	150.0	± 9.6 %
טאט	10 S0 MH)	Y	2.59	69.11	16.17		150.0	1
		Ż	2.43	68.15	15.43		150.0	
10144-	LTE-FDD (SC-FDMA, 100% RB, 3 MHz, 64-QAM)	X	2.35	66.54	14.37	0.00	150.0	± 9.6 %
CAD	טיד-ערוויון	Y	2,42	67.28	14.84	 	150.0	1
		Z	2.27	66.32	14.07		150.0	
10145	LTE-FDD (SC-FDMA, 100% RB, 1.4	X	1.37	65.72	12.66	0.00	150.0	± 9.6 %
10145- CAD	MHz, QPSK)	Ì				0.00	150.0	- 5.5 /0
		Y	1.46	66.99	13.37		150.0	
10146-	LTE-FDD (SC-FDMA, 100% RB, 1.4	Z	1.25 3.11	64.89 71.69	11.82 15.06	0.00	150.0	± 9.6 %
CAD	MHz, 16-QAM)	1		7	40.40	1	450.0	
		Y	3.87	74.93	16.48	ļ	150.0	 -
		Z	2.20	67.57	12.72	1000	150.0	1000
10147- CAD	LTE-FDD (SC-FDMA, 100% RB, 1.4 MHz, 64-QAM)	X	3.99	75.14	16.65	0.00	150.0	± 9.6 %
		Y	5.26	79.21	18.27		150.0	ļ
		Z	2.59	69.69	13.85		150.0	

10149- CAC	LTE-FDD (SC-FDMA, 50% RB, 20 MHz, 16-QAM)	X	2.99	67.34	15.80	0.00	150.0	± 9.6 %
		Y	3.04	67.88	16.19	\vdash	150.0	+
		Z	2.93	67.20	15.70		150.0	
10150- CAC	LTE-FDD (SC-FDMA, 50% RB, 20 MHz, 64-QAM)	Х	3.11	67.30	15.85	0.00	150.0	± 9.6 %
		Υ	3.16	67.79	16.21	\vdash	150.0	
		Z	3.05	67.19	15.76	 	150.0	
10151- CAC	LTE-TDD (SC-FDMA, 50% RB, 20 MHz, QPSK)	X	9.14	80.78	22.44	3.98	65.0	± 9.6 %
		Y	9.49	81.66	22.85	 	65.0	
		Z	9.14	81.08	22.55	ļ — · —	65.0	
10152- CAC	LTE-TDD (SC-FDMA, 50% RB, 20 MHz, 16-QAM)	Х	8.08	77.12	21.52	3.98	65.0	± 9.6 %
· · · · · · · · · · · · · · · · · · ·		Υ	8.33	77.95	21.96		65.0	
40450		Z	7.95	77.09	21.46		65.0	
10153- CAC	LTE-TDD (SC-FDMA, 50% RB, 20 MHz, 64-QAM)	Х	8.46	77.89	22.17	3.98	65.0	± 9.6 %
	·	Υ	8.68	78.63	22.56		65.0	
		Z	8.36	77.94	22.15	 	65.0	
10154- CAD	LTE-FDD (SC-FDMA, 50% RB, 10 MHz, QPSK)	Х	2.33	68.67	16.15	0.00	150.0	± 9.6 %
·		Υ	2.44	69.83	16.86		150.0	
		Z	2.25	68.43	15.98		150.0	
10155- CAD	LTE-FDD (SC-FDMA, 50% RB, 10 MHz, 16-QAM)	X	2.66	67.76	15.95	0.00	150.0	± 9.6 %
		Y	2.72	68.41	16.38	-	150.0	
		Z	2.60	67.68	15.82		150.0	
10156- CAD	LTE-FDD (SC-FDMA, 50% RB, 5 MHz, QPSK)	X	1.90	68.21	15.44	0.00	150.0	± 9.6 %
		Y	2.03	69.70	16.30		150.0	
		Z	1.81	67.89	15.12		150.0	
10157- CAD	LTE-FDD (SC-FDMA, 50% RB, 5 MHz, 16-QAM)	Х	2.18	67.00	14.41	0.00	150.0	± 9.6 %
		Ÿ	2.26	67.93	14.96	·	150.0	
		Z	2.09	66.73	14.04		150.0	
10158- CAD	LTE-FDD (SC-FDMA, 50% RB, 10 MHz, 64-QAM)	Х	2.82	67.92	16.11	0.00	150.0	± 9.6 %
<u>_</u>		Υ	2.87	68.51	16.50		150.0	
		Z	2.76	67.86	15.98		150.0	
10159- CAD	LTE-FDD (SC-FDMA, 50% RB, 5 MHz, 64-QAM)	Х	2.28	67.39	14.67	0.00	150.0	± 9.6 %
		Y	2.36	68.28	15.19	· · · · · · · · · · · · · · · · · · ·	150.0	
		Z	2.18	67.11	14.29		150.0	
10160- CAC	LTE-FDD (SC-FDMA, 50% RB, 15 MHz, QPSK)	Х	2.82	68.45	16.16	0.00	150.0	± 9.6 %
		Υ	2.91	69.30	16.70		150.0	
1015:		Ζ	2.76	68.35	16.07		150.0	
10161- CAC	LTE-FDD (SC-FDMA, 50% RB, 15 MHz, 16-QAM)	X	3.01	67.20	15.78	0.00	150.0	± 9.6 %
		Υ	3.05	67.71	16.14		150.0	
10105		Z	2.95	67.10	15.68		150.0	
10162- CAC	LTE-FDD (SC-FDMA, 50% RB, 15 MHz, 64-QAM)	Х	3.11	67.31	15.88	0.00	150.0	± 9.6 %
		Y	3.16	67.80	16.23		150.0	
40400		Ζ	3.06	67.24	15.78		150.0	
10166- CAD	LTE-FDD (SC-FDMA, 50% RB, 1.4 MHz, QPSK)	Х	3.96	70.63	19.76	3.01	150.0	± 9.6 %
		Υ	4.08	71.58	20.41		150.0	
4040**	LTE FDD (66	Z	3.69	69.63	19.19		150.0	
10167- CAD	LTE-FDD (SC-FDMA, 50% RB, 1.4 MHz, 16-QAM)	Х	5.16	74.36	20.54	3.01	150.0	± 9.6 %
		Υ	5.47	75.92	21.41		150.0	
		Z	4.54	72.52	19.67			

10168- CAD	LTE-FDD (SC-FDMA, 50% RB, 1.4 MHz, 64-QAM)	Х	5.71	76.55	21.79	3.01	150.0	± 9.6 %
		Υ	6.04	78.08	22.60		150.0	
		Z	4.98	74.53	20.87		150.0	
10169- CAC	LTE-FDD (SC-FDMA, 1 RB, 20 MHz, QPSK)	Х	3.56	71.66	20.23	3.01	150.0	± 9.6 %
		Y	3.72	73,10	21.16		150.0	
		Z	3.12	69.36	19.09		150.0	
10170- CAC	LTE-FDD (SC-FDMA, 1 RB, 20 MHz, 16-QAM)	X	5.50	79.49	23.11	3.01	150.0	± 9.6 %
	1	Υ	6.14	82.25	24.43		150.0	l
		Z	4.23	74.96	21.26		150.0	
10171-	LTE-FDD (SC-FDMA, 1 RB, 20 MHz,	X	4.39	74.63	20.21	3.01	150.0	± 9.6 %
AAC	64-QAM)	Y	4.87	77.16	21.52		150.0	
		ż	3.55	71.26	18.74		150.0	
10172- CAC	LTE-TDD (SC-FDMA, 1 RB, 20 MHz, QPSK)	X	36.90	115.61	35.71	6.02	65.0	± 9.6 %
ONO	QI OIV	Υ	89.16	134.58	40.97		65.0	
		Z	21.04	105.02	32.65		65.0	
10173-	LTE-TDD (SC-FDMA, 1 RB, 20 MHz,	$\frac{2}{x}$	54.93	117.26	34.23	6.02	65.0	± 9.6 %
CAC	16-QAM)	Y	100.00	128.92	37.35	0.02	65.0	2 5.0 70
		· • • • • • • • • • • • • • • • • • • •					65.0	-
10171	LTE TOD (OO FDIA 4 DD OO MILE	Z	30.85	107.44	31.57	0.00		1000
10174- CAC	LTE-TDD (SC-FDMA, 1 RB, 20 MHz, 64-QAM)	Х	39.60	109.76	31.68	6.02	65.0	± 9.6 %
		Y	70.95	120.74	34.73		65.0	
		Z	23.48	101.22	29.25		65.0	
10175- CAD	LTE-FDD (SC-FDMA, 1 RB, 10 MHz, QPSK)	X	3.51	71.32	19.98	3.01	150.0	± 9.6 %
		Υ	3.68	72.77	20.92		150.0	
		Z	3.08	69.09	18.87		150.0	
10176- CAD	LTE-FDD (SC-FDMA, 1 RB, 10 MHz, 16-QAM)	Х	5.51	79.52	23.12	3.01	150.0	± 9.6 %
		Y	6.15	82.28	24.44		150.0	1
*****		Z	4.23	74.98	21.27		150.0	
10177- CAF	LTE-FDD (SC-FDMA, 1 RB, 5 MHz, QPSK)	X	3.54	71.49	20.08	3.01	150.0	± 9.6 %
		Y	3.71	72.93	21.01		150.0	
		Z	3.11	69.22	18.95		150.0	
10178- CAD	LTE-FDD (SC-FDMA, 1 RB, 5 MHz, 16-QAM)	Х	5.43	79.21	22.98	3.01	150.0	± 9.6 %
		Y	6.06	81.97	24.30	1	150.0	
		T Z	4.19	74.78	21.16	1	150.0	
10179- CAD	LTE-FDD (SC-FDMA, 1 RB, 10 MHz, 64-QAM)	X	4.90	76.90	21.51	3.01	150.0	± 9.6 %
J, ,		Y	5.47	79.59	22.84		150.0	
		Ż	3.86	73.02	19.88		150.0	
10180- CAD	LTE-FDD (SC-FDMA, 1 RB, 5 MHz, 64-QAM)	X	4.38	74.54	20.15	3.01	150.0	± 9.6 %
	~	Y	4.86	77.07	21.46		150.0	
		T Z	3.54	71.20	18.69		150.0	
10181- CAC	LTE-FDD (SC-FDMA, 1 RB, 15 MHz, QPSK)	X	3.54	71.47	20.07	3.01	150.0	± 9.6 %
U/ (U		Y	3.70	72.91	21.00		150.0	
		Z	3.10	69.21	18.95		150.0	
10182- CAC	LTE-FDD (SC-FDMA, 1 RB, 15 MHz, 16-QAM)	X	5.42	79.19	22.97	3.01	150.0	± 9.6 %
J/ 10	10 30 Mil)	İΥ	6.05	81.94	24.29		150.0	
		† ż	4.19	74.76	21.15		150.0	
10100	LTE-FDD (SC-FDMA, 1 RB, 15 MHz,	X	4.37	74.51	20.14	3.01	150.0	± 9.6 %
10183-			1	1	1	1		1
10183- AAB	64-QAM)	Y	4.85	77.04	21.45		150.0	

10184- CAD	LTE-FDD (SC-FDMA, 1 RB, 3 MHz, QPSK)	X	3.55	71.52	20.09	3.01	150.0	± 9.6 %
<u> </u>		Y	3.72	72.96	21.02	+-	150.0	
		Z	3.11	69.25	18.97	+-	150.0	
10185- CAD	LTE-FDD (SC-FDMA, 1 RB, 3 MHz, 16-QAM)	Х	5.45	79.27	23.00	3.01	150.0	± 9.6 %
		Y	6.09	82.03	24.33		150.0	
10100		Z	4.20	74.82	21.19		150.0	<u> </u>
10186- AAD	LTE-FDD (SC-FDMA, 1 RB, 3 MHz, 64-QAM)	Х	4.39	74.59	20.17	3.01	150.0	± 9.6 %
·		Υ	4.88	77.13	21.49		150.0	
10187-	LTE EDD (OO EDINA 4 DD 4 4 4 11)	Z	3.55	71.24	18.71		150.0	
CAD	LTE-FDD (SC-FDMA, 1 RB, 1.4 MHz, QPSK)	X	3.56	71.57	20.15	3.01	150.0	± 9.6 %
		Y	3.73	73.01	21.08		150.0	
10188-	LTE COD (CC CDMA 4 DD 4 4 LUI	Z	3.12	69.30	19.03		150.0	
CAD	LTE-FDD (SC-FDMA, 1 RB, 1.4 MHz, 16-QAM)	X	5.67	80.08	23.42	3.01	150.0	± 9.6 %
		Υ	6.33	82.86	24.73		150.0	
10189-	LTE CDD (00 EDVA (==)	Z	4.33	75.42	21.53		150.0	
AAD	LTE-FDD (SC-FDMA, 1 RB, 1.4 MHz, 64-QAM)	X	4.51	75.09	20.47	3.01	150.0	± 9.6 %
	 	Y	5.01	77.67	21.79		150.0	
10193-	IEEE 000 44 . (UT C	Z	3.62	71.63	18.97		150.0	
CAB	IEEE 802.11n (HT Greenfield, 6.5 Mbps, BPSK)	X	4.64	66.65	16.17	0.00	150.0	± 9.6 %
		Υ	4.65	66.84	16.35		150.0	
40404	ISSE OF ALL THE	Z	4.59	66.64	16.13		150.0	
10194- CAB	IEEE 802.11n (HT Greenfield, 39 Mbps, 16-QAM)	Х	4.82	67.00	16.30	0.00	150.0	± 9.6 %
		Y .	4.83	67.19	16.48		150.0	
		Z	4.76	66.96	16.26		150.0	
10195- CAB	IEEE 802.11n (HT Greenfield, 65 Mbps, 64-QAM)	Х	4.87	67.02	16.31	0.00	150.0	± 9.6 %
		Υ	4.87	67.22	16.49		150.0	
		Z	4.81	67.00	16.28		150.0	
10196- CAB	IEEE 802.11n (HT Mixed, 6.5 Mbps, BPSK)	Х	4.65	66.74	16.20	0.00	150.0	± 9.6 %
		Υ	4.66	66.93	16.38		150.0	
40100		Z	4.59	66.71	16.15		150.0	
10197- CAB	IEEE 802.11n (HT Mixed, 39 Mbps, 16-QAM)	X	4.84	67.02	16.31	0.00	150.0	± 9.6 %
		Y	4.85	67.22	16.49		150.0	
40400	IEEE OOO 44 CITY	Ζ	4.78	66.99	16.27		150.0	
10198- CAB	IEEE 802.11n (HT Mixed, 65 Mbps, 64-QAM)	_X	4.87	67.04	16.32	0.00	150.0	± 9.6 %
		Υ	4.88	67.24	16.50		150.0	
40040	1555 000 44 4450 5	_Z_	4.81	67.01	16.29		150.0	
10219- CAB	IEEE 802.11n (HT Mixed, 7.2 Mbps, BPSK)	X	4.60	66.74	16.16	0.00	150.0	± 9.6 %
		Υ	4.61	66.94	16.34	 _	150.0	
40000	IEEE OOO AA WARRANGE	Z	4.54	66.71	16.11		150.0	
10220- CAB	IEEE 802.11n (HT Mixed, 43.3 Mbps, 16-QAM)	Х	4.84	67.00	16.31	0.00	150.0	± 9.6 %
		Y	4.84	67.20	16.48		150.0	
40004	International Control	Z	4.77	66.96	16.26	- · · · · · · · · · · · · · · · · · · ·	150.0	
10221- CAB	IEEE 802.11n (HT Mixed, 72.2 Mbps, 64-QAM)	Х	4.88	66.97	16.31	0.00	150.0	± 9.6 %
		Υ	4.89	67.16	16.49		150.0	··
10000		Z	4.82	66.95	16.28		150.0	
10222- CAB	IEEE 802.11n (HT Mixed, 15 Mbps, BPSK)	Х	5.20	67.24	16.45	0.00	150.0	± 9.6 %
						- 1	F	
	<u></u>	Y	5.21	67.41	16.61		150.0	

ES3DV3-SN:3213

10223- CAB	IEEE 802.11n (HT Mixed, 90 Mbps, 16-QAM)	Х	5.54	67.51	16.61	0.00	150.0	± 9.6 %
		Y	5.54	67.65	16.76		150.0	
		Z	5.46	67.41	16.55		150.0	
10224- CAB	IEEE 802.11n (HT Mixed, 150 Mbps, 64-QAM)	X	5.24	67.33	16.42	0.00	150.0	± 9.6 %
		Υ	5.25	67.50	16.58		150.0	
		Z	5.19	67.27	16.38		150.0	
10225- CAB	UMTS-FDD (HSPA+)	Х	2.89	66.01	15.34	0.00	150.0	± 9.6 %
		Υ	2.91	66.41	15.64		150.0	
		Ζ	2.83	65.96	15.20		150.0	
10226- CAA	LTE-TDD (SC-FDMA, 1 RB, 1.4 MHz, 16-QAM)	X	60.00	119.05	34.79	6.02	65.0	± 9.6 %
		Υ	100.00	129.10	37.47		65.0	
		Z	33.08	108.86	32.05		65.0	
10227- CAA	LTE-TDD (SC-FDMA, 1 RB, 1.4 MHz, 64-QAM)	Х	44.36	111.89	32.33	6.02	65.0	± 9.6 %
		Υ	77.77	122.52	35.25		65.0	
		Z	27.85	104.26	30.19		65.0	
10228- CAA	LTE-TDD (SC-FDMA, 1 RB, 1.4 MHz, QPSK)	X	40.71	118.07	36.50	6.02	65.0	± 9.6 %
		Υ	92.59	135.95	41.44		65.0	
		Z	26.22	109.78	34.13		65.0	
10229- CAB	LTE-TDD (SC-FDMA, 1 RB, 3 MHz, 16-QAM)	Х	54.96	117.26	34.24	6.02	65.0	± 9.6 %
		Y	100.00	128.91	37.35		65.0	
		Z	30.93	107.47	31.58		65.0	
10230- CAB	LTE-TDD (SC-FDMA, 1 RB, 3 MHz, 64-QAM)	Х	41.37	110.53	31.89	6.02	65.0	± 9.6 %
		Y	71.92	120.98	34.79		65.0	
		Z	26.25	103.12	29.80		65.0	
10231- CAB	LTE-TDD (SC-FDMA, 1 RB, 3 MHz, QPSK)	X	37.97	116.54	36.00	6.02	65.0	± 9.6 %
		Υ	84.76	133.97	40.88		65.0	
		Z	24.71	108.49	33.69		65.0	
10232- CAC	LTE-TDD (SC-FDMA, 1 RB, 5 MHz, 16-QAM)	X	54.99	117.28	34.24	6.02	65.0	± 9.6 %
	,	Y	100.00	128.92	37.35		65.0	
		Z	30.92	107.48	31.58		65.0	
10233- CAC	LTE-TDD (SC-FDMA, 1 RB, 5 MHz, 64-QAM)	Х	41.40	110.55	31.90	6.02	65.0	± 9.6 %
		Y	72.14	121.04	34.81		65.0	
		Z	26.24	103.13	29.80		65.0	
10234- CAC	LTE-TDD (SC-FDMA, 1 RB, 5 MHz, QPSK)	X	35.49	114.97	35.47	6.02	65.0	± 9.6 %
		Υ	77.34	131.82	40.23		65.0	
		Z	23.39	107.20	33.21		65.0	
10235- CAC	LTE-TDD (SC-FDMA, 1 RB, 10 MHz, 16-QAM)	Х	55.28	117.39	34.27	6.02	65.0	± 9.6 %
		Y	100.00	128.93	37.36		65.0	
		Z	31.03	107.56	31.61		65.0	
10236- CAC	LTE-TDD (SC-FDMA, 1 RB, 10 MHz, 64-QAM)	X	41.91	110.74	31.95	6.02	65.0	± 9.6 %
		Y	73.33	121.30	34.87		65.0	
		Z	26.52	103.28	29.84		65.0	
10237- CAC	LTE-TDD (SC-FDMA, 1 RB, 10 MHz, QPSK)	X	38.41	116.80	36.08	6.02	65.0	± 9.6 %
		Y	86.80	134.49	41.01	ļ	65.0	1
		Z	24.91	108.68	33.74		65.0	
10238- CAC	LTE-TDD (SC-FDMA, 1 RB, 15 MHz, 16-QAM)	X	55.05	117.31	34.25	6.02	65.0	± 9.6 %
		Y	100.00	128.93	37.35		65.0	
		Z	30.91	107.49	31.58		65.0	

10239- CAC	LTE-TDD (SC-FDMA, 1 RB, 15 MHz, 64-QAM)	X	41.42	110.58	31.91	6.02	65.0	± 9.6 %
		Y	72.33	121.11	34.83	† —	65.0	-
		Z	26.22	103.13	29.80		65.0	
10240- CAC	LTE-TDD (SC-FDMA, 1 RB, 15 MHz, QPSK)	Х	38.25	116.72	36.05	6.02	65.0	± 9.6 %
		Υ	86.28	134.37	40.98	†	65.0	
		Z	24.82	108.62	33.73		65.0	
10241- CAA	LTE-TDD (SC-FDMA, 50% RB, 1.4 MHz, 16-QAM)	X	12.92	88.42	28.30	6.98	65.0	± 9.6 %
		Y	14.47	91.50	29.64	 	65.0	
		Z	11.71	86.68	27.54	 	65.0	
10242- CAA	LTE-TDD (SC-FDMA, 50% RB, 1.4 MHz, 64-QAM)	Х	12.30	87.28	27.78	6.98	65.0	± 9.6 %
		Υ	13.91	90.55	29.21		65.0	1 -
		Z	10.78	84.84	26.74		65.0	
10243- CAA	LTE-TDD (SC-FDMA, 50% RB, 1.4 MHz, QPSK)	X	9.57	83.58	27.27	6.98	65.0	± 9.6 %
		Υ	10.70	86.76	28.80		65.0	
400::		Z	8.63	81.57	26.33	ļ	65.0	
10244- CAB	LTE-TDD (SC-FDMA, 50% RB, 3 MHz, 16-QAM)	Х	9.97	81.73	21.53	3.98	65.0	± 9.6 %
		Υ	10.43	82.64	21.91		65.0	1
40045		Z	8.76	79.58	20.36		65.0	†··
10245- CAB	LTE-TDD (SC-FDMA, 50% RB, 3 MHz, 64-QAM)	Х	9.75	81.12	21.26	3.98	65.0	± 9.6 %
		Y	10.17	81.97	21.61		65.0	<u> </u>
10010		Z	8.56	78.97	20.07		65.0	
10246- CAB	LTE-TDD (SC-FDMA, 50% RB, 3 MHz, QPSK)	Х	9.14	83.08	21.95	3.98	65.0	± 9.6 %
		Υ	9.72	84.22	22.38		65.0	
		Z	8.89	82.67	21.56		65.0	ļ
10247- CAC	LTE-TDD (SC-FDMA, 50% RB, 5 MHz, 16-QAM)	X	7.53	77.68	20.47	3.98	65.0	± 9.6 %
		Υ	7.73	78.28	20.74		65.0	
		Z	7.33	77.37	20.13		65.0	
10248- CAC	LTE-TDD (SC-FDMA, 50% RB, 5 MHz, 64-QAM)	Х	7.50	77.17	20.25	3.98	65.0	± 9.6 %
		Υ	7.71	77.80	20.54		65.0	
		Z	7.27	76.81	19.89		65.0	
10249- CAC	LTE-TDD (SC-FDMA, 50% RB, 5 MHz, QPSK)	Х	10.17	85.08	23.35	3.98	65.0	± 9.6 %
		Υ	10.94	86.52	23.90		65.0	
·		Z	10.18	85.27	23.26		65.0	
10250- CAC	LTE-TDD (SC-FDMA, 50% RB, 10 MHz, 16-QAM)	X	8.40	79.60	22.53	3.98	65.0	± 9.6 %
		Υ	8.67	80.38	22.90		65.0	
40054		Z	8.32	79.67	22.46		65.0	
10251- CAC	LTE-TDD (SC-FDMA, 50% RB, 10 MHz, 64-QAM)	Х	7.96	77.51	21.40	3.98	65.0	± 9.6 %
		Υ	8.23	78.35	21.83		65.0	
40050	LITE TO GO	Z	7.84	77.49	21.29		65.0	
10252- CAC	LTE-TDD (SC-FDMA, 50% RB, 10 MHz, QPSK)	Х	9.91	84.03	23.67	3.98	65.0	± 9.6 %
		Y	10.54	85.36	24.22		65.0	
40050		Z	9.99	84.47	23.78		65.0	
10253- CAC	LTE-TDD (SC-FDMA, 50% RB, 15 MHz, 16-QAM)	Х	7.87	76.54	21.30	3.98	65.0	± 9.6 %
		Υ	8.11	77.33	21.72		65.0	
40054		Z	7.77	76.53	21.24		65.0	
10254- CAC	LTE-TDD (SC-FDMA, 50% RB, 15 MHz, 64-QAM)	X	8.25	77.30	21.90	3.98	65.0	± 9.6 %
		Y	8.47	78.02	22.29		65.0	

10255-	LTE-TDD (SC-FDMA, 50% RB, 15 MHz,	Х	8.82	80.37	22.51	3.98	65.0	± 9.6 %
CAC	QPSK)	Y	9.18	81.32	22.95		65.0	
		Z	8.82	80.67	22.60		65.0	
10256- CAA	LTE-TDD (SC-FDMA, 100% RB, 1.4 MHz, 16-QAM)	X	8.67	79.06	19.69	3.98	65.0	± 9.6 %
		Y	9.00	79.76	19.98		65.0	
		Z	7.35	76.40	18.22		65.0	
10257- CAA	LTE-TDD (SC-FDMA, 100% RB, 1.4 MHz, 64-QAM)	Х	8.39	78.18	19.27	3.98	65.0	± 9.6 %
		Y	8.67	78.82	19.53		65.0	
		Z	7.11	75.57	17.80		65.0	
10258- CAA	LTE-TDD (SC-FDMA, 100% RB, 1.4 MHz, QPSK)	Х	7.67	79.80	20.11	3.98	65.0	±9.6%
		Y	7.97	80.50	20.36		65.0	
40050		Z	7.13	78.64	19.35	0.00	65.0	
10259- CAB	LTE-TDD (SC-FDMA, 100% RB, 3 MHz, 16-QAM)	X	7.87	78.36	21.19	3.98	65.0	± 9.6 %
		Y	8.11	79.04	21.50		65.0	
40000	LITE TOD (OO EDIM 4000) DO ON!!	Z	7.72	78.21	20.96	0.00	65.0	1000
10260- CAB	LTE-TDD (SC-FDMA, 100% RB, 3 MHz, 64-QAM)	X	7.88	78.07	21.09	3.98	65.0	± 9.6 %
		Y	8.10	78.72	21.39		65.0	
10001	1 TE TEE (00 FEMA (000) FE 0 144	Z	7.71	77.89	20.85	2.00	65.0	
10261- CAB	LTE-TDD (SC-FDMA, 100% RB, 3 MHz, QPSK)	X	9.63	83.94	23.25	3.98	65.0	± 9.6 %
		Y	10.30	85.33	23.81		65.0	
10000		Z	9.64	84.17	23.22		65.0	
10262- CAC	LTE-TDD (SC-FDMA, 100% RB, 5 MHz, 16-QAM)	X	8.39	79.56	22.49	3.98	65.0	± 9.6 %
		Y	8.66	80.34	22.86		65.0	
10263-	LTE-TDD (SC-FDMA, 100% RB, 5 MHz,	X	8.31 7.95	79.62 77.50	22.42 21.40	3.98	65.0 65.0	± 9.6 %
CAC	64-QAM)	 		1	04.00		05.0	
		Y	8.22	78.34	21.82		65.0	ļ
	1 1 (0.0 1 1 1 1 1 1 1 1 1	Z	7.83	77.47	21.29	0.00	65.0	10000
10264- CAC	LTE-TDD (SC-FDMA, 100% RB, 5 MHz, QPSK)	X	9.83	83.88	23.59	3.98	65.0	± 9.6 %
		Y	10.46	85.22	24.15		65.0	
		Z	9.91	84.30	23.70	0.00	65.0	
10265- CAC	LTE-TDD (SC-FDMA, 100% RB, 10 MHz, 16-QAM)	X	8.08	77.12	21.52	3.98	65.0	± 9.6 %
		Y	8.33	77.96	21.96	ļ <u> </u>	65.0	
		Z	7.95	77.09	21.47	0.00	65.0	1.0.0.0
10266- CAC	LTE-TDD (SC-FDMA, 100% RB, 10 MHz, 64-QAM)	X	8.45	77.88	22.16	3.98	65.0	± 9.6 %
		Y	8.68	78.62	22.55	 	65.0	
10267-	LTE-TDD (SC-FDMA, 100% RB, 10	X	8.36 9.12	77.93 80.75	22.14	3.98	65.0 65.0	± 9.6 %
CAC	MHz, QPSK)	Y	9.47	81.62	22.84	 	65.0	
		Z	9.47	81.04	22.54		65.0	1 -
10268-	LTE-TDD (SC-FDMA, 100% RB, 15	X	8.54	76.63	21.68	3.98	65.0	± 9.6 %
CAC	MHz, 16-QAM)	^ Y	8.73	77.26	22.04	- 0.00	65.0	
		Z	8.44	76.63	21.67	 	65.0	
10269- CAC	LTE-TDD (SC-FDMA, 100% RB, 15 MHz, 64-QAM)	X	8.47	76.21	21.58	3.98	65.0	± 9.6 %
UAU	HH IL, UT-WAITH)	Y	8.64	76.83	21.94	<u> </u>	65.0	
		Z	8.37	76.22	21.56		65.0	
10270-	LTE-TDD (SC-FDMA, 100% RB, 15	X	8.62	78.00	21.50	3.98	65.0	± 9.6 %
CAC	MHz, QPSK)	1,,	0.04	70.50	04.00	<u> </u>	65.0	
		Y	8.81	78.56	21.80	 	65.0	1
		Z	8.57	78.16	21.57	1	65.0	

10274- CAB	UMTS-FDD (HSUPA, Subtest 5, 3GPP Rel8.10)	X	2.63	66.22	15.16	0.00	150.0	± 9.6 %
		Υ	2.68	66.76	15.56		150.0	<u> </u>
10075		Z	2.60	66.20	15.05		150.0	-
10275- CAB	UMTS-FDD (HSUPA, Subtest 5, 3GPP Rel8.4)	Х	1.63	67.34	15.24	0.00	150.0	± 9.6 %
		Υ	1.75	68.91	16.21		150.0	
40075		Z	1.59	67.10	15.04		150.0	
10277- CAA	PHS (QPSK)	Х	5.23	69.17	13.58	9.03	50.0	± 9.6 %
<u> </u>		Υ	5.23	69.14	13.54		50.0	
40070		Z	4.94	68.42	12.95		50.0	
10278- CAA	PHS (QPSK, BW 884MHz, Rolloff 0.5)	X	9.44	80.92	21.03	9.03	50.0	± 9.6 %
·		Y	9.27	80.52	20.82		50.0	1
10070		Z	8.80	79.60	20.21		50.0	
10279- CAA	PHS (QPSK, BW 884MHz, Rolloff 0.38)	Х	9.60	81.11	21.12	9.03	50.0	± 9.6 %
		Υ	9.45	80.75	20.93		50.0	
10290-	ODMAGGG PO4 SSEE THE	Z	8.93	79.76	20.30		50.0	
10290- AAB	CDMA2000, RC1, SO55, Full Rate	X	1.49	68.14	14.07	0.00	150.0	± 9.6 %
		Υ	<u>1.71</u>	70.53	15.29		150.0	
40004	ODILLOSO DOS S	Z	1.38	67.47	13.43		150.0	
10291- AAB	CDMA2000, RC3, SO55, Full Rate	Х	0.87	65.35	12.59	0.00	150.0	± 9.6 %
		Υ	0.98	67.67	13.90		150.0	· · · · · · · · · · · · · · · · · · ·
10000		Z	0.81	64.81	11.96		150.0	i ———
10292- AAB	CDMA2000, RC3, SO32, Full Rate	Х	1.01	68.28	14.43	0.00	150.0	± 9.6 %
		Y	1.28	72.37	16.47		150.0	-
		Ζ	0.94	67.61	13.77		150.0	
10293- AAB	CDMA2000, RC3, SO3, Full Rate	X	1.31	72.09	16.62	0.00	150.0	± 9.6 %
		Y	1.86	78.07	19.28		150.0	
		Z	1.24	71.48	16.00	t —	150.0	<u> </u>
10295- AAB	CDMA2000, RC1, SO3, 1/8th Rate 25 fr.	Х	11.68	86.43	25.21	9.03	50.0	± 9.6 %
		Y	12.34	87.51	25.61		50.0	
		Z	12.30	87.31	25.27	·	50.0	
10297- AAB	LTE-FDD (SC-FDMA, 50% RB, 20 MHz, QPSK)	X	2.80	69.32	16.34	0.00	150.0	±9.6 %
		Y	2.92	70.37	16.97		150.0	
		Z	2.72	69.08	16.22		150.0	· .
10298- AAC	LTE-FDD (SC-FDMA, 50% RB, 3 MHz, QPSK)	Х	1.65	67.43	14.29	0.00	150.0	± 9.6 %
		Y	1.78	69.00	15.16		150.0	
		Z	1.54	66.87	13.72		150.0	
10299- AAC	LTE-FDD (SC-FDMA, 50% RB, 3 MHz, 16-QAM)	Х	3.71	73.80	16.79	0.00	150.0	± 9.6 %
		Υ	4.50	76.98	18.19		150.0	
400		Z	2.80	70.24	14.88		150.0	
10300- AAC	LTE-FDD (SC-FDMA, 50% RB, 3 MHz, 64-QAM)	X	2.66	68.22	13.61	0.00	150.0	± 9.6 %
		Υ	2.97	70.07	14.57		150.0	
40004		Z	2.16	65.95	12.13		150.0	
10301- AAA	IEEE 802.16e WIMAX (29:18, 5ms, 10MHz, QPSK, PUSC)	X	5.56	67.67	18.53	4.17	80.0	± 9.6 %
-		Υ	5.78	68.72	19.18	·	80.0	
1000-		Z	5.51	67.68	18.44		80.0	
10302- AAA	IEEE 802.16e WIMAX (29:18, 5ms,	X	6.08	68.43	19.36	4.96	80.0	± 9.6 %
AAA	10MHz, QPSK, PUSC, 3 CTRL symbols)					Î		
	10MHz, QPSK, PUSC, 3 CTRL symbols)	Y Z	6.31	69.64	20.14		80.0	

10303- AAA	IEEE 802.16e WIMAX (31:15, 5ms, 10MHz, 64QAM, PUSC)	X	5.91	68.44	19.38	4.96	80.0	± 9.6 %
		Y	6.17	69.77	20.23		80.0	
		Z	5.83	68.37	19.25		80.0	
10304- AAA	IEEE 802.16e WiMAX (29:18, 5ms, 10MHz, 64QAM, PUSC)	X	5.57	67.76	18.57	4.17	80.0	± 9.6 %
		Y	5.77	68.85	19.27		80.0	
		Z	5.49	67.73	18.47		80.0	
10305- AAA	IEEE 802.16e WiMAX (31:15, 10ms, 10MHz, 64QAM, PUSC, 15 symbols)	Х	7.72	78.82	24.99	6.02	50.0	± 9.6 %
		Υ	9.80	85.05	27.90		50.0	
		Z	7.68	78.78	24.73		50.0	
10306- AAA	IEEE 802.16e WIMAX (29:18, 10ms, 10MHz, 64QAM, PUSC, 18 symbols)	Х	6.19	70.81	21.17	6.02	50.0	± 9.6 %
		Y	6.78	73.45	22,69		50.0	
10007	LEEE 000 40 10"NAV (00 40 40	Z	6.09	70.68	20.96	0.00	50.0	1008
10307- AAA	IEEE 802.16e WiMAX (29:18, 10ms, 10MHz, QPSK, PUSC, 18 symbols)	Х	6.23	71.39	21.28	6.02	50.0	± 9.6 %
		Y	6.93	74.34	22.91		50.0	
10000	VEEE 000 40 MINAN (00 10 10	Z	6.66	74.17	22.78	0.00	50.0	. 0.0 04
10308- AAA	IEEE 802.16e WiMAX (29:18, 10ms, 10MHz, 16QAM, PUSC)	X	6.84	74.87	23.29	6.02	50.0	± 9.6 %
		Y	7.04	74.94	23.20		50.0	
10000		Z	6.77	74.83	23.10	2.55	50.0	. 0 0 01
10309- AAA	IEEE 802.16e WiMAX (29:18, 10ms, 10MHz, 16QAM, AMC 2x3, 18 symbols)	X	6.29	71.13	21.36	6.02	50.0	± 9.6 %
		Y	6.92	73.87	22.92		50.0	
40040	1555 000 40 1481414 400 40 40	Z	6.18	70.98	21.13	0.00	50.0	. 0 0 0/
10310- AAA	IEEE 802.16e WIMAX (29:18, 10ms, 10MHz, QPSK, AMC 2x3, 18 symbols)	X	6.19	71.01	21.18	6.02	50.0	± 9.6 %
		Y	6.82	73.78	22.75		50.0	
		Z	6.55	73.55	22.58		50.0	
10311- AAB	LTE-FDD (SC-FDMA, 100% RB, 15 MHz, QPSK)	Х	3.15	68.64	16.01	0.00	150.0	± 9.6 %
		Y	3.28	69.57	16.56		150.0	
		Z	3.07	68.40	15.89		150.0	
10313- AAA	iDEN 1:3	Х	7.93	80.00	19.43	6.99	70.0	± 9.6 %
		Υ	8.50	81.06	19.83		70.0	
		Z	7.91	80.08	19.40		70.0	
10314- AAA	IDEN 1:6	X	10.36	86.77	24.35	10.00	30.0	± 9.6 %
		Y	11.09	87.90	24.72		30.0	
		Z	10.57	87.37	24.52		30.0	
10315- AAB	IEEE 802.11b WiFi 2.4 GHz (DSSS, 1 Mbps, 96pc duty cycle)	Х	1.16	64.08	15.18	0.17	150.0	± 9.6 %
		Y	1.19	64.95	15.92		150.0	
		Z	1.15	63.96	15.05		150.0	
10316- AAB	IEEE 802.11g WiFi 2.4 GHz (ERP- OFDM, 6 Mbps, 96pc duty cycle)	X	4.74	66.85	16.40	0.17	150.0	±9.6 %
		Y	4.75	67.05	16.58		150.0	
		Z	4.69	66.84	16.36	ļ	150.0	1 2 2 2 2 2
10317- AAB	IEEE 802.11a WiFi 5 GHz (OFDM, 6 Mbps, 96pc duty cycle)	Х	4.74	66.85	16.40	0.17	150.0	± 9.6 %
		Y	4.75	67.05	16.58	<u></u>	150.0	ļ
		Z	4.69	66.84	16.36	<u> </u>	150.0	
10400- AAC	IEEE 802.11ac WiFi (20MHz, 64-QAM, 99pc duty cycle)	X	4.83	67.07	16.30	0.00	150.0	± 9.6 %
		Υ	4.84	67.29	16.50		150.0	
		Z	4.76	67.04	16.26	ļ	150.0	
10401- AAC	IEEE 802.11ac WiFi (40MHz, 64-QAM, 99pc duty cycle)	X	5.51	67.29	16.49	0.00	150.0	± 9.6 %
		Y	5.53	67.49	16.67		150.0	
	·	Z	5.49	67.36	16.51	1	150.0	1

Y 1.71 70.53 15.29 115.0	10402- AAC	IEEE 802.11ac WiFi (80MHz, 64-QAM, 99pc duty cycle)	X	5.79	67.69	16.53	0.00	150.0	± 9.6 %
10404- CDMA2000 (1xEV-DO, Rev. 0) X								150.0	-
Comazono (1xev-Do, Rev. a) X 1.49 68.14 14.07 0.00 115.0 ± 9.6	40400			5.72	67.60	16.48		150.0	
Total		CDMA2000 (1xEV-DO, Rev. 0)	1		<u>L</u> .		0.00		± 9.6 %
Total					70.53	15.29		115.0	
CAMAZOUD (1XEV-DO, Rev. A)	10101			1.38	67.47	13.43			
10406- AAB Rate Rate X 100,000 122,23 31,08 0.00 100.0 ± 9.6		CDMA2000 (1xEV-DO, Rev. A)	.			14.07	0.00		± 9.6 %
10406- AAB Rate X 100.00 122.54 31.38 115.0 100.00 122.04 31.38 100.00 100.0	<u> </u>			1.71	70.53	15.29		115.0	
TOADMAZORO, RC3, SC32, SCH0, Full X 100.00 122.23 31.08 0.00 100.00 ± 9.6	40.400		Z		67.47	13.43			
10410- AAB							0.00	<u> </u>	± 9.6 %
10410- AB						31.38		100.0	
Title Dit Color	40.440			21.98	102.39	26.35		100.0	
Totals		LTE-TDD (SC-FDMA, 1 RB, 10 MHz, QPSK, UL Subframe=2,3,4,7,8,9)				31.26	3.23		± 9.6 %
10415- IEEE 802.11g WiFi 2.4 GHz (DSSS, 1 X 1.03 62.73 14.35 0.00 150.0 ± 9.6					122.54	31.65		80.0	
Total	40445				121.97				
10416- IEEE 802.11g WiFi 2.4 GHz (ERP- OFDM, 6 Mbps, 99pc duly cycle)		IEEE 802.11b WiFi 2.4 GHz (DSSS, 1 Mbps, 99pc duty cycle)		1.03	62.73		0.00		± 9.6 %
10416- IEEE 802.11g WiFi 2.4 GHz (ERP- OFDM, 6 Mbps, 99pc duty cycle)				1.04	63.46	15.05		150.0	
10416- IEEE 802.11g WiFi 2.4 GHz (ERP- OFDM, 6 Mbps, 99pc duty cycle)			Z	1.02	62.64				
10417- IEEE 802.11a/h WiFi 5 GHz (OFDM, 6 X 4.64 66.69 16.23 0.00 150.0 ± 9.6		IEEE 802.11g WiFi 2.4 GHz (ERP- OFDM, 6 Mbps, 99pc duty cycle)	1	4.64	66.69		0.00		± 9.6 %
Total				4.65	66.89	16.41		150.0	
10417- IEEE 802.11a M WiFi 5 GHz (OFDM, 6 X 4.64 66.69 16.23 0.00 150.0 ±9.6				4.59	66.68				
Totals		IEEE 802.11a/h WiFi 5 GHz (OFDM, 6 Mbps, 99pc duty cycle)		4.64			0.00		± 9.6 %
Total Tota			Ý	4.65	66.89	16.41		150.0	
10418- LEEE 802.11g WiFi 2.4 GHz (DSSS- OFDM, 6 Mbps, 99pc duty cycle, Long preambule)			Z	4.59					
10419- IEEE 802.11g WiFi 2.4 GHz (DSSS-OFDM, 6 Mbps, 99pc duty cycle, Short preambule)		OFDM, 6 Mbps, 99pc duty cycle, Long	X				0.00		± 9.6 %
Total Tota			Y	4.64	67.04	16.42		150.0	
Tell Tell			Z	4.58					
Total Tota		OFDM, 6 Mbps, 99pc duty cycle, Short	X	4.65			0.00		± 9.6 %
Total Tota			Y	4.66	66.99	16.43	·	150.0	
Teel Second Sec									
Total Tota							0.00		± 9.6 %
Total Tota			Ý	4.78	67.00	16.45		150.0	···
Total Tota									
10424- IEEE 802.11n (HT Greenfield, 72.2 X 4.88 67.10 16.36 150.0 ± 9.6			Х				0.00		± 9.6 %
10424- IEEE 802.11n (HT Greenfield, 72.2 X 4.88 67.10 16.36 150.0 ± 9.6			Y	4.97	67.35	16.58		150.0	
10424- AAA IEEE 802.11n (HT Greenfield, 72.2 X 4.88 67.10 16.36 0.00 150.0 ± 9.6									
10425- AAA IEEE 802.11n (HT Greenfield, 15 Mbps, X 5.49 67.52 16.59 0.00 150.0 ± 9.6 Y 5.50 67.70 16.76 150.0 Z 5.44 67.51 16.58 150.0 IEEE 802.11n (HT Greenfield, 90 Mbps, X 5.49 67.54 16.59 0.00 150.0 ± 9.6 10426- AAA 16-QAM) Y 5.50 67.71 16.76 150.0							0.00		± 9.6 %
10425- AAA IEEE 802.11n (HT Greenfield, 15 Mbps, X 5.49 67.52 16.59 0.00 150.0 ± 9.6 Y 5.50 67.70 16.76 150.0 Z 5.44 67.51 16.58 150.0 IEEE 802.11n (HT Greenfield, 90 Mbps, X 5.49 67.54 16.59 0.00 150.0 ± 9.6 10426- AAA 16-QAM) Y 5.50 67.71 16.76 150.0			Y	4.88	67.30	16.54		150.0	
10425- AAA BPSK) The state of the state o									
10426- IEEE 802.11n (HT Greenfield, 90 Mbps, X 5.49 67.51 16.58 150.0 150.0 2 4 4 4 4 4 4 4 4 4		JEEE 802.11n (HT Greenfield, 15 Mbps, BPSK)					0.00		± 9.6 %
10426- IEEE 802.11n (HT Greenfield, 90 Mbps, X 5.49 67.51 16.58 150.0 150.0 2 4 4 4 4 4 4 4 4 4			Y	5.50	67.70	16.76		150.0	
10426- AAA IEEE 802.11n (HT Greenfield, 90 Mbps, X 5.49 67.54 16.59 0.00 150.0 ± 9.69 16.70							·		
							0.00		± 9.6 %
			Y	5.50	67 71	16.76		150.0	
Z 5.45 67.53 16.59 150.0									

10427- AAA	IEEE 802.11n (HT Greenfield, 150 Mbps, 64-QAM)	Х	5.50	67.50	16.57	0.00	150.0	± 9.6 %
		Y	5.51	67.67	16.73		150.0	
		Ζ	5.45	67.48	16.56		150.0	
10430- AAA	LTE-FDD (OFDMA, 5 MHz, E-TM 3.1)	X	4.25	70.00	17.85	0.00	150.0	± 9.6 %
		Υ	4.23	70.09	17.93		150.0	
		Z	4.19	70.14	17.80		150.0	
10431- AAA	LTE-FDD (OFDMA, 10 MHz, E-TM 3.1)	Х	4.34	67.20	16.23	0.00	150.0	± 9.6 %
		Υ	4.36	67.46	16.45		150.0	
		Z	4.27	67.18	16.16		150.0	
10432- AAA	LTE-FDD (OFDMA, 15 MHz, E-TM 3.1)	Х	4.64	67.12	16.31	0.00	150.0	± 9.6 %
		Y	4.65	67.34	16.50		150.0	
40400	LTE EDD (OFDIA COLUI E ZILO ()	Z	4.57	67.09	16.26	0.00	150.0	
10433- AAA	LTE-FDD (OFDMA, 20 MHz, E-TM 3.1)	X	4.89	67.13	16.38	0.00	150.0	± 9.6 %
		Y	4.90	67.33	16.56		150.0	
40404	M ODMA (DOT 144 114 04 DDOT)	Z	4.82	67.10	16.34	0.00	150.0	
10434- AAA	W-CDMA (BS Test Model 1, 64 DPCH)	X	4.31	70.67 70.79	17.79 17.87	0.00	150.0 150.0	± 9.6 %
		Y						
10435-	LTE-TDD (SC-FDMA, 1 RB, 20 MHz,	Z	4.25 100.00	70.82 121.51	17.71 31.18	3.23	150.0 80.0	± 9.6 %
AAB	QPSK, UL Subframe=2,3,4,7,8,9)	^ Y	100.00	121.31	31.57	3.23	80.0	I 9.0 %
		Z	100.00	121.79	31.11		80.0	
10447- AAA	LTE-FDD (OFDMA, 5 MHz, E-TM 3.1, Clipping 44%)	X	3.63	67.13	15.60	0.00	150.0	± 9.6 %
		Υ	3.66	67.50	15.86		150.0	
		Z	3.54	67.07	15.44		150.0	
10448- AAA	LTE-FDD (OFDMA, 10 MHz, E-TM 3.1, Clippin 44%)	X	4.17	66.96	16.08	0.00	150.0	± 9.6 %
		Y	4.19	67.23	16.30	1	150.0	
		Z	4.10	66.94	16.02		150.0	******
10449- AAA	LTE-FDD (OFDMA, 15 MHz, E-TM 3.1, Cliping 44%)	X	4.44	66.92	16.19	0.00	150.0	± 9.6 %
		Y	4.45	67.15	16.39		150.0	
		Z	4.38	66.90	16.14		150.0	
10450- AAA	LTE-FDD (OFDMA, 20 MHz, E-TM 3.1, Clipping 44%)	Х	4.63	66.87	16.23	0.00	150.0	± 9.6 %
		Υ	4.64	67.08	16.41		150.0	
		Z	4.58	66.85	16.19		150.0	
10451- AAA	W-CDMA (BS Test Model 1, 64 DPCH, Clipping 44%)	×	3.53	67.33	15.28	0.00	150.0	± 9.6 %
		Y	3.57	67.74	15.55		150.0	
		Z	3.43	67.21	15.05		150.0	1000
10456- AAA	IEEE 802.11ac WiFi (160MHz, 64-QAM, 99pc duty cycle)	X	6.35	68.11	16.76	0.00	150.0	± 9.6 %
		Y	6.36	68.24	16.90		150.0	
101	LINES FOR (DO LICEDA)	Z	6.31	68.06	16.74	1000	150.0	1000
10457- AAA	UMTS-FDD (DC-HSDPA)	X	3.86	65.32	15.94	0.00	150.0	± 9.6 %
		Y	3.86	65.52	16.13	<u> </u>	150.0	
10458- AAA	CDMA2000 (1xEV-DO, Rev. B, 2	Z	3.83 3.37	65.31 66.71	15.89 14.79	0.00	150.0 150.0	± 9.6 %
AAA	carriers)	Y	3.41	67.16	15.08		150.0	
		Z	3.26	66.61	14.51		150.0	
10459- AAA	CDMA2000 (1xEV-DO, Rev. B, 3	X	4.52	65.23	15.77	0.00	150.0	± 9.6 %
	L carriers)	1						
AAA	carriers)	Y	4.60	65.75	16.11		150.0	

10462- LTE-TDD (SC-FDMA, 1 RB, 3 MHz, 16- AAA LTE-TDD (SC-FDMA, 1 RB, 3 MHz, 16- AAA LTE-TDD (SC-FDMA, 1 RB, 5 MHz, 16- AAA LTE-TDD (SC-FDMA, 1 RB, 5 MHz, 16- AAA LTE-TDD (SC-FDMA, 1 RB, 5 MHz, 16- AAA LTE-TDD (SC-FDMA, 1 RB, 5 MHz, 16- AAA LTE-TDD (SC-FDMA, 1 RB, 15 MHz, 16- AAA LTE-TDD (SC-FDMA, 1 RB, 15 MHz, 16- AAA LTE-TDD (SC-FDMA, 1 RB, 15 MHz, 16- AAA LTE-TDD (SC-FDMA, 1 RB, 15 MHz, 16- AAA LTE-TDD (SC-FDMA, 1 RB, 15 MHz, 16- AAA LTE-TDD (SC-FDMA, 1 RB, 15 MHz, 16- AAA LTE-TDD (SC-FDMA, 1 RB, 15 MHz, 16- AAA LTE-TDD (SC-FDMA, 1 RB, 15 MHz, 16- AAA LTE-TDD (SC	10460- AAA	UMTS-FDD (WCDMA, AMR)	X	0.89	66.92	15.35	0.00	150.0	± 9.6 %
10461-			Υ	1.01	69.93	17 18	 	150.0	<u> </u>
10461- LTE-TDD (SC-FDMA, 1 RB, 1.4 MHz, AAA AAA							 		
TITE-TDD (SC-FDMA, 1 RB, 1.4 MHz, AAA 16-QAM, UL Subframe=2,3,4,7,8,9)		LTE-TDD (SC-FDMA, 1 RB, 1.4 MHz, QPSK, UL Subframe=2,3,4,7,8,9)					3.29		± 9.6 %
TITE-TDD (SC-FDMA, 1 RB, 1.4 MHz, 16-AAA LTE-TDD (SC-FDMA, 1 RB, 3 MHz, 64-AAA LTE-TDD (SC-FDMA, 1 RB, 3 MHz, 64-AAA LTE-TDD (SC-FDMA, 1 RB, 5 MHz, 64-AAA LTE-TDD (SC-FDMA, 1 RB, 5 MHz, 6-AAB LTE-TDD (SC-FDMA, 1 RB, 10 MHz, 6-AAB LTE-TDD (SC-FDMA, 1 RB, 10 MHz, 6-AAB LTE-TDD (SC-FDMA, 1 RB, 10 MHz, 6-AAB LTE-TDD (SC-FDMA, 1 RB, 10 MHz, 6-AAB LTE-TDD (SC-FDMA, 1 RB, 10 MHz, 6-AAB LTE-TDD (SC-FDMA, 1 RB, 10 MHz, 6-AAB LTE-TDD (SC-FDMA, 1 RB, 10 MHz, 6-AAB LTE-TDD (SC-FDMA, 1 RB, 10 MHz, 6-AAB LTE-TDD (SC-FDMA, 1 RB, 10 MHz, 6-AAB LTE-TDD (SC-FDMA, 1 RB, 10 MHz, 6-AAB LTE-TDD (SC-FDMA, 1 RB, 10 MHz, 6-AAB LTE-TDD (SC-FDMA, 1 RB, 10 MHz, 6-AAB LTE-TDD (SC-FDMA, 1 RB, 10 MHz, 6-AAB LTE-TDD (SC-FDMA, 1 RB, 10 MHz, 6-AAB LTE-TDD (SC-FDMA, 1 RB, 10 MHz, 6-	<u></u>		Υ	100.00	127.39	33.94		80.0	
Tell Tell			Z	100.00	125.16				
Tight Tigh	1	LTE-TDD (SC-FDMA, 1 RB, 1.4 MHz, 16-QAM, UL Subframe=2,3,4,7,8,9)	_		<u> </u>	25.96	3.23		± 9.6 %
10468-						26.39		80.0	
10464- LTE-TDD (SC-FDMA, 1 RB, 3 MHz, AAA ABA		LTE-TDD (SC-FDMA, 1 RB, 1.4 MHz, 64-QAM, UL Subframe=2.3 4 7 8 9)					3.23		± 9.6 %
LTE-TDD (SC-FDMA, 1 RB, 3 MHz, GAAA CABA			Y	100.00	108.53	24.80		20.0	
10464- AAA									
Terribo (SC-FDMA, 1 RB, 3 MHz, 16-		LTE-TDD (SC-FDMA, 1 RB, 3 MHz, QPSK, UL Subframe=2,3,4,7,8,9)					3.23		± 9.6 %
Terrido (SC-FDMA, 1 RB, 3 MHz, 16- AAA AAA			Υ	100.00	125.58	32.94	†	80.0	
10465- AAA	L			100.00					
10468-		LTE-TDD (SC-FDMA, 1 RB, 3 MHz, 16- QAM, UL Subframe=2,3,4,7,8,9)		L	110.13		3.23		± 9.6 %
10466-								80.0	
AAA	40400	LTE TOP (OC FOLL)				22.58		80.0	
10467- AAB		QAM, UL Subframe=2,3,4,7,8,9)					3.23		± 9.6 %
10467- AAB									
AAB QPSK, UL Subframe=2,3,4,7,8,9) Y 100.00 123.41 31.77 80.0 LTE-TDD (SC-FDMA, 1 RB, 5 MHz, 16-QAM, UL Subframe=2,3,4,7,8,9) Y 100.00 1110.29 25.79 3.23 80.0 ±9.6 % Y 100.00 111.34 26.23 80.0 LTE-TDD (SC-FDMA, 1 RB, 5 MHz, 64-QAM, UL Subframe=2,3,4,7,8,9) Y 100.00 111.34 26.23 80.0 LTE-TDD (SC-FDMA, 1 RB, 5 MHz, 64-QAM, UL Subframe=2,3,4,7,8,9) Y 100.00 108.09 24.67 80.0 Y 100.00 124.02 32.24 3.23 80.0 ±9.6 % Y 100.00 124.02 32.24 3.23 80.0 ±9.6 % Y 100.00 125.83 30.05 80.0 LTE-TDD (SC-FDMA, 1 RB, 10 MHz, AB, 10 MHz, 16-QAM, UL Subframe=2,3,4,7,8,9) Y 100.00 125.83 30.05 80.0 LTE-TDD (SC-FDMA, 1 RB, 10 MHz, 16-QAM, UL Subframe=2,3,4,7,8,9) Y 100.00 125.83 80.0 ±9.6 % Y 100.00 110.24 25.76 3.23 80.0 ±9.6 % LTE-TDD (SC-FDMA, 1 RB, 10 MHz, 16-QAM, UL Subframe=2,3,4,7,8,9) Y 100.00 110.24 25.76 3.23 80.0 ±9.6 % LTE-TDD (SC-FDMA, 1 RB, 10 MHz, 64-QAM, UL Subframe=2,3,4,7,8,9) Y 100.00 110.24 25.76 3.23 80.0 ±9.6 % LTE-TDD (SC-FDMA, 1 RB, 10 MHz, 64-QAM, UL Subframe=2,3,4,7,8,9) Y 100.00 123.44 31.77 80.0 I 10473-QAB, UL Subframe=2,3,4,7,8,9) Y 100.00 108.04 24.64 80.0 LTE-TDD (SC-FDMA, 1 RB, 15 MHz, Z 100.00 123.44 31.76 80.0 LTE-TDD (SC-FDMA, 1 RB, 15 MHz, Z 100.00 123.44 31.76 80.0 LTE-TDD (SC-FDMA, 1 RB, 15 MHz, AB, 10 MHz, 16-QAM, UL Subframe=2,3,4,7,8,9) Y 100.00 123.41 31.76 80.0 LTE-TDD (SC-FDMA, 1 RB, 15 MHz, 16-QAM, UL Subframe=2,3,4,7,8,9) Y 100.00 123.41 31.76 80.0 LTE-TDD (SC-FDMA, 1 RB, 15 MHz, 16-QAM, UL Subframe=2,3,4,7,8,9) Y 100.00 123.41 31.76 80.0 LTE-TDD (SC-FDMA, 1 RB, 15 MHz, 16-QAM, UL Subframe=2,3,4,7,8,9) Y 100.00 123.41 31.76 80.0 LTE-TDD (SC-FDMA, 1 RB, 15 MHz, 16-QAM, UL Subframe=2,3,4,7,8,9) Y 100.00 123.41 31.76 80.0 LTE-TDD (SC-FDMA, 1 RB, 15 MHz, 16-QAM, UL Subframe=2,3,4,7,8,9) Y 100.00 123.41 31.76 80.0 LTE-TDD (SC-FDMA, 1 RB, 15 MHz, 16-QAM, UL Subframe=2,3,4,7,8,9) Y 100.00 123.41 31.76 80.0 LTE-TDD (SC-FDMA, 1 RB, 15 MHz, 16-QAM, UL Subframe=2,3,4,7,8,9) Y 100.00 123.41 31.76 80.0 LTE-TDD (SC-FDMA, 1 RB, 15 MHz, 64-QAM, UL Subframe=2,3,	10467	TE TOD (SO COMA 4 DD CAUL			·			80.0	
10468- AAB							3.23	80.0	± 9.6 %
TE-TDD (SC-FDMA, 1 RB, 5 MHz, 16-								80.0	
AAB QAM, UL Subframe=2,3,4,7,8,9) Y 100.00 111,34 26.23 80.0 10469- AAB LTE-TDD (SC-FDMA, 1 RB, 5 MHz, 64- AB QPSK, UL Subframe=2,3,4,7,8,9) Y 100.00 108.09 24.67 80.0 Y 100.00 125.83 33.05 80.0 ± 9.6 % Y 100.00 125.83 33.05 80.0 Z 100.00 125.83 33.05 80.0 Y 100.00 125.83 33.05 80.0 Z 100.00 123.44 31.77 80.0 ABB QPSK, UL Subframe=2,3,4,7,8,9) Y 100.00 125.83 33.05 80.0 Z 100.00 125.83 33.05 80.0 Z 100.00 125.83 33.05 80.0 Z 100.00 126.83 33.05 80.0 Z 100.00 126.83 33.05 80.0 Z 100.00 127.44 31.77 80.0 ABB QPSK, UL Subframe=2,3,4,7,8,9) Y 100.00 111.29 26.20 80.0 Z 43.76 100.38 23.18 80.0 10472- ABB QAM, UL Subframe=2,3,4,7,8,9) Y 100.00 108.04 24.64 80.0 Z 9.36 81.64 17.53 80.0 10473- AB LTE-TDD (SC-FDMA, 1 RB, 15 MHz, 64- QPSK, UL Subframe=2,3,4,7,8,9) Y 100.00 125.81 33.03 80.0 10473- ABB LTE-TDD (SC-FDMA, 1 RB, 15 MHz, 64- QPSK, UL Subframe=2,3,4,7,8,9) Y 100.00 125.81 33.03 80.0 10474- ABB LTE-TDD (SC-FDMA, 1 RB, 15 MHz, 64- ABB QPSK, UL Subframe=2,3,4,7,8,9) Y 100.00 125.81 33.03 80.0 10475- AAB LTE-TDD (SC-FDMA, 1 RB, 15 MHz, 16- ABB QAM, UL Subframe=2,3,4,7,8,9) Y 100.00 125.81 33.03 80.0 I 10475- AAB LTE-TDD (SC-FDMA, 1 RB, 15 MHz, 16- ABB QAM, UL Subframe=2,3,4,7,8,9) Y 100.00 125.81 33.03 80.0 I 10475- AAB LTE-TDD (SC-FDMA, 1 RB, 15 MHz, 16- ABB QAM, UL Subframe=2,3,4,7,8,9) Y 100.00 125.81 33.03 80.0 I 10475- AAB QAM, UL Subframe=2,3,4,7,8,9) Y 100.00 125.81 33.03 80.0 I 10475- AAB QAM, UL Subframe=2,3,4,7,8,9)	10460	LTE TOD (OO FOMA A DD FAMA AS							
10469- AAB		QAM, UL Subframe=2,3,4,7,8,9)					3.23		± 9.6 %
LTE-TDD (SC-FDMA, 1 RB, 5 MHz, 64- AB LTE-TDD (SC-FDMA, 1 RB, 10 MHz, AB LTE-TDD (SC-FDMA, 1 RB, 10 MHz, AB LTE-TDD (SC-FDMA, 1 RB, 10 MHz, AB LTE-TDD (SC-FDMA, 1 RB, 10 MHz, AB LTE-TDD (SC-FDMA, 1 RB, 10 MHz, AB LTE-TDD (SC-FDMA, 1 RB, 10 MHz, AB LTE-TDD (SC-FDMA, 1 RB, 10 MHz, AB LTE-TDD (SC-FDMA, 1 RB, 10 MHz, 16- AB LTE-TDD (SC-FDMA, 1 RB, 10 MHz, 16- AB LTE-TDD (SC-FDMA, 1 RB, 10 MHz, 64- AB LTE-TDD (SC-FDMA, 1 RB, 10 MHz, 64- AB LTE-TDD (SC-FDMA, 1 RB, 10 MHz, 64- AB LTE-TDD (SC-FDMA, 1 RB, 10 MHz, 64- AB LTE-TDD (SC-FDMA, 1 RB, 10 MHz, 64- AB LTE-TDD (SC-FDMA, 1 RB, 15 MHz, AB LTE-TDD (SC-FDMA, 1 RB, 15 MHz, AB LTE-TDD (SC-FDMA, 1 RB, 15 MHz, AB LTE-TDD (SC-FDMA, 1 RB, 15 MHz, AB LTE-TDD (SC-FDMA, 1 RB, 15 MHz, AB LTE-TDD (SC-FDMA, 1 RB, 15 MHz, AB LTE-TDD (SC-FDMA, 1 RB, 15 MHz, AB LTE-TDD (SC-FDMA, 1 RB, 15 MHz, AB LTE-TDD (SC-FDMA, 1 RB, 15 MHz, AB LTE-TDD (SC-FDMA, 1 RB, 15 MHz, AB LTE-TDD (SC-FDMA, 1 RB, 15 MHz, 16- AB LTE-TDD (SC-FDMA, 1 RB, 15 MHz, 16- AB LTE-TDD (SC-FDMA, 1 RB, 15 MHz, 16- AB LTE-TDD (SC-FDMA, 1 RB, 15 MHz, 16- AB LTE-TDD (SC-FDMA, 1 RB, 15 MHz, 16- AB LTE-TDD (SC-FDMA, 1 RB, 15 MHz, 16- AB LTE-TDD (SC-FDMA, 1 RB, 15 MHz, 16- AB LTE-TDD (SC-FDMA, 1 RB, 15 MHz, 64- AB LTE-TDD (SC-FDMA, 1 RB, 15 MHz, 64- AB LTE-TDD (SC-FDMA, 1 RB, 15 MHz, 64- AB LTE-TDD (SC-FDMA, 1 RB, 15 MHz, 64- AB LTE-TDD (SC-FDMA, 1 RB, 15 MHz, 64- AB LTE-TDD (SC-FDMA, 1 RB, 15 MHz, 64- AB LTE-TDD (SC-FDMA, 1 RB, 15 MHz, 64- AB LTE-TDD (SC-FDMA, 1 RB, 15 MHz, 64- AB LTE-TDD (SC-FDMA, 1 RB, 15 MHz, 64- AB LTE-TDD (SC-FDMA, 1 RB, 15 MHz, 64- AB LTE-TDD (SC-FDMA, 1 RB, 15 MHz, 64- AB LTE-TDD (SC-FDMA, 1 RB, 15 MHz, 64- AB LTE-TDD (SC-FDMA, 1 RB, 15 MHz, 64- AB LTE-TDD (SC-FDMA, 1 RB, 15 MHz, 64- AB LTE-TDD (SC-FDMA, 1 RB, 15 MHz, 64- AB LTE-TDD (SC-FDMA, 1 RB, 15 MHz, 64- AB LTE-TDD (SC-FDMA, 1 RB, 15 MHz, 64- AB LTE-TDD (SC-FDMA, 1 RB, 15 MHz, 64- AB LTE-TDD (SC-FDMA, 1 RB, 15 MHz, 64- AB LTE-TDD (SC-FDMA, 1 RB									
Y 100.00 108.09 24.67 80.0		LTE-TDD (SC-FDMA, 1 RB, 5 MHz, 64- QAM, UL Subframe=2 3 4 7 8 9)					3.23		± 9.6 %
10470- LTE-TDD (SC-FDMA, 1 RB, 10 MHz, AB Y 100.00 124.02 32.24 3.23 80.0 ± 9.6 % Y 100.00 125.83 33.05 80.0 ± 9.6 % Y 100.00 123.44 31.77 80.0 ± 9.6 % X 100.00 123.44 31.77 80.0 ± 9.6 % X 100.00 100.00 110.24 25.76 3.23 80.0 ± 9.6 % X 100.00 110.24 25.76 3.23 80.0 ± 9.6 % X 100.00 110.24 25.76 3.23 80.0 ± 9.6 % X 100.00 110.24 25.76 3.23 80.0 ± 9.6 % X 100.00 110.24 25.76 3.23 80.0 ± 9.6 % X 100.00		Tiel ili lele)	T	100.00	109.00	24.67		000	
10470- AAB									
AAB QPSK, UL Subframe=2,3,4,7,8,9) Y 100.00 125.83 33.05 80.0 10471- AAB QAM, UL Subframe=2,3,4,7,8,9) Y 100.00 123.44 31.77 80.0 10472- AAB QAM, UL Subframe=2,3,4,7,8,9) Y 100.00 111.29 26.20 80.0 Z 43.76 100.38 23.18 80.0 10472- AAB QAM, UL Subframe=2,3,4,7,8,9) Y 100.00 108.04 24.64 80.0 Z 9.36 81.64 17.53 80.0 10473- AAB QPSK, UL Subframe=2,3,4,7,8,9) Y 100.00 123.41 31.76 QPSK, UL Subframe=2,3,4,7,8,9) Y 100.00 123.41 31.76 80.0 Z 100.00 123.41 31.76 80.0 Z 100.00 123.41 31.76 80.0 Y 100.00 123.41 31.76 80.0 Z 100.00 123.41 31.76 80.0 Z 100.00 123.41 31.76 80.0 Z 100.00 123.41 31.76 80.0 Z 100.00 123.41 31.76 80.0 Z 100.00 123.41 31.76 80.0 Z 100.00 123.41 31.76 80.0 Z 100.00 123.41 31.76 80.0 Z 100.00 123.41 31.76 80.0 Z 100.00 123.41 31.76 80.0 Z 100.00 123.41 31.76 80.0 Z 100.00 123.41 31.76 80.0 Z 100.00 123.41 31.76 80.0 Z 100.00 123.41 31.76 80.0 Z 100.00 123.41 31.76 80.0 Z 100.00 123.41 31.76 80.0 Z 100.00 123.41 31.76 80.0 Z 100.00 123.41 31.76 80.0 ETE-TDD (SC-FDMA, 1 RB, 15 MHz, 16- X 100.00 110.25 25.76 3.23 80.0 ±9.6 % X 100.00 111.30 26.20 80.0 Z 42.90 100.17 23.13 80.0 ETE-TDD (SC-FDMA, 1 RB, 15 MHz, 64- X 99.25 107.05 24.25 3.23 80.0 ±9.6 %	10470-	LTE-TDD (SC-FDMA, 1 RB, 10 MHz					2.22		
Tourish	AAB	QPSK, UL Subframe=2,3,4,7,8,9)					3.23		± 9.6 %
10471- AAB LTE-TDD (SC-FDMA, 1 RB, 10 MHz, 16-QAM, UL Subframe=2,3,4,7,8,9) Y 100.00 111.29 26.20 80.0 Z 43.76 100.38 23.18 80.0 LTE-TDD (SC-FDMA, 1 RB, 10 MHz, 64-QAM, UL Subframe=2,3,4,7,8,9) Y 100.00 107.12 24.26 3.23 80.0 ± 9.6 % Y 100.00 108.04 24.64 80.0 Z 9.36 81.64 17.53 80.0 LTE-TDD (SC-FDMA, 1 RB, 15 MHz, QPSK, UL Subframe=2,3,4,7,8,9) Y 100.00 123.99 32.23 3.23 80.0 ± 9.6 % Y 100.00 123.99 32.23 3.23 80.0 ± 9.6 % LTE-TDD (SC-FDMA, 1 RB, 15 MHz, AB) Y 100.00 125.81 33.03 80.0 Z 100.00 123.41 31.76 80.0 LTE-TDD (SC-FDMA, 1 RB, 15 MHz, 16-AB) QAM, UL Subframe=2,3,4,7,8,9) Y 100.00 110.25 25.76 3.23 80.0 ± 9.6 % LTE-TDD (SC-FDMA, 1 RB, 15 MHz, 16-AB) QAM, UL Subframe=2,3,4,7,8,9) Y 100.00 111.30 26.20 80.0 Z 42.90 100.17 23.13 80.0 LTE-TDD (SC-FDMA, 1 RB, 15 MHz, 64-AB) QAM, UL Subframe=2,3,4,7,8,9) Y 100.00 108.06 24.65 80.0			+						
10472- LTE-TDD (SC-FDMA, 1 RB, 10 MHz, 64- X 100.00 107.12 24.26 3.23 80.0 ± 9.6 %		LTE-TDD (SC-FDMA, 1 RB, 10 MHz, 16-QAM, UL Subframe=2,3,4,7,8,9)					3,23		± 9.6 %
10472- LTE-TDD (SC-FDMA, 1 RB, 10 MHz, 64- X 100.00 107.12 24.26 3.23 80.0 ± 9.6 %			Υ	100.00	111.29	26.20		80.0	
LTE-TDD (SC-FDMA, 1 RB, 10 MHz, 64- QAM, UL Subframe=2,3,4,7,8,9)	10/			43.76					
10473- LTE-TDD (SC-FDMA, 1 RB, 15 MHz, ARB 100.00 123.99 32.23 3.23 80.0 ± 9.6 %		LTE-TDD (SC-FDMA, 1 RB, 10 MHz, 64- QAM, UL Subframe=2,3,4,7,8,9)					3.23		± 9.6 %
Te-todo (SC-FDMA, 1 RB, 15 MHz, AB Te-todo (SC-FDMA, 1 RB, 15 MHz, AB Te-todo (SC-FDMA, 1 RB, 15 MHz, AB Te-todo (SC-FDMA, 1 RB, 15 MHz, 16-AB Te-todo (SC-F								80.0	
AAB	10470	LTE TOO (OO EDIA)	Z						
10474- AAB LTE-TDD (SC-FDMA, 1 RB, 15 MHz, 16- AAB Y 100.00 110.25 25.76 3.23 80.0 ± 9.6 % Y 100.00 111.30 26.20 80.0 Z 42.90 100.17 23.13 80.0 LTE-TDD (SC-FDMA, 1 RB, 15 MHz, 64- AAB QAM, UL Subframe=2,3,4,7,8,9) Y 100.00 108.06 24.65 80.0							3.23	80.0	± 9.6 %
10474- AAB LTE-TDD (SC-FDMA, 1 RB, 15 MHz, 16- QAM, UL Subframe=2,3,4,7,8,9) Y 100.00 111.30 26.20 80.0 Z 42.90 100.17 23.13 80.0 LTE-TDD (SC-FDMA, 1 RB, 15 MHz, 64- AAB QAM, UL Subframe=2,3,4,7,8,9) Y 100.00 108.06 24.65 80.0	-								
Y 100.00 111.30 26.20 80.0 Z 42.90 100.17 23.13 80.0 10475- AAB QAM, UL Subframe=2,3,4,7,8,9) Y 100.00 108.06 24.65 80.0		LTE-TDD (SC-FDMA, 1 RB, 15 MHz, 16- QAM, UL Subframe=2 3 4 7 8 9)					3.23		± 9.6 %
10475- AAB		4	V	100.00	111 20	26.20		-000	
10475- AAB									<u> </u>
Y 100.00 108.06 24.65 80.0		LTE-TDD (SC-FDMA, 1 RB, 15 MHz, 64-QAM, UL Subframe=2.3.4.7.8.9)			107.05		3.23		± 9.6 %
7 004		1-1-1-1-1-1-1	Y	100.00	108.06	24.65		90.0	
			Ż	9.24	81.52	17.50		80.0	

ES3DV3- SN:3213

February 10, 2017

10477- AAB	LTE-TDD (SC-FDMA, 1 RB, 20 MHz, 16-QAM, UL Subframe=2,3,4,7,8,9)	Χ	100.00	110.09	25.68	3.23	80.0	± 9.6 %
		Υ	100.00	111.14	26.12		80.0	
		Z	37.23	98.47	22.68		80.0	
10478- AAB	LTE-TDD (SC-FDMA, 1 RB, 20 MHz, 64-QAM, UL Subframe=2,3,4,7,8,9)	Х	95.92	106.64	24.15	3.23	80.0	± 9.6 %
		Y	100.00	108.00	24.62		80.0	
		Ζ	9.13	81.36	17.44		80.0	
10479- AAA	LTE-TDD (SC-FDMA, 50% RB, 1.4 MHz, QPSK, UL Subframe=2,3,4,7,8,9)	Х	15.99	96.17	26.79	3.23	80.0	± 9.6 %
		Υ	25.94	104.65	29.40		80.0	
		Z	12.83	92.51	25.34		80.0	
10480- AAA	LTE-TDD (SC-FDMA, 50% RB, 1.4 MHz, 16-QAM, UL Subframe=2,3,4,7,8,9)	Х	19.48	93.48	24.25	3.23	80.0	± 9.6 %
		Y	30.64	100.38	26.28		80.0	
40404		Z	12.85	87.46	22.08		80.0	
10481- AAA	LTE-TDD (SC-FDMA, 50% RB, 1.4 MHz, 64-QAM, UL Subframe=2,3,4,7,8,9)	Х	16.00	89.85	22.83	3.23	80.0	± 9.6 %
		Υ	23.58	95.63	24.59		80.0	
10165		Z	10.55	84.00	20.64		80.0	
10482- AAA	LTE-TDD (SC-FDMA, 50% RB, 3 MHz, QPSK, UL Subframe=2,3,4,7,8,9)	Х	5.04	76.94	19.04	2.23	80.0	± 9.6 %
		Y	6.02	79.79	20.13	1	80.0	
10.00		Z	4.78	76.30	18.55		80.0	
10483- AAA	LTE-TDD (SC-FDMA, 50% RB, 3 MHz, 16-QAM, UL Subframe=2,3,4,7,8,9)	Х	9.12	82.48	20.94	2.23	80.0	± 9.6 %
		Υ	10.77	85.20	21.94		80.0	
		Z	6.99	78.47	19.09		80.0	
10484- AAA	LTE-TDD (SC-FDMA, 50% RB, 3 MHz, 64-QAM, UL Subframe=2,3,4,7,8,9)	X	8.29	80.89	20.40	2.23	80.0	± 9.6 %
		Y	9.58	83.28	21.31		80.0	
		Z	6.43	77.10	18.60		80.0	
10485- AAB	LTE-TDD (SC-FDMA, 50% RB, 5 MHz, QPSK, UL Subframe=2,3,4,7,8,9)	X	5.28	77.72	20.08	2.23	80.0	± 9.6 %
		Y	6.19	80.50	21.18		80.0	
		Z	5.13	77.51	19.85		80.0	
10486- AAB	LTE-TDD (SC-FDMA, 50% RB, 5 MHz, 16-QAM, UL Subframe=2,3,4,7,8,9)	X	4.51	72.42	17.68	2.23	80.0	± 9.6 %
		Y	4.81	73.61	18.21		80.0	
		Z	4.36	72.13	17.34		80.0	
10487- AAB	LTE-TDD (SC-FDMA, 50% RB, 5 MHz, 64-QAM, UL Subframe=2,3,4,7,8,9)	X	4.47	71.97	17.49	2.23	80.0	± 9.6 %
		Y	4.74	73.05	17.98		80.0	
		Z	4.32	71.65	17.14	ļ	80.0	
10488- AAB	LTE-TDD (SC-FDMA, 50% RB, 10 MHz, QPSK, UL Subframe=2,3,4,7,8,9)	X	5.28	76.23	20.05	2.23	80.0	± 9.6 %
		Υ	5.88	78.28	20.95	 	80.0	
		Z	5.13	76.06	19.94		80.0	
10489- AAB	LTE-TDD (SC-FDMA, 50% RB, 10 MHz, 16-QAM, UL Subframe=2,3,4,7,8,9)	X	4.61	71.60	18.35	2.23	80.0	± 9.6 %
		Y	4.82	72.56	18.83		80.0	
		Z	4.51	71.52	18.23		80.0	1
10490- AAB	LTE-TDD (SC-FDMA, 50% RB, 10 MHz, 64-QAM, UL Subframe=2,3,4,7,8,9)	Х	4.69	71.33	18.26	2.23	80.0	± 9.6 %
		Y	4.87	72.22	18.72		80.0	
		Z	4.59	71.26	18.14	<u> </u>	80.0	
10491- AAB	LTE-TDD (SC-FDMA, 50% RB, 15 MHz, QPSK, UL Subframe=2,3,4,7,8,9)	Х	5.21	74.00	19.31	2.23	80.0	± 9.6 %
		Y	5.57	75.36	19.96		80.0	<u> </u>
		Z	5.08	73.85	19.24		80.0	<u> </u>
10492- AAB	LTE-TDD (SC-FDMA, 50% RB, 15 MHz, 16-QAM, UL Subframe=2,3,4,7,8,9)	X	4.87	70.59	18.20	2.23	80.0	± 9.6 %
		Y	5.02	71.33	18.60		80.0	
		Z	4.77	70.51	18.12		80.0	

10493-	LTE-TDD (SC-FDMA, 50% RB, 15 MHz,	X	4.93	70.41	18.14	2.23	80.0	± 9.6 %
AAB	64-QAM, UL Subframe=2,3,4,7,8,9)	1				2.20		1 9.0 %
		Y	5.07	71.11	18.53	ļ	80.0	
10494-	LTE TOD (CC EDIMA FOR DD CO MIL	Z	4.83	70.34	18.06	ļ	80.0	
AAB	LTE-TDD (SC-FDMA, 50% RB, 20 MHz, QPSK, UL Subframe=2,3,4,7,8,9)	X	5.74	75.68	19.79	2.23	80.0	± 9.6 %
ļ		Y	6.23	77.26	20.51		80.0	
40405	1 TC TOD (0.0)	Z	5.57	75.46	19.70		80.0	
10495- AAB	LTE-TDD (SC-FDMA, 50% RB, 20 MHz, 16-QAM, UL Subframe=2,3,4,7,8,9)	X	4.94	71.08	18.40	2.23	80.0	± 9.6 %
		Y	5.11	71.86	18.83		80.0	
40400	LTC TOD (OO ED)	Z	4.84	70.96	18.32		80.0	
10496- AAB	LTE-TDD (SC-FDMA, 50% RB, 20 MHz, 64-QAM, UL Subframe=2,3,4,7,8,9)	X	4.99	70.71	18.29	2.23	80.0	± 9.6 %
		Y	5.14	71.42	18.69		80.0	
40407	1	Z	4.89	70.61	18.21		80.0	
10497- AAA	LTE-TDD (SC-FDMA, 100% RB, 1.4 MHz, QPSK, UL Subframe=2,3,4,7,8,9)	X	3.95	73.39	16.94	2.23	80.0	± 9.6 %
		Y	4.59	75.63	17.82		80.0	
40400	LTC TDD (00 FD)	Z	3.56	72.03	16.04		80.0	
10498- AAA	LTE-TDD (SC-FDMA, 100% RB, 1.4 MHz, 16-QAM, UL Subframe=2,3,4,7,8,9)	X	2.99	67.14	13.42	2.23	80.0	± 9.6 %
		Υ	3.17	68.04	13.81		80.0	
·		Z	2.58	65.48	12.27		80.0	
10499- AAA	LTE-TDD (SC-FDMA, 100% RB, 1.4 MHz, 64-QAM, UL Subframe=2,3,4,7,8,9)	Х	2.90	66.50	13.01	2.23	80.0	± 9.6 %
		Υ	3.06	67.30	13.36		80.0	
<u> </u>		Ζ	2.49	64.82	11.82		80.0	
10500- AAA	LTE-TDD (SC-FDMA, 100% RB, 3 MHz, QPSK, UL Subframe=2,3,4,7,8,9)	Х	5.14	76.64	19.91	2.23	80.0	± 9.6 %
		Y	5.86	79.02	20.91		80.0	
		Z	5.00	76.51	19.75	·	80.0	†
10501- AAA	LTE-TDD (SC-FDMA, 100% RB, 3 MHz, 16-QAM, UL Subframe=2,3,4,7,8,9)	Х	4.55	72.03	17.90	2.23	80.0	± 9.6 %
		Y	4.80	73.10	18.41		80.0	
		Z	4.43	71.87	17.67		80.0	
10502- AAA	LTE-TDD (SC-FDMA, 100% RB, 3 MHz, 64-QAM, UL Subframe=2,3,4,7,8,9)	Х	4.59	71.80	17.77	2.23	80.0	± 9.6 %
		Y	4.83	72.81	18.25		80.0	-
		Z	4.47	71.64	17.53		80.0	†
10503- AAB	LTE-TDD (SC-FDMA, 100% RB, 5 MHz, QPSK, UL Subframe=2,3,4,7,8,9)	Х	5.22	76.03	19.96	2.23	80.0	± 9.6 %
······································		Υ	5.81	78.08	20.86		80.0	
10501	175 700 (00 400)	Ζ	5.07	75.86	19.85		80.0	
10504- AAB	LTE-TDD (SC-FDMA, 100% RB, 5 MHz, 16-QAM, UL Subframe=2,3,4,7,8,9)	X	4.59	71.52	18.30	2.23	80.0	± 9.6 %
		Υ	4.80	72.48	18.79		80.0	
10505	LITE TOD (OO FOUL	Z	4.49	71.43	18.18		80.0	-
10505- AAB	LTE-TDD (SC-FDMA, 100% RB, 5 MHz, 64-QAM, UL Subframe=2,3,4,7,8,9)	Х	4.66	71.24	18.21	2.23	0.08	± 9.6 %
		Y	4.85	72.13	_18.67		80.0	
10506-	LTC TOD (OO FOLL) 4000 FF	Z	4.56	71.17	18.09		80.0	
AAB	LTE-TDD (SC-FDMA, 100% RB, 10 MHz, QPSK, UL Subframe=2,3,4,7,8,9)	X	5.69	75.54	19.72	2.23	80.0	± 9.6 %
	 	Y	6.18	77.12	20.44		80.0	
10507-	LITE TOD (SO FDAY 4000) DE 10	Z	5.52	<u>75</u> .31	19.63		80.0	
AAB	LTE-TDD (SC-FDMA, 100% RB, 10 MHz, 16-QAM, UL Subframe=2,3,4,7,8,9)	X	4.93	71.03	18.37	2.23	80.0	± 9.6 %
		Υ	5.09	71.81	40.00			
		ż	0.00	/ I.O.L.	18.80		80.0	

10508- AAB	LTE-TDD (SC-FDMA, 100% RB, 10 MHz, 64-QAM, UL Subframe=2,3,4,7,8,9)	X	4.98	70.65	18.25	2.23	80.0	± 9.6 %
		Υ	5.12	71.36	18.65		80.0	
		Z	4.87	70.54	18.17		80.0	
10509- AAB	LTE-TDD (SC-FDMA, 100% RB, 15 MHz, QPSK, UL Subframe=2,3,4,7,8,9)	X	5.75	73.61	18.99	2.23	80.0	± 9.6 %
		Y	6.04	74.62	19.49		80.0	
		Z	5.61	73.42	18.92		80.0	
10510- AAB	LTE-TDD (SC-FDMA, 100% RB, 15 MHz, 16-QAM, UL Subframe=2,3,4,7,8,9)	X	5.37	70.52	18.25	2.23	80.0	± 9.6 %
		Y	5.50	71.12	18.60		80.0	
		Z	5.26	70.38	18.18		80.0	
10511- AAB	LTE-TDD (SC-FDMA, 100% RB, 15 MHz, 64-QAM, UL Subframe=2,3,4,7,8,9)	Х	5.39	70.20	18.16	2.23	80.0	± 9.6 %
		Y	5.51	70.76	18.50		80.0	
		Z	5.29	70.08	18.10		80.0	
10512- AAB	LTE-TDD (SC-FDMA, 100% RB, 20 MHz, QPSK, UL Subframe=2,3,4,7,8,9)	Х	6.17	75.45	19.55	2.23	80.0	± 9.6 %
		Y	6.61	76.77	20.16		80.0	
10-1-		Z	5.99	75.18	19.45		80.0	
10513- AAB	LTE-TDD (SC-FDMA, 100% RB, 20 MHz, 16-QAM, UL Subframe=2,3,4,7,8,9)	X	5.29	70.93	18.40	2.23	80.0	± 9.6 %
		Υ	5.44	71.61	18.78		80.0	
		Z	5.18	70.76	18.31		80.0	
10514- AAB	LTE-TDD (SC-FDMA, 100% RB, 20 MHz, 64-QAM, UL Subframe=2,3,4,7,8,9)	X	5.26	70.42	18.25	2.23	80.0	± 9.6 %
		Υ	5.39	71.03	18.61		80.0	
		Z	5.16	70.27	18.17		80.0	
10515- AAA	IEEE 802.11b WiFi 2.4 GHz (DSSS, 2 Mbps, 99pc duty cycle)	X	0.99	62.88	14.39	0.00	150.0	± 9.6 %
		Υ	1.01	63.69	15.14		150.0	
		Z	0.98	62.78	14.25		150.0	
10516- AAA	IEEE 802.11b WiFi 2.4 GHz (DSSS, 5.5 Mbps, 99pc duty cycle)	Х	0.57	67.90	15.77	0.00	150.0	± 9.6 %
		Y	0.79	74.76	19.51		150.0	
10515	1555 000 441 WEELO 4 OUT 150000 44	Z	0.54	67.33	15.34	0.00	150.0	1000
10517- AAA	IEEE 802.11b WiFi 2.4 GHz (DSSS, 11 Mbps, 99pc duty cycle)	X	0.83	64.48	14.80 16.05	0.00	150.0 150.0	± 9.6 %
		Z	0.82	64.26	14.59		150.0	†
10518- AAA	IEEE 802.11a/h WiFi 5 GHz (OFDM, 9 Mbps, 99pc duty cycle)	X	4.64	66.76	16.21	0.00	150.0	± 9.6 %
		Υ	4.64	66.97	16.39		150.0	
		Z	4.58	66.75	16.17		150.0	
10519- AAA	IEEE 802.11a/n WiFi 5 GHz (OFDM, 12 Mbps, 99pc duty cycle)	X	4.84	67.04	16.35	0.00	150.0	± 9.6 %
		Y	4.85	67.24	16.53		150.0	<u> </u>
		Z	4.77	67.00	16.30		150.0	<u> </u>
10520- AAA	IEEE 802.11a/h WiFi 5 GHz (OFDM, 18 Mbps, 99pc duty cycle)	X	4.69	67.00	16.26	0.00	150.0	± 9.6 %
		Y	4.70	67.20	16.45	<u> </u>	150.0	1
10521- AAA	IEEE 802.11a/h WiFi 5 GHz (OFDM, 24	Z X	4.62 4.62	66.95 66.99	16.22 16.24	0.00	150.0 150.0	± 9.6 %
AAA	Mbps, 99pc duty cycle)	Y	4.63	67.20	16.43		150.0	
		$\frac{1}{Z}$	4.65	66.94	16.20	l	150.0	1
10522- AAA	IEEE 802.11a/h WiFi 5 GHz (OFDM, 36 Mbps, 99pc duty cycle)	X	4.67	67.03	16.31	0.00	150.0	± 9.6 %
AAA		+ \		1 07 05	40.50	t	450.0	
	}	Y	4.69	67.25	16.50		150.0	

10524	10523- AAA	IEEE 802.11a/h WiFi 5 GHz (OFDM, 48	X	4.55	66.89	16.15	0.00	150.0	± 9.6 %
10524- IEEE 802.11a/h WiFi 5 GHz (OFDM, 54 X 4.62 66.97 16.28 0.00 150.0 ±4.	\	Mbps, 99pc duty cycle)	+		 _	 		_	
10524 IEEE 802.11ah WiFi 5 GHz (OFDM, 54 X 4.62 66.97 16.28 0.00 150.0 ±									
MAA Mbps, 99pc duty cycle)	10524.	IEEE 802 110/h W/IEI E CH- (OEDM 54							
10525- IEEE 802.11ac WIFI (20MHz, MCS0,		Mbps, 99pc duty cycle)					0.00	<u>.l.</u>	± 9.6 %
10525- IEEE 802.11ac WIFI (20MHz, MCS0, AAA 4.59 65.99 15.86 0.00 150.0 ± 6.50 16.05 150.0 150.0 ± 6.50 150.0 150.0 150.0 ± 6.50 150.0 150.0 150.0 ± 6.50 150.0	·							150.0	
AAA 99pc duty cycle Y 4.60 66.20 16.05 150.0 1	10505	IEEE 000 44	<u>Z</u>					150.0	
IEEE 802.11ac WIFI (20MHz, MCS1, X 4.77 66.38 16.01 0.00 150.0 ± 9		99pc duty cycle)					0.00	150.0	± 9.6 %
10526- IEEE 802.11ac WIFI (20MHz, MCS1, MCS1, MCS2, MCS2, MCS2, MCS2, MCS2, MCS2, MCS2, MCS3, MCS3, MCS3, MCS3, MCS3, MCS3, MCS2, MCS3, MCS2						16.05		150.0	
AAA 99pc duty cycle) Y 4.79 66.60 16.20 150.0 10527- AAA 99pc duty cycle) Y 4.71 66.35 15.98 150.0 Y 4.71 66.35 15.98 150.0 Y 4.71 66.35 15.91 150.0 Z 46.3 66.30 15.91 150.0 EEE 802.11ac WiFi (20MHz, MCS3, X 4.71 66.36 15.91 150.0 Y 4.72 66.59 16.18 150.0 Y 4.72 66.59 16.18 150.0 IEEE 802.11ac WiFi (20MHz, MCS4, X 4.71 66.36 15.99 0.00 150.0 ± 9 Py 4.72 66.59 16.18 150.0 IEEE 802.11ac WiFi (20MHz, MCS4, X 4.71 66.36 15.99 0.00 150.0 ± 9 Py 4.72 66.59 16.18 150.0 IEEE 802.11ac WiFi (20MHz, MCS4, X 4.71 66.36 15.99 0.00 150.0 ± 9 Py 4.72 66.59 16.18 150.0 IEEE 802.11ac WiFi (20MHz, MCS4, X 4.71 66.36 15.99 0.00 150.0 ± 9 Py 4.72 66.59 16.18 150.0 Y 4.73 66.32 15.95 150.0 IEEE 802.11ac WiFi (20MHz, MCS6, X 4.71 66.36 15.99 0.00 150.0 ± 9 Py 4.73 66.71 16.20 150.0 ± 9 Py 4.73 66.71 16.20 150.0 ± 9 IEEE 802.11ac WiFi (20MHz, MCS7, X 4.56 66.32 15.95 150.0 Y 4.73 66.71 16.20 150.0 ± 9 IEEE 802.11ac WiFi (20MHz, MCS7, X 4.56 66.33 15.94 0.00 150.0 ± 9 Py 4.73 66.61 16.14 150.0 Py 4.73 66.61 16.16 150.0 Py 4.73 66.61 16.16 150.0 IEEE 802.11ac WiFi (20MHz, MCS8, X 4.71 66.36 15.99 150.0 150.0 ± 9 Py 4.73 66.61 16.14 150.0 Py 4.73 66.61 16.16 150.0 Py 4.73 66.61 16.14 150.0 Py 4.73 66.61 16.16 150.0 150.0 ± 9 Py 4.73 66.61 16.16 150.0 150.0 ± 9 Py 4.73 66.61 16.16 150.0 150.0 ± 9 Py 4.73 66.61 16.16 150.0 150.0 ± 9 Py 4.73 66.61 16.16 150.0 150.0 ± 9 Py 5.25 66.31 16.24 150.0 150.0 ± 9 Py 5.25 66.31 16.24 150.0 150.0 ± 9 Py 5.26 66.66 16.17 16.24 150.0 150.0 ± 9 Py 5.33 66.88 16.31 150.0 150.0 ± 9 Py 5.26 66.68 16.10 0.00 150.0 ± 9 Py 5.27 66.86 16.00 150.0 150.0 ± 9 Py 5.28 66.69 16.17 0.00 150.0 ± 9 Py 5.29 66.81 16.27 150.0 150.0 ± 9 Py 6.29 66.86 16.00 150.0 150.0 ± 9 Py 5.26 66.66 16.17 0.00 150.0 ± 9 Py 5.27 66.85 16.34 16.34 150.0 150.0 ± 9 Py 5.27 66.85 16.34 16.34 150.0 150.0 ± 9 Py 5.27 66.85 16.34 16.34 150.0 150.0 ± 9 Py 5.27 66.85 16.34 16.34 150.0 150.0 ± 9 Py 5.27 66.85 16.34 16.34 150.0 150.0 ± 9 Py 5.27 66.85 16.34 16.34 150.0 150.0 ± 9 Py 5.27 66.85 1	10500	JEEG 000 44 MUST (001 W)						150.0	
10527-		99pc duty cycle)					0.00	150.0	± 9.6 %
10527- IEEE 802.11ac WiFi (20MHz, MCS2, Mark								150.0	
AAA 99pc duty cycle) Y 4.71 66.56 16.15 150.0 10528- AAA 9pc duty cycle) Y 4.71 66.36 15.99 0.00 150.0 ± \$ 9pc duty cycle) Y 4.72 66.58 16.18 150.0 10529- AAA 9pc duty cycle) Y 4.72 66.58 15.99 0.00 150.0 ± \$ 10529- AAA 9pc duty cycle) Y 4.72 66.58 16.18 150.0 Y 4.73 66.51 15.99 0.00 150.0 ± \$ 10531- AAA 9pc duty cycle) Y 4.72 66.58 16.18 150.0 IEEE 802.11ac WiFi (20MHz, MCS4, X 4.71 66.36 15.99 0.00 150.0 ± \$ 10531- AAA 9pc duty cycle) Y 4.73 66.71 16.20 150.0 150.0 ± \$ 10532- AAA 9pc duty cycle) Y 4.73 66.71 16.20 150.0 150.0 ± \$ 10533- AAA 9pc duty cycle) Y 4.58 66.56 16.14 15.96 150.0 Y 4.58 66.56 16.14 150.0 150.0 ± \$ 10533- AAA 9pc duty cycle) Y 4.73 66.61 16.14 150.0 150.0 ± \$ 10533- AAA 9pc duty cycle) Y 4.73 66.61 16.16 150.0 150.0 ± \$ 10533- AAA 9pc duty cycle) Y 4.73 66.65 16.14 150.0 150.0 ± \$ 10533- AAA 9pc duty cycle) Y 4.73 66.65 16.14 150.0 150.0 ± \$ 10533- AAA 9pc duty cycle) Y 4.73 66.65 16.14 150.0 150.0 ± \$ 10534- AAA 9pc duty cycle) Y 4.73 66.66 16.16 16.16 150.0 150.0 ± \$ 10534- AAA 9pc duty cycle) Y 4.73 66.61 16.16 150.0 150.0 ± \$ 10535- AAA 9pc duty cycle) Y 5.26 66.37 15.89 0.00 150.0 ± \$ 10536- AAA 9pc duty cycle) Y 5.28 66.67 16.14 0.00 150.0 ± \$ 10537- AAA 9pc duty cycle) Y 5.28 66.67 16.10 0.00 150.0 ± \$ 10537- AAA 9pc duty cycle) Y 5.33 66.88 16.31 150.0 150.0 ± \$ 10538- AAA 9pc duty cycle) Y 5.29 66.68 16.10 0.00 150.0 ± \$ 10537- AAA 9pc duty cycle) Y 5.29 66.69 16.10 0.00 150.0 ± \$ 10538- AAA 9pc duty cycle) Y 5.29 66.69 16.10 0.00 150.0 ± \$ 10538- AAA 9pc duty cycle) Y 5.29 66.69 16.10 0.00 150.0 ± \$ 10539- AAA 9pc duty cycle) Y 5.29 66.69 16.10 0.00 150.0 ± \$ 10530- AAA 9pc duty cycle) Y 5.30 66.69 16.10 0.00 150.0 ± \$ 10531- AAA 9pc duty cycle) Y 5.30 66.69 16.10 0.00 150.0 ± \$ Y 5.30 66.69 16.10 0.00 150.0 ± \$ Y 5.30 66.69 16.10 0.00 150.0 ± \$ Y 5.30 66.69 16.10 0.00 150.0 ± \$ Y 5.30 66.69 16.10 0.00 150.0 ± \$ Y 5.30 66.69 16.10 0.00 150.0 ± \$ Y 5.30 66.69 16.10 0.00 150.0 ± \$ Y 5.30 66.69 16.10 0.00 150.0 ± \$ Y	40507	IFFF 000 44 HUM (CO.)						150.0	
Total		JEEE 802.11ac WiFi (20MHz, MCS2, 99pc duty cycle)			66.34	15.95	0.00	150.0	± 9.6 %
10529- IEEE 802.11ac WIFI (20MHz, MCS3,	10528-				66.56	16.15		150.0	
IEEE 802.11ac WiFi (20MHz, MCS4, M				4.63					
10529- IEEE 802.11ac WiFi (20MHz, MCS4, X 4.71 66.3c 15.95 150.0 150.0 ± 9 10531- IEEE 802.11ac WiFi (20MHz, MCS7, X 4.56 66.32 15.95 150.0 150.0 ± 9 10532- IEEE 802.11ac WiFi (20MHz, MCS7, X 4.56 66.32 15.95 150.0 150.0 ± 9 10533- IEEE 802.11ac WiFi (20MHz, MCS7, X 4.56 66.33 15.94 0.00 150.0 ± 9 10533- IEEE 802.11ac WiFi (20MHz, MCS7, X 4.56 66.37 15.96 150.0 150.0 ± 9 10533- IEEE 802.11ac WiFi (20MHz, MCS8, X 4.72 66.38 15.97 0.00 150.0 ± 9 10533- IEEE 802.11ac WiFi (20MHz, MCS8, X 4.72 66.39 15.97 0.00 150.0 ± 9 10533- IEEE 802.11ac WiFi (40MHz, MCS0, X 5.24 66.54 16.07 0.00 150.0 ± 9 10533- IEEE 802.11ac WiFi (40MHz, MCS0, X 5.24 66.54 16.07 0.00 150.0 ± 9 10533- IEEE 802.11ac WiFi (40MHz, MCS1, X 5.31 66.70 16.14 0.00 150.0 ± 9 10536- IEEE 802.11ac WiFi (40MHz, MCS1, X 5.31 66.70 16.14 0.00 150.0 ± 9 10536- IEEE 802.11ac WiFi (40MHz, MCS2, X 5.19 66.49 16.04 150.0		IEEE 802.11ac WiFi (20MHz, MCS3, 99pc duty cycle)	<u>L</u> .				0.00		± 9.6 %
10529- IEEE 802.11ac WiFi (20MHz, MCS4,					66.58	16.18		150.0	
10529- AAA 99pc duty cycle) Y 4.72 66.58 16.18 150.0 Z 4.66 66.32 15.95 150.0 10531- AAA 99pc duty cycle) Y 4.71 66.36 16.95 160.0 X 4.71 66.48 16.01 0.00 150.0 ±9 Y 4.73 66.71 16.20 150.0 Y 4.73 66.71 16.20 150.0 10532- AAA 99pc duty cycle) Y 4.58 66.66 16.14 150.0 Y 4.58 66.66 16.14 150.0 Y 4.73 66.71 15.99 0.00 150.0 ±9 Y 4.58 66.66 16.14 150.0 Y 4.73 66.71 15.99 150.0 Y 4.58 66.66 16.14 150.0 Y 4.73 66.71 15.99 150.0 Y 4.58 66.66 16.14 150.0 Y 4.73 66.71 15.99 150.0 Y 4.58 66.66 16.14 150.0 Y 4.73 66.67 15.99 150.0 Y 4.73 66.67 15.99 150.0 10533- AAA 99pc duty cycle) Y 4.73 66.61 16.16 150.0 Y 4.73 66.61 16.16 150.0 Y 4.73 66.61 16.16 150.0 Y 4.73 66.61 16.16 150.0 Y 4.73 66.61 16.16 150.0 Y 4.73 66.61 16.16 150.0 Y 4.73 66.61 16.16 150.0 Y 5.24 66.33 15.94 0.00 150.0 ±9 Y 5.25 66.71 16.20 150.0 10534- AAA 99pc duty cycle) Y 5.25 66.71 16.20 150.0 Y 5.25 66.71 16.20 150.0 Y 5.25 66.71 16.20 150.0 Y 5.25 66.71 16.20 150.0 Y 5.25 66.81 16.00 150.0 10535- AAA 99pc duty cycle) Y 5.33 66.88 16.31 150.0 Y 5.33 66.89 16.01 150.0 Y 5.35 66.89 16.10 0.00 150.0 ±9 Y 5.26 66.80 16.10 0.00 150.0 ±9 Y 5.27 66.80 16.07 150.0 10538- AAA 99pc duty cycle) Y 5.25 66.81 16.20 150.0 Y 5.26 66.60 16.07 150.0 Y 5.26 66.60 16.07 150.0 Y 5.27 66.85 16.34 16.20 150.0 Y 5.36 66.67 16.17 0.00 150.0 ±9 AAA 99pc duty cycle) Y 5.26 66.61 16.17 0.00 150.0 ±9 Y 5.27 66.85 16.13 150.0 IEEE 802.11ac WiFi (40MHz, MCS4, X 5.35 66.69 16.17 0.00 150.0 ±9 Y 5.36 66.62 16.12 150.0	1005			4.65					
10531- IEEE 802.11ac WiFi (20MHz, MCS6, X 4.71 66.48 16.01 0.00 150.0 ± 9	-	IEEE 802.11ac WiFi (20MHz, MCS4, 99pc duty cycle)		4.71	66.36	15.99	0.00		± 9.6 %
10531- IEEE 802.11ac WiFi (20MHz, MCS6,	_			4.72	66.58	16.18	·	150.0	
10531- AAA 99pc duty cycle) Y 4.73 66.71 16.20 150.0 Y 4.73 66.71 16.20 150.0 10532- AAA 99pc duty cycle) Y 4.56 66.33 15.94 0.00 150.0 ±9 Y 4.58 66.56 16.14 150.0 Y 4.58 66.56 16.14 150.0 Y 4.73 66.61 16.16 150.0 Y 4.58 66.56 16.14 150.0 Y 4.73 66.51 16.14 150.0 Y 4.58 66.56 16.14 150.0 Y 4.73 66.61 16.16 150.0 10533- AAA 99pc duty cycle) Y 4.73 66.61 16.16 150.0 Y 4.73 66.61 16.16 150.0 Y 4.73 66.61 16.16 150.0 Y 4.73 66.61 16.16 150.0 Y 4.73 66.61 16.16 150.0 Y 4.73 66.61 16.16 150.0 Y 4.73 66.61 16.16 150.0 Y 4.75 66.39 15.97 0.00 150.0 ±9 AAA 99pc duty cycle) Y 5.25 66.37 15.93 150.0 10534- AAA 99pc duty cycle) Y 5.25 66.71 16.24 150.0 Y 5.33 66.88 16.31 150.0 Y 5.33 66.88 16.31 150.0 X 5.24 66.66 16.14 150.0 Y 5.33 66.88 16.31 150.0 X 5.24 66.66 16.10 0.00 150.0 ±9 AAA 99pc duty cycle) Y 5.31 66.60 16.10 0.00 150.0 ±9 Y 5.32 66.68 16.13 150.0 X 5.24 66.68 16.13 150.0 X 5.24 66.69 16.10 0.00 150.0 ±9 X 5.25 66.61 16.10 0.00 150.0 ±9 X 5.25 66.61 16.10 0.00 150.0 ±9 X 5.25 66.61 16.10 0.00 150.0 ±9 X 5.25 66.61 16.10 0.00 150.0 ±9 X 5.25 66.61 16.10 0.00 150.0 ±9 X 5.25 66.61 16.10 0.00 150.0 ±9 X 5.25 66.61 16.10 0.00 150.0 ±9 X 5.25 66.61 16.10 0.00 150.0 ±9 X 5.25 66.61 16.10 0.00 150.0 ±9 X 5.25 66.61 16.10 0.00 150.0 ±9 X 5.26 66.66 16.17 0.00 150.0 ±9 X 5.27 66.81 16.26 150.0 X 5.28 66.62 16.12 150.0 X 5.28 66.62 16.12 150.0 X 5.28 66.62 16.12 150.0 X 5.28 66.62 16.12 150.0 X 5.28 66.62 16.12 150.0 X 5.29 66.66 16.17 0.00 150.0 ±9				4.65	66.32				
Tele		IEEE 802.11ac WiFi (20MHz, MCS6, 99pc duty cycle)	Х	4.71	66.48		0.00		± 9.6 %
Teel Roc. Teel			ŢΥ	4.73	66.71	16.20		150.0	
10532- AAA 99pc duty cycle) Y 4.58 66.56 16.14 150.0			Z						·
10533- IEEE 802.11ac WiFi (20MHz, MCS8, AAA 99pc duty cycle)		IEEE 802.11ac WiFi (20MHz, MCS7, 99pc duty cycle)	X				0.00		± 9.6 %
10533- IEEE 802.11ac WiFi (20MHz, MCS8, AAA 99pc duty cycle)			Y	4.58	66.56	16.14		150.0	
10533- IEEE 802.11ac WiFi (20MHz, MCS8, AAA 99pc duty cycle)	<u>.</u>		Z						
Tele		IEEE 802.11ac WiFi (20MHz, MCS8, 99pc duty cycle)					0.00		± 9.6 %
Total			Y	4.73	66.61	16.16		150.0	
Tele			Z						
10535- IEEE 802.11ac WiFi (40MHz, MCS1, AAA 99pc duty cycle) Y 5.33 66.88 16.31 150.0 ± 9 10536- AAA 99pc duty cycle) Y 5.18 66.65 16.10 0.00 150.0 ± 9 10537- AAA 99pc duty cycle) Y 5.25 66.81 16.26 150.0 150.0 ± 9 10538- AAA 99pc duty cycle) Y 5.25 66.69 16.10 0.00 150.0 ± 9 10538- AAA 99pc duty cycle) Y 5.36 66.69 16.17 0.00 150.0 ± 9 10540- AAA 99pc duty cycle) Y 5.36 66.62 16.12 150.0 10540- AAA 1		IEEE 802.11ac WiFi (40MHz, MCS0, 99pc duty cycle)	Х				0.00		± 9.6 %
10535- IEEE 802.11ac WiFi (40MHz, MCS1, X 5.31 66.70 16.14 0.00 150.0 ± 9			Y	5.25	66.71	16.24		150.0	
10535- AAA 99pc duty cycle) Y 5.33 66.88 16.31 150.0 Z 5.26 66.68 16.13 150.0 10536- AAA 99pc duty cycle) Y 5.19 66.84 16.27 150.0 Z 5.12 66.60 16.07 150.0 Z 5.12 66.60 16.07 150.0 Z 5.12 66.60 150.0 Z 5.12 66.61 150.0 Z 5.12 66.63 16.10 0.00 150.0 Z 5.12 66.60 150.0 Z 5.12 66.60 150.0 AAA 99pc duty cycle) Y 5.25 66.81 16.26 150.0 Z 5.19 66.58 16.06 150.0 Z 5.19 66.58 16.06 150.0 Y 5.25 66.81 16.26 150.0 Y 5.25 66.81 16.26 150.0 Z 5.19 66.58 16.06 150.0 Z 5.19 66.58 16.06 150.0 Z 5.19 66.58 16.06 150.0 AAA 99pc duty cycle) Y 5.26 66.69 16.17 0.00 150.0 ±9. Y 5.36 66.87 16.33 150.0 Z 5.28 66.62 16.12 150.0 AAA 99pc duty cycle) Y 5.27 66.85 16.34 150.0			Z						
10536- IEEE 802.11ac WiFi (40MHz, MCS2, AAA 99pc duty cycle) X 5.18 66.65 16.10 0.00 150.0 ± 9.		IEEE 802.11ac WiFi (40MHz, MCS1, 99pc duty cycle)	Х				0.00		± 9.6 %
10536- IEEE 802.11ac WiFi (40MHz, MCS2, AAA 99pc duty cycle) X 5.18 66.65 16.10 0.00 150.0 ± 9.			Y	5.33	66.88	16.31		150.0	
10536- AAA 1EEE 802.11ac WiFi (40MHz, MCS2, AAA 16.10 150.0									
10537- IEEE 802.11ac WiFi (40MHz, MCS3, X 5.24 66.63 16.10 0.00 150.0 ± 9.		IEEE 802.11ac WiFi (40MHz, MCS2, 99pc duty cycle)					0.00		± 9.6 %
10537- IEEE 802.11ac WiFi (40MHz, MCS3, X 5.24 66.63 16.10 0.00 150.0 ± 9.			Y	5.19	66.84	16.27		150.0	
10537- AAA 99pc duty cycle) Y 5.25 66.81 16.26 150.0 Z 5.19 66.58 16.06 150.0 10538- AAA 99pc duty cycle) Y 5.36 66.87 16.33 150.0 Z 5.28 66.62 16.12 150.0 Z 5.28 66.62 16.12 150.0 Z 5.28 66.62 16.12 150.0 Y 5.26 66.66 16.17 0.00 150.0 Z 5.27 66.85 16.34 150.0									
10538- IEEE 802.11ac WiFi (40MHz, MCS4, X 5.35 66.69 16.17 0.00 150.0 ± 9.		IEEE 802.11ac WiFi (40MHz, MCS3, 99pc duty cycle)	X				0.00		± 9.6 %
10538- IEEE 802.11ac WiFi (40MHz, MCS4, X 5.35 66.69 16.17 0.00 150.0 ± 9.			Y	5.25	66.81	16.26		150.0	· · · · · · · · · · · · · · · · · · ·
10538- AAA See Solution See Solu									
10540- AAA 1EEE 802.11ac WiFi (40MHz, MCS6, X 5.26 66.66 16.17 0.00 150.0 ± 9.		IEEE 802.11ac WiFi (40MHz, MCS4, 99pc duty cycle)	Х				0.00		± 9.6 %
10540- AAA 1EEE 802.11ac WiFi (40MHz, MCS6, X 5.26 66.66 16.17 0.00 150.0 ± 9.			Υ	5.36	66.87	16.33		150.0	
10540- AAA									
Y 5.27 66.85 16.34 150.0		IEEE 802.11ac WiFi (40MHz, MCS6, 99pc duty cycle)					0.00		± 9.6 %
100.0	277		Y	5.27	66.85	16 34		150.0	
Z 5.21 66.63 16.14 150.0			ż	5.21	66.63	16.14			

10541- AAA	IEEE 802.11ac WiFi (40MHz, MCS7, 99pc duty cycle)	Х	5.23	66.53	16.10	0.00	150.0	± 9.6 %
	Sopo daty Gyoloj	Y	5.24	66.71	16.26		150.0	
		Ż	5.18	66.49	16.06		150.0	
10542- AAA	IEEE 802.11ac WiFi (40MHz, MCS8, 99pc duty cycle)	X	5.39	66.62	16.16	0.00	150.0	± 9.6 %
		Y	5.40	66.79	16.32		150.0	
		Z	5.34	66.57	16.12		150.0	
10543- AAA	IEEE 802.11ac WiFi (40MHz, MCS9, 99pc duty cycle)	Х	5.48	66.66	16.19	0.00	150.0	± 9.6 %
		Y	5.49	66.83	16.36		150.0	
		Z	5.42	66.63	16.18	ı	150.0	
10544- AAA	IEEE 802.11ac WiFi (80MHz, MCS0, 99pc duty cycle)	Х	5.54	66.65	16.07	0.00	150.0	± 9.6 %
		Y	5.55	66.80	16.22		150.0	
		Z	5.50	66.61	16.04		150.0	
10545- AAA	IEEE 802.11ac WiFi (80MHz, MCS1, 99pc duty cycle)	Х	5.76	67.11	16.24	0.00	150.0	± 9.6 %
		Υ	5.77	67.28	16.40		150.0	
		Z	5.71	67.07	16.23		150.0	
10546- AAA	IEEE 802.11ac WiFi (80MHz, MCS2, 99pc duty cycle)	X	5.63	66.91	16.16	0.00	150.0	± 9.6 %
		Y	5.64	67.07	16.32		150.0	
		Z	5.57	66.84	16.12		150.0	
10547- AAA	IEEE 802.11ac WiFi (80MHz, MCS3, 99pc duty cycle)	Х	5.72	67.00	16.20	0.00	150.0	±9.6 %
		Y	5.72	67.16	16.35		150.0	
		Z	5.65	66.88	16.14		150.0	
10548- AAA	IEEE 802.11ac WiFi (80MHz, MCS4, 99pc duty cycle)	X	6.07	68.22	16.78	0.00	150.0	± 9.6 %
		Υ	6.08	68.42	16.96		150.0	
		Z	5.98	68.06	16.70		150.0	
10550- AAA	IEEE 802.11ac WiFi (80MHz, MCS6, 99pc duty cycle)	X	5.65	66.89	16.16	0.00	150.0	± 9.6 %
		Υ	5.66	67.05	16.31		150.0	
		Z	5.60	66.86	16.14		150.0	
10551- AAA	IEEE 802.11ac WiFi (80MHz, MCS7, 99pc duty cycle)	X	5.65	66.93	16.14	0.00	150.0	± 9.6 %
		Y	5.66	67.09	16.29		150.0	
		Z	5.60	66.87	16.11		150.0	
10552- AAA	IEEE 802.11ac WiFi (80MHz, MCS8, 99pc duty cycle)	Х	5.56	66.71	16.04	0.00	150.0	± 9.6 %
		Υ	5.57	66.86	16.19		150.0	
		Z	5.51	66.66	16.01		150.0	
10553- AAA	IEEE 802.11ac WiFi (80MHz, MCS9, 99pc duty cycle)	Х	5.65	66.77	16.10	0.00	150.0	± 9.6 %
		Υ	5.66	66.92	16.25		150.0	<u> </u>
		Z	5.60	66.70	16.07	 	150.0	<u> </u>
10554- AAA	IEEE 1602.11ac WiFi (160MHz, MCS0, 99pc duty cycle)	X	5.95	67.04	16.18	0.00	150.0	± 9.6 %
		Y	5.96	67.19	16.31		150.0	
		Z	5.91	66.99	16.15	ļ	150.0	
10555- AAA	IEEE 1602.11ac WiFi (160MHz, MCS1, 99pc duty cycle)	X	6.09	67.37	16.32	0.00	150.0	± 9.6 %
		Y	6.11	67.53	16.46	ļ	150.0	1
10556-	IEEE 1602.11ac WiFi (160MHz, MCS2,	Z X	6.05 6.11	67.32 67.40	16.29 16.33	0.00	150.0 150.0	± 9.6 %
AAA	99pc duty cycle)	 ,	0.40	07.50	40.47	1	450.0	-
		Y	6.12	67.56	16.47	-	150.0	
10		Z	6.07	67.36	16.30	1000	150.0	1000
10557- AAA	IEEE 1602.11ac WiFi (160MHz, MCS3, 99pc duty cycle)	X	6.08	67.33	16.31	0.00	150.0	± 9.6 %
		Y	6.09	67.48	16.45	ļ	150.0	ļ
		Z	6.03	67.26	16.27	1	150.0	l

10558- AAA	IEEE 1602.11ac WiFi (160MHz, MCS4, 99pc duty cycle)	X	6.14	67.52	16.42	0.00	150.0	± 9.6 %
		Y	6.15	67.67	16.56	 	150.0	
		Z	6.09	67.43	16.37		150.0	-
10560- AAA	IEEE 1602.11ac WiFi (160MHz, MCS6, 99pc duty cycle)	X	6.13	67.34	16.37	0.00	150.0	± 9.6 %
<u> </u>		Υ	6.14	67.49	16.51		150.0	
40004		Z	6.07	67.26	16.33		150.0	
10561- AAA	IEEE 1602.11ac WiFi (160MHz, MCS7, 99pc duty cycle)	X	6.05	67.31	16.39	0.00	150.0	± 9.6 %
<u> </u>		Υ	6.06	67.47	16.54	ļ	150.0	
10562-	IEEE 1602.11ac WiFi (160MHz, MCS8,	Z	6.00	67,24	16.36		150.0	
AAA	99pc duty cycle)	X	6.21	67.80	16.64	0.00	150.0	± 9.6 %
		Y	6.22	67.97	16.79	<u> </u>	150.0	
10563-	JEEE 4000 44 MEE! (400) H	Z	6.14	67.67	16.57		150.0	
AAA	IEEE 1602.11ac WiFi (160MHz, MCS9, 99pc duty cycle)	Х	6.60	68.52	16.95	0.00	150.0	± 9.6 %
		Y	6.61	68.70	17.11		150.0	
10564	JEET 000 44 - WITH 0 4 OUT 1700 -	Z	6.44	68.18	16.78		150.0	
10564- AAA	IEEE 802.11g WiFi 2.4 GHz (DSSS- OFDM, 9 Mbps, 99pc duty cycle)	X	4.98	66.92	16.42	0.46	150.0	± 9.6 %
	 	Y	4.99	67.12	16.60		150.0	
10565-	1000 44. 1400 0 4 5 1 1 1 1 1 1 1 1 1 1 1 1 1 1 1 1 1 1	Z	4.93	66.90	16.38		150.0	
AAA	IEEE 802.11g WiFi 2.4 GHz (DSSS- OFDM, 12 Mbps, 99pc duty cycle)	X	5.22	67.37	16.73	0.46	150.0	± 9.6 %
		Υ	5.23	67.55	16.90	L. "	150.0	
40500	IFFE OOD AL MITTIE A COLUMN	Z	5.16	67.34	16.69		150.0	
10566- AAA	IEEE 802.11g WiFi 2.4 GHz (DSSS- OFDM, 18 Mbps, 99pc duty cycle)	X	5.06	67.23	16.56	0.46	150.0	± 9.6 %
		_ Y	5.06	67.43	16.74		150.0	_
40507		Z	4.99	67.19	16.51		150.0	
10567- AAA	IEEE 802.11g WiFi 2.4 GHz (DSSS- OFDM, 24 Mbps, 99pc duty cycle)	X	5.08	67.57	16.87	0.46	150.0	± 9.6 %
		Υ	5.08	67.74	17.03		150.0	
40500		Z	5.01	67.53	16.84		150.0	
10568- AAA	IEEE 802.11g WiFi 2.4 GHz (DSSS- OFDM, 36 Mbps, 99pc duty cycle)	X	4.98	67.03	16.35	0.46	150.0	±9.6 %
		Y	4.99	67.26	16.56		150.0	
		Z	4.91	67.01	16.31		150.0	·
10569- AAA	IEEE 802.11g WiFi 2.4 GHz (DSSS- OFDM, 48 Mbps, 99pc duty cycle)	Х	5.02	67.62	16.91	0.46	150.0	± 9.6 %
		Y	5.03	67.78	17.06		150.0	
40570	1555 000 11 000 11	Z	4.97	67.61	16.89		150.0	
10570- AAA	IEEE 802.11g WiFi 2.4 GHz (DSSS- OFDM, 54 Mbps, 99pc duty cycle)	Х	5.07	67.49	16.86	0.46	150.0	± 9.6 %
		Y	5.07	67.68	17.03		150.0	
10574	LEEE 000 441 MPELS 1	Z	5.00	67.48	16.83		150.0	
10571- AAA	IEEE 802.11b WiFi 2.4 GHz (DSSS, 1 Mbps, 90pc duty cycle)	Х	1.33	65.38	15.85	0.46	130.0	± 9.6 %
		Υ	1.37	66.42	16.66		130.0	
40570	1555	Z	1.31	65.23	15.71		130.0	
10572- AAA	IEEE 802.11b WiFi 2.4 GHz (DSSS, 2 Mbps, 90pc duty cycle)	X	1.35	65.94	16.19	0.46	130.0	± 9.6 %
		Υ	1.40	67.08	17.03		130.0	
10570	1555 000 441 1115 0 1 C	Z	1.33	65.79	16.04		130.0	
10573- AAA	IEEE 802.11b WiFi 2.4 GHz (DSSS, 5.5 Mbps, 90pc duty cycle)	Х	2.45	84.59	22.30	0.46	130.0	± 9.6 %
·		Υ	10.53	109.30	30.18		130.0	
40574	IEEE 200 441 MINISTER	Z	2.23	83.07	21.66		130.0	
10574- AAA	IEEE 802.11b WiFi 2.4 GHz (DSSS, 11 Mbps, 90pc duty cycle)	X	1.51	71.42	18.78	0.46	130.0	± 9.6 %
		Υ	1.69	74.14	20.31		130.0	
		Z	1.47	71.09	18.56			

10575- AAA	IEEE 802.11g WiFi 2.4 GHz (DSSS- OFDM, 6 Mbps, 90pc duty cycle)	Х	4.80	66.79	16.52	0.46	130.0	± 9.6 %
	or Ding o mopo, oope duty cycle)	Υ	4.80	66.99	16.70		130.0	
		Z	4.74	66.78	16.48			•
10576-	IEEE 802.11g WiFi 2.4 GHz (DSSS-					0.40	130.0	
AAA	OFDM, 9 Mbps, 90pc duty cycle)	X	4.82	66.93	16.57	0.46	130.0	± 9.6 %
		Υ	4.83	67.13	16.75		130.0	
		Z	4.77	66.93	16.54		130.0	
10577- AAA	IEEE 802.11g WiFi 2.4 GHz (DSSS- OFDM, 12 Mbps, 90pc duty cycle)	Х	5.04	67.25	16.75	0.46	130.0	± 9.6 %
		Y	5.04	67.43	16.92		130.0	
		Z	4.97	67.22	16.71		130.0	
10578- AAA	IEEE 802.11g WiFi 2.4 GHz (DSSS- OFDM, 18 Mbps, 90pc duty cycle)	Х	4.93	67.39	16.83	0.46	130.0	± 9.6 %
		Y	4.93	67.57	17.00		130.0	
		Z	4.87	67.36	16.79		130.0	
10579- AAA	IEEE 802.11g WiFi 2.4 GHz (DSSS- OFDM, 24 Mbps, 90pc duty cycle)	X	4.71	66.78	16.21	0.46	130.0	± 9.6 %
		Y	4.73	67.02	16.43		130.0	
		Z	4.65	66.73	16.16		130.0	
10580- AAA	IEEE 802.11g WiFi 2.4 GHz (DSSS- OFDM, 36 Mbps, 90pc duty cycle)	X	4.76	66.79	16.23	0.46	130.0	± 9.6 %
		Υ	4.77	67.05	16.45		130.0	
		Z	4.69	66.76	16.18		130.0	
10581- AAA	IEEE 802.11g WiFi 2.4 GHz (DSSS- OFDM, 48 Mbps, 90pc duty cycle)	Х	4.83	67.44	16.78	0.46	130.0	± 9.6 %
		Y	4.84	67.63	16.95		130.0	
		Z	4.77	67.41	16.74		130.0	
10582- AAA	IEEE 802.11g WiFi 2.4 GHz (DSSS- OFDM, 54 Mbps, 90pc duty cycle)	X	4.66	66.56	16.03	0.46	130.0	± 9.6 %
		Y	4.68	66.83	16.26		130.0	
		Z	4.59	66.51	15.97		130.0	
10583- AAA	IEEE 802.11a/h WiFi 5 GHz (OFDM, 6 Mbps, 90pc duty cycle)	Х	4.80	66.79	16.52	0.46	130.0	± 9.6 %
	insperior and open an	Y	4.80	66.99	16.70		130.0	
		Ż	4.74	66.78	16.48		130.0	
10584- AAA	IEEE 802.11a/h WiFi 5 GHz (OFDM, 9 Mbps, 90pc duty cycle)	X	4.82	66.93	16.57	0.46	130.0	± 9.6 %
		Y	4.83	67.13	16.75		130.0	
		Ż	4.77	66.93	16.54		130.0	
10585- AAA	IEEE 802.11a/h WiFi 5 GHz (OFDM, 12 Mbps, 90pc duty cycle)	X	5.04	67.25	16.75	0.46	130.0	± 9.6 %
		TY	5.04	67.43	16.92		130.0	
		Z	4.97	67.22	16.71	1	130.0	
10586- AAA	IEEE 802.11a/h WiFi 5 GHz (OFDM, 18 Mbps, 90pc duty cycle)	X	4.93	67.39	16.83	0.46	130.0	± 9.6 %
		Y	4.93	67.57	17.00		130.0	
		Z	4.87	67.36	16.79		130.0	1
10587- AAA	IEEE 802.11a/h WiFi 5 GHz (OFDM, 24 Mbps, 90pc duty cycle)	Х	4.71	66.78	16.21	0.46	130.0	±9.6 %
····		Y	4.73	67.02	16.43		130.0	
		Z	4.65	66.73	16.16		130.0	
10588- AAA	IEEE 802.11a/h WiFi 5 GHz (OFDM, 36 Mbps, 90pc duty cycle)	X	4.76	66.79	16.23	0.46	130.0	± 9.6 %
		Υ	4.77	67.05	16.45		130.0	
		Z	4.69	66.76	16.18		130.0	
10589- AAA	IEEE 802.11a/h WiFi 5 GHz (OFDM, 48 Mbps, 90pc duty cycle)	X	4.83	67.44	16.78	0.46	130.0	± 9.6 %
<u></u>	1 - 1 - 1 - 1 - 1 - 1 - 1 - 1 - 1 - 1 -	Y	4.84	67.63	16.95	1	130.0	
		Z	4.77	67.41	16.74		130.0	
10590- AAA	IEEE 802.11a/h WiFi 5 GHz (OFDM, 54 Mbps, 90pc duty cycle)	X	4.66	66.56	16.03	0.46	130.0	± 9.6 %
AAA	,	L				· · · · · · · · · · · · · · · · · · ·	4	
7000		Y	4.68	66.83	16.26		130.0	

Certificate No: ES3-3213_Feb17

10591- AAA	IEEE 802.11n (HT Mixed, 20MHz, MCS0, 90pc duty cycle)	X	4.94	66.84	16.61	0.46	130.0	± 9.6 %
7001	mode, sope daty cycle)	Y	105	67.00	40.70	 	1000	
		Z	4.95 4.89	67.02 66.83	16.78 16.58	 	130.0	ļ
10592- AAA	IEEE 802.11n (HT Mixed, 20MHz, MCS1, 90pc duty cycle)	X	5.11	67.18	16.74	0.46	130.0 130.0	± 9.6 %
		Y	5.11	67.36	16.91		130.0	
		Z	5.05	67.16	16.71		130.0	ļ
10593- AAA	IEEE 802.11n (HT Mixed, 20MHz, MCS2, 90pc duty cycle)	Х	5.04	67.12	16.64	0.46	130.0	± 9.6 %
		Y	5.04	67.31	16.81		130.0	
10594-	IEEE 000 44- (UT ME 1 001 W)	Z	4.97	67.08	16.60		130.0	
AAA	IEEE 802.11n (HT Mixed, 20MHz, MCS3, 90pc duty cycle)	X	5.09	67.26	16.77	0.46	130.0	± 9.6 %
		<u> </u>	5.09	67.44	16.95		130.0	
10595-	IEEE 802.11n (HT Mixed, 20MHz,	Z	5.02	67.24	16.74		130.0	
AAA	MCS4, 90pc duty cycle)		5.06	67.23	16.68	0.46	130.0	± 9.6 %
		Y	5.07	67.42	16.86		130.0	
10596-	IEEE 802.11n (HT Mixed, 20MHz,	Z	4.99 5.00	67.20	16.64	0.40	130.0	
AAA	MCS5, 90pc duty cycle)	Y		67.23	16.68	0.46	130.0	± 9.6 %
		Z	5.01 4.93	67.44	16.87		130.0	
10597-	IEEE 802.11n (HT Mixed, 20MHz,	$\frac{2}{x}$	4.95	67.20 67.15	16.65 16.58	0.40	130.0	1000
AAA	MCS6, 90pc duty cycle)	Ŷ	4.96	67.36	16.58	0.46	130.0	± 9.6 %
		Z	4.88	67.11	16.77		130.0	
10598- AAA	IEEE 802.11n (HT Mixed, 20MHz, MCS7, 90pc duty cycle)	X	4.92	67.37	16.82	0.46	130.0 130.0	± 9.6 %
		Y	4.93	67.55	16.99		130.0	
		Z	4.86	67.32	16.78		130.0	
10599- AAA	IEEE 802.11n (HT Mixed, 40MHz, MCS0, 90pc duty cycle)	X	5.62	67.44	16.83	0.46	130.0	± 9.6 %
		Y	5.62	67.59	16.99		130.0	
		Z	5.57	67.41	16.81		130.0	
10600- AAA	IEEE 802.11n (HT Mixed, 40MHz, MCS1, 90pc duty cycle)	Х	5.83	68.08	17.13	0.46	130.0	± 9.6 %
		Υ	5.83	68.26	17.31		130.0	
		Z	5.75	67.98	17.08		130.0	·
10601- AAA	IEEE 802.11n (HT Mixed, 40MHz, MCS2, 90pc duty cycle)	X	5.67	67.70	16.95	0.46	130.0	± 9.6 %
		Y	5.68	67.87	17.12		130.0	
40000	TERROOF AND AND AND AND AND AND AND AND AND AND	Z	5.61	67.65	16.92		130.0	
10602- AAA	IEEE 802.11n (HT Mixed, 40MHz, MCS3, 90pc duty cycle)	X	5.76	67.70	16.88	0.46	130.0	± 9.6 %
		Y	5.77	67.88	17.05		130.0	
10603-	IEEE 802 14n /UT Missal 40MU	Z	5.71	67.69	16.87		130.0	
AAA	IEEE 802.11n (HT Mixed, 40MHz, MCS4, 90pc duty cycle)	X	5.83	67.96	17.13	0.46	130.0	± 9.6 %
		Y	5.84	68.14	17.30		130.0	
10604-	IEEE 802.11n (HT Mixed, 40MHz,	Z	5.78	67.93	17.11		130.0	
AAA	MCS5, 90pc duty cycle)	X	5.62	67.40	16.84	0.46	130.0	± 9.6 %
		$\frac{1}{Z}$	5.63	67.56	17.00		130.0	·· ·
10605- AAA	IEEE 802.11n (HT Mixed, 40MHz, MCS6, 90pc duty cycle)	X	5.57 5.75	67.37 67.79	16.81 17.04	0.46	130.0 130.0	± 9.6 %
		Y	5.76	67.98	17.22	· -	130.0	
		Z	5.71	67.80	17.04		130.0	
10606- AAA	IEEE 802.11n (HT Mixed, 40MHz, MCS7, 90pc duty cycle)	X	5.50	67.17	16.59	0.46	130.0	± 9.6 %
		Y	5.51	67.36	16.78		130.0	
			0.01	01.00	1 (1.71)		73(1) 1	

10607- AAA	IEEE 802.11ac WiFi (20MHz, MCS0, 90pc duty cycle)	X	4.77	66.11	16.20	0.46	130.0	± 9.6 %
		Y	4.78	66.31	16.38		130.0	
		Z	4.72	66.10	16.17		130.0	
10608- AAA	IEEE 802.11ac WiFi (20MHz, MCS1, 90pc duty cycle)	X	4.97	66.53	16.37	0.46	130.0	± 9.6 %
		Y	4.98	66.73	16.55		130.0	
		Z	4.91	66.51	16.34		130.0	
10609- AAA	IEEE 802.11ac WiFi (20MHz, MCS2, 90pc duty cycle)	Х	4.86	66.39	16.22	0.46	130.0	± 9.6 %
		Y	4.87	66.61	16.41		130.0	
40040		Z	4.80	66.37	16.19		130.0	
10610- AAA	IEEE 802.11ac WiFi (20MHz, MCS3, 90pc duty cycle)	X	4.91	66.54	16.37	0.46	130.0	± 9.6 %
		Y	4.92	66.75	16.55		130.0	
10011	1777	Z	4.85	66.52	16.34		130.0	
10611- AAA	IEEE 802.11ac WiFi (20MHz, MCS4, 90pc duty cycle)	X	4.83	66.37	16.24	0.46	130.0	± 9.6 %
		Y	4.84	66.58	16.42		130.0	
40040	IFFE 000 44 THE COLUMN	Z	4.77	66.34	16.20		130.0	
10612- AAA	IEEE 802.11ac WiFi (20MHz, MCS5, 90pc duty cycle)	X	4.85	66.53	16.28	0.46	130.0	± 9.6 %
		Y	4.86	66.77	16.48		130.0	<u></u>
		Z	4.78	66.50	16.25		130.0	
10613- AAA	IEEE 802.11ac WiFi (20MHz, MCS6, 90pc duty cycle)	X	4.86	66.45	16.19	0.46	130.0	± 9.6 %
		Y	4.87	66.68	16.39		130.0	
		Z	4.79	66.40	16.14		130.0	
10614- AAA	IEEE 802.11ac WiFi (20MHz, MCS7, 90pc duty cycle)	X	4.79	66.59	16.39	0.46	130.0	± 9.6 %
		Y	4.80	66.80	16.57		130.0	
		Z	4.72	66.55	16.34		130.0	
10615- AAA	IEEE 802.11ac WiFi (20MHz, MCS8, 90pc duty cycle)	Х	4.84	66.22	16.03	0.46	130.0	± 9.6 %
		Υ	4.85	66.46	16.24		130.0	
		Z	4.77	66.19	15.99		130.0	
10616- AAA	IEEE 802.11ac WiFi (40MHz, MCS0, 90pc duty cycle)	X	5.43	66.66	16.42	0.46	130.0	± 9.6 %
		Y	5.44	66.83	16.58		130.0	
		Z	5.38	66.62	16.39		130.0	
10617- AAA	IEEE 802.11ac WiFi (40MHz, MCS1, 90pc duty cycle)	X	5.49	66.80	16.46	0.46	130.0	± 9.6 %
		Υ	5.50	66.99	16.63		130.0	
		Z	5.45	66.83	16.47		130.0	
10618- AAA	IEEE 802.11ac WiFi (40MHz, MCS2, 90pc duty cycle)	X	5.38	66.84	16.49	0.46	130.0	± 9.6 %
		Υ	5.39	67.01	16.65		130.0	
		Z	5.33	66.80	16.47		130.0	
10619- AAA	IEEE 802.11ac WiFi (40MHz, MCS3, 90pc duty cycle)	X	5.41	66.69	16.36	0.46	130.0	± 9.6 %
		Υ	5.42	66.88	16.53		130.0	
		Z	5.36	66.66	16.34		130.0	
10620- AAA	IEEE 802.11ac WiFi (40MHz, MCS4, 90pc duty cycle)	X	5.51	66.76	16.45	0.46	130.0	± 9.6 %
		Υ	5.52	66.94	16.61		130.0	
		Z	5.45	66.69	16.40		130.0	
10621- AAA	IEEE 802.11ac WiFi (40MHz, MCS5, 90pc duty cycle)	Х	5.49	66.80	16.57	0.46	130.0	± 9.6 %
		Y	5.49	66.95	16.72		130.0	
		Z	5.43	66.76	16.55		130.0	
10622- AAA	IEEE 802.11ac WiFi (40MHz, MCS6, 90pc duty cycle)	Х	5.50	66.97	16.65	0.46	130.0	± 9.6 %
		Υ	5.51	67.14	16.81		130.0	
		Z	5.46	66.96	16.64	1	130.0	1

10623- AAA	IEEE 802.11ac WiFi (40MHz, MCS7, 90pc duty cycle)	X	5.38	66.52	16.31	0.46	130.0	± 9.6 %
		Υ	5.39	66.70	16.48	<u> </u>	130.0	
		Z	5.33	66.49	16.29		130.0	
10624- AAA	IEEE 802.11ac WiFi (40MHz, MCS8, 90pc duty cycle)	Х	5.58	66.73	16.48	0.46	130.0	± 9.6 %
		Υ	5.59	66.90	16.64		130.0	
		Z	5.52	66.69	16.46		130.0	<u> </u>
10625- AAA	IEEE 802.11ac WiFi (40MHz, MCS9, 90pc duty cycle)	X	6.03	67.94	17.14	0.46	130.0	± 9.6 %
		Υ	6.04	68.15	17.32		130.0	
40000		Z	5.94	67.84	17.08		130.0	
10626- AAA	IEEE 802.11ac WiFi (80MHz, MCS0, 90pc duty cycle)	X	5.70	66.70	16.37	0.46	130.0	± 9.6 %
		Y	5.71	66.85	16.51		130.0	
40007	7555 000 44 NUTL (000 III)	Z	5.66	66.67	16.35		130.0	
10627- AAA	IEEE 802.11ac WiFi (80MHz, MCS1, 90pc duty cycle)	X	5.98	67.34	16.65	0.46	130.0	± 9.6 %
		Y	5.99	67.51	16.80		130.0	
40000	IEEE 000 44	Z	5.93	67.32	16.64		130.0	
10628- AAA	IEEE 802.11ac WiFi (80MHz, MCS2, 90pc duty cycle)	X	5.76	66.88	16.35	0.46	130.0	±9.6 %
		Υ	5.78	67.04	16.51		130.0	
10000	LEER OOD ALL	Z	5.72	66.82	16.32		130.0	
10629- AAA	IEEE 802.11ac WiFi (80MHz, MCS3, 90pc duty cycle)	X	5.85	66.94	16.38	0.46	130.0	± 9.6 %
		Υ	5.86	67.11	16.54		130.0	
		Z	5.81	66.93	16.37		130.0	1
10630- AAA	IEEE 802.11ac WiFi (80MHz, MCS4, 90pc duty cycle)	Х	6.47	68.96	17.39	0.46	130.0	± 9.6 %
		Υ	6.50	69.20	17.59		130.0	
		Z	6.37	68.78	17.30		130.0	
10631- AAA	IEEE 802.11ac WiFi (80MHz, MCS5, 90pc duty cycle)	X	6.25	68.39	17.28	0.46	130.0	± 9.6 %
		Y	6.25	68.53	17.42		130.0	
10000		Z	6.15	68.22	17.20		130.0	
10632- AAA	IEEE 802.11ac WiFi (80MHz, MCS6, 90pc duty cycle)	X	5.93	67.33	16.77	0.46	130.0	± 9.6 %
		Y	5.93	67.47	16.90		130.0	
10000		Z	5.89	67.32	16.77		130.0	
10633- AAA	IEEE 802.11ac WiFi (80MHz, MCS7, 90pc duty cycle)	X	5.83	67.02	16.45	0.46	130.0	± 9.6 %
· ·		Y	5.83	67.17	16.59		130.0	
40004	1555 000 44 1145 40 1145	Z	5.76	66.93	16.40		130.0	
10634- AAA	IEEE 802.11ac WiFi (80MHz, MCS8, 90pc duty cycle)	Х	5.80	67.01	16.50	0.46	130.0	± 9.6 %
		Y	5.81	67.15	16.64		130.0	
10635-		Z	5.75	66.94	16.47		130.0	
AAA	IEEE 802.11ac WiFi (80MHz, MCS9, 90pc duty cycle)	X	5.71	66.44	15.97	0.46	130.0	± 9.6 %
		Y	5.72	66.63	16.15		130.0	
10636-	IFFE 4000 44 - 1400 111	Z	5.64	66.35	15.92		130.0	
AAA	IEEE 1602.11ac WiFi (160MHz, MCS0, 90pc duty cycle)	X	6.12	67.11	16.48	0.46	130.0	± 9.6 %
		Y	6.13	67.25	16.62	<u>-</u>	130.0	
10637- AAA	IEEE 1602.11ac WiFi (160MHz, MCS1, 90pc duty cycle)	Z X	6.09 6.30	67.07 67.52	16.46 16.67	0.46	130.0 130.0	± 9.6 %
•		Y	6.31	67.60	10.04		400.0	
		Z	6.26	67.68	16.81		130.0	
10638-	IEEE 1602.11ac WiFi (160MHz, MCS2,	$\frac{1}{x}$	6.30	67.49	16.65	0.40	130.0	
AAA	90pc duty cycle)	Ŷ		67.50	16.63	0.46	130.0	± 9.6 %
			6.31	67.65	16.78		130.0	
	<u> </u>	Z	6.26	67.46	16.61		130.0	

10639- AAA	IEEE 1602.11ac WiFi (160MHz, MCS3,	X	6.28	67.46	16.65	0.46	130.0	± 9.6 %
/V-V-1	90pc duty cycle)	Y	6.00	07.50	40.70		100.0	
		Z	6.28 6.23	67.59	16.79		130.0	
10640-	IEEE 1602.11ac WiFi (160MHz, MCS4,	X		67.38	16.62	0.40	130.0	
AAA	90pc duty cycle)		6.30	67.54	16.64	0.46	130.0	± 9.6 %
		Υ	6.31	67.70	16.79		130.0	
		Z	6.24	67.43	16.59		130.0	
10641- AAA	IEEE 1602.11ac WiFi (160MHz, MCS5, 90pc duty cycle)	Х	6.31	67.32	16.55	0.46	130.0	± 9.6 %
		Y	6.32	67.48	16.70		130.0	
		Z	6.28	67.31	16.54		130.0	
10642- AAA	IEEE 1602.11ac WiFi (160MHz, MCS6, 90pc duty cycle)	Х	6.36	67.59	16.84	0.46	130.0	± 9.6 %
		Y	6.36	67.71	16.97		130.0	
		Z	6.31	67.52	16.81		130.0	
10643- AAA	IEEE 1602.11ac WiFi (160MHz, MCS7, 90pc duty cycle)	X	6.20	67.31	16.61	0.46	130.0	± 9.6 %
		Y	6.21	67.47	16.77		130.0	
		Z	6.16	67.26	16.58		130.0	
10644- AAA	IEEE 1602.11ac WiFi (160MHz, MCS8, 90pc duty cycle)	Х	6.42	67.97	16.97	0.46	130.0	±9.6 %
		Ÿ	6.43	68.15	17.13		130.0	
		Z	6.34	67.82	16.88		130.0	
10645- AAA	IEEE 1602.11ac WiFi (160MHz, MCS9, 90pc duty cycle)	Х	6.93	69.02	17.44	0.46	130.0	± 9.6 %
		Y	6.97	69.27	17.65		130.0	
		Z	6.82	68.81	17.34		130.0	
10646- AAC	LTE-TDD (SC-FDMA, 1 RB, 5 MHz, QPSK, UL Subframe=2,7)	X	47.20	124.94	41.34	9.30	60.0	± 9.6 %
		Y	100.00	143.87	46.72		60.0	
		Z	42.87	123.31	40.85		60.0	
10647- AAB	LTE-TDD (SC-FDMA, 1 RB, 20 MHz, QPSK, UL Subframe=2,7)	Х	47.80	126.16	41.84	9.30	60.0	± 9.6 %
		Υ	100.00	144.94	47.17		60.0	
		Z	42.80	124.20	41.27	1	60.0	
10648- AAA	CDMA2000 (1x Advanced)	X	0.75	63.57	11.13	0.00	150.0	± 9.6 %
		Y	0.80	64.99	12.02		150.0	
		Z	0.70	63.11	10.54		150.0	

^E Uncertainty is determined using the max. deviation from linear response applying rectangular distribution and is expressed for the square of the field value.

Calibration Laboratory of Schmid & Partner Engineering AG Zeughausstrasse 43, 8004 Zurich, Switzerland





Schweizerischer Kallbrierdienst Service suisse d'étalonnage Servizio svizzero di taratura Swiss Calibration Service

Accredited by the Swiss Accreditation Service (SAS)

The Swiss Accreditation Service is one of the signatories to the EA

Multilateral Agreement for the recognition of calibration certificates

Accreditation No.: SCS 0108

Client

PC Test

Certificate No: ES3-3319_Mar17

C

CALIBRATION CERTIFICATE

Object

ES3DV3 - SN:3319

Calibration procedure(s)

QA CAL-01.v9, QA CAL-23.v5, QA CAL-25.v6
Calibration procedure for dosimetric E-field probes

BN 1

Calibration date:

March 14, 2017

This calibration certificate documents the traceability to national standards, which realize the physical units of measurements (SI). The measurements and the uncertainties with confidence probability are given on the following pages and are part of the certificate.

All calibrations have been conducted in the closed laboratory facility: environment temperature (22 ± 3)°C and humidity < 70%.

Calibration Equipment used (M&TE critical for calibration)

Primary Standards	ID	Cal Date (Certificate No.)	Scheduled Calibration
Power meter NRP	SN: 104778	06-Apr-16 (No. 217-02288/02289)	Apr-17
Power sensor NRP-Z91	SN: 103244	06-Apr-16 (No. 217-02288)	Apr-17
Power sensor NRP-Z91	SN: 103245	06-Apr-16 (No. 217-02289)	Apr-17
Reference 20 dB Attenuator	SN: S5277 (20x)	05-Apr-16 (No. 217-02293)	Арг-17
Reference Probe ES3DV2	SN: 3013	31-Dec-16 (No. ES3-3013_Dec16)	Dec-17
DAE4	SN: 660	7-Dec-16 (No. DAE4-660_Dec16)	Dec-17
Secondary Standards	ID	Check Date (in house)	Scheduled Check
Power meter E4419B	SN: GB41293874	06-Apr-16 (in house check Jun-16)	In house check: Jun-18
Power sensor E4412A	SN: MY41498087	06-Apr-16 (in house check Jun-16)	In house check: Jun-18
Power sensor E4412A	SN: 000110210	06-Apr-16 (in house check Jun-16)	In house check: Jun-18
RF generator HP 8648C	SN: US3642U01700	04-Aug-99 (in house check Jun-16)	In house check: Jun-18
Network Analyzer HP 8753E	SN: US37390585	18-Oct-01 (in house check Oct-16)	In house check: Oct-17

Name Function Signature

Calibrated by: Jeton Kastrati

Laboratory Technician

Approved by: Katja Pokovic Technical Manager

Issued: March 16, 2017

This calibration certificate shall not be reproduced except in full without written approval of the laboratory.

Certificate No: ES3-3319_Mar17

Page 1 of 38

Calibration Laboratory of Schmid & Partner Engineering AG Zeughausstrasse 43, 8004 Zurich, Switzerland





S Schweizerischer Kalibrierdienst
C Service suisse d'étalonnage
Servizio svizzero di taratura
Swiss Calibration Service

Accreditation No.: SCS 0108

Accredited by the Swiss Accreditation Service (SAS)

The Swiss Accreditation Service is one of the signatories to the EA Multilateral Agreement for the recognition of calibration certificates

Glossary:

TSL tissue simulating liquid

NORMx,y,z sensitivity in free space

ConvF sensitivity in TSL / NORMx,y,z

DCP diode compression point
CF crest factor (1/duty_cycle) of the RF signal

A, B, C, D modulation dependent linearization parameters

Polarization φ rotation around probe axis

Polarization 9 9 rotation around an axis that is in the plane normal to probe axis (at measurement center),

i.e., $\vartheta = 0$ is normal to probe axis

Connector Angle information used in DASY system to align probe sensor X to the robot coordinate system

Calibration is Performed According to the Following Standards:

 a) IEEE Std 1528-2013, "IEEE Recommended Practice for Determining the Peak Spatial-Averaged Specific Absorption Rate (SAR) in the Human Head from Wireless Communications Devices: Measurement Techniques", June 2013

b) IEC 62209-1, "Procedure to measure the Specific Absorption Rate (SAR) for hand-held devices used in close proximity to the ear (frequency range of 300 MHz to 3 GHz)", February 2005

c) IEC 62209-2, "Procedure to determine the Specific Absorption Rate (SAR) for wireless communication devices used in close proximity to the human body (frequency range of 30 MHz to 6 GHz)", March 2010

d) KDB 865664, "SAR Measurement Requirements for 100 MHz to 6 GHz"

Methods Applied and Interpretation of Parameters:

Certificate No: ES3-3319_Mar17

- NORMx,y,z: Assessed for E-field polarization θ = 0 (f ≤ 900 MHz in TEM-cell; f > 1800 MHz: R22 waveguide). NORMx,y,z are only intermediate values, i.e., the uncertainties of NORMx,y,z does not affect the E²-field uncertainty inside TSL (see below ConvF).
- NORM(f)x,y,z = NORMx,y,z * frequency_response (see Frequency Response Chart). This linearization is implemented in DASY4 software versions later than 4.2. The uncertainty of the frequency response is included in the stated uncertainty of ConvF.
- DCPx,y,z: DCP are numerical linearization parameters assessed based on the data of power sweep with CW signal (no uncertainty required). DCP does not depend on frequency nor media.
- PAR: PAR is the Peak to Average Ratio that is not calibrated but determined based on the signal characteristics
- Ax,y,z; Bx,y,z; Cx,y,z; Dx,y,z; VRx,y,z: A, B, C, D are numerical linearization parameters assessed based on the data of power sweep for specific modulation signal. The parameters do not depend on frequency nor media. VR is the maximum calibration range expressed in RMS voltage across the diode.
- ConvF and Boundary Effect Parameters: Assessed in flat phantom using E-field (or Temperature Transfer Standard for f ≤ 800 MHz) and inside waveguide using analytical field distributions based on power measurements for f > 800 MHz. The same setups are used for assessment of the parameters applied for boundary compensation (alpha, depth) of which typical uncertainty values are given. These parameters are used in DASY4 software to improve probe accuracy close to the boundary. The sensitivity in TSL corresponds to NORMx,y,z * ConvF whereby the uncertainty corresponds to that given for ConvF. A frequency dependent ConvF is used in DASY version 4.4 and higher which allows extending the validity from ± 50 MHz to ± 100 MHz
- Spherical isotropy (3D deviation from isotropy): in a field of low gradients realized using a flat phantom exposed by a patch antenna.
- Sensor Offset: The sensor offset corresponds to the offset of virtual measurement center from the probe tip (on probe axis). No tolerance required.
- Connector Angle: The angle is assessed using the information gained by determining the NORMx (no uncertainty required).

ES3DV3 -- SN:3319 March 14, 2017

Probe ES3DV3

SN:3319

Manufactured:

January 10, 2012

Calibrated:

March 14, 2017

Calibrated for DASY/EASY Systems

(Note: non-compatible with DASY2 system!)

March 14, 2017

DASY/EASY - Parameters of Probe: ES3DV3 - SN:3319

Basic Calibration Parameters

	Sensor X	Sensor Y	Sensor Z	Unc (k=2)
Norm (µV/(V/m) ²) ^A	1.07	1.07	1.12	± 10.1 %
DCP (mV) ^B	102.5	101.2	103.5	

Modulation Calibration Parameters

UID	Communication System Name		A dB	B dB√μV	С	D dB	VR mV	Unc ^t (k=2)
0	CW	Х	0.0	0.0	1.0	0.00	199.3	±3.5 %
		Y	0.0	0.0	1.0		195.9	
		Z	0.0	0.0	1.0		195.7	

Note: For details on UID parameters see Appendix.

Sensor Model Parameters

	C1 fF	C2 fF	α V ⁻¹	T1 ms.V ⁻²	T2 ms.V ⁻¹	T3 ms	T4 V ⁻²	T5 V ⁻¹	Т6
Х	70.81	508.1	35.61	29.87	3.768	5.1	0.566	0.571	1.012
Υ	67.78	484.5	35.24	29.79	3.269	5.1	1.181	0.458	1.009
Z	70.95	506.9	35.21	30.32	4.051	5.1	1.117	0.534	1.012

The reported uncertainty of measurement is stated as the standard uncertainty of measurement multiplied by the coverage factor k=2, which for a normal distribution corresponds to a coverage probability of approximately 95%.

^B Numerical linearization parameter: uncertainty not required.

A The uncertainties of Norm X,Y,Z do not affect the E2-field uncertainty inside TSL (see Pages 5 and 6).

E Uncertainty is determined using the max. deviation from linear response applying rectangular distribution and is expressed for the square of the field value.

March 14, 2017

DASY/EASY - Parameters of Probe: ES3DV3 - SN:3319

Calibration Parameter Determined in Head Tissue Simulating Media

f (MHz) ^c	Relative Permittivity ^F	Conductivity (S/m) F	ConvF X	ConvF Y	ConvF Z	Alpha ^G	Depth ^G (mm)	Unc (k=2)
750	41.9	0.89	6.76	6.76	6.76	0.52	1.48	± 12.0 %
835	41.5	0.90	6.46	6.46	6.46	0.59	1.35	± 12.0 %
1750	40.1	1.37	5.38	5.38	5.38	0.57	1.39	± 12.0 %
1900	40.0	1.40	5.20	5.20	5.20	0.80	1.13	± 12.0 %
2300	39.5	1.67	4.86	4.86	4.86	0.48	1.60	± 12.0 %
2450	39.2	1.80	4.60	4.60	4.60	0.76	1.23	± 12.0 %
2600	39.0	1.96	4.41	4.41	4.41	0.80	1.27	± 12.0 %

^c Frequency validity above 300 MHz of ± 100 MHz only applies for DASY v4.4 and higher (see Page 2), else it is restricted to ± 50 MHz. The uncertainty is the RSS of the ConvF uncertainty at calibration frequency and the uncertainty for the indicated frequency band. Frequency validity below 300 MHz is ± 10, 25, 40, 50 and 70 MHz for ConvF assessments at 30, 64, 128, 150 and 220 MHz respectively. Above 5 GHz frequency validity can be extended to ± 110 MHz.

validity can be extended to ± 110 MHz.

F At frequencies below 3 GHz, the validity of tissue parameters (ε and σ) can be relaxed to ± 10% if liquid compensation formula is applied to measured SAR values. At frequencies above 3 GHz, the validity of tissue parameters (ε and σ) is restricted to ± 5%. The uncertainty is the RSS of the CopyE uncertainty for indicated target tissue parameters.

the ConvF uncertainty for indicated target tissue parameters.

Galpha/Depth are determined during calibration. SPEAG warrants that the remaining deviation due to the boundary effect after compensation is always less than ± 1% for frequencies below 3 GHz and below ± 2% for frequencies between 3-6 GHz at any distance larger than half the probe tip diameter from the boundary.

ES3DV3- SN:3319 March 14, 2017

DASY/EASY - Parameters of Probe: ES3DV3 - SN:3319

Calibration Parameter Determined in Body Tissue Simulating Media

			•		_			
f (MHz) ^c	Relative Permittivity ^F	Conductivity (S/m) ^F	ConvF X	ConvF Y	ConvF Z	Alpha ^G	Depth ^G (mm)	Unc (k=2)
750	55.5	0.96	6.37	6.37	6.37	0.80	1.19	± 12.0 %
835	55.2	0.97	6.29	6.29	6.29	0.80	1.17	± 12.0 %
1750	53.4	1.49	5.07	5.07	5.07	0.57	1.50	± 12.0 %
1900	53.3	1.52	4.88	4.88	4.88	0.80	1.24	± 12.0 %
2300	52.9	1.81	4.62	4.62	4.62	0.80	1.21	± 12.0 %
2450	52.7	1.95	4.42	4.42	4.42	0.80	1.25	± 12.0 %
2600	52.5	2.16	4.18	4.18	4.18	0.80	1.25	± 12.0 %

^c Frequency validity above 300 MHz of ± 100 MHz only applies for DASY v4.4 and higher (see Page 2), else it is restricted to ± 50 MHz. The uncertainty is the RSS of the ConvF uncertainty at calibration frequency and the uncertainty for the indicated frequency band. Frequency validity below 300 MHz is ± 10, 25, 40, 50 and 70 MHz for ConvF assessments at 30, 64, 128, 150 and 220 MHz respectively. Above 5 GHz frequency validity can be extended to ± 110 MHz.

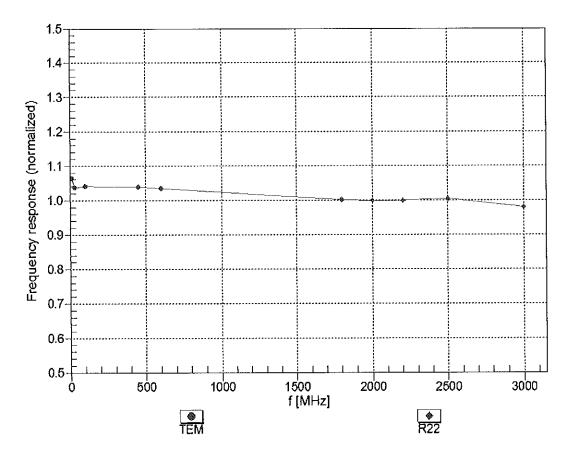
validity can be extended to ± 110 MHz.

F At frequencies below 3 GHz, the validity of tissue parameters (ε and σ) can be relaxed to ± 10% if liquid compensation formula is applied to measured SAR values. At frequencies above 3 GHz, the validity of tissue parameters (ε and σ) is restricted to ± 5%. The uncertainty is the RSS of the ConvF uncertainty for indicated target tissue parameters.

G Alpha/Depth are determined during calibration. SPEAG warrants that the remaining deviation due to the boundary effect after compensation is

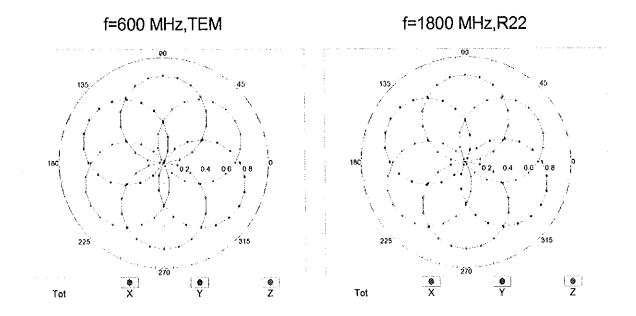
⁶ Alpha/Depth are determined during calibration. SPEAG warrants that the remaining deviation due to the boundary effect after compensation is always less than ± 1% for frequencies below 3 GHz and below ± 2% for frequencies between 3-6 GHz at any distance larger than half the probe tip diameter from the boundary.

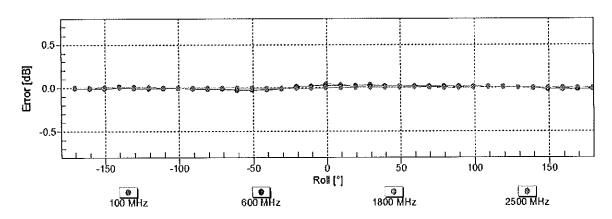
Frequency Response of E-Field (TEM-Cell:ifi110 EXX, Waveguide: R22)



Uncertainty of Frequency Response of E-field: ± 6.3% (k=2)

Receiving Pattern (ϕ), $\vartheta = 0^{\circ}$

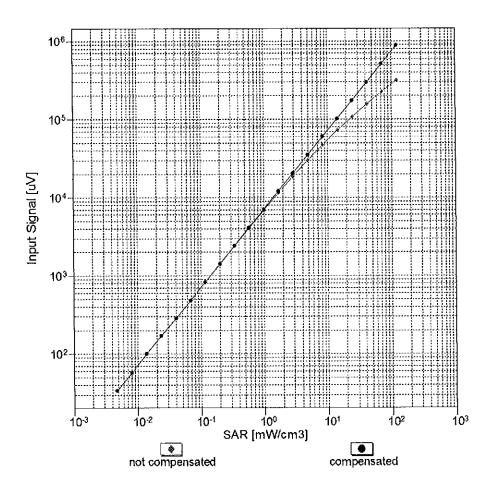


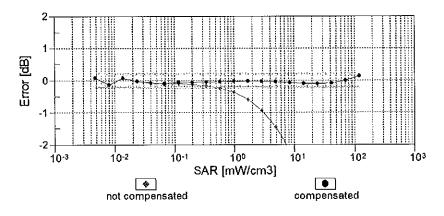


Uncertainty of Axial Isotropy Assessment: ± 0.5% (k=2)

March 14, 2017

Dynamic Range f(SAR_{head}) (TEM cell , f_{eval}= 1900 MHz)

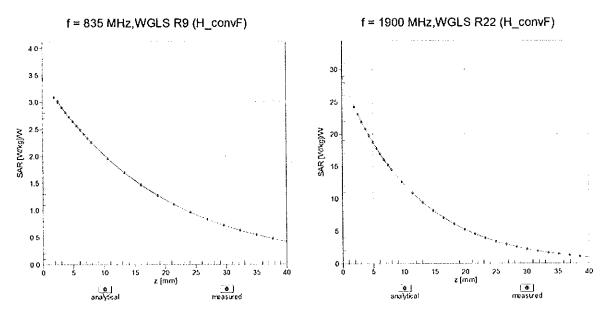




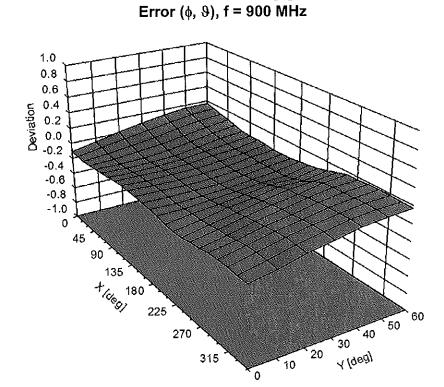
Uncertainty of Linearity Assessment: ± 0.6% (k=2)


ES3DV3- SN:3319 March 14, 2017

Conversion Factor Assessment



Deviation from Isotropy in Liquid





ES3DV3- SN:3319 March 14, 2017

DASY/EASY - Parameters of Probe: ES3DV3 - SN:3319

Other Probe Parameters

Sensor Arrangement	Triangular
Connector Angle (°)	59.3
Mechanical Surface Detection Mode	enabled
Optical Surface Detection Mode	disabled
Probe Overall Length	337 mm
Probe Body Diameter	10 mm
Tip Length	10 mm
Tip Diameter	4 mm
Probe Tip to Sensor X Calibration Point	2 mm
Probe Tip to Sensor Y Calibration Point	2 mm
Probe Tip to Sensor Z Calibration Point	2 mm
Recommended Measurement Distance from Surface	3 mm

ES3DV3-SN:3319

Appendix: Modulation Calibration Parameters

UID	Communication System Name		A dB	B dBõV	С	D dB	VR mV	Max Unc ^E (k=2)
0	CW	Х	0.00	0.00	1.00	0.00	199.3	± 3.5 %
		Y	0.00	0.00	1.00		195.9	
10010-	SAR Validation (Square, 100ms, 10ms)	Z	0.00	0.00	1.00	40.00	195.7	. 0.00/
CAA	SAR validation (Square, 100ms, 10ms)	X	9.85	81.84	20.91	10.00	25.0	± 9.6 %
		Υ	10.35	82.84	20.96		25.0	
10011		Z	9.24	80.45	20.49		25.0	
10011- CAB	UMTS-FDD (WCDMA)	Х	1.42	72.72	18.48	0.00	150.0	± 9.6 %
		Y	1.15 1.19	68.46 69.33	16.03 16.47		150.0 150.0	
10012- CAB	IEEE 802.11b WiFi 2.4 GHz (DSSS, 1 Mbps)	X	1.19	66.60	17.14	0.41	150.0	± 9.6 %
		Υ	1.35	65.41	16.14		150.0	
		Z	1.37	65.70	16.31		150.0	
10013- CAB	IEEE 802.11g WiFi 2.4 GHz (DSSS- OFDM, 6 Mbps)	Х	5.30	67.44	17.71	1.46	150.0	± 9.6 %
		Υ	5.25	67.26	17.48		150.0	
10021- DAC	GSM-FDD (TDMA, GMSK)	Z X	5.29 15.55	67.34 91.05	17.54 25.81	9.39	150.0 50.0	± 9.6 %
טאט		Y	21.52	97.05	27.50		50.0	
		Z	13.40	88.00	24.84		50.0	
10023- DAC	GPRS-FDD (TDMA, GMSK, TN 0)	X	14.67	89.87	25.47	9.57	50.0	± 9.6 %
		Υ	19.36	95.07	26.93		50.0	
		Z	12.87	87.11	24.58		50.0	
10024- DAC	GPRS-FDD (TDMA, GMSK, TN 0-1)	Х	72.67	116.69	31.50	6.56	60.0	± 9.6 %
		Y	100.00	120.97	32.15		60.0	
10025- DAC	EDGE-FDD (TDMA, 8PSK, TN 0)	Z X	31.96 17.81	103.34 101.87	28.02 38.70	12.57	60.0 50.0	± 9.6 %
<i>D</i> 7.0		Υ	13.13	92.90	34.83		50.0	
		Z	14.72	95.03	35.71		50.0	
10026- DAC	EDGE-FDD (TDMA, 8PSK, TN 0-1)	Х	18.31	99.96	34.53	9.56	60.0	± 9.6 %
		Υ	16.31	97.17	33.33		60.0	
		Z	16.55	96.65	33.14		60.0	2.2.21
10027- DAC	GPRS-FDD (TDMA, GMSK, TN 0-1-2)	X	100.00	120.78	31.24	4.80	80.0	± 9.6 %
		Y Z	100.00	119.86 120.27	30.63 31.10		80.0 80.0	
10028- DAC	GPRS-FDD (TDMA, GMSK, TN 0-1-2-3)	X	100.00	121.31	30.58	3.55	100.0	± 9.6 %
		Y	100.00	120.10	29.87		100.0	
		Z	100.00	120.31	30.21		100.0	
10029- DAC	EDGE-FDD (TDMA, 8PSK, TN 0-1-2)	X	13.74	94.06	31.43	7.80	80.0	± 9.6 %
		Y	12.10	91.11	30.13		80.0	
10030- CAA	IEEE 802.15.1 Bluetooth (GFSK, DH1)	X	12.69 100.00	91.48 120.44	30.26 31.46	5.30	70.0	± 9.6 %
		Y	100.00	119.51	30.84		70.0	
		Z	86.39	117.92	30.89		70.0	
10031- CAA	IEEE 802.15.1 Bluetooth (GFSK, DH3)	Х	100.00	124.75	30.39	1.88	100.0	± 9.6 %
		Y	100.00	122.04	29.08		100.0	
		Z	100.00	122.19	29.33		100.0	

CAA DH1) Y 16.39 95.85 27.05 70.0	10032- CAA	IEEE 802.15.1 Bluetooth (GFSK, DH5)	Χ	100.00	132.42	32.41	1.17	100.0	± 9.6 %
LEEE 802_15.1 Bluelooth (PI/4-DQPSK, DH1)			Y	100.00	127.37	30.18		100.0	
1003-									
The color of the			Х	16.06			5.30		± 9.6 %
10034- IEEE 802.15.1 Bluetooth (PI/4-DQPSK, DH3)				16.39	95.85	27.05		70.0	
CAA DH3)					90.50	25.41		70.0	
DO35- CAA DH5 DH5							1.88		± 9.6 %
10036- IEEE 802.15.1 Bluetooth (PI/I-DQPSK, DH5)					88.38			100.0	
CAA					86.60	22.76		100.0	
Tebus Canal Cana							1.17		± 9.6 %
10036- CAA									
CAA Y 19.46 98.99 28.08 70.0									
TO037-		IEEE 802.15.1 Bluetooth (8-DPSK, DH1)					5.30		± 9.6 %
10037-								70.0	
CAA Y 7.46 87.90 23.09 100.0 10038- CAA IEEE 802.15.1 Bluetcoth (8-DPSK, DH5) X 6.72 89.10 23.77 1.17 100.0 ±9.6 CAA Y 4.58 88.255 21.16 100.0 ±9.6 CAB Y 4.59 82.28 21.12 100.0 ±9.6 CAB CDMA2000 (1xRTT, RC1) X 2.88 78.08 19.66 0.00 150.0 ±9.6 CAB Y 2.19 73.41 17.38 150.0 100.0 ±9.6 CAB IS-54 / IS-136 FDD (TDMA/FDM, PI/4- X 29.89 101.32 27.42 7.78 50.0 ±9.6 CAB IS-91/EIATIA-553 FDD (FDMA, FM) X 29.89 101.32 27.42 7.78 50.0 ±9.6 10044- CAA IS-91/EIATIA-553 FDD (FDMA, FM) X 0.01 96.41 0.53 150.0 ±9.6 10049- CAA IS-91/EIATIA-553 FDD (FDMA, FM) X 10.82 81.42<									
DOUBLE CAA		IEEE 802.15.1 Bluetooth (8-DPSK, DH3)					1.88		± 9.6 %
10038-									
CAA Y 4.58 82.55 21.16 100.0 10039- CAB CDMA2000 (1xRTT, RC1) X 2.88 78.08 19.66 0.00 150.0 ± 9.6 CAB Y 2.19 73.41 17.38 150.0 ± 9.6 10042- CAB IS-54 / IS-136 FDD (TDMA/FDM, PI/4- DQPSK, Halfrate) X 29.89 101.32 27.42 7.78 50.0 ± 9.6 10042- CAB IS-54 / IS-136 FDD (FDMA/FDM, PI/4- DQPSK, Halfrate) X 29.89 101.32 27.42 7.78 50.0 ± 9.6 10044- CAA IS-91/EIA/TIA-553 FDD (FDMA, FM) X 0.01 60.00 29147. 0.00 0.00 150.0 ± 9.6 10048- CAA IS-91/EIA/TIA-553 FDD (FDMA, FM) X 0.01 60.00 29147. 0.00 0.00 150.0 ± 9.6 10048- CAA DECT (TDD, TDMA/FDM, GFSK, Full Slot, 24) X 10.82 81.42 24.20 13.80 25.0 ± 9.6 10049- CAA DECT (TDD, TDMA/FDM, GFSK, Double Slot, 12) X 10.45 80.2									
CDMA2000 (1xRTT, RC1)		IEEE 802.15.1 Bluetooth (8-DPSK, DH5)					1.17		± 9.6 %
CDMA2000 (1xRTT, RC1)									
CAB CAB CAB CAB CAB CAB CAB CAB				4.59					
10042-		CDMA2000 (1xRTT, RC1)				<u> </u>	0.00	150.0	± 9.6 %
10042- CAB	*****					17.38		150.0	
CAB DQPSK, Halfrate) Y 57.75 111.39 29.82 50.0 10044-CAA IS-91/EIA/TIA-553 FDD (FDMA, FM) X 0.01 60.00 29147. 0.00 150.0 ±9.6 CAA Y 0.00 108.36 0.61 150.0 150.0 ±9.6 10048-CAA DECT (TDD, TDMA/FDM, GFSK, Full Slot, 24) X 10.82 81.42 24.20 13.80 25.0 ±9.6 10048-CAA DECT (TDD, TDMA/FDM, GFSK, Full Slot, 24) X 10.45 80.25 23.85 25.0 ±9.6 10049-CAA DECT (TDD, TDMA/FDM, GFSK, Double Slot, 12) X 12.11 85.56 24.37 10.79 40.0 ±9.6 10049-CAA DECT (TDD, TDMA/FDM, GFSK, Double Slot, 12) X 12.11 85.56 24.37 10.79 40.0 ±9.6 10056-CAA UMTS-TDD (TD-SCDMA, 1.28 Mcps) X 12.14 85.93 24.81 9.03 50.0 ±9.6 10058-CAA Y 12.75 87.19 25.07 50.0 <td></td> <td></td> <td>Z</td> <td>2.24</td> <td>73.69</td> <td>17.58</td> <td></td> <td>150.0</td> <td></td>			Z	2.24	73.69	17.58		150.0	
10044- 1S-91/EIA/TIA-553 FDD (FDMA, FM) X 0.01 80.00 29147, 0.00 150.0 ± 9.6							7.78		± 9.6 %
10044- CAA			Υ	57.75	111.39	29.82		50.0	
CAA Y 0.01 96.41 0.53 150.0			Z	20.04		25.49		50.0	
DECT (TDD, TDMA/FDM, GFSK, Full X 10.82 81.42 24.20 13.80 25.0 ± 9.6		IS-91/EIA/TIA-553 FDD (FDMA, FM)				00	0.00]	± 9.6 %
10048- CAA Slot, 24 Slot, 24 Slot, 24 Slot, 24 Slot, 24 Slot, 24 Slot, 24 Slot, 24 Slot, 24 Slot, 24 Slot, 24 Slot, 24 Slot, 24 Slot, 24 Slot, 12 Slot,			Υ	0.01		0.53		150.0	
CAA Slot, 24) Y 12.01 84.16 25.00 25.0 Z 10.45 80.25 23.85 25.0 DECT (TDD, TDMA/FDM, GFSK, Double Slot, 12) Y 14.10 88.79 25.27 40.0 Z 11.33 83.90 23.85 40.0 10056- CAA			Z		108.36	0.61		150.0	
Today							13.80		± 9.6 %
DECT (TDD, TDMA/FDM, GFSK, Double Solot, 12) S5.56 24.37 10.79 40.0 ± 9.6					84.16	25.00		25.0	
CAA Slot, 12) Y 14.10 88.79 25.27 40.0 10056- CAA UMTS-TDD (TD-SCDMA, 1.28 Mcps) X 12.14 85.93 24.81 9.03 50.0 ±9.6 Y 12.75 87.19 25.07 50.0 Z 11.32 84.12 24.10 50.0 10058- DAC Y 9.42 86.65 27.81 100.0 EDGE-FDD (TDMA, 8PSK, TN 0-1-2-3) X 10.68 89.49 29.10 6.55 100.0 ±9.6 Y 9.42 86.65 27.81 100.0 Z 10.05 87.45 28.09 100.0 IEEE 802.11b WiFi 2.4 GHz (DSSS, 2 X 1.65 69.30 18.41 0.61 110.0 Y 1.54 67.66 17.23 110.0 LEEE 802.11b WiFi 2.4 GHz (DSSS, 5.5 X 100.00 134.53 35.47 1.30 110.0 ±9.6 CAB Mbps) Y 100.00 134.53 35.47 1.30 110.0 ±9.6			Z	10.45	80.25	23.85		25.0	_
Tour Company					85.56	24.37	10.79	40.0	± 9.6 %
10056-CAA UMTS-TDD (TD-SCDMA, 1.28 Mcps) X 12.14 85.93 24.81 9.03 50.0 ± 9.6 CAA Y 12.75 87.19 25.07 50.0 50.0 10058-DAC EDGE-FDD (TDMA, 8PSK, TN 0-1-2-3) X 10.68 89.49 29.10 6.55 100.0 ± 9.6 Y 9.42 86.65 27.81 100.0									
CAA Y 12.75 87.19 25.07 50.0 10058- DAC PY 9.42 86.65 27.81 100.0 TOUSS- CAB Mbps) Y 1.54 67.66 17.23 110.0 IEEE 802.11b WiFi 2.4 GHz (DSSS, 5.5 X 100.00 134.53 35.47 1.30 110.0 Y 100.00 132.25 34.36 110.0								40.0	
The image of the		UMTS-TDD (TD-SCDMA, 1.28 Mcps)					9.03	50.0	± 9.6 %
10058-DAC EDGE-FDD (TDMA, 8PSK, TN 0-1-2-3) X 10.68 89.49 29.10 6.55 100.0 ± 9.6 AC Y 9.42 86.65 27.81 100.0 100.0 10059-CAB IEEE 802.11b WiFi 2.4 GHz (DSSS, 2 Mbps) X 1.65 69.30 18.41 0.61 110.0 ± 9.6 10060-CAB IEEE 802.11b WiFi 2.4 GHz (DSSS, 5.5 Mbps) X 100.00 134.53 35.47 1.30 110.0 ± 9.6 Y 100.00 132.25 34.36 110.0 ± 9.6								50.0	
DAC Y 9.42 86.65 27.81 100.0 10059- CAB IEEE 802.11b WiFi 2.4 GHz (DSSS, 2 Mbps) X 1.65 69.30 18.41 0.61 110.0 ± 9.6 10060- CAB Y 1.54 67.66 17.23 110.0 <									
Topic Topi		EDGE-FDD (TDMA, 8PSK, TN 0-1-2-3)					6.55		± 9.6 %
10059- CAB IEEE 802.11b WiFi 2.4 GHz (DSSS, 2 Mbps) X 1.65 69.30 18.41 0.61 110.0 ± 9.6 Y 1.54 67.66 17.23 110.0 Z 1.58 68.07 17.43 110.0 10060- CAB IEEE 802.11b WiFi 2.4 GHz (DSSS, 5.5 Mbps) X 100.00 134.53 35.47 1.30 110.0 ± 9.6 Y 100.00 132.25 34.36 110.0							ļ		
10060- CAB IEEE 802.11b WiFi 2.4 GHz (DSSS, 5.5 Mbps) X 100.00 132.25 34.36 110.0 10060- CAB Y 100.00 132.25 34.36 110.0							0.61		± 9.6 %
Toological Property of the Control	UAU	(viopa)	V	151	67.00	47.00		440.0	
10060- IEEE 802.11b WiFi 2.4 GHz (DSSS, 5.5 X 100.00 134.53 35.47 1.30 110.0 ± 9.6 Mbps) Y 100.00 132.25 34.36 110.0									
Y 100.00 132.25 34.36 110.0							1.30		± 9.6 %
	OVD	(MIDPO)	V	100.00	120.05	24.00	·	440.0	
Z 100.00 131.68 34.21 110.0									

10061- CAB	IEEE 802.11b WiFi 2.4 GHz (DSSS, 11 Mbps)	Х	15.72	103.92	29.80	2.04	110.0	± 9.6 %
		Y	9.78	95.24	26.89		110.0	
		Z	9.50	94.05	26.46		110.0	
10062- CAB	IEEE 802.11a/h WiFi 5 GHz (OFDM, 6 Mbps)	Х	5.02	67.22	17.01	0.49	100.0	± 9.6 %
		Υ	4.97	67.04	16.79		100.0	
		Z	5.00	67.08	16.82		100.0	
10063- CAB	IEEE 802.11a/h WiFi 5 GHz (OFDM, 9 Mbps)	Х	5.07	67.40	17.16	0.72	100.0	± 9.6 %
		Υ	5.02	67.21	16.94		100.0	
1222		Z	5.04	67.26	16.97		100.0	
10064- CAB	IEEE 802.11a/h WiFi 5 GHz (OFDM, 12 Mbps)	X	5.43	67.77	17.43	0.86	100.0	± 9.6 %
		Y	5.38	67.58	17.21		100.0	
40005	JEEF 000 44 & MEET F OIL (OFFILE 40	Z	5.41	67.64	17.25		100.0	
10065- CAB	IEEE 802.11a/h WiFi 5 GHz (OFDM, 18 Mbps)	X	5.34	67.82	17.61	1.21	100.0	± 9.6 %
		Y	5.28	67.62	17.38		100.0	
40000	JEEE 000 44 - 4- WEEE OUT (OFFILE OF	Z	5.32	67.69	17.43	ļ	100.0	
10066- CAB	IEEE 802.11a/h WiFi 5 GHz (OFDM, 24 Mbps)	X	5.40	67.98	17.85	1.46	100.0	± 9.6 %
		Y	5.34	67.76	17.61		100.0	
10007	JEEG COO (4. II MIE) II CH. (CERLA CO	Z	5.39	67.85	17.67		100.0	
10067- CAB	IEEE 802.11a/h WiFi 5 GHz (OFDM, 36 Mbps)	X	5.73	68.10	18.30	2.04	100.0	± 9.6 %
		Y	5.66	67.87	18.05		100.0	
10000	TEET 000 44 - R- MUEL COLL- (OEDM 40	Z	5.72	68.01	18.13		100.0	
10068- CAB	IEEE 802.11a/h WiFi 5 GHz (OFDM, 48 Mbps)	X	5.90	68.56	18.70	2.55	100.0	± 9.6 %
		Υ	5.82	68.29	18.44		100.0	
		Z	5.90	68.48	18.54		100.0	
10069- CAB	IEEE 802.11a/h WiFi 5 GHz (OFDM, 54 Mbps)	Х	5.97	68.43	18.86	2.67	100.0	± 9.6 %
		Υ	5.89	68.17	18.59		100.0	
		Z	5.97	68.35	18.70		100.0	
10071- CAB	IEEE 802.11g WiFi 2.4 GHz (DSSS/OFDM, 9 Mbps)	X	5.46	67.71	18.10	1.99	100.0	± 9.6 %
		Υ	5.40	67.50	17.87		100.0	
		Z	5.45	67.61	17.94		100.0	
10072- CAB	IEEE 802.11g WiFi 2.4 GHz (DSSS/OFDM, 12 Mbps)	X	5.55	68.34	18.45	2.30	100.0	± 9.6 %
		Υ	5.48	68.10	18.20		100.0	
		Z	5.55	68.24	18.28		100.0	
10073- CAB	IEEE 802.11g WiFi 2.4 GHz (DSSS/OFDM, 18 Mbps)	X	5.71	68.73	18.89	2.83	100.0	± 9.6 %
		Y	5.63	68.45	18.63		100.0	
		Z	5.71	68.65	18.73		100.0	
10074- CAB	IEEE 802.11g WiFi 2.4 GHz (DSSS/OFDM, 24 Mbps)	X	5.76	68.86	19.19	3.30	100.0	± 9.6 %
***		Y	5.67	68.55	18.90	 	100.0	
40075		Z	5.77	68.80	19.03		100.0	
10075- CAB	IEEE 802.11g WiFi 2.4 GHz (DSSS/OFDM, 36 Mbps)	X	5.97	69.51	19.77	3.82	90.0	± 9.6 %
		Y	5.85	69.11	19.43		90.0	
10055	1555 000 11 1155 000 11	Z	5.99	69.45	19.61		90.0	
10076- CAB	IEEE 802.11g WiFi 2.4 GHz (DSSS/OFDM, 48 Mbps)	X	5.96	69.27	19.86	4.15	90.0	± 9.6 %
		Υ	5.85	68.87	19.52		90.0	
		Z	5.99	69.24	19.72		90.0	
10077- CAB	IEEE 802.11g WiFi 2.4 GHz (DSSS/OFDM, 54 Mbps)	X	6.00	69.37	19.97	4.30	90.0	± 9.6 %
		Υ	5.89	68.96	19.62		90.0	
		Z	6.03	69.34	19.83		90.0	

10081- CAB	CDMA2000 (1xRTT, RC3)	X	1.41	72.76	17.31	0.00	150.0	± 9.6 %
		Y	1.06	67.92	14.61	-	150.0	
		Z	1.11	68.62	15.03	†	150.0	
10082- CAB	IS-54 / IS-136 FDD (TDMA/FDM, PI/4-DQPSK, Fullrate)	X	2.74	66.09	10.68	4.77	80.0	± 9.6 %
		Υ	2.51	65.26	10.02		80.0	
		Z	2.76	65.88	10.66		80.0	
10090- DAC	GPRS-FDD (TDMA, GMSK, TN 0-4)	X	68.83	115.90	31.34	6.56	60.0	± 9.6 %
		Y	100.00	121.06	32.22		60.0	
10097-	LIMTO EDD (HODDA)	Z	31.05	102.92	27.93		60.0	ļ
CAB	UMTS-FDD (HSDPA)	X	2.05	69.35	17.13	0.00	150.0	±9.6%
		Y	1.92	67.86	16.10		150.0	
10098-	UMTS-FDD (HSUPA, Subtest 2)		1.93	68.06	16.23		150.0	
CAB	UNITS-PDD (INSUPA, Subject 2)	X	2.02	69.37	17.13	0.00	150.0	± 9.6 %
		- <u>-</u>	1.88	67.83	16.06		150.0	
10099-	EDGE-FDD (TDMA, 8PSK, TN 0-4)	Z	1.90	68.05	16.21		150.0	
DAC	EDGE-FDD (TDMA, 8PSK, TN 0-4)	X	18.22	99.79	34.47	9.56	60.0	± 9.6 %
		Y	16.25	97.06	33.29		60.0	
10100-	LITE EDD (CC EDMA 1000/ DD 00	Z	16.47	96.50	33.09		60.0	
CAC	LTE-FDD (SC-FDMA, 100% RB, 20 MHz, QPSK)	X	3.71	72.76	17.93	0.00	150.0	± 9.6 %
		Y	3.41	71.21	17.05		150.0	
10101-	LTE EDD (CC EDMA 4000/ DD 00	Z	3.48	71.52	17.17		150.0	
CAC	LTE-FDD (SC-FDMA, 100% RB, 20 MHz, 16-QAM)	Х	3.57	68.80	16.73	0.00	150.0	± 9.6 %
		Y	3.46	68.11	16.22		150.0	
40400	1.75 500 (00 50)	Z	3.49	68.27	16.30		150.0	
10102- CAC	LTE-FDD (SC-FDMA, 100% RB, 20 MHz, 64-QAM)	Х	3.66	68.61	16.75	0.00	150.0	± 9.6 %
		Y	3.56	68.02	16.30		150.0	
40400		Z	3.58	68.13	16.36		150.0	
10103- CAC	LTE-TDD (SC-FDMA, 100% RB, 20 MHz, QPSK)	Х	8.88	78.01	21.33	3.98	65.0	± 9.6 %
		Y	8.67	77.74	21.13		65.0	
10101		Z	8.55	77.02	20.81		65.0	
10104- CAC	LTE-TDD (SC-FDMA, 100% RB, 20 MHz, 16-QAM)	X	8.93	77.00	21.79	3.98	65.0	± 9.6 %
		Υ	8.73	76.65	21.51		65.0	
10105		Z	8.82	76.47	21.44		65.0	
10105- CAC	LTE-TDD (SC-FDMA, 100% RB, 20 MHz, 64-QAM)	X	7.98	74.72	21.06	3.98	65.0	± 9.6 %
		Υ	8.03	74.96	21.06		65.0	
40400	LTE EDD (OO EDLA) 1000 DE 10	Z	7.61	73.51	20.40		65.0	
10108- CAD	LTE-FDD (SC-FDMA, 100% RB, 10 MHz, QPSK)	X	3.27	71.88	17.76	0.00	150.0	± 9.6 %
		Y	3.02	70.38	16.87		150.0	
10100	LTE FDD (00 5014) 10001 55 10	Z	3.08	70.66	16.99		150.0	
10109- CAD	LTE-FDD (SC-FDMA, 100% RB, 10 MHz, 16-QAM)	X	3.25	68.64	16.73	0.00	150.0	± 9.6 %
		Y	3.13	67.91	16.18		150.0	
40440	LTE EDD (OO ED)	Z	3.16	68.05	16.25		150.0	
10110- CAD	LTE-FDD (SC-FDMA, 100% RB, 5 MHz, QPSK)	X	2.71	70.99	17.56	0.00	150.0	± 9.6 %
		Y	2.49	69.37	16.56		150.0	
40444	LITE FOR (OO TOUR)	Z	2.54	69.69	16.72		150.0	
10111- CAD	LTE-FDD (SC-FDMA, 100% RB, 5 MHz, 16-QAM)	X	2.94	69.24	17.11	0.00	150.0	± 9.6 %
		Y	2.83	68.45	16.51		150.0	
		Z	2.85	68.47	16.54		150.0	

10112-	LTE-FDD (SC-FDMA, 100% RB, 10	X	3.35	68.45	16.70	0.00	150.0	1000
CAD	MHz, 64-QAM)			00.40	16.70	0.00	150.0	± 9.6 %
		Υ	3.25	67.82	16.20		150.0	
		Ζ	3.28	67.92	16.26		150.0	
10113- CAD	LTE-FDD (SC-FDMA, 100% RB, 5 MHz, 64-QAM)	X	3.09	69.18	17.14	0.00	150.0	± 9.6 %
		Υ	2.99	68.50	16.60		150.0	
		Ζ	3.00	68.49	16.61		150.0	
10114- CAB	IEEE 802.11n (HT Greenfield, 13.5 Mbps, BPSK)	Х	5.36	67.61	16.76	0.00	150.0	± 9.6 %
		Υ	5.31	67.41	16.53		150.0	
		Z	5.33	67.45	16.56		150.0	
10115- CAB	IEEE 802.11n (HT Greenfield, 81 Mbps, 16-QAM)	X	5.78	68.00	16.95	0.00	150.0	± 9.6 %
		Υ	5.71	67.76	16.71		150.0	
10110		Z	5.74	67.85	16.76		150.0	
10116- CAB	IEEE 802.11n (HT Greenfield, 135 Mbps, 64-QAM)	X	5.50	67.87	16.80	0.00	150.0	± 9.6 %
		Υ	5.45	67.67	16.59		150.0	
1011-		Z	5.46	67.70	16.60		150.0	
10117- CAB	IEEE 802.11n (HT Mixed, 13.5 Mbps, BPSK)	X	5.37	67.63	16.79	0.00	150.0	± 9.6 %
		Υ	5.32	67.44	16.57		150.0	
		Ζ	5.33	67.46	16.59		150.0	
10118- CAB	IEEE 802.11n (HT Mixed, 81 Mbps, 16-QAM)	Х	5.80	67.97	16.94	0.00	150.0	± 9.6 %
		Υ	5.75	67.80	16.74		150.0	
		Z	5.76	67.82	16.75		150.0	
10119- CAB	IEEE 802.11n (HT Mixed, 135 Mbps, 64-QAM)	Х	5.47	67.83	16.80	0.00	150.0	± 9.6 %
		. Y	5.42	67.63	16.58		150.0	
		Z	5.43	67.65	16.60		150.0	
10140- CAC	LTE-FDD (SC-FDMA, 100% RB, 15 MHz, 16-QAM)	X	3.71	68.61	16.68	0.00	150.0	± 9.6 %
		Υ	3.61	68.02	16.22		150.0	
		Z	3.64	68.14	16.28		150.0	
10141- CAC	LTE-FDD (SC-FDMA, 100% RB, 15 MHz, 64-QAM)	X	3.82	68.57	16.77	0.00	150.0	± 9.6 %
		Υ	3.73	68.05	16.36		150.0	
		Ζ	3.75	68.13	16.40		150.0	
10142- CAD	LTE-FDD (SC-FDMA, 100% RB, 3 MHz, QPSK)	X	2.49	71.10	17.54	0.00	150.0	± 9.6 %
		Υ	2.27	69.32	16.43		150.0	
		Z	2.31	69.61	16.60		150.0	
10143- CAD	LTE-FDD (SC-FDMA, 100% RB, 3 MHz, 16-QAM)	Х	2.87	70.15	17.21	0.00	150.0	±9.6 %
		Υ	2.72	69.17	16.50		150.0	
		Z	2.73	69.14	16.52		150.0	
10144- CAD	LTE-FDD (SC-FDMA, 100% RB, 3 MHz, 64-QAM)	Х	2.68	68.25	15.88	0.00	150.0	± 9.6 %
		Υ	2.54	67.28	15.14		150.0	
		Z	2.58	67.43	15.28		150.0	
10145- CAD	LTE-FDD (SC-FDMA, 100% RB, 1.4 MHz, QPSK)	Х	1.97	70.87	16.37	0.00	150.0	± 9.6 %
		Υ	1.68	68.25	14.76		150.0	
10146-	LTE-FDD (SC-FDMA, 100% RB, 1.4	Z	1.73 4.75	68.59 78.42	15.05 19.14	0.00	150.0 150.0	± 9.6 %
CAD	MHz, 16-QAM)	<u> </u>			4.5		1	1
		Υ	3.83	74.52	16.97		150.0	
10447		Z	4.41	76.61	18.14	0.00	150.0	1000
10147- CAD	LTE-FDD (SC-FDMA, 100% RB, 1.4 MHz, 64-QAM)	X	6.27	82.79	20.95	0.00	150.0	± 9.6 %
		Y	5.05	78.64	18.78		150.0	
		Z	5.67	80.46	19.79	L	150.0	1

10149- CAC	LTE-FDD (SC-FDMA, 50% RB, 20 MHz, 16-QAM)	Х	3.26	68.70	16.77	0.00	150.0	± 9.6 %
		Y	3.14	67.97	16.22		150.0	
		Z	3.17	68.10	16.29		150.0	
10150- CAC	LTE-FDD (SC-FDMA, 50% RB, 20 MHz, 64-QAM)	Х	3.36	68.50	16.73	0.00	150.0	± 9.6 %
		Υ	3.26	67.87	16.24		150.0	
		Z	3.28	67.96	16.30		150.0	
10151- CAC	LTE-TDD (SC-FDMA, 50% RB, 20 MHz, QPSK)	Х	9.26	79.92	22,22	3.98	65.0	± 9.6 %
		Υ	9.15	79.84	22.08		65.0	
<u> </u>		Ζ	8.96	78.94	21.70		65.0	
10152- CAC	LTE-TDD (SC-FDMA, 50% RB, 20 MHz, 16-QAM)	Х	8.60	77.27	21.75	3.98	65.0	± 9.6 %
		Υ	8.35	76.82	21.41		65.0	
407-0		Z	8.46	76.64	21.35		65.0	
10153- CAC	LTE-TDD (SC-FDMA, 50% RB, 20 MHz, 64-QAM)	×	8.88	77.79	22.28	3.98	65.0	± 9.6 %
		Υ	8.70	77.50	22.02		65.0	
		Z	8.75	77.18	21.89		65.0	
10154- CAD	LTE-FDD (SC-FDMA, 50% RB, 10 MHz, QPSK)	Х	2.78	71.52	17.87	0.00	150.0	± 9.6 %
		Υ	2.56	69.90	16.88		150.0	
10/		Z	2.60	70.17	17.01		150.0	
10155- CAD	LTE-FDD (SC-FDMA, 50% RB, 10 MHz, 16-QAM)	Х	2.94	69.23	17.11	0.00	150.0	± 9.6 %
		Υ	2.83	68.44	16.51		150.0	
		Z	2.85	68.47	16.54		150.0	
10156- CAD	LTE-FDD (SC-FDMA, 50% RB, 5 MHz, QPSK)	Х	2.40	71.71	17.74	0.00	150.0	± 9.6 %
		Υ	2.14	69.64	16.49		150.0	
		Z	2.19	69.95	16.67		150.0	
10157- CAD	LTE-FDD (SC-FDMA, 50% RB, 5 MHz, 16-QAM)	Х	2.56	69.20	16.24	0.00	150.0	± 9.6 %
		Υ	2.39	67.98	15.37		150.0	
		Z	2.42	68.11	15.51		150.0	
10158- CAD	LTE-FDD (SC-FDMA, 50% RB, 10 MHz, 64-QAM)	Х	3.10	69.22	17.17	0.00	150.0	± 9.6 %
		Y	2.99	68.55	16.64		150.0	
		Z	3.00	68.53	16.65		150.0	
10159- CAD	LTE-FDD (SC-FDMA, 50% RB, 5 MHz, 64-QAM)	X	2.68	69.58	16.50	0.00	150.0	± 9.6 %
		Υ	2.51	68.44	15.68		150.0	
		Z	2.54	68.50	15.78		150.0	
10160- CAC	LTE-FDD (SC-FDMA, 50% RB, 15 MHz, QPSK)	Х	3.14	70.23	17.31	0.00	150.0	± 9.6 %
		Y	2.97	69.12	16.58		150.0	
		Z	3.01	69.30	16.67		150.0	
10161- CAC	LTE-FDD (SC-FDMA, 50% RB, 15 MHz, 16-QAM)	X	3.25	68.37	16.69	0.00	150.0	± 9.6 %
		Υ	3.15	67.75	16.20		150.0	
		Z	3.17	67.82	16.25		150.0	
10162- CAC	LTE-FDD (SC-FDMA, 50% RB, 15 MHz, 64-QAM)	Х	3.35	68.34	16.71	0.00	150.0	±9.6 %
		Υ	3.25	67.77	16.24		150.0	
10155		Z	3.27	67.82	16.29		150.0	
10166- CAD	LTE-FDD (SC-FDMA, 50% RB, 1.4 MHz, QPSK)	X	4.16	70.95	20.14	3.01	150.0	± 9.6 %
		Υ	4.09	70.57	19.65		150.0	
1015-		Z	4.23	71.07	20.00		150.0	
10167- CAD	LTE-FDD (SC-FDMA, 50% RB, 1.4 MHz, 16-QAM)	X	5.42	74.49	20.88	3.01	150.0	± 9.6 %
		Υ	5.38	74.26	20.45		150.0	
	1	Ζ	5.66	74.92	20.85		150.0	

10168-	LTE-FDD (SC-FDMA, 50% RB, 1.4 MHz,	Х	5.88	76.24	21.91	3.01	150.0	± 9.6 %
CAD	64-QAM)							
		Y	5.94	76.40	21.68		150.0	
10169-	LITE FDD (OO FDLIA A DD OO W)	Z	6.16	76.77	21.92		150.0	
CAC	LTE-FDD (SC-FDMA, 1 RB, 20 MHz, QPSK)	X	4.00	73.62	21.32	3.01	150.0	± 9.6 %
		Υ	3.90	72.96	20.64		150.0	
		Ζ	4.22	74.22	21.31	-	150.0	
10170- CAC	LTE-FDD (SC-FDMA, 1 RB, 20 MHz, 16-QAM)	Х	6.31	81.51	24.09	3.01	150.0	± 9.6 %
		Υ	6.48	81.75	23.78		150.0	
		Z	7.05	82.86	24.27		150.0	
10171- AAC	LTE-FDD (SC-FDMA, 1 RB, 20 MHz, 64-QAM)	X	5.08	76.75	21.32	3.01	150.0	± 9.6 %
		Υ	4.94	75.94	20.54		150.0	
		Z	5.51	77.53	21.31		150.0	
10172- CAC	LTE-TDD (SC-FDMA, 1 RB, 20 MHz, QPSK)	Х	28.35	107.78	33.34	6.02	65.0	± 9.6 %
		Y	28.59	107.61	32.92		65.0	
		Ζ	27.19	105.85	32.47		65.0	
10173- CAC	LTE-TDD (SC-FDMA, 1 RB, 20 MHz, 16-QAM)	Х	29.50	104.02	30.66	6.02	65.0	± 9.6 %
		Υ	34.69	106.60	31.03		65.0	
		Z	27.86	101.98	29.79		65.0	
10174- CAC	LTE-TDD (SC-FDMA, 1 RB, 20 MHz, 64-QAM)	X	23.87	98.93	28.69	6.02	65.0	± 9.6 %
		Y	26.66	100.64	28.84		65.0	
		Ζ	22.60	97.09	27.89		65.0	
10175- CAD	LTE-FDD (SC-FDMA, 1 RB, 10 MHz, QPSK)	Х	3.94	73.23	21.05	3.01	150.0	± 9.6 %
		Y	3.83	72.52	20.34		150.0	
		Z	4.15	73.80	21.02		150.0	
10176- CAD	LTE-FDD (SC-FDMA, 1 RB, 10 MHz, 16-QAM)	Х	6.32	81.53	24.10	3.01	150.0	± 9.6 %
		Υ	6.49	81.78	23.79		150.0	
		Z	7.06	82.89	24.28		150.0	~
10177- CAF	LTE-FDD (SC-FDMA, 1 RB, 5 MHz, QPSK)	Х	3.98	73.42	21.16	3.01	150.0	± 9.6 %
		Y	3.88	72.74	20.47		150.0	
		Z	4.19	74.00	21.14		150.0	
10178- CAD	LTE-FDD (SC-FDMA, 1 RB, 5 MHz, 16-QAM)	X	6.20	81.16	23.93	3.01	150.0	± 9.6 %
		Υ	6.35	81.32	23.59		150.0	
		Z	6.91	82.48	24.09		150.0	
10179- CAD	LTE-FDD (SC-FDMA, 1 RB, 10 MHz, 64-QAM)	Х	5.64	78.94	22.55	3.01	150.0	± 9.6 %
		Υ	5.60	78.53	21.96		150.0	
		Ζ	6.18	79.93	22.60		150.0	
10180- CAD	LTE-FDD (SC-FDMA, 1 RB, 5 MHz, 64-QAM)	Х	5.06	76.62	21.25	3.01	150.0	± 9.6 %
		Υ	4.91	75.79	20.46		150.0	
		Z	5.47	77.39	21.24		150.0	
10181- CAC	LTE-FDD (SC-FDMA, 1 RB, 15 MHz, QPSK)	Х	3.98	73.40	21.15	3.01	150.0	± 9.6 %
		Y	3.87	72.72	20.46		150.0	
		Ζ	4.18	73.98	21.13		150.0	
10182- CAC	LTE-FDD (SC-FDMA, 1 RB, 15 MHz, 16-QAM)	X	6.19	81.13	23.92	3.01	150.0	± 9.6 %
		Υ	6.34	81.29	23.57		150.0	
		Z	6.90	82.45	24.08		150.0	
10183- AAB	LTE-FDD (SC-FDMA, 1 RB, 15 MHz, 64-QAM)	Х	5.05	76.59	21.24	3.01	150.0	± 9.6 %
								
		Y	4.90	75.76	20.45		150.0	

10184- CAD	LTE-FDD (SC-FDMA, 1 RB, 3 MHz, QPSK)	Х	3.99	73.45	21.17	3.01	150.0	± 9.6 %
		Y	3.89	72.78	20.49		150.0	
		ż	4.20	74.03	21.16		150.0	
10185- CAD	LTE-FDD (SC-FDMA, 1 RB, 3 MHz, 16-QAM)	X	6.23	81.21	23.95	3.01	150.0	± 9.6 %
		Υ	6.37	81.39	23.62		150.0	
		Z	6.94	82.53	24.12		150.0	
10186- AAD	LTE-FDD (SC-FDMA, 1 RB, 3 MHz, 64-QAM)	X	5.08	76.67	21.27	3.01	150.0	± 9.6 %
		Y	4.93	75.84	20.48		150.0	
		Z	5.49	77.44	21.26		150.0	
10187- CAD	LTE-FDD (SC-FDMA, 1 RB, 1.4 MHz, QPSK)	Х	4.00	73.48	21.22	3.01	150.0	± 9.6 %
		Υ	3.89	72.80	20.53		150.0	
		Z	4.21	74.07	21.20		150.0	
10188- CAD	LTE-FDD (SC-FDMA, 1 RB, 1.4 MHz, 16-QAM)	×	6.48	82.07	24.38	3.01	150.0	± 9.6 %
		Υ	6.71	82.45	24.13		150.0	
		Z	7.27	83.49	24.57		150.0	
10189- AAD	LTE-FDD (SC-FDMA, 1 RB, 1.4 MHz, 64-QAM)	Х	5.21	77.21	21.58	3.01	150.0	± 9.6 %
		Υ	5.09	76.46	20.83		150.0	
		Ζ	5.66	78.03	21.58		150.0	
10193- CAB	IEEE 802.11n (HT Greenfield, 6.5 Mbps, BPSK)	X	4.79	66.98	16.56	0.00	150.0	± 9.6 %
		Υ	4.74	66.79	16.32		150.0	
		Ζ	4.76	66.81	16.35		150.0	
10194- CAB	IEEE 802.11n (HT Greenfield, 39 Mbps, 16-QAM)	X	5.00	67.38	16.67	0.00	150.0	± 9.6 %
		Υ	4.95	67.18	16.43		150.0	
		Ζ	4.97	67.21	16.46		150.0	
10195- CAB	IEEE 802.11n (HT Greenfield, 65 Mbps, 64-QAM)	Х	5.04	67.38	16.66	0.00	150.0	± 9.6 %
		Υ	4.99	67.18	16.43		150.0	
		Ζ	5.00	67.20	16.45		150.0	
10196- CAB	IEEE 802.11n (HT Mixed, 6.5 Mbps, BPSK)	Х	4.82	67.11	16.60	0.00	150.0	± 9.6 %
		Υ	4.77	66.91	16.36		150.0	
		Ζ	4.78	66.93	16.39		150.0	
10197- CAB	IEEE 802.11n (HT Mixed, 39 Mbps, 16-QAM)	Х	5.02	67.40	16.67	0.00	150.0	± 9.6 %
		Y	4.97	67.20	16.44		150.0	
		Z	4.98	67.22	16.46		150.0	
10198- CAB	IEEE 802.11n (HT Mixed, 65 Mbps, 64-QAM)	Х	5.05	67.39	16.67	0.00	150.0	± 9.6 %
		Υ	5.00	67.20	16.44		150.0	
		Z	5.01	67.21	16.46		150.0	
10219- CAB	IEEE 802.11n (HT Mixed, 7.2 Mbps, BPSK)	Х	4.77	67.13	16.58	0.00	150.0	± 9.6 %
		Υ	4.72	66.92	16.33		150.0	
		Ζ	4.73	66.95	16.36		150.0	
10220- CAB	IEEE 802.11n (HT Mixed, 43.3 Mbps, 16-QAM)	Х	5.02	67.40	16.68	0.00	150.0	± 9.6 %
		Υ	4.97	67.20	16.44		150.0	
		Z	4.99	67.23	16.47		150.0	
10221- CAB	IEEE 802.11n (HT Mixed, 72.2 Mbps, 64-QAM)	Х	5.05	67.33	16.66	0.00	150.0	± 9.6 %
		Υ	5.00	67.13	16.44		150.0	
		Z	5.02	67.15	16.46		150.0	
10222- CAB	IEEE 802.11n (HT Mixed, 15 Mbps, BPSK)	Х	5.36	67.67	16.80	0.00	150.0	± 9.6 %
		Υ	5.31	67.46	16.57		150.0	
		Z	5.32	67.50	16.60	1	150.0	

10223- CAB	IEEE 802.11n (HT Mixed, 90 Mbps, 16-QAM)	Х	5.75	68.00	16.98	0.00	150.0	± 9.6 %
		Y	5.70	67.82	16.77	l	150.0	
		Z	5.71	67.82	16.78		150.0	
10224- CAB	IEEE 802.11n (HT Mixed, 150 Mbps, 64-QAM)	Х	5.42	67.80	16.78	0.00	150.0	±9.6 %
		Υ	5.36	67.58	16.55		150.0	
		Z	5.38	67.63	16.58		150.0	
10225- CAB	UMTS-FDD (HSPA+)	X	3.07	66.80	16.19	0.00	150.0	±9.6 %
		Υ	3.00	66.35	15.75		150.0	
40000		Z	3.01	66.39	15.81		150.0	
10226- CAA	LTE-TDD (SC-FDMA, 1 RB, 1.4 MHz, 16-QAM)	X	30.74	104.89	30.99	6.02	65.0	± 9.6 %
		Y	36.94	107.88	31.47		65.0	
10007	LTC TOD (OO FOLIA 4 DD 4 4 LUI	Z	29.00	102.81	30.11		65.0	
10227- CAA	LTE-TDD (SC-FDMA, 1 RB, 1.4 MHz, 64-QAM)	Х	24.57	99.58	28.97	6.02	65.0	± 9.6 %
		Υ	28.65	102.05	29.35		65.0	
40000	LIE TOD (OO FOMA 4 DO 4 4 M	Z	23.52	97.91	28.22	ļ	65.0	
10228- CAA	LTE-TDD (SC-FDMA, 1 RB, 1.4 MHz, QPSK)	X	30.31	109.61	33.99	6.02	65.0	± 9.6 %
		Υ	29.44	108.70	33.37		65.0	
40000	LTS TOD (OO FDII)	Z	27.38	106.50	32.79		65.0	
10229- CAB	LTE-TDD (SC-FDMA, 1 RB, 3 MHz, 16-QAM)	X	29.49	104.00	30.66	6.02	65.0	± 9.6 %
		Υ	34.74	106.61	31.04		65.0	
10000		Ζ	27.87	101.97	29.80		65.0	
10230- CAB	LTE-TDD (SC-FDMA, 1 RB, 3 MHz, 64-QAM)	Х	23.73	98.88	28.69	6.02	65.0	± 9.6 %
		Υ	27.25	101.06	28.99		65.0	
		Z	22.75	97.24	27.95		65.0	
10231- CAB	LTE-TDD (SC-FDMA, 1 RB, 3 MHz, QPSK)	X	29.15	108.72	33.67	6.02	65.0	± 9.6 %
		Υ	27.96	107.57	32.97		65.0	
		Z	26.38	105.67	32.48		65.0	
10232- CAC	LTE-TDD (SC-FDMA, 1 RB, 5 MHz, 16-QAM)	Х	29.48	104.00	30.66	6.02	65.0	± 9.6 %
		Y	34.72	106.61	31.04		65.0	
		Z	27.86	101.97	29.80		65.0	
10233- CAC	LTE-TDD (SC-FDMA, 1 RB, 5 MHz, 64-QAM)	X	23.75	98.91	28.70	6.02	65.0	± 9.6 %
		Υ	27.26	101.08	28.99		65.0	
1000 /		Z	22.77	97.26	27.96		65.0	
10234- CAC	LTE-TDD (SC-FDMA, 1 RB, 5 MHz, QPSK)	X	27.90	107.69	33.28	6.02	65.0	± 9.6 %
		Y	26.50	106.35	32.52		65.0	
40005	LITE TOD (OO EDN)	Z	25.32	104.71	32.10		65.0	
10235- CAC	LTE-TDD (SC-FDMA, 1 RB, 10 MHz, 16-QAM)	Х	29.56	104.06	30.68	6.02	65.0	± 9.6 %
		Y	34.83	106.68	31.06		65.0	
10000	LITE TOD (OO FOLK)	Z	27.92	102.02	29.81		65.0	
10236- CAC	LTE-TDD (SC-FDMA, 1 RB, 10 MHz, 64-QAM)	Х	23.93	99.02	28.74	6.02	65.0	± 9.6 %
		Υ	27.48	101.20	29.02		65.0	
10237-	LTE-TDD (SC-FDMA, 1 RB, 10 MHz,	Z X	22.92 29.43	97.36 108.94	27.99 33.73	6.02	65.0 65.0	± 9.6 %
CAC	QPSK)	 , 	00.40	402 22	00.00		05.0	
		Y	28.18	107.75	33.02		65.0	
10238-	LITE TOD (SC EDMA 4 DD 45 ML)	Z X	26.59	105.85	32.53	0.00	65.0	1000
10238- CAC	LTE-TDD (SC-FDMA, 1 RB, 15 MHz, 16-QAM)		29.51	104.02	30.67	6.02	65.0	± 9.6 %
		Y	34.75	106.63	31.04		65.0	
		Z	27.87	101.98	29.80		65.0	

10239- CAC	LTE-TDD (SC-FDMA, 1 RB, 15 MHz, 64-QAM)	Х	23.77	98.93	28.71	6.02	65.0	± 9.6 %
		Υ	27.27	101.10	29.00		65.0	
		Z	22.78	97.29	27.97		65.0	
10240- CAC	LTE-TDD (SC-FDMA, 1 RB, 15 MHz, QPSK)	X	29.33	108.88	33.71	6.02	65.0	± 9.6 %
		Υ	28.09	107.69	33.00		65.0	
		Ζ	26.51	105.80	32.51		65.0	<u> </u>
10241- CAA	LTE-TDD (SC-FDMA, 50% RB, 1.4 MHz, 16-QAM)	X	12.97	86.83	27.84	6.98	65.0	± 9.6 %
		Y	12.74	86.49	27.42		65.0	
		Z	13.39	87.03	27.74		65.0	
10242- CAA	LTE-TDD (SC-FDMA, 50% RB, 1.4 MHz, 64-QAM)	Х	11.77	84.58	26.87	6.98	65.0	± 9.6 %
		Υ	12.19	85.46	26.94		65.0	
40040		Z	12.90	86.14	27.32		65.0	
10243- CAA	LTE-TDD (SC-FDMA, 50% RB, 1.4 MHz, QPSK)	X	9.86	82.57	26.93	6.98	65.0	± 9.6 %
		Υ	9.88	82.69	26.70		65.0	
10011	1	Z	10.64	83.89	27.31		65.0	
10244- CAB	LTE-TDD (SC-FDMA, 50% RB, 3 MHz, 16-QAM)	Х	10.27	81.73	22.33	3.98	65.0	± 9.6 %
		Υ	10.27	81.67	21.99		65.0	
		Z	10.19	81.13	21.98		65.0	
10245- CAB	LTE-TDD (SC-FDMA, 50% RB, 3 MHz, 64-QAM)	Х	10.17	81.33	22.14	3.98	65.0	± 9.6 %
		Υ	10.15	81.24	21.78		65.0	
		Z	10.11	80.77	21.80		65.0	
10246- CAB	LTE-TDD (SC-FDMA, 50% RB, 3 MHz, QPSK)	Х	9.71	83.45	22.80	3.98	65.0	± 9.6 %
		Υ	9.49	83.12	22.47		65.0	
		Z	8.94	81.57	21.97		65.0	
10247- CAC	LTE-TDD (SC-FDMA, 50% RB, 5 MHz, 16-QAM)	Х	8.20	78.33	21.34	3.98	65.0	±9.6 %
		Υ	8.00	78.01	21.02		65.0	
		Z	7.96	77.44	20.86		65.0	
10248- CAC	LTE-TDD (SC-FDMA, 50% RB, 5 MHz, 64-QAM)	Х	8.23	77.94	21.17	3.98	65.0	±9.6%
		Υ	8.00	77.54	20.82		65.0	
		Z	8.02	77.11	20.72		65.0	
10249- CAC	LTE-TDD (SC-FDMA, 50% RB, 5 MHz, QPSK)	Х	10.15	84.14	23.49	3.98	65.0	± 9.6 %
		Υ	9.98	83.94	23.24		65.0	
		Z	9.39	82.30	22.67		65.0	
10250- CAC	LTE-TDD (SC-FDMA, 50% RB, 10 MHz, 16-QAM)	Х	8.79	79.35	22.70	3.98	65.0	± 9.6 %
		Y	8.63	79.16	22.48		65.0	
40074	LITE TOD (OO STOLL TOO)	Z	8.57	78.51	22,22		65.0	
10251- CAC	LTE-TDD (SC-FDMA, 50% RB, 10 MHz, 64-QAM)	Х	8.44	77.55	21.73	3.98	65.0	± 9.6 %
		Υ	8.21	77.13	21.40		65.0	
405=5	 	Z	8.29	76.85	21.32		65.0	
10252- CAC	LTE-TDD (SC-FDMA, 50% RB, 10 MHz, QPSK)	Х	9.81	82.69	23.38	3.98	65.0	± 9.6 %
		Υ	9.69	82.59	23.21		65.0	
10055		Z	9.29	81.25	22.69		65.0	
10253- CAC	LTE-TDD (SC-FDMA, 50% RB, 15 MHz, 16-QAM)	X	8.37	76.69	21.57	3.98	65.0	±9.6 %
		Υ	8.14	76.24	21.23		65.0	
		Z	8.26	76.10	21.20		65.0	
10254- CAC	LTE-TDD (SC-FDMA, 50% RB, 15 MHz, 64-QAM)	X	8.69	77.25	22.08	3.98	65.0	± 9.6 %
		Υ	8.50	76.93	21.80		65.0]
		Ζ	8.58	76.68	21.71		65.0	

10256- CAA 10257- CAA	QPSK) LTE-TDD (SC-FDMA, 100% RB, 1.4	Y	8.85			l .	1	
10257-	LTE-TOD (SC-FDMA 100% PR 14		1 1 7 1 7 1	79.45	22.16		GE O	1
10257-	LTE-TOD (SC-EDMA 100% PR 14	Z	8.73	78.67			65.0	
10257-		X	9.74	80.69	21.83	2.00	65.0	
	MHz, 16-QAM)				21.31	3.98	65.0	± 9.6 %
		Y	9.59	80.32	20.81		65.0	,
		Z	9.63	80.04	20.95		65.0	
	LTE-TDD (SC-FDMA, 100% RB, 1.4 MHz, 64-QAM)	Х	9.62	80.13	21.03	3.98	65.0	± 9.6 %
		Υ	9.43	79.69	20.50		65.0	
		Z	9.55	79.55	20.70		65.0	
10258- CAA	LTE-TDD (SC-FDMA, 100% RB, 1.4 MHz, QPSK)	Х	9.09	82.16	21.89	3.98	65.0	± 9.6 %
		Y	8.77	81.62	21.46		65.0	
		Z	8.39	80.38	21.12		65.0	
10259- CAB	LTE-TDD (SC-FDMA, 100% RB, 3 MHz, 16-QAM)	X	8.43	78.63	21.79	3.98	65.0	± 9.6 %
		Y	8.23	78.33	21.49		65.0	
		Z	8.20	77.76	21.31		65.0	
10260- CAB	LTE-TDD (SC-FDMA, 100% RB, 3 MHz, 64-QAM)	X	8.46	78.42	21.72	3.98	65.0	± 9.6 %
		Υ	8.27	78.12	21.43		65.0	1
		Z	8.26	77.59	21.26		65.0	
10261- CAB	LTE-TDD (SC-FDMA, 100% RB, 3 MHz, QPSK)	Х	9.72	83.07	23.32	3.98	65.0	± 9.6 %
		Y	9.52	82.82	23.06		65.0	
		Z	9.11	81.46	22.57		65.0	
10262- CAC	LTE-TDD (SC-FDMA, 100% RB, 5 MHz, 16-QAM)	X	8.78	79.33	22.68	3.98	65.0	± 9.6 %
		Y	8.62	79.12	22.45		65.0	
		Ż	8.57	78.49	22.19		65.0	
10263- CAC	LTE-TDD (SC-FDMA, 100% RB, 5 MHz, 64-QAM)	X	8.44	77.55	21.74	3.98	65.0	± 9.6 %
		Y	8.21	77.13	21.40		65.0	
		Z	8.29	76.86	21.32		65.0	
10264- CAC	LTE-TDD (SC-FDMA, 100% RB, 5 MHz, QPSK)	X	9.77	82.59	23.33	3.98	65.0	± 9.6 %
		Y	9.63	82.47	23.15		65.0	
		Z	9.25	81.16	22.64		65.0	
10265- CAC	LTE-TDD (SC-FDMA, 100% RB, 10 MHz, 16-QAM)	X	8.59	77.27	21.75	3.98	65.0	±9.6 %
		Υ	8.35	76.82	21.41		65.0	
		Z	8.46	76.64	21.35	*****	65.0	
10266- CAC	LTE-TDD (SC-FDMA, 100% RB, 10 MHz, 64-QAM)	Х	8.88	77.79	22.27	3.98	65.0	± 9.6 %
		Y	8.70	77.49	22.01		65.0	
		Z	8.76	77.18	21.88		65.0	
10267- CAC	LTE-TDD (SC-FDMA, 100% RB, 10 MHz, QPSK)	Х	9.25	79.89	22.21	3.98	65.0	± 9.6 %
		Y	9.14	79.81	22.06		65.0	
		Z	8.95	78.92	21.69		65.0	
10268- CAC	LTE-TDD (SC-FDMA, 100% RB, 15 MHz, 16-QAM)	X	8.99	76.65	21.78	3.98	65.0	± 9.6 %
		Y	8.81	76.35	21.53		65.0	
		Z	8.91	76.18	21.46		65.0	
10269- CAC	LTE-TDD (SC-FDMA, 100% RB, 15 MHz, 64-QAM)	Х	8.91	76.26	21.70	3.98	65.0	± 9.6 %
		Υ	8.73	75.96	21.44		65.0	
		Z	8.84	75.83	21.39		65.0	
10270- CAC	LTE-TDD (SC-FDMA, 100% RB, 15 MHz, QPSK)	Х	8.90	77.57	21.40	3.98	65.0	± 9.6 %
		Y	8.79	77.49	21.27		65.0	
		Z	8.75	76.94	21.02		65.0	

10274- CAB	UMTS-FDD (HSUPA, Subtest 5, 3GPP Rel8.10)	Х	2.78	67.12	16.09	0.00	150.0	± 9.6 %
		Y	2.71	66.52	15.56		150.0	
		Z	2.72	66.59	15.63		150.0	1
10275- CAB	UMTS-FDD (HSUPA, Subtest 5, 3GPP Rel8.4)	Х	1.98	70.91	17.52	0.00	150.0	± 9.6 %
		Υ	1.76	68.59	16.10		150.0	
		Ζ	1.80	69.04	16.33		150.0	
10277- CAA	PHS (QPSK)	X	6.79	72.27	16.39	9.03	50.0	± 9.6 %
		Y	6.45	71.67	15.76		50.0	
10278- CAA	PHS (QPSK, BW 884MHz, Rolloff 0.5)	Z X	6.90 10.13	72.24 81.40	16.49 22.32	9.03	50.0 50.0	± 9.6 %
0,01		Y	10.29	81.97	22.29		50.0	
		ż	9.77	80.32	21.92		50.0	
10279- CAA	PHS (QPSK, BW 884MHz, Rolloff 0.38)	X	10.33	81.63	22.41	9.03	50.0	± 9.6 %
		Υ	10.47	82.16	22,36		50.0	
		Z	9.96	80.55	22.00	 	50.0	
10290- AAB	CDMA2000, RC1, SO55, Full Rate	Х	2.27	74.32	17.90	0.00	150.0	± 9.6 %
		Υ	1.81	70.49	15.86		150.0	
		Z	1.87	70.91	16.13		150.0	
10291- AAB	CDMA2000, RC3, SO55, Full Rate	X	1.36	72.30	17.10	0.00	150.0	± 9.6 %
		Υ	1.04	67.63	14.46		150.0	
10000		Ζ	1.08	68.31	14.87		150.0	
10292- AAB	CDMA2000, RC3, SO32, Full Rate	Х	1.99	79.46	20.52	0.00	150.0	± 9.6 %
		Υ	1.29	71.82	16.85		150.0	
		Z	1.35	72.59	17.26		150.0	
10293- AAB	CDMA2000, RC3, SO3, Full Rate	×	3.14	87.23	23.85	0.00	150.0	± 9.6 %
		Y	1.79	77.07	19.53		150.0	
10295- AAB	CDMA2000, RC1, SO3, 1/8th Rate 25 fr.	Z X	1.82 10.44	77.43 82.93	19.74 24.52	9.03	150.0 50.0	± 9.6 %
70.0		Υ	10.27	82.91	24.32		50.0	
		z	10.06	81.64	23.93		50.0	<u> </u>
10297- AAB	LTE-FDD (SC-FDMA, 50% RB, 20 MHz, QPSK)	X	3.29	71.99	17.83	0.00	150.0	± 9.6 %
		Y	3.04	70.48	16.94		150.0	
		Ζ	3.09	70.76	17.06		150.0	
10298- AAC	LTE-FDD (SC-FDMA, 50% RB, 3 MHz, QPSK)	Х	2.22	71.79	17.28	0.00	150.0	± 9.6 %
		Υ	1.94	69.36	15.82		150.0	
40000	LTT FOR (OC FOLL)	Z	1.98	69.66	16.04		150.0	
10299- AAC	LTE-FDD (SC-FDMA, 50% RB, 3 MHz, 16-QAM)	Х	4.69	77.67	19.45	0.00	150.0	± 9.6 %
		Y	4.12	75.07	17.83		150.0	
10300-	LTE-FDD (SC-FDMA, 50% RB, 3 MHz,	Z	4.54	76.51	18.69	0.00	150.0	1000
AAC	64-QAM)		3.41	71.70	16.24	0.00	150.0	± 9.6 %
		Y	3.02	69.50	14.72		150.0	
10301- AAA	IEEE 802.16e WiMAX (29:18, 5ms, 10MHz, QPSK, PUSC)	X	3.36 6.06	70.96 68.71	15.66 19.27	4.17	150.0 80.0	± 9.6 %
		Y	5.82	67.97	18.75		80.0	
		Ż	6.19	69.17	19.41		80.0	
10302- AAA	IEEE 802.16e WiMAX (29:18, 5ms, 10MHz, QPSK, PUSC, 3 CTRL symbols)	X	6.72	70.11	20.48	4.96	80.0	± 9.6 %
	I TOMILIE, SI OIL I OCO. O OTTLE STITITION							
AAA	TOWN 12, QLON, 1 000, 0 0 THE Symbols	Y	6.33	68.61	19.48		80.0	···

10303-	IEEE 802.16e WIMAX (31:15, 5ms,	X	6.65	70.48	20.70	4.96	80.0	± 9.6 %
AAA	10MHz, 64QAM, PUSC)	 		ļ <u></u>	<u> </u>		ļ	
		Y	6.20	68.74	19.57		80.0	
10304-	IEEE 802.16e WiMAX (29:18, 5ms,	Z	6.66 6.16	70.35 69.37	20.48	4.47	80.0	. 0 0 0/
AAA	10MHz, 64QAM, PUSC)				19.66	4.17	80.0	± 9.6 %
		Y	5.81	67.99	18.75		80.0	
10305-	IEEE 900 460 M/MAY (04:45, 40	Z	6.16	69.23	19.45		80.0	
AAA	IEEE 802.16e WiMAX (31:15, 10ms, 10MHz, 64QAM, PUSC, 15 symbols)	X	9.30	81.07	26.04	6.02	50.0	± 9.6 %
		Y	8.89	81.17	26.15		50.0	
10306-	IEEE 802.16e WiMAX (29:18, 10ms,	Z X	9.30	80.60	25.61		50.0	
AAA	10MHz, 64QAM, PUSC, 18 symbols)		7.60	74.94	23.58	6.02	50.0	± 9.6 %
		Y	6.58	71.27	21.48		50.0	
10307-	IEEE 902 160 M/MAY (20:49, 40	Z	7.65	74.77	23.31		50.0	
AAA	IEEE 802.16e WIMAX (29:18, 10ms, 10MHz, QPSK, PUSC, 18 symbols)	X	7.89	76.12	23.89	6.02	50.0	± 9.6 %
		Y	6.67	71.96	21.62	••••	50.0	
10200	IEEE 000 460 MEMAY (00:40, 40	Z	7.93	75.88	23.59	6.5-	50.0	. =
10308- AAA	IEEE 802.16e WIMAX (29:18, 10ms, 10MHz, 16QAM, PUSC)	X	8.03	76.77	24.18	6.02	50.0	± 9.6 %
		Y	6.71	72.32	21.80		50.0	
10200	1555 000 40- MENAN (00 40 40	Z	8.07	76.51	23.87		50.0	
10309- AAA	IEEE 802.16e WiMAX (29:18, 10ms, 10MHz, 16QAM, AMC 2x3, 18 symbols)	X	7.75	75.30	23.75	6.02	50.0	± 9.6 %
 -		Y	6.70	71.56	21.63		50.0	
40040	IFFF 000 40 - NEW 400 40 40	Z	7.79	75.10	23.47		50.0	
10310- AAA	IEEE 802.16e WiMAX (29:18, 10ms, 10MHz, QPSK, AMC 2x3, 18 symbols)	X	7.67	75.32	23.64	6.02	50.0	± 9.6 %
		Υ	6.59	71.48	21.48		50.0	
10011		Z	7.72	75.12	23.36		50.0	
10311- AAB	LTE-FDD (SC-FDMA, 100% RB, 15 MHz, QPSK)	X	3.65	71.15	17.38	0.00	150.0	± 9.6 %
		Y	3.40	69.80	16.59		150.0	
		Z	3.45	70.04	16.69		150.0	
10313- AAA	IDEN 1:3	X	8.19	79.62	19.75	6.99	70.0	± 9.6 %
		Y	7.93	79.22	19.41		70.0	
		Z	7.49	77.80	19.02		70.0	
10314- AAA	IDEN 1:6	Х	9.48	83.29	23.38	10.00	30.0	± 9.6 %
		Υ	9.95	84.52	23.69	****	30.0	
		Z	8.48	80.77	22.38		30.0	
10315- AAB	IEEE 802.11b WiFi 2.4 GHz (DSSS, 1 Mbps, 96pc duty cycle)	X	1.25	66.08	16.91	0.17	150.0	± 9.6 %
		Υ	1.20	64.89	15.87		150.0	
		Z	1.21	65.13	16.03		150.0	
10316- AAB	IEEE 802.11g WiFi 2.4 GHz (ERP- OFDM, 6 Mbps, 96pc duty cycle)	X	4.90	67.19	16.76	0.17	150.0	± 9.6 %
		Υ	4.85	66.99	16.52		150.0	
		Z	4.87	67.02	16.55		150.0	
10317- AAB	IEEE 802.11a WiFi 5 GHz (OFDM, 6 Mbps, 96pc duty cycle)	X	4.90	67.19	16.76	0.17	150.0	± 9.6 %
		Υ	4.85	66.99	16.52		150.0	
		Z	4.87	67.02	16.55		150.0	
10400- AAC	IEEE 802.11ac WiFi (20MHz, 64-QAM, 99pc duty cycle)	Х	5.03	67.46	16.67	0.00	150.0	± 9.6 %
		Υ	4.97	67.23	16.42		150.0	
4.5.1.		Z	4.99	67.27	16.45		150.0	
10401- AAC	IEEE 802.11ac WiFi (40MHz, 64-QAM, 99pc duty cycle)	Х	5.60	67.40	16.67	0.00	150.0	± 9.6 %
		Υ	5.56	67.25	16.46		150.0	
		Z	5.57	67.25	16.48		150.0	

10402- AAC	IEEE 802.11ac WiFi (80MHz, 64-QAM, 99pc duty cycle)	X	5.93	68.04	16.82	0.00	150.0	± 9.6 %
		Y	5.88	67.87	16.62		150.0	
		Z	5.89	67.90	16.63	-	150.0	!
10403- AAB	CDMA2000 (1xEV-DO, Rev. 0)	Х	2.27	74.32	17.90	0.00	115.0	± 9.6 %
		Υ	1.81	70.49	15.86		115.0	
		Z	1.87	70.91	16.13		115.0	
10404- AAB	CDMA2000 (1xEV-DO, Rev. A)	Х	2.27	74.32	17.90	0.00	115.0	± 9.6 %
		Y	1.81	70.49	15.86		115.0	
40400	ODMINGO DOS DOS DOS DOS DOS DOS DOS DOS DOS DO	Z	1.87	70.91	16.13		115.0	
10406- AAB	CDMA2000, RC3, SO32, SCH0, Full Rate	Х	100.00	127.40	33.82	0.00	100.0	± 9.6 %
		Y	100.00	122.61	31.43		100.0	
40440	1.TE TDD (00 ED) (4 DD (0.11)	Z	100.00	123.45	32.03		100.0	
10410- AAB	LTE-TDD (SC-FDMA, 1 RB, 10 MHz, QPSK, UL Subframe=2,3,4,7,8,9)	X	100.00	121.97	31.96	3.23	80.0	± 9.6 %
		Y	100.00	119.93	30.78		80.0	
10/15	1EEE 000 446 MEE 0 4 OU 10000 1	Z	100.00	120.31	31.22		80.0	
10415- AAA	IEEE 802.11b WiFi 2.4 GHz (DSSS, 1 Mbps, 99pc duty cycle)	X	1.07	64.27	15.93	0.00	150.0	± 9.6 %
		Υ	1.04	63.30	14.96		150.0	
40440		Z	1.04	63.46	15.09		150.0	
10416- AAA	IEEE 802.11g WiFi 2.4 GHz (ERP- OFDM, 6 Mbps, 99pc duty cycle)	Х	4.79	67.01	16.59	0.00	150.0	± 9.6 %
		Υ	4.74	66.82	16.35		150.0	
40447	VEED OOD ALL STREET OF A SECTION AS	Z	4.76	66.83	16.37		150.0	
10417- AAA	IEEE 802.11a/h WiFi 5 GHz (OFDM, 6 Mbps, 99pc duty cycle)	Х	4.79	67.01	16.59	0.00	150.0	± 9.6 %
		Υ	4.74	66.82	16.35		150.0	
42442		Z	4.76	66.83	16.37		150.0	
10418- AAA	IEEE 802.11g WiFi 2.4 GHz (DSSS- OFDM, 6 Mbps, 99pc duty cycle, Long preambule)	X	4.77	67.15	16.59	0.00	150.0	± 9.6 %
		Υ	4.73	66.95	16.35		150.0	
10110		Z	4.74	66.96	16.37		150.0	
10419- AAA	IEEE 802.11g WiFi 2.4 GHz (DSSS- OFDM, 6 Mbps, 99pc duty cycle, Short preambule)	Х	4.80	67.11	16.60	0.00	150.0	± 9.6 %
		Υ	4.75	66.92	16.36		150.0	
		Z	4.76	66.93	16.38		150.0	
10422- AAA	IEEE 802.11n (HT Greenfield, 7.2 Mbps, BPSK)	X	4.93	67.11	16.61	0.00	150.0	± 9.6 %
		Υ	4.88	66.93	16.38		150.0	****
121-2		Z	4.90	66.94	16.40		150.0	
10423- AAA	IEEE 802.11n (HT Greenfield, 43.3 Mbps, 16-QAM)	Х	5.16	67.53	16.76	0.00	150.0	± 9.6 %
		Υ	5.10	67.33	16.53		150.0	
40.40.4		Ζ	5.12	67.36	16.55		150.0	
10424- AAA	IEEE 802.11n (HT Greenfield, 72.2 Mbps, 64-QAM)	X	5.06	67.46	16.72	0.00	150.0	± 9.6 %
		Υ	5.01	67.26	16.49		150.0	
10.155		Ζ	5.02	67.28	16.51		150.0	
10425- AAA	IEEE 802.11n (HT Greenfield, 15 Mbps, BPSK)	Х	5.63	67.84	16.88	0.00	150.0	± 9.6 %
		Y	5.58	67.63	16.65		150.0	
		Z	5.59	67.66	16.67		150.0	
10426- AAA	IEEE 802.11n (HT Greenfield, 90 Mbps, 16-QAM)	Х	5.65	67.87	16.88	0.00	150.0	± 9.6 %
		Υ	5.59	67.67	16.66		150.0	
 +		Z	5.60	67.69	16.68		150.0	

10427- AAA	IEEE 802.11n (HT Greenfield, 150 Mbps, 64-QAM)	X	5.67	67.88	16.88	0.00	150.0	± 9.6 %
		Y	5.61	67.68	16.67		150.0	
		Ż	5.63	67.72	16.69		150.0	
10430- AAA	LTE-FDD (OFDMA, 5 MHz, E-TM 3.1)	X	4.49	70.32	18.41	0.00	150.0	± 9.6 %
		Y	4.47	70.35	18.30		150.0	
		Z	4.43	69.94	18.10		150.0	
10431- AAA	LTE-FDD (OFDMA, 10 MHz, E-TM 3.1)	Х	4.57	67.64	16.73	0.00	150.0	± 9.6 %
		Υ	4.50	67.37	16.44		150.0	
10100		Z	4.52	67.40	16.48		150.0	
10432- AAA	LTE-FDD (OFDMA, 15 MHz, E-TM 3.1)	Х	4.84	67.52	16.72	0.00	150.0	± 9.6 %
		Y	4.78	67.30	16.46		150.0	
10400	LTE EDD (OFDMA COMMILE THAN A)	Z	4.81	67.32	16.49		150.0	
10433- AAA	LTE-FDD (OFDMA, 20 MHz, E-TM 3.1)	X	5.08	67.52	16.75	0.00	150.0	± 9.6 %
		Y	5.02	67.32	16.52		150.0	
10424	M CDMA (DC Tonk Market Land Company)	Z	5.04	67.34	16.54		150.0	
10434- AAA	W-CDMA (BS Test Model 1, 64 DPCH)	X	4.58	71.00	18.44	0.00	150.0	± 9.6 %
		Υ	4.56	71.04	18.32		150.0	
10435-	LTC TDD (OO CDL)	Z	4.50	70.55	18.09		150.0	
AAB	LTE-TDD (SC-FDMA, 1 RB, 20 MHz, QPSK, UL Subframe=2,3,4,7,8,9)	X	100.00	121.83	31.89	3.23	80.0	± 9.6 %
		Y	100.00	119.78	30.72		80.0	
10447-	LTE EDD (OED) IA E THE A	Z	100.00	120.18	31.16		80.0	
10447- AAA	LTE-FDD (OFDMA, 5 MHz, E-TM 3.1, Clipping 44%)	Х	3.91	67.81	16.42	0.00	150.0	± 9.6 %
		Υ	3.82	67.43	16.03		150.0	
		Z	3.85	67.45	16.10		150.0	
10448- AAA	LTE-FDD (OFDMA, 10 MHz, E-TM 3.1, Clippin 44%)	X	4.37	67.41	16.59	0.00	150.0	± 9.6 %
		Υ	4.31	67.14	16.30		150.0	
		Z	4.33	67.16	16.33		150.0	
10449- AAA	LTE-FDD (OFDMA, 15 MHz, E-TM 3.1, Cliping 44%)	Х	4.61	67.35	16.62	0.00	150.0	± 9.6 %
		Υ	4.56	67.11	16.36		150.0	
		Z	4.57	67.13	16.39		150.0	
10450- AAA	LTE-FDD (OFDMA, 20 MHz, E-TM 3.1, Clipping 44%)	X	4.78	67.27	16.62	0.00	150.0	± 9.6 %
		Υ	4.73	67.06	16.37	····	150.0	
		Z	4.75	67.08	16.40		150.0	
10451- AAA	W-CDMA (BS Test Model 1, 64 DPCH, Clipping 44%)	X	3.87	68.19	16.26	0.00	150.0	± 9.6 %
		Υ	3.76	67.74	15.84		150.0	
10.150		Z	3.80	67.77	15.91		150.0	
10456- AAA	IEEE 802.11ac WiFi (160MHz, 64-QAM, 99pc duty cycle)	X	6.48	68.45	17.03	0.00	150.0	± 9.6 %
		Y	6.43	68.27	16.83		150.0	
10		Z	6.44	68.31	16.86		150.0	
10457- AAA	UMTS-FDD (DC-HSDPA)	Х	3.93	65.66	16.35	0.00	150.0	± 9.6 %
		Υ	3.90	65.46	16.09		150.0	
		Z	3.90	65.49	16.13		150.0	
10458- AAA	CDMA2000 (1xEV-DO, Rev. B, 2 carriers)	Х	3.65	67.27	15.76	0.00	150.0	± 9.6 %
		Υ	3.56	66.88	15.33		150.0	
		Z	3.59	66.88	15.43		150.0	
10459- AAA	CDMA2000 (1xEV-DO, Rev. B, 3 carriers)	Х	4.75	65.30	16.25	0.00	150.0	± 9.6 %
		Y	4.56	64.61	15.72		150.0	
		Z	4.62	64.74	15.85		150.0	

10460- AAA	UMTS-FDD (WCDMA, AMR)	Х	1.26	74.40	19.85	0.00	150.0	± 9.6 %
		Y	0.98	69.11	16.84		150.0	
		Ž	1.02	70.09	17.34	<u> </u>	150.0	
10461- AAA	LTE-TDD (SC-FDMA, 1 RB, 1.4 MHz, QPSK, UL Subframe=2,3,4,7,8,9)	Х	100.00	124.67	33.28	3.29	80.0	± 9.6 %
		Υ	100.00	122.71	32.15		80.0	
		Z	100.00	122.52	32.32	Î	80.0	
10462- AAA	LTE-TDD (SC-FDMA, 1 RB, 1.4 MHz, 16-QAM, UL Subframe=2,3,4,7,8,9)	Х	100.00	112.53	27.42	3.23	80.0	± 9.6 %
		Υ	100.00	109.84	25.94		80.0	
40455		Z	100.00	110.74	26.63		80.0	
10463- AAA	LTE-TDD (SC-FDMA, 1 RB, 1.4 MHz, 64-QAM, UL Subframe=2,3,4,7,8,9)	Х	100.00	110.09	26.24	3.23	80.0	± 9.6 %
		Y	100.00	107.30	24.71		80.0	
40404	LTC TDD (OO ED)(A 4 DD OA)	Z	100.00	108.46	25.52		80.0	
10464- AAA	LTE-TDD (SC-FDMA, 1 RB, 3 MHz, QPSK, UL Subframe=2,3,4,7,8,9)	X	100.00	123.17	32.44	3.23	80.0	± 9.6 %
		Y	100.00	121.02	31.22		80.0	
10465-	LITE TOD (SC EDAM 4 DD 2 MHz 42	Z	100.00	121.02	31.48	0.00	80.0	
AAA	LTE-TDD (SC-FDMA, 1 RB, 3 MHz, 16- QAM, UL Subframe=2,3,4,7,8,9)	X	100.00	112.13	27.22	3.23	80,0	± 9.6 %
		Y	100.00	109.39	25.71		80.0	
10466-	LTE-TDD (SC-FDMA, 1 RB, 3 MHz, 64-	Z	100.00	110.36	26.43		80.0	
AAA	QAM, UL Subframe=2,3,4,7,8,9)	X	100.00	109.70	26.05	3.23	80.0	± 9.6 %
		Υ	100.00	106.88	24.51		80.0	
40407	LTE TOD (OO ED) (A 4 DD CAUL	Z	100.00	108.09	25.34		80.0	
10467- AAB	LTE-TDD (SC-FDMA, 1 RB, 5 MHz, QPSK, UL Subframe=2,3,4,7,8,9)	Х	100.00	123.35	32.52	3.23	80.0	± 9.6 %
		Υ	100.00	121.21	31.30		80.0	
		Z	100.00	121.18	31.55		80.0	
10468- AAB	LTE-TDD (SC-FDMA, 1 RB, 5 MHz, 16- QAM, UL Subframe=2,3,4,7,8,9)	Х	100.00	112.26	27.27	3.23	80.0	± 9.6 %
		Υ	100.00	109.52	25.77		80.0	
		Z	100.00	110.48	26.49		80.0	
10469- AAB	LTE-TDD (SC-FDMA, 1 RB, 5 MHz, 64- QAM, UL Subframe=2,3,4,7,8,9)	Х	100.00	109.71	26.05	3.23	80.0	± 9.6 %
		Υ	100.00	106.88	24.50		80.0	
		Z	100.00	108.10	25.34		80.0	
10470- AAB	LTE-TDD (SC-FDMA, 1 RB, 10 MHz, QPSK, UL Subframe=2,3,4,7,8,9)	X	100.00	123.38	32.53	3.23	80.0	± 9.6 %
		Υ	100.00	121.23	31.30		80.0	
		Z	100.00	121.21	31.55		80.0	
10471- AAB	LTE-TDD (SC-FDMA, 1 RB, 10 MHz, 16- QAM, UL Subframe=2,3,4,7,8,9)	Х	100.00	112.22	27.25	3.23	80.0	± 9.6 %
		Υ	100.00	109.48	25.75		80.0	
70.150		Z	100.00	110.44	26.46		80.0	
10472- AAB	LTE-TDD (SC-FDMA, 1 RB, 10 MHz, 64- QAM, UL Subframe=2,3,4,7,8,9)	X	100.00	109.68	26.03	3.23	80.0	± 9.6 %
		Υ	100.00	106.84	24.48		80.0	
40.4=0	LITE TOP (OR FOLL)	Z	100.00	108.06	25.32		80.0	
10473- AAB	LTE-TDD (SC-FDMA, 1 RB, 15 MHz, QPSK, UL Subframe=2,3,4,7,8,9)	X	100.00	123.36	32.52	3.23	80.0	± 9.6 %
		Υ	100.00	121.21	31.29		80.0	
10474-	LTE-TDD (SC-FDMA, 1 RB, 15 MHz, 16-	Z X	100.00 100.00	121.18 112.23	31.54 27.26	3.23	80.0	± 9.6 %
AAB	QAM, UL Subframe=2,3,4,7,8,9)	1.7	400.00	400.15	0			
		Υ	100.00	109.49	25.75		80.0	<u> </u>
10175	LITE TOD (OO FDMA 4 DD 45 ML)	Z	100.00	110.45	26.47		80.0	
10475- AAB	LTE-TDD (SC-FDMA, 1 RB, 15 MHz, 64- QAM, UL Subframe=2,3,4,7,8,9)	Х	100.00	109.69	26.03	3.23	80.0	± 9.6 %
		Y	100.00	106.85	24.48		80.0	
		Z	100.00	108.07	25.32		80.0	

10477- AAB	LTE-TDD (SC-FDMA, 1 RB, 20 MHz, 16-QAM, UL Subframe=2,3,4,7,8,9)	Х	100.00	112.10	27.19	3,23	80.0	± 9.6 %
		Y	100.00	109.35	25.68		80.08	-
		Z	100.00	110.33	26.40		80.0	
10478- AAB	LTE-TDD (SC-FDMA, 1 RB, 20 MHz, 64- QAM, UL Subframe=2,3,4,7,8,9)	X	100.00	109.65	26.01	3.23	80.0	±9.6 %
		Y	100.00	106.81	24.47		80.0	
		Z	100.00	108.04	25.30		80.0	
10479- AAA	LTE-TDD (SC-FDMA, 50% RB, 1.4 MHz, QPSK, UL Subframe=2,3,4,7,8,9)	Х	14.38	94.20	26.88	3.23	80.0	± 9.6 %
		Υ	12.62	91.51	25.59		80.0	
		Z	11.98	90.33	25.40		80.0	
10480- AAA	LTE-TDD (SC-FDMA, 50% RB, 1.4 MHz, 16-QAM, UL Subframe=2,3,4,7,8,9)	X	16.92	91.85	24.70	3.23	80.0	± 9.6 %
		Y	16.07	90.43	23.78		80.0	
		Z	14.43	88.66	23.48		80.0	
10481- AAA	LTE-TDD (SC-FDMA, 50% RB, 1.4 MHz, 64-QAM, UL Subframe=2,3,4,7,8,9)	X	15.52	89.82	23.79	3.23	80.0	± 9.6 %
***		Υ	14.42	88.14	22.78		80.0	
1-1-1		Z	13.29	86.80	22.62		80.0	
10482- AAA	LTE-TDD (SC-FDMA, 50% RB, 3 MHz, QPSK, UL Subframe=2,3,4,7,8,9)	Х	7.56	82.70	21.88	2.23	80.0	± 9.6 %
		Υ	6.34	79.89	20.64		80.0	
		Z	6.13	78.95	20.35		80.0	
10483- AAA	LTE-TDD (SC-FDMA, 50% RB, 3 MHz, 16-QAM, UL Subframe=2,3,4,7,8,9)	X	10.42	84.68	22.62	2.23	80.0	± 9.6 %
		Y	9.52	82.90	21.60		80.0	
		Z	9.24	82.26	21.60		80.0	:
10484- AAA	LTE-TDD (SC-FDMA, 50% RB, 3 MHz, 64-QAM, UL Subframe=2,3,4,7,8,9)	Х	9.76	83.43	22,21	2.23	80.0	± 9.6 %
		Υ	8.92	81.70	21.20		80.0	
		Z	8.78	81.26	21.26		80.0	
10485- AAB	LTE-TDD (SC-FDMA, 50% RB, 5 MHz, QPSK, UL Subframe=2,3,4,7,8,9)	Х	7.43	82.48	22.31	2.23	80.0	± 9.6 %
		Υ	6.34	79.89	21.17		80.0	
		Ζ	6.26	79.21	20.92		80.0	
10486- AAB	LTE-TDD (SC-FDMA, 50% RB, 5 MHz, 16-QAM, UL Subframe=2,3,4,7,8,9)	Х	5.54	75.02	19.37	2.23	80.0	± 9.6 %
		Υ	5.16	73.91	18.72		80.0	
		Z	5.15	73.47	18.58		80.0	
10487- AAB	LTE-TDD (SC-FDMA, 50% RB, 5 MHz, 64-QAM, UL Subframe=2,3,4,7,8,9)	Х	5.49	74.50	19.17	2.23	80.0	±9.6 %
		Υ	5.13	73.46	18.54		80.0	
		Z	5.13	73.07	18.42		80.0	
10488- AAB	LTE-TDD (SC-FDMA, 50% RB, 10 MHz, QPSK, UL Subframe=2,3,4,7,8,9)	Х	6.90	79.78	21.64	2.23	80.0	± 9.6 %
		Y	6.14	77.86	20.75		80.0	
		Z	6.18	77.51	20.58		80.0	
10489- AAB	LTE-TDD (SC-FDMA, 50% RB, 10 MHz, 16-QAM, UL Subframe=2,3,4,7,8,9)	X	5.38	73.43	19.44	2.23	80.0	± 9.6 %
		Υ	5.09	72.55	18.91		80.0	
		Z	5.16	72.40	18.83		80.0	
10490- AAB	LTE-TDD (SC-FDMA, 50% RB, 10 MHz, 64-QAM, UL Subframe=2,3,4,7,8,9)	Х	5.41	72.95	19.27	2.23	80.0	± 9.6 %
		Υ	5.14	72.16	18.78		80.0	
		Z	5.21	72.02	18.71		80.0	
10491- AAB	LTE-TDD (SC-FDMA, 50% RB, 15 MHz, QPSK, UL Subframe=2,3,4,7,8,9)	Х	6.32	76.48	20.47	2.23	80.0	± 9.6 %
		Υ	5.85	75.21	19.82		80.0	
		Z	5.92	75.01	19.70		80.0	
10492- AAB	LTE-TDD (SC-FDMA, 50% RB, 15 MHz, 16-QAM, UL Subframe=2,3,4,7,8,9)	Х	5,50	72.00	19.03	2.23	80.0	± 9.6 %
		Y	5.27	71.31	18.59		80.0	
		Z						

40400	LITE TOD (OO FOLK) FOR OR JENNI	1		T				
10493- AAB	LTE-TDD (SC-FDMA, 50% RB, 15 MHz, 64-QAM, UL Subframe=2,3,4,7,8,9)	X	5.54	71.72	18.94	2.23	80.0	± 9.6 %
		Υ	5.32	71.08	18.52		0.08	
		Z	5.41	71.05	18.49		80.0	
10494- AAB	LTE-TDD (SC-FDMA, 50% RB, 20 MHz, QPSK, UL Subframe=2,3,4,7,8,9)	Х	7.25	78.81	21.14	2.23	80.0	± 9.6 %
		Υ	6.59	77.27	20.41		80.0	
		Z	6.62	76.95	20.25		80.0	
10495- AAB	LTE-TDD (SC-FDMA, 50% RB, 20 MHz, 16-QAM, UL Subframe=2,3,4,7,8,9)	Х	5.65	72.70	19.29	2.23	80.0	± 9.6 %
		Y	5.39	71.95	18.83		80.0	
		Z	5.48	71.90	18.78		80.0	
10496- AAB	LTE-TDD (SC-FDMA, 50% RB, 20 MHz, 64-QAM, UL Subframe=2,3,4,7,8,9)	X	5.64	72.15	19.11	2.23	80.0	± 9.6 %
		Y	5.41	71.48	18.68		80.0	
		Z	5.50	71.45	18.64		80.0	
10497- AAA	LTE-TDD (SC-FDMA, 100% RB, 1.4 MHz, QPSK, UL Subframe=2,3,4,7,8,9)	×	6.62	80.74	20.69	2.23	80.0	± 9.6 %
		Y	5.48	77.81	19.35		80.0	1.
		Z	5.31	76.98	19.14		80.0	
10498- AAA	LTE-TDD (SC-FDMA, 100% RB, 1.4 MHz, 16-QAM, UL Subframe=2,3,4,7,8,9)	Х	4.90	73.48	17.22	2.23	80.0	± 9.6 %
		Υ	4.27	71.53	16.16		80.0	
		Z	4.35	71.46	16.28		80.0	1
10499- AAA	LTE-TDD (SC-FDMA, 100% RB, 1.4 MHz, 64-QAM, UL Subframe=2,3,4,7,8,9)	Х	4.83	72.93	16.89	2.23	80.0	± 9.6 %
		Y	4.21	71.00	15.82		80.0	
		Z	4.31	71.03	15.99		80.0	
10500- AAA	LTE-TDD (SC-FDMA, 100% RB, 3 MHz, QPSK, UL Subframe=2,3,4,7,8,9)	Х	6.85	80.51	21.77	2.23	80.0	± 9.6 %
		Υ	6.00	78.35	20.77		80.0	
		Z	6.00	77.87	20.57		80.0	
10501- AAA	LTE-TDD (SC-FDMA, 100% RB, 3 MHz, 16-QAM, UL Subframe=2,3,4,7,8,9)	Х	5.43	74.16	19.30	2.23	80.0	± 9.6 %
		Y	5.10	73.18	18.71		0.08	
		Z	5.13	72.87	18.60		80.0	
10502- AAA	LTE-TDD (SC-FDMA, 100% RB, 3 MHz, 64-QAM, UL Subframe=2,3,4,7,8,9)	Х	5.44	73.80	19.13	2.23	80.0	± 9.6 %
		Υ	5.13	72.89	18.57		80.0	
		Ζ	5.15	72.59	18.46		80.0	
10503- AAB	LTE-TDD (SC-FDMA, 100% RB, 5 MHz, QPSK, UL Subframe=2,3,4,7,8,9)	Х	6.81	79.57	21.56	2.23	80.0	± 9.6 %
		Υ	6.06	77.64	20.66		80.0	
		Z	6.11	77.33	20.51		80.0	
10504- AAB	LTE-TDD (SC-FDMA, 100% RB, 5 MHz, 16-QAM, UL Subframe=2,3,4,7,8,9)	Х	5.36	73.36	19.40	2.23	80.0	± 9.6 %
		Υ	5.07	72.47	18.86		80.0	
		Z	5.14	72.33	18.79		80.0	
10505- AAB	LTE-TDD (SC-FDMA, 100% RB, 5 MHz, 64-QAM, UL Subframe=2,3,4,7,8,9)	X	5.38	72.87	19.23	2.23	80.0	± 9.6 %
		Υ	5.11	72.07	18.73		80.0	
		Z	5.19	71.95	18.67		80.0	
10506- AAB	LTE-TDD (SC-FDMA, 100% RB, 10 MHz, QPSK, UL Subframe=2,3,4,7,8,9)	Х	7.19	78.66	21.07	2.23	80.0	± 9.6 %
		Υ	6.54	77.11	20.34		80.0	
		Z	6.57	76.81	20.18		80.0	
10507- 4AB	LTE-TDD (SC-FDMA, 100% RB, 10 MHz, 16-QAM, UL	X	5.63	72.64	19.26	2.23	80.0	± 9.6 %
	Subframe=2,3,4,7,8,9)	1 1					I	1
	Subframe=2,3,4,7,8,9)	Y	5.37	71.89	18.79		80.0	

10508- AAB	LTE-TDD (SC-FDMA, 100% RB, 10 MHz, 64-QAM, UL Subframe=2,3,4,7,8,9)	X	5.63	72.09	19.07	2.23	80.0	± 9.6 %
		Y	5.39	71.41	18.64		80.0	
		Z	5.49	71.39	18.61		80.0	
10509- AAB	LTE-TDD (SC-FDMA, 100% RB, 15 MHz, QPSK, UL Subframe=2,3,4,7,8,9)	Х	6.80	75.80	19.99	2.23	80.0	±9.6 %
		Υ	6.40	74.81	19.47		80.0	
		Z	6.44	74.60	19.35		80.0	
10510- AAB	LTE-TDD (SC-FDMA, 100% RB, 15 MHz, 16-QAM, UL Subframe=2,3,4,7,8,9)	X	6.00	71.87	18.97	2.23	80.0	± 9.6 %
		Υ	5.78	71.27	18.59		80.0	
10711		Z	5.87	71.27	18.56		80.0	
10511- AAB	LTE-TDD (SC-FDMA, 100% RB, 15 MHz, 64-QAM, UL Subframe=2,3,4,7,8,9)	X	5.98	71.43	18.84	2.23	80.0	± 9.6 %
		Y	5.78	70.88	18.48		80.0	
		Z	5.87	70.89	18.46		80.0	-
10512- AAB	LTE-TDD (SC-FDMA, 100% RB, 20 MHz, QPSK, UL Subframe=2,3,4,7,8,9)	X	7.65	78.39	20.81	2.23	80.0	± 9.6 %
		Y	7.04	77.04	20.17		80.0	
40540	LITE TOD (OO FENAL ASSESSMENT)	Z	7.05	76.73	20.01		80.0	
10513- AAB	LTE-TDD (SC-FDMA, 100% RB, 20 MHz, 16-QAM, UL Subframe=2,3,4,7,8,9)	X	5.99	72.54	19.22	2.23	80.0	±9.6 %
		Y	5.74	71.83	18.79		80.0	
10511		Z	5.84	71.84	18.77		80.0	
10514- AAB	LTE-TDD (SC-FDMA, 100% RB, 20 MHz, 64-QAM, UL Subframe=2,3,4,7,8,9)	X	5.89	71.84	19.00	2.23	80.0	± 9.6 %
		Υ	5.67	71.22	18.61		80.0	
		Z	5.77	71.23	18.59		80.0	
10515- AAA	IEEE 802.11b WiFi 2.4 GHz (DSSS, 2 Mbps, 99pc duty cycle)	X	1.04	64.60	16.09	0.00	150.0	± 9.6 %
		Y	1.01	63.51	15.03		150.0	
40540	VEET 000 441 M/E: 0.4 OU. /D000 5.5	Z	1.00	63.69	15.18		150.0	
10516- AAA	IEEE 802.11b WiFi 2.4 GHz (DSSS, 5.5 Mbps, 99pc duty cycle)	X	1.58	89.32	26.18	0.00	150.0	±9.6%
		Y	0.68	71.98	18.30		150.0	
10517-	IEEE 802.11b WiFi 2.4 GHz (DSSS, 11	Z	0.78	74.89	19.62	0.00	150.0	
AAA	Mbps, 99pc duty cycle)	Y	0.96	68.28 65.73	17.72	0.00	150.0	±9.6 %
		Z	0.88	66.23	16.14		150.0 150.0	
10518- AAA	IEEE 802.11a/h WiFi 5 GHz (OFDM, 9 Mbps, 99pc duty cycle)	X	4.79	67.10	16.58	0.00	150.0	± 9.6 %
		Υ	4.74	66.90	16.34		150.0	
		Z	4.76	66.92	16.36		150.0	
10519- AAA	IEEE 802.11a/h WiFi 5 GHz (OFDM, 12 Mbps, 99pc duty cycle)	Х	5.03	67.42	16.72	0.00	150.0	± 9.6 %
		Y	4.98	67.22	16.49		150.0	
10500	IFFE OOD 44 - IL MEE' E OUL (OFFICE OF	Z	5.00	67.24	16.51		150.0	
10520- AAA	IEEE 802.11a/h WIFi 5 GHz (OFDM, 18 Mbps, 99pc duty cycle)	X	4.88	67.42	16.66	0.00	150.0	± 9.6 %
		Y	4.82 4.84	67.20	16.42		150.0	
10521- AAA	IEEE 802.11a/h WiFi 5 GHz (OFDM, 24 Mbps, 99pc duty cycle)	X	4.81	67.23 67.44	16.44 16.66	0.00	150.0 150.0	± 9.6 %
		Y	4.75	67.21	16.40		150.0	
		Z	4.77	67.24	16.43		150.0	
10522- AAA	IEEE 802.11a/h WiFi 5 GHz (OFDM, 36 Mbps, 99pc duty cycle)	Х	4.84	67.34	16.65	0.00	150.0	± 9.6 %
		Υ	4.79	67.14	16.41		150.0	
		Z	4.81	67.14	16.43		150.0	

10523- AAA	IEEE 802.11a/h WiFi 5 GHz (OFDM, 48 Mbps, 99pc duty cycle)	Х	4.72	67.29	16.53	0.00	150.0	± 9.6 %
		Y	4.66	67.07	16.29		150.0	
		Z	4.68	67.09	16.31		150.0	
10524- AAA	IEEE 802.11a/h WiFi 5 GHz (OFDM, 54 Mbps, 99pc duty cycle)	Х	4.80	67.32	16.65	0.00	150.0	± 9.6 %
		Υ	4.75	67.12	16.41		150.0	
		Z	4.77	67.13	16.43		150.0	
10525- AAA	IEEE 802.11ac WiFi (20MHz, MCS0, 99pc duty cycle)	X	4.74	66.35	16.23	0.00	150.0	± 9.6 %
		Y	4.69	66.14	16.00		150.0	
10500	IEEE 000 44 MEET (00) III - MOOA	Z	4.71	66.16	16.01		150.0	
10526- AAA	IEEE 802.11ac WiFi (20MHz, MCS1, 99pc duty cycle)	X	4.97	66.77	16.38	0.00	150.0	± 9.6 %
		Y	4.91	66.56	16.14		150.0	
10527-	IEEE 902 44 no Mici (20MH - MCCC)	Z	4.92	66.58	16.16		150.0	
AAA	IEEE 802.11ac WiFi (20MHz, MCS2, 99pc duty cycle)	X	4.88	66.77	16.35	0.00	150.0	± 9.6 %
		Y	4.82	66.54	16.10		150.0	
10528-	1555 900 44 co MIST (005 III - 25000	Z	4.84	66.57	16.13	0.00	150.0	
10528- AAA	IEEE 802.11ac WiFi (20MHz, MCS3, 99pc duty cycle)	X	4.90	66.79	16.38	0.00	150.0	± 9.6 %
		Y	4.84	66.56	16.14		150.0	
10529-		Z	4.86	66.59	16.16		150.0	
AAA	IEEE 802.11ac WiFi (20MHz, MCS4, 99pc duty cycle)	X	4.90	66.79	16.38	0.00	150.0	±9.6 %
		Y	4.84	66.56	16.14		150.0	
40504	IEEE 000 44 - WIEL (00411 MO00	Z	4.86	66.59	16.16		150.0	
10531- AAA	IEEE 802.11ac WiFi (20MHz, MCS6, 99pc duty cycle)	Х	4.93	66.97	16.42	0.00	150.0	± 9.6 %
		Υ	4.86	66.72	16.17		150.0	
		Z	4.88	66.75	16.19		150.0	
10532- AAA	IEEE 802.11ac WiFi (20MHz, MCS7, 99pc duty cycle)	X	4.77	66.86	16.39	0.00	150.0	± 9.6 %
		Υ	4.71	66.60	16.12		150.0	
		Z	4.73	66.64	16.15		150.0	
10533- AAA	IEEE 802.11ac WiFi (20MHz, MCS8, 99pc duty cycle)	Х	4.92	66.80	16.36	0.00	150.0	± 9.6 %
		Υ	4.86	66.58	16.11		150.0	
		Z	4.87	66.60	16.13		150.0	
10534- AAA	IEEE 802.11ac WiFi (40MHz, MCS0, 99pc duty cycle)	Х	5.41	66.95	16.41	0.00	150.0	±9.6%
		Y	5.35	66.75	16.19		150.0	
		Z	5.37	66.78	16.21		150.0	
10535- AAA	IEEE 802.11ac WiFi (40MHz, MCS1, 99pc duty cycle)	Х	5.48	67.09	16.46	0.00	150.0	± 9.6 %
		Υ	5.43	66.89	16.25		150.0	
10555		Z	5.44	66.92	16.26		150.0	
10536- AAA	IEEE 802.11ac WiFi (40MHz, MCS2, 99pc duty cycle)	Х	5.35	67.09	16.45	0.00	150.0	± 9.6 %
		Υ	5.29	66.87	16.23		150.0	
		Z	5.30	66.90	16.24		150.0	
10537- AAA	IEEE 802.11ac WiFi (40MHz, MCS3, 99pc duty cycle)	Х	5.41	67.05	16.43	0.00	150.0	±9.6 %
		Y	5.36	66.85	16.22		150.0	
		Z	5.37	66.87	16.23		150.0	
10538- AAA	IEEE 802.11ac WiFi (40MHz, MCS4, 99pc duty cycle)	Х	5.54	67.15	16.52	0.00	150.0	± 9.6 %
		Y	5.48	66.94	16.30		150.0	
		Z	5.50	66.97	16.32		150.0	
10540- AAA	IEEE 802.11ac WiFi (40MHz, MCS6, 99pc duty cycle)	Х	5.43	67.07	16.50	0.00	150.0	± 9.6 %
		Y	5.37	66.86	16.28		150.0	1
		Z	5.38	66.89	16.29		150.0	İ

10541- AAA	IEEE 802.11ac WiFi (40MHz, MCS7, 99pc duty cycle)	Х	5.42	67.03	16.48	0.00	150.0	± 9.6 %
		Υ	5.36	66.81	16.25		150.0	
		Z	5.38	66.86	16.28		150.0	
10542- AAA	IEEE 802.11ac WiFi (40MHz, MCS8, 99pc duty cycle)	Х	5.56	67.00	16.48	0.00	150.0	± 9.6 %
		Y	5.50	66.81	16.26		150.0	
		Z	5.52	66.84	16.28		150.0	
10543- AAA	IEEE 802.11ac WiFi (40MHz, MCS9, 99pc duty cycle)	Х	5.65	67.02	16.49	0.00	150.0	± 9.6 %
		Y	5.60	66.83	16.28		150.0	
10544-	IFFE 000 44 MIEL (00) III 11000	Z	5.62	66.87	16.31		150.0	
AAA	IEEE 802.11ac WiFi (80MHz, MCS0, 99pc duty cycle)	Х	5.67	67.03	16.38	0.00	150.0	± 9.6 %
		Y	5.62	66.85	16.18		150.0	
10545-	IFFE 000 44 MIFE (00M) 1 MOO4	Z	5.63	66.88	16.19		150.0	
AAA	IEEE 802.11ac WiFi (80MHz, MCS1, 99pc duty cycle)	X	5.89	67.44	16.51	0.00	150.0	± 9.6 %
	<u> </u>	Y	5.84	67.25	16.31		150.0	
40540	JEEE 000 44 - W/E/ (00) ***	Z	5.84	67.26	16.32		150.0	ļ <u> </u>
10546- AAA	IEEE 802.11ac WiFi (80MHz, MCS2, 99pc duty cycle)	X	5.78	67.35	16.50	0.00	150.0	± 9.6 %
		Y	5.73	67.16	16.29		150.0	
10515	TERE 000 44	Z	5.74	67.19	16.30		150.0	
10547- AAA	IEEE 802.11ac WiFi (80MHz, MCS3, 99pc duty cycle)	X	5.88	67.44	16.53	0.00	150.0	± 9.6 %
·····		Υ	5.82	67.23	16.31		150.0	
		Z	5.84	67.28	16.34		150.0	
10548- AAA	IEEE 802.11ac WiFi (80MHz, MCS4, 99pc duty cycle)	Х	6.24	68.68	17.12	0.00	150.0	± 9.6 %
		Y	6.15	68.36	16.84		150.0	
		Z	6.16	68.38	16.86		150.0	
10550- AAA	IEEE 802.11ac WiFi (80MHz, MCS6, 99pc duty cycle)	X	5.80	67.28	16.46	0.00	150.0	± 9.6 %
		Y	5.75	67.09	16.26		150.0	
		Z	5.76	67.12	16.27		150.0	
10551- AAA	IEEE 802.11ac WiFi (80MHz, MCS7, 99pc duty cycle)	Х	5.83	67.43	16.50	0.00	150.0	± 9.6 %
		Y	5.77	67.22	16.29		150.0	
		Z	5.78	67.25	16.30		150.0	
10552- AAA	IEEE 802.11ac WiFi (80MHz, MCS8, 99pc duty cycle)	Х	5.72	67.16	16.39	0.00	150.0	±9.6%
		Y	5.67	66.97	16.18		150.0	
		Z	5.68	67.00	16.20		150.0	
10553- AAA	IEEE 802.11ac WiFi (80MHz, MCS9, 99pc duty cycle)	X	5.81	67.18	16.42	0.00	150.0	± 9.6 %
		Y	5.76	67.00	16.22		150.0	
		Z	5.77	67.03	16.23		150.0	
10554- AAA	IEEE 1602.11ac WiFi (160MHz, MCS0, 99pc duty cycle)	Х	6.07	67.41	16.47	0.00	150.0	±9.6 %
		Y	6.02	67.24	16.28		150.0	
		Z	6.02	67.27	16.29		150.0	
10555- AAA	IEEE 1602.11ac WiFi (160MHz, MCS1, 99pc duty cycle)	Х	6.25	67.82	16.64	0.00	150.0	±9.6 %
		Y	6.19	67.62	16.43		150.0	
		Z	6.20	67.66	16.46		150.0	
10556- AAA	IEEE 1602.11ac WiFi (160MHz, MCS2, 99pc duty cycle)	X	6.24	67.77	16.61	0.00	150.0	± 9.6 %
		Y	6.19	67.59	16.41		150.0	
		Z	6.19	67.61	16.43		150.0	
10557- AAA	IEEE 1602.11ac WiFi (160MHz, MCS3, 99pc duty cycle)	X	6.24	67.78	16.64	0.00	150.0	± 9.6 %
		Y	6.18	67.59	16.43		150.0	T
		Z	6.19	67.62	16.45		150.0	

10558- AAA	IEEE 1602.11ac WiFi (160MHz, MCS4, 99pc duty cycle)	X	6.31	68.00	16.76	0.00	150.0	± 9.6 %
		Y	6.25	67.79	16.55		150.0	
		Z	6.26	67.82	16.57		150.0	
10560- AAA	IEEE 1602.11ac WiFi (160MHz, MCS6, 99pc duty cycle)	Х	6.30	67.81	16.70	0.00	150.0	± 9.6 %
		Y	6.24	67.61	16.50		150.0	
		Z	6.26	67.66	16.52		150.0	
10561- AAA	IEEE 1602.11ac WiFi (160MHz, MCS7, 99pc duty cycle)	X	6.20	67.76	16.72	0.00	150.0	± 9.6 %
		Y	6.15	67.55	16.51		150.0	
		Z	6.16	67.60	16.53		150.0	
10562- AAA	IEEE 1602.11ac WiFi (160MHz, MCS8, 99pc duty cycle)	X	6.39	68.33	17.01	0.00	150.0	± 9.6 %
		Y	6.32	68.08	16.77		150.0	
10-00		Z	6.34	68.13	16.81		150.0	
10563- AAA	IEEE 1602.11ac WiFi (160MHz, MCS9, 99pc duty cycle)	X	6.65	68.60	17.09	0.00	150.0	±9.6 %
		Υ	6.59	68.41	16.88		150.0	
1055	LEBE COOLING	Z	6.58	68.40	16.88		150.0	
10564- AAA	IEEE 802.11g WiFi 2.4 GHz (DSSS- OFDM, 9 Mbps, 99pc duty cycle)	Х	5.14	67.24	16.77	0.46	150.0	± 9.6 %
		Υ	5.09	67.04	16.53		150.0	
		Z	5.10	67.08	16.57		150.0	
10565- AAA	IEEE 802.11g WiFi 2.4 GHz (DSSS- OFDM, 12 Mbps, 99pc duty cycle)	Х	5.42	67.73	17.08	0.46	150.0	± 9.6 %
		Y	5.36	67.55	16.86		150.0	
		Z	5.38	67.58	16.89		150.0	
10566- AAA	IEEE 802.11g WiFi 2.4 GHz (DSSS- OFDM, 18 Mbps, 99pc duty cycle)	Х	5.25	67.63	16.93	0.46	150.0	± 9.6 %
		Υ	5.19	67.42	16.69		150.0	
		Z	5.21	67.47	16.73		150.0	
10567- AAA	IEEE 802.11g WiFi 2.4 GHz (DSSS- OFDM, 24 Mbps, 99pc duty cycle)	Х	5.27	67.98	17.24	0.46	150.0	± 9.6 %
		Y	5.22	67.81	17.03		150.0	
		Z	5.23	67.81	17.03		150.0	
10568- AAA	IEEE 802.11g WiFi 2.4 GHz (DSSS- OFDM, 36 Mbps, 99pc duty cycle)	Х	5.15	67.34	16.68	0.46	150.0	± 9.6 %
*****		Υ	5.09	67.11	16.43		150.0	<u></u>
		Z	5.12	67.17	16.48		150.0	
10569- AAA	IEEE 802.11g WiFi 2.4 GHz (DSSS- OFDM, 48 Mbps, 99pc duty cycle)	Х	5.20	67.97	17.24	0.46	150.0	± 9.6 %
		Y	5.15	67.81	17.04		150.0	
		Z	5.16	67.80	17.04		150.0	
10570- AAA	IEEE 802.11g WiFi 2.4 GHz (DSSS- OFDM, 54 Mbps, 99pc duty cycle)	Х	5.25	67.80	17.18	0.46	150.0	± 9.6 %
		Y	5.20	67.64	16.98		150.0	
		Z	5.21	67.63	16.98		150.0	
10571- AAA	IEEE 802.11b WiFi 2.4 GHz (DSSS, 1 Mbps, 90pc duty cycle)	Х	1.47	67.75	17.68	0.46	130.0	± 9.6 %
		Y	1.40	66.34	16.57		130.0	
<u> </u>		Z	1.42	66.69	16.76		130.0	
10572- AAA	řEEE 802.11b WiFi 2.4 GHz (DSSS, 2 Mbps, 90pc duty cycle)	Х	1.51	68.57	18.12	0.46	130.0	± 9.6 %
		Υ	1.43	67.03	16.96		130.0	
10573-	IEEE 802.11b WiFi 2.4 GHz (DSSS, 5.5	Z	1.45 100.00	67.37 149.09	17.14 40.35	0.46	130.0 130.0	±9.6 %
AAA	Mbps, 90pc duty cycle)	Y	5.48	98.07		1		
				105.39	27.02	 	130.0	
10574-	IEEE 902 11h W/EE 2 4 GHz /D000 44	Z X	8.77		29.04	0.40	130.0	1000
AAA	IEEE 802.11b WiFi 2.4 GHz (DSSS, 11 Mbps, 90pc duty cycle)		2.10	78.38	22.53	0.46	130.0	± 9.6 %
		Y	1.75	74.27	20.33	1	130.0	
		Z	1.81	74.78	20.52		130.0	I

10575- AAA	IEEE 802.11g WiFi 2.4 GHz (DSSS- OFDM, 6 Mbps, 90pc duty cycle)	X	4.95	67.11	16.87	0.46	130.0	± 9.6 %
		TY	4.91	66.91	16.63		130.0	
		Z	4.93	66.95	16.67		130.0	
10576- AAA	IEEE 802.11g WiFi 2.4 GHz (DSSS- OFDM, 9 Mbps, 90pc duty cycle)	Х	4.98	67.26	16.93	0.46	130.0	± 9.6 %
		Y	4.93	67.07	16.70		130.0	
		Z	4.95	67.11	16.73		130.0	
10577- AAA	IEEE 802.11g WiFi 2.4 GHz (DSSS- OFDM, 12 Mbps, 90pc duty cycle)	X	5.23	67.61	17.11	0.46	130.0	± 9.6 %
		Y	5.18	67.42	16.88		130.0	
40570	JEEG 000 44 MIRIO 4 DIV 4500	Z	5.21	67.46	16.91		130.0	
10578- AAA	IEEE 802.11g WiFi 2.4 GHz (DSSS- OFDM, 18 Mbps, 90pc duty cycle)	Х	5.13	67.79	17.20	0.46	130.0	± 9.6 %
		Y	5.07	67.60	16.98		130.0	
10579-	IEEE 000 44. MEET 0 4 OUL (DOOD	Z	5.10	67.62	17.00		130.0	
AAA	IEEE 802.11g WiFi 2.4 GHz (DSSS- OFDM, 24 Mbps, 90pc duty cycle)	Х	4.92	67.26	16.64	0.46	130.0	± 9.6 %
		Υ	4.85	66.98	16.35		130.0	
40500	TEEE 000 44 - 14//E1 0 4 011 (EEE	Z	4.89	67.08	16.43		130.0	
10580- AAA	IEEE 802.11g WiFi 2.4 GHz (DSSS- OFDM, 36 Mbps, 90pc duty cycle)	X	4.96	67.18	16.62	0.46	130.0	± 9.6 %
		Y	4.89	66.92	16.33		130.0	
10504	DEEE 000 44 - WEEL O. 4 OUT TO SEE	Z	4.93	67.01	16.41		130.0	
10581- AAA	IEEE 802.11g WiFi 2.4 GHz (DSSS- OFDM, 48 Mbps, 90pc duty cycle)	X	5.04	67.92	17.18	0.46	130.0	± 9.6 %
		Υ	4.98	67.70	16.95		130.0	
40000		Z	5.01	67.74	16.97		130.0	
10582- AAA	IEEE 802.11g WiFi 2.4 GHz (DSSS- OFDM, 54 Mbps, 90pc duty cycle)	X	4.88	67.01	16.45	0.46	130.0	± 9.6 %
		Υ	4.81	66.72	16.14		130.0	
		Z	4.85	66.84	16.24		130.0	
10583- AAA	IEEE 802.11a/h WiFi 5 GHz (OFDM, 6 Mbps, 90pc duty cycle)	Х	4.95	67.11	16.87	0.46	130.0	± 9.6 %
		Υ	4.91	66.91	16.63		130.0	
		Z	4.93	66.95	16.67		130.0	
10584- AAA	IEEE 802.11a/h WiFi 5 GHz (OFDM, 9 Mbps, 90pc duty cycle)	Х	4.98	67.26	16.93	0.46	130.0	± 9.6 %
**		Y	4.93	67.07	16.70		130.0	
		Z	4.95	67.11	16.73		130.0	
10585- AAA	IEEE 802.11a/h WiFi 5 GHz (OFDM, 12 Mbps, 90pc duty cycle)	X	5.23	67.61	17.11	0.46	130.0	± 9.6 %
		Y	5.18	67.42	16.88		130.0	
		Z	5.21	67.46	16.91		130.0	
10586- AAA	IEEE 802.11a/h WIFi 5 GHz (OFDM, 18 Mbps, 90pc duty cycle)	Х	5.13	67.79	17.20	0.46	130.0	± 9.6 %
		Υ	5.07	67.60	16.98		130.0	
1055		Z	5.10	67.62	17.00	ļ <u>.</u>	130.0	
10587- AAA	IEEE 802.11a/h WiFi 5 GHz (OFDM, 24 Mbps, 90pc duty cycle)	Х	4.92	67.26	16.64	0.46	130.0	± 9.6 %
		Υ	4.85	66.98	16.35		130.0	
1000		Z	4.89	67.08	16.43		130.0	
10588- AAA	IEEE 802.11a/h WiFi 5 GHz (OFDM, 36 Mbps, 90pc duty cycle)	X	4.96	67.18	16.62	0.46	130.0	± 9.6 %
		Y	4.89	66.92	16.33		130.0	
10		Z	4.93	67.01	16.41		130.0	
10589- AAA	IEEE 802.11a/h WiFi 5 GHz (OFDM, 48 Mbps, 90pc duty cycle)	X	5.04	67.92	17.18	0.46	130.0	± 9.6 %
		Y	4.98	67.70	16.95		130.0	
		Z	5.01	67.74	16.97		130.0	
10590- AAA	IEEE 802.11a/h WiFi 5 GHz (OFDM, 54 Mbps, 90pc duty cycle)	X	4.88	67.01	16.45	0.46	130.0	± 9.6 %
		Υ	4.81	66.72	16.14		130.0	
		Z	4.85	66.84	16.24		130.0	

10591- AAA	IEEE 802.11n (HT Mixed, 20MHz, MCS0, 90pc duty cycle)	X	5.10	67.15	16.94	0.46	130.0	± 9.6 %
		Y	5.06	66.97	16.72		130.0	
		Z	5.07	67.00	16.75		130.0	
10592- AAA	IEEE 802.11n (HT Mixed, 20MHz, MCS1, 90pc duty cycle)	X	5.29	67.50	17.06	0.46	130.0	± 9.6 %
777	woot, sope daty cycle)	Y	5.24	67.32	16.84		120.0	
		Z	5.26	67.32			130.0	
10593-	REEL OOD 44 - ALT Mine of COMMIT			67.35	16.87		130.0	
AAA	IEEE 802.11n (HT Mixed, 20MHz, MCS2, 90pc duty cycle)	X	5.23	67.49	16.99	0.46	130.0	± 9.6 %
		Υ	5.17	67.29	16.76		130.0	
		Z	5.20	67.34	16.80		130.0	
10594- AAA	IEEE 802.11n (HT Mixed, 20MHz, MCS3, 90pc duty cycle)	X	5.27	67.61	17.11	0.46	130.0	± 9.6 %
		Y	5.22	67.43	16.89		130.0	
		Z	5.25	67.46	16.92		130.0	
10595- AAA	IEEE 802.11n (HT Mixed, 20MHz, MCS4, 90pc duty cycle)	X	5.26	67.62	17.04	0.46	130.0	± 9.6 %
		Y	5.20	67.41	16.81		130.0	
		Z	5.23	67.46	16.84		130.0	
10596- AAA	IEEE 802.11n (HT Mixed, 20MHz, MCS5, 90pc duty cycle)	Х	5.19	67.61	17.04	0.46	130.0	± 9.6 %
		Y	5.14	67.40	16.80		130.0	
		Z	5.17	67.44	16.84		130.0	
10597- AAA	IEEE 802.11n (HT Mixed, 20MHz, MCS6, 90pc duty cycle)	X	5.15	67.57	16.97	0.46	130.0	± 9.6 %
		Y	5.09	67.35	16.72		130.0	
		Z.	5.12	67.41	16.76		130.0	
10598- AAA	IEEE 802.11n (HT Mixed, 20MHz, MCS7, 90pc duty cycle)	X	5.13	67.83	17.22	0.46	130.0	± 9.6 %
		Y	5.07	67.62	16.99		130.0	
		Z	5.10	67.66	17.02		130.0	
10599- AAA	IEEE 802.11n (HT Mixed, 40MHz, MCS0, 90pc duty cycle)	X	5.77	67.78	17.12	0.46	130.0	± 9.6 %
7001	The copy daily of diay	Y	5.72	67.60	16.91		130.0	
		Z	5.74	67.64	16.94		130.0	
10600- AAA	IEEE 802.11n (HT Mixed, 40MHz, MCS1, 90pc duty cycle)	X	6.05	68.62	17.52	0.46	130.0	± 9.6 %
		Y	5.98	68.34	17.26		130.0	
·		Ż	6.00	68.41	17.31		130.0	
10601- AAA	IEEE 802.11n (HT Mixed, 40MHz, MCS2, 90pc duty cycle)	X	5.86	68.09	17.27	0.46	130.0	± 9.6 %
		Y	5.80	67.88	17.04		130.0	
		Z	5.82	67.93	17.07		130.0	
10602- AAA	IEEE 802.11n (HT Mixed, 40MHz, MCS3, 90pc duty cycle)	X	5.98	68.19	17.24	0.46	130.0	± 9.6 %
		Y	5.90	67.93	16.99		130.0	
		Z	5.94	68.03	17.05		130.0	
10603- AAA	IEEE 802.11n (HT Mixed, 40MHz, MCS4, 90pc duty cycle)	X	6.09	68.56	17.54	0.46	130.0	± 9.6 %
	, , , , , , , , , , , , , , , , , , , ,	Y	6.02	68.33	17.31		130.0	
		Z	6.05	68.40	17.35		130.0	
10604- AAA	IEEE 802.11n (HT Mixed, 40MHz,	X	5.79	67.78	17.15	0.46	130.0	± 9.6 %
~~~	MCS5, 90pc duty cycle)		E 74	67.50	40.00		400.0	ļ
		Y	5.74	67.59	16.93		130.0	
4000=	1555 000 44 (1551)	Z	5.76	67.64	16.97		130.0	
10605- AAA	IEEE 802.11n (HT Mixed, 40MHz, MCS6, 90pc duty cycle)	X	5.91	68.09	17.31	0.46	130.0	± 9.6 %
		Υ	5.85	67.88	17.08		130.0	
		Z	5.87	67.94	17.12		130.0	
			5.67	67.56	16.92	0.46	130.0	± 9.6 %
10606- AAA	IEEE 802.11n (HT Mixed, 40MHz, MCS7, 90pc duty cycle)	X	5.07	07.50	10.02			- 0.0 %
		X	5.62	67.36	16.69		130.0	2 0.0 70

10607-	IEEE 802.11ac WiFi (20MHz, MCS0,	X	4.93	66.44	16.55	0.46	130.0	± 9.6 %
AAA	90pc duty cycle)						100.0	20.070
		Υ	4.88	66.25	16.33		130.0	
10000	IEEE 000 44 - WEEL (DOLL) - 1400 4	Z	4.90	66.28	16.35		130.0	
10608- AAA	IEEE 802.11ac WiFi (20MHz, MCS1, 90pc duty cycle)	X	5.16	66.88	16.71	0.46	130.0	± 9.6 %
		Υ	5.11	66.69	16.49		130.0	
40000	IEEE 000 44 NVE (000 III 14000	Z	5.13	66.71	16.51		130.0	
10609- AAA	IEEE 802.11ac WiFi (20MHz, MCS2, 90pc duty cycle)	X	5.05	66.80	16.60	0.46	130.0	± 9.6 %
		Y	4.99	66.58	16.36		130.0	
10610-	IEEE 802.11ac WiFi (20MHz, MCS3,	Z	5.02	66.62	16.39		130.0	
AAA	90pc duty cycle)	_	5.11	66.94	16.74	0.46	130.0	± 9.6 %
		Y	5.05	66.74	16.51		130.0	
10611-	IEEE 802.11ac WiFi (20MHz, MCS4,	$\frac{2}{X}$	5.07	66.77	16.54	0.40	130.0	
AAA	90pc duty cycle)		5.04	66.82	16.63	0.46	130.0	± 9.6 %
		Y	4.98	66.59	16.39		130.0	
10612-	IEEE 802.11ac WiFi (20MHz, MCS5,	Z	5.01 5.06	66.64	16.42	0.40	130.0	1000
AAA	90pc duty cycle)	Y		66.96	16.66	0.46	130.0	± 9.6 %
		Z	4.99	66.72	16.41		130.0	
10613-	IEEE 802.11ac WiFi (20MHz, MCS6,	X	5.02 5.08	66.77 66.91	16.45	0.40	130.0	
AAA	90pc duty cycle)	Y			16.58	0.46	130.0	± 9.6 %
		Z	5.01 5.04	66.66 66.72	16.32		130.0	
10614- AAA	IEEE 802.11ac WiFi (20MHz, MCS7, 90pc duty cycle)	X	5.00	67.09	16.37 16.80	0.46	130.0 130.0	± 9.6 %
	sope daty oyeld/	Y	4.94	66.86	16.56		130.0	
		Ż	4.96	66.90	16.59		130.0	
10615- AAA	IEEE 802.11ac WiFi (20MHz, MCS8, 90pc duty cycle)	X	5.04	66.62	16.41	0.46	130.0	± 9.6 %
	100000000	Y	4.98	66.38	16.15		130.0	
		Ż	5.01	66.45	16.20		130.0	
10616- AAA	IEEE 802.11ac WiFi (40MHz, MCS0, 90pc duty cycle)	X	5.59	67.05	16.74	0.46	130.0	± 9.6 %
		Y	5.54	66.86	16.53		130.0	
		Z	5.56	66.89	16.55		130.0	
10617- AAA	IEEE 802.11ac WiFi (40MHz, MCS1, 90pc duty cycle)	X	5.66	67.16	16.76	0.46	130.0	± 9.6 %
		Y	5.60	66.97	16.55		130.0	
		Z	5.62	67.01	16.57		130.0	
10618- AAA	IEEE 802.11ac WiFi (40MHz, MCS2, 90pc duty cycle)	X	5.55	67.23	16.82	0.46	130.0	± 9.6 %
		Y	5.50	67.04	16.61		130.0	
10515		Z	5.51	67.07	16.62		130.0	
10619- AAA	IEEE 802.11ac WiFi (40MHz, MCS3, 90pc duty cycle)	X	5.57	67.04	16.66	0.46	130.0	± 9.6 %
		Y	5.51	66.84	16.44		130.0	
40000	IEEE 000 44 11/21/100 11/21	Z	5.53	66.88	16.47		130.0	
10620- AAA	IEEE 802.11ac WiFi (40MHz, MCS4, 90pc duty cycle)	X	5.71	67.21	16.79	0.46	130.0	± 9.6 %
		Y	5.65	66.99	16.56		130.0	
10621-	IEEE 802.11ac WiFi (40MHz, MCS5,	Z X	5.67 5.67	67.05 67.21	16.60 16.90	0.46	130.0 130.0	± 9.6 %
AAA	90pc duty cycle)	-   .,	E 04	07.05	40.70		400.0	
		Y 7	5.61	67.05	16.70	<u></u>	130.0	
10622-	IEEE 802.11ac WiFi (40MHz, MCS6,	Z	5.63 5.66	67.07	16.71	0.46	130.0	1060/
AAA	90pc duty cycle)			67.33	16.95	0.46	130.0	± 9.6 %
		Y	5.61	67.14	16.74		130.0	
		14	5.63	67.17	16.76		130.0	

10623- AAA	IEEE 802.11ac WiFi (40MHz, MCS7, 90pc duty cycle)	X	5.58	67.03	16.70	0.46	130.0	± 9.6 %
		Υ	5.51	66.79	16.46		130.0	l
		Z	5.54	66.88	16.51		130.0	l
10624- AAA	IEEE 802.11ac WiFi (40MHz, MCS8, 90pc duty cycle)	X	5.74	67.07	16.77	0.46	130.0	± 9.6 %
		Υ	5.68	66.89	16.57		130.0	
		Z	5.70	66.92	16.59		130.0	
10625- AAA	IEEE 802.11ac WiFi (40MHz, MCS9, 90pc duty cycle)	X	6.12	68.00	17.28	0.46	130.0	± 9.6 %
		Υ Υ	6.07	67.85	17.09		130.0	
40000	1555 000 44 11/5) (001 W.L. 14000	Z	6.06	67.78	17.06		130.0	
10626- AAA	IEEE 802.11ac WiFi (80MHz, MCS0, 90pc duty cycle)	Х	5.83	67.05	16.65	0.46	130.0	± 9.6 %
		Υ	5.78	66.88	16.46		130.0	
10007	IEEE 000 44 - Wiei (00MH - MOD4	Z	5.79	66.91	16.47		130.0	
10627- AAA	IEEE 802.11ac WiFi (80MHz, MCS1, 90pc duty cycle)	X	6.10	67.59	16.86	0.46	130.0	±9.6 %
		Y	6.05	67.42	16.67		130.0	
40000	IEEE 000 44- WEE (001 III 1200 C	Z	6.05	67.42	16.67		130.0	
10628- AAA	IEEE 802.11ac WiFi (80MHz, MCS2, 90pc duty cycle)	X	5.92	67.28	16.66	0.46	130.0	±9.6 %
		Y	5.86	67.08	16.45		130.0	
10000	INTER COR // HURL (COLUMN ALTER	Z	5.88	67.13	16.48		130.0	
10629- AAA	IEEE 802.11ac WiFi (80MHz, MCS3, 90pc duty cycle)	Х	6.03	67.42	16.72	0.46	130.0	± 9.6 %
		Υ	5.97	67.19	16.49		130.0	
10000	1	Z	5.99	67.27	16.54		130.0	
10630- AAA	IEEE 802.11ac WiFi (80MHz, MCS4, 90pc duty cycle)	Х	6.68	69.49	17.76	0.46	130.0	±9.6%
		Υ	6.56	69.10	17.44		130.0	
		Z	6.58	69.15	17.48		130.0	
10631- AAA	IEEE 802.11ac WiFi (80MHz, MCS5, 90pc duty cycle)	Х	6.50	69.03	17.69	0.46	130.0	± 9.6 %
		Y	6.41	68.76	17.46		130.0	
		Z	6.44	68.80	17.47		130.0	
10632- AAA	IEEE 802.11ac WiFi (80MHz, MCS6, 90pc duty cycle)	Х	6.08	67.69	17.04	0.46	130.0	±9.6 %
		Υ	6.03	67.54	16.87		130.0	
		Z	6.05	67.55	16.87		130.0	
10633- AAA	IEEE 802.11ac WiFi (80MHz, MCS7, 90pc duty cycle)	Х	6.06	67.65	16.87	0.46	130.0	± 9.6 %
		Υ	5.99	67.42	16.64		130.0	
		Z	6.01	67.48	16.68		130.0	
10634- AAA	IEEE 802.11ac WiFi (80MHz, MCS8, 90pc duty cycle)	Х	6.02	67.58	16.89	0.46	130.0	±9.6 %
		Υ	5.96	67.38	16.68		130.0	
		Z	5.98	67.43	16.71		130.0	
10635- AAA	IEEE 802.11ac WiFi (80MHz, MCS9, 90pc duty cycle)	Х	5.89	66.92	16.32	0.46	130.0	± 9.6 %
		Υ	5.83	66.68	16.08		130.0	
		Z	5.86	66.78	16.14		130.0	
10636- AAA	IEEE 1602.11ac WiFi (160MHz, MCS0, 90pc duty cycle)	Х	6.23	67.45	16.75	0.46	130.0	± 9.6 %
		Υ	6.19	67.29	16.56		130.0	
		Z	6.20	67.31	16.57		130.0	
10637- AAA	IEEE 1602.11ac WiFi (160MHz, MCS1, 90pc duty cycle)	Х	6.44	67.93	16.96	0.46	130.0	± 9.6 %
		Υ	6.38	67.73	16.75		130.0	
		Z	6.40	67.78	16.78		130.0	
10638- AAA	IEEE 1602.11ac WiFi (160MHz, MCS2, 90pc duty cycle)	Х	6.41	67.82	16.88	0.46	130.0	± 9.6 %
		Υ	6.36	67.64	16.69		130.0	
		Z	6.37	67.67	16.71		130.0	

10639- AAA	IEEE 1602.11ac WiFi (160MHz, MCS3, 90pc duty cycle)	X	6.43	67.88	16.96	0.46	130.0	± 9.6 %
7001	sope duty cycle)	Y	6.38	67.70	16.77		130.0	
		Ż	6.39	67.74	16.79		130.0	
10640- AAA	IEEE 1602.11ac WiFi (160MHz, MCS4, 90pc duty cycle)	X	6.48	68.03	16.99	0.46	130.0	± 9.6 %
		Y	6.42	67.80	16.76		130.0	
		Z	6.43	67.86	16.80		130.0	
10641- AAA	IEEE 1602.11ac WiFi (160MHz, MCS5, 90pc duty cycle)	Х	6.45	67.69	16.83	0.46	130.0	± 9.6 %
		Υ	6.39	67.49	16.62		130.0	
		Z	6.41	67.55	16.66		130.0	
10642- AAA	IEEE 1602.11ac WiFi (160MHz, MCS6, 90pc duty cycle)	Х	6.53	68.02	17.15	0.46	130.0	± 9.6 %
		Υ	6.47	67.85	16.96		130.0	
		Z	6.49	67.89	16.98		130.0	
10643- AAA	IEEE 1602.11ac WiFi (160MHz, MCS7, 90pc duty cycle)	Х	6.36	67.74	16.93	0.46	130.0	± 9.6 %
		Y	6.30	67.53	16.71		130.0	
		Z	6.31	67.59	16.75		130.0	
10644- AAA	IEEE 1602.11ac WiFi (160MHz, MCS8, 90pc duty cycle)	X	6.64	68.58	17.37	0.46	130.0	± 9.6 %
		Υ	6.55	68.29	17.12		130.0	
		Z	6.58	68.38	17.17		130.0	
10645- AAA	IEEE 1602.11ac WiFi (160MHz, MCS9, 90pc duty cycle)	X	6.88	68.81	17.43	0.46	130.0	± 9.6 %
		Υ	6.82	68.61	17.21		130.0	
		Z	6.82	68.61	17.22		130.0	
10646- AAC	LTE-TDD (SC-FDMA, 1 RB, 5 MHz, QPSK, UL Subframe=2,7)	X	25.26	106.71	35.56	9.30	60.0	± 9.6 %
		Y	24.21	105.83	35.01		60.0	
		Z	22.77	103.47	34.30		60.0	
10647- AAB	LTE-TDD (SC-FDMA, 1 RB, 20 MHz, QPSK, UL Subframe=2,7)	X	26.48	108.55	36.25	9.30	60.0	± 9.6 %
		Υ	24.67	107.00	35.49		60.0	
		Z	23.62	105.03	34.91		60.0	
10648- AAA	CDMA2000 (1x Advanced)	Х	1.07	68.58	14.85	0.00	150.0	± 9.6 %
		Υ	0.88	65.28	12.75		150.0	
		Z	0.91	65.79	13.10		150.0	

^E Uncertainty is determined using the max, deviation from linear response applying rectangular distribution and is expressed for the square of the field value.

### Calibration Laboratory of Schmid & Partner Engineering AG Zeughausstrasse 43, 8004 Zurich, Switzerland





Schweizerischer Kalibrierdienst Service suisse d'étalonnage Servizio svizzero di taratura Swiss Calibration Service

Accreditation No.: SCS 0108

Accredited by the Swiss Accreditation Service (SAS)

The Swiss Accreditation Service is one of the signatories to the EA

Multilateral Agreement for the recognition of calibration certificates

Client

**PC Test** 

Certificate No: ES3-3318_Feb17

S

### **CALIBRATION CERTIFICATE**

Object

ES3DV3 - SN:3318

Calibration procedure(s)

QA CAL-01.v9, QA CAL-23.v5, QA CAL-25.v6
Calibration procedure for dosimetric E-field probes

Calibration date:

February 10, 2017

This calibration certificate documents the traceability to national standards, which realize the physical units of measurements (SI). The measurements and the uncertainties with confidence probability are given on the following pages and are part of the certificate.

All calibrations have been conducted in the closed laboratory facility: environment temperature (22 ± 3)°C and humidity < 70%.

Calibration Equipment used (M&TE critical for calibration)

Primary Standards	1D	Cal Date (Certificate No.)	Scheduled Calibration
Power meter NRP	SN: 104778	06-Apr-16 (No. 217-02288/02289)	Apr-17
Power sensor NRP-Z91	SN: 103244	06-Apr-16 (No. 217-02288)	Apr-17
Power sensor NRP-Z91	SN: 103245	06-Apr-16 (No. 217-02289)	Apr-17
Reference 20 dB Attenuator	SN: S5277 (20x)	05-Apr-16 (No. 217-02293)	Арг-17
Reference Probe ES3DV2	SN: 3013	31-Dec-16 (No. ES3-3013_Dec16)	Dec-17
DAE4	SN: 660	7-Dec-16 (No. DAE4-660_Dec16)	Dec-17
Secondary Standards	ID	Check Date (in house)	Scheduled Check
Power meter E4419B	SN: GB41293874	06-Apr-16 (in house check Jun-16)	In house check: Jun-18
Power sensor E4412A	SN: MY41498087	06-Apr-16 (in house check Jun-16)	In house check: Jun-18
Power sensor E4412A	SN: 000110210	06-Apr-16 (in house check Jun-16)	In house check: Jun-18
RF generator HP 8648C	SN: US3642U01700	04-Aug-99 (in house check Jun-16)	In house check: Jun-18
Network Analyzer HP 8753E	SN: US37390585	18-Oct-01 (in house check Oct-16)	In house check: Oct-17

Name Function Signature
Calibrated by: Claudio Leubler Laboratory Technician

Approved by: Katja Pokovic Technical Manager

Issued: February 13, 2017

This calibration certificate shall not be reproduced except in full without written approval of the laboratory.

Certificate No: ES3-3318_Feb17

Page 1 of 38

## Calibration Laboratory of

Schmid & Partner
Engineering AG
Zeughausstrasse 43, 8004 Zurich, Switzerland





S Schweizerischer Kalibrierdienst
C Service suisse d'étalonnage
Servizio svizzero di taratura
Swiss Calibration Service

Accreditation No.: SCS 0108

Accredited by the Swiss Accreditation Service (SAS)

The Swiss Accreditation Service is one of the signatories to the EA Multilateral Agreement for the recognition of calibration certificates

Glossary:

TSL tissue simulating liquid NORMx,y,z sensitivity in free space

NORMx,y,z sensitivity in free space ConvF sensitivity in TSL / NORMx,y,z

DCP diode compression point

CF crest factor (1/duty_cycle) of the RF signal modulation dependent linearization parameters

Polarization  $\varphi$   $\varphi$  rotation around probe axis

Polarization 9 9 rotation around an axis that is in the plane normal to probe axis (at measurement center),

i.e., 9 = 0 is normal to probe axis

Connector Angle information used in DASY system to align probe sensor X to the robot coordinate system

### Calibration is Performed According to the Following Standards:

 a) IEEE Std 1528-2013, "IEEE Recommended Practice for Determining the Peak Spatial-Averaged Specific Absorption Rate (SAR) in the Human Head from Wireless Communications Devices: Measurement Techniques", June 2013

b) IEC 62209-1, "Procedure to measure the Specific Absorption Rate (SAR) for hand-held devices used in close proximity to the ear (frequency range of 300 MHz to 3 GHz)", February 2005

c) IEC 62209-2, "Procedure to determine the Specific Absorption Rate (SAR) for wireless communication devices used in close proximity to the human body (frequency range of 30 MHz to 6 GHz)", March 2010

d) KDB 865664, "SAR Measurement Requirements for 100 MHz to 6 GHz"

#### Methods Applied and Interpretation of Parameters:

- NORMx,y,z: Assessed for E-field polarization 9 = 0 (f ≤ 900 MHz in TEM-cell; f > 1800 MHz: R22 waveguide).
   NORMx,y,z are only intermediate values, i.e., the uncertainties of NORMx,y,z does not affect the E²-field uncertainty inside TSL (see below ConvF).
- NORM(f)x,y,z = NORMx,y,z * frequency_response (see Frequency Response Chart). This linearization is implemented in DASY4 software versions later than 4.2. The uncertainty of the frequency response is included in the stated uncertainty of ConvF.
- DCPx,y,z: DCP are numerical linearization parameters assessed based on the data of power sweep with CW signal (no uncertainty required). DCP does not depend on frequency nor media.
- PAR: PAR is the Peak to Average Ratio that is not calibrated but determined based on the signal characteristics
- Ax,y,z; Bx,y,z; Cx,y,z; Dx,y,z; VRx,y,z: A, B, C, D are numerical linearization parameters assessed based on the data of power sweep for specific modulation signal. The parameters do not depend on frequency nor media. VR is the maximum calibration range expressed in RMS voltage across the diode.
- ConvF and Boundary Effect Parameters: Assessed in flat phantom using E-field (or Temperature Transfer Standard for f ≤ 800 MHz) and inside waveguide using analytical field distributions based on power measurements for f > 800 MHz. The same setups are used for assessment of the parameters applied for boundary compensation (alpha, depth) of which typical uncertainty values are given. These parameters are used in DASY4 software to improve probe accuracy close to the boundary. The sensitivity in TSL corresponds to NORMx,y,z * ConvF whereby the uncertainty corresponds to that given for ConvF. A frequency dependent ConvF is used in DASY version 4.4 and higher which allows extending the validity from ± 50 MHz to ± 100 MHz
- Spherical isotropy (3D deviation from isotropy): in a field of low gradients realized using a flat phantom exposed by a patch antenna.
- Sensor Offset: The sensor offset corresponds to the offset of virtual measurement center from the probe tip (on probe axis). No tolerance required.
- Connector Angle: The angle is assessed using the information gained by determining the NORMx (no uncertainty required).

Certificate No: ES3-3318_Feb17 Page 2 of 38

ES3DV3 - SN:3318 February 10, 2017

# Probe ES3DV3

SN:3318

Manufactured:

January 10, 2012

Calibrated:

February 10, 2017

Calibrated for DASY/EASY Systems

(Note: non-compatible with DASY2 system!)

ES3DV3- SN:3318 February 10, 2017

## DASY/EASY - Parameters of Probe: ES3DV3 - SN:3318

### **Basic Calibration Parameters**

	Sensor X	Sensor Y	Sensor Z	Unc (k=2)
Norm (μV/(V/m) ² ) ^A	1.11	0.89	1.24	± 10.1 %
DCP (mV) ⁸	104.2	104.2	103.5	

#### **Modulation Calibration Parameters**

UID	Communication System Name		A	B	С	D dB	VR m∨	Unc ^t (k=2)
			dB	dB√μV			11114	(N-Z)
0	CW	Х	0.0	0.0	1.0	0.00	207.9	±3.3 %
		Υ	0.0	0.0	1.0		188.2	
		Z	0.0	0.0	1.0		201.5	

Note: For details on UID parameters see Appendix.

#### **Sensor Model Parameters**

	C1 fF	C2 fF	α V ⁻¹	T1 ms.V ⁻²	T2 ms.V ⁻¹	T3 ms	T4 V ⁻²	T5 V ⁻¹	Т6
Х	63.42	453.7	35.34	29.18	2.667	5.1	0.885	0.445	1.01
Υ	50.41	352.5	33.95	25.81	1.921	5.062	1.77	0.176	1.007
Z	62.08	445.4	35.38	29.73	3.23	5.1	0.803	0.494	1.012

The reported uncertainty of measurement is stated as the standard uncertainty of measurement multiplied by the coverage factor k=2, which for a normal distribution corresponds to a coverage probability of approximately 95%.

^B Numerical linearization parameter: uncertainty not required.

 $^{^{\}Lambda}_{2}$  The uncertainties of Norm X,Y,Z do not affect the E²-field uncertainty inside TSL (see Pages 5 and 6).

E Uncertainty is determined using the max, deviation from linear response applying rectangular distribution and is expressed for the square of the field value.

ES3DV3- SN:3318 February 10, 2017

## DASY/EASY - Parameters of Probe: ES3DV3 - SN:3318

## Calibration Parameter Determined in Head Tissue Simulating Media

					-			
f (MHz) ^c	Relative Permittivity ^F	Conductivity (S/m) F	ConvF X	ConvF Y	ConvF Z	Alpha ^G	Depth ^G (mm)	Unc (k=2)
750	41.9	0.89	6.73	6.73	6.73	0.43	1.53	± 12.0 %
835	41.5	0.90	6.47	6.47	6.47	0.57	1.36	± 12.0 %
1750	40.1	1.37	5.49	5.49	5.49	0.74	1.19	± 12.0 %
1900	40.0	1.40	5.31	5.31	5.31	0.60	1.33	± 12.0 %
2300	39.5	1.67	4.95	4.95	4.95	0.60	1.42	± 12.0 %
2450	39.2	1.80	4.74	4.74	4.74	0.71	1.28	± 12.0 %
2600	39.0	1.96	4.53	4.53	4.53	0.75	1.35	± 12.0 %

^c Frequency validity above 300 MHz of ± 100 MHz only applies for DASY v4.4 and higher (see Page 2), else it is restricted to ± 50 MHz. The uncertainty is the RSS of the ConvF uncertainty at calibration frequency and the uncertainty for the indicated frequency band. Frequency validity below 300 MHz is ± 10, 25, 40, 50 and 70 MHz for ConvF assessments at 30, 64, 128, 150 and 220 MHz respectively. Above 5 GHz frequency validity can be extended to ± 110 MHz.

F At frequencies below 3 GHz, the validity of these parameters (a.g., b) and a second to the convF assessment at 30, 64, 128, 150 and 220 MHz respectively.

F At frequencies below 3 GHz, the validity of tissue parameters (ε and σ) can be relaxed to ± 10% if liquid compensation formula is applied to measured SAR values. At frequencies above 3 GHz, the validity of tissue parameters (ε and σ) is restricted to ± 5%. The uncertainty is the RSS of the ConvE uncertainty for indicated target tissue parameters.

the ConvF uncertainty for indicated target tissue parameters.

G Alpha/Depth are determined during calibration. SPEAG warrants that the remaining deviation due to the boundary effect after compensation is always less than ± 1% for frequencies below 3 GHz and below ± 2% for frequencies between 3-6 GHz at any distance larger than half the probe tip diameter from the boundary.

ES3DV3-- SN:3318 February 10, 2017

## DASY/EASY - Parameters of Probe: ES3DV3 - SN:3318

## Calibration Parameter Determined in Body Tissue Simulating Media

			•		•			
f (MHz) ^C	Relative Permittivity ^F	Conductivity (S/m) F	ConvF X	ConvF Y	ConvF Z	Alpha ^G	Depth ^G (mm)	Unc (k=2)
750	55.5	0.96	6.50	6.50	6.50	0.62	1.33	± 12.0 %
835	55.2	0.97	6.37	6.37	6.37	0.66	1.31	± 12.0 %
1750	53.4	1.49	5.12	5.12	5.12	0.42	1.72	± 12.0 %
1900	53.3	1.52	4.96	4.96	4.96	0.67	1.38	± 12.0 %
2300	52.9	1.81	4.70	4.70	4.70	0.77	1.22	± 12.0 %
2450	52.7	1.95	4.55	4.55	4.55	0.75	1.17	± 12.0 %
2600	52.5	2.16	4.34	4.34	4.34	0.80	1.05	± 12.0 %

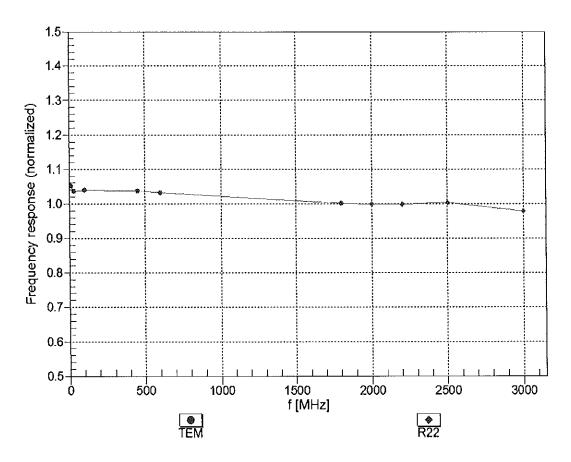
^c Frequency validity above 300 MHz of ± 100 MHz only applies for DASY v4.4 and higher (see Page 2), else it is restricted to ± 50 MHz. The uncertainty is the RSS of the ConvF uncertainty at calibration frequency and the uncertainty for the indicated frequency band. Frequency validity below 300 MHz is ± 10, 25, 40, 50 and 70 MHz for ConvF assessments at 30, 64, 128, 150 and 220 MHz respectively. Above 5 GHz frequency validity can be extended to ± 110 MHz.

validity can be extended to ± 110 MHz.

At frequencies below 3 GHz, the validity of tissue parameters (ε and σ) can be relaxed to ± 10% if liquid compensation formula is applied to measured SAR values. At frequencies above 3 GHz, the validity of tissue parameters (ε and σ) is restricted to ± 5%. The uncertainty is the RSS of the ConvF uncertainty for indicated target tissue parameters.

Alpha/Depth are determined during calibration. SPEAG warrants that the remaining deviation due to the boundary effect after compensation is always less than ± 1% for frequencies below 3 GHz and below ± 2% for frequencies between 3-6 GHz at any distance larger than half the probe tip diameter from the boundary.

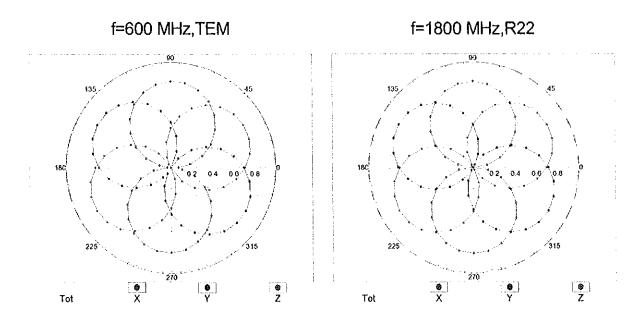
# Frequency Response of E-Field (TEM-Cell:ifi110 EXX, Waveguide: R22)

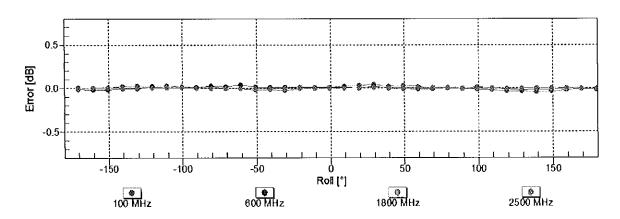


Uncertainty of Frequency Response of E-field: ± 6.3% (k=2)

ES3DV3-- SN:3318 February 10, 2017

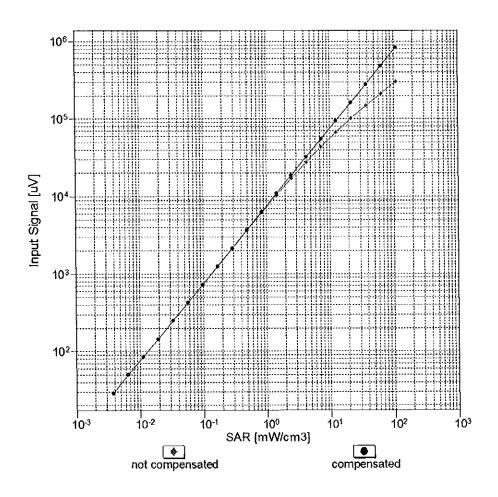
# Receiving Pattern ( $\phi$ ), $\vartheta = 0^{\circ}$

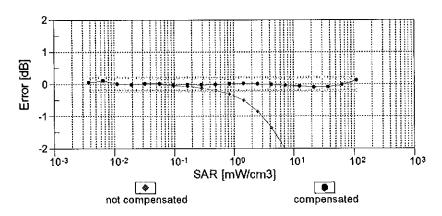




Uncertainty of Axial Isotropy Assessment: ± 0.5% (k=2)

# Dynamic Range f(SAR_{head}) (TEM cell , f_{eval}= 1900 MHz)

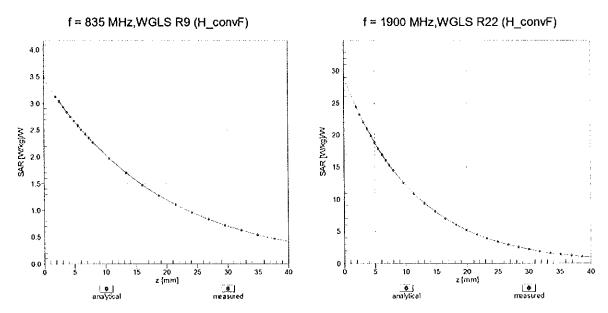




Uncertainty of Linearity Assessment: ± 0.6% (k=2)

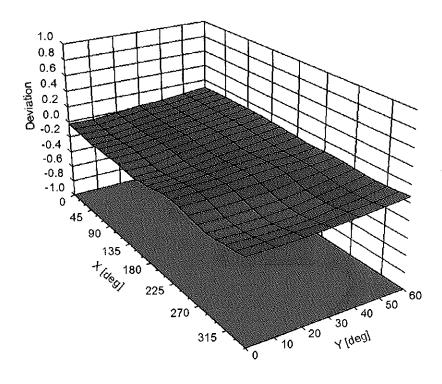
ES3DV3- SN:3318 February 10, 2017


## **Conversion Factor Assessment**



# **Deviation from Isotropy in Liquid**

Error ( $\phi$ ,  $\vartheta$ ), f = 900 MHz





February 10, 2017

# DASY/EASY - Parameters of Probe: ES3DV3 - SN:3318

## **Other Probe Parameters**

Sensor Arrangement	Triangular
Connector Angle (°)	79.3
Mechanical Surface Detection Mode	enabled
Optical Surface Detection Mode	disabled
Probe Overall Length	337 mm
Probe Body Diameter	10 mm
Tip Length	10 mm
Tip Diameter	4 mm
Probe Tip to Sensor X Calibration Point	2 mm
Probe Tip to Sensor Y Calibration Point	2 mm
Probe Tip to Sensor Z Calibration Point	2 mm
Recommended Measurement Distance from Surface	3 mm

**Appendix: Modulation Calibration Parameters** 

ÚIĎ	ix: Modulation Calibration Parar Communication System Name		A dB	B dBõV	С	D dB	VR mV	Max Unc ^E (k=2)
0	CW	Х	0.00	0.00	1.00	0.00	207.9	± 3.3 %
		_Y	0.00	0.00	1.00		188.2	
10010	04574 51 6 60 400	Z	0.00	0.00	1.00		201.5	
10010- CAA	SAR Validation (Square, 100ms, 10ms)	X	10.65	83.39	20.62	10.00	25.0	± 9.6 %
		Υ	8.27	79.56	18.19		25.0	
10011		Z	9.41	81.26	20.29		25.0	
10011- CAB	UMTS-FDD (WCDMA)	X	1.26	70.62	17.25	0.00	150.0	± 9.6 %
		Y	1.14	69.56	16.54		150.0	
10012-	IEEE 802.11b WiFi 2.4 GHz (DSSS, 1	Z	1.10 1.36	67.80 66.00	15.49 16.64	0.41	150.0	1000
CAB	Mbps)	^ Y	1.30	65.69	16.25	0.41	150.0 150.0	± 9.6 %
		Z	1.33	65.14	15.84		150.0	
10013-	IEEE 802.11g WiFi 2.4 GHz (DSSS-	X	5.21	67.34	17.59	1.46	150.0	± 9.6 %
CAB	OFDM, 6 Mbps)					1,70		2 0.0 /0
		Y	5.03	67.33	17.37		150.0	
10021-	GSM-FDD (TDMA, GMSK)	Z	5.21	67.28	17.47	0.20	150.0	1000
DAC	GSM-PDD (TDMA, GMSK)	X	30.30	102.62	28.60	9.39	50.0	± 9.6 %
		Y Z	85.74 16.72	117.41 92.33	31.25 25.82		50.0 50.0	
10023- DAC	GPRS-FDD (TDMA, GMSK, TN 0)	X	25.90	99.89	27.85	9.57	50.0	± 9.6 %
5,10		Y	53.57	110.04	29.42		50.0	
• • • • • • • • • • • • • • • • • • • •		Z	15.58	90.96	25.42		50.0	
10024- DAC	GPRS-FDD (TDMA, GMSK, TN 0-1)	Х	100.00	119.72	31.24	6.56	60.0	±9.6 %
		Υ	100.00	116.42	29.08		60.0	
		Z	69.15	114.71	30.44		60.0	
10025- DAC	EDGE-FDD (TDMA, 8PSK, TN 0)	X	21.22	110.03	42.06	12.57	50.0	± 9.6 %
		Y	14.02	98.31	37.05		50.0	
10026-	EDGE EDD (TDMA 9DG)( TN 0.4)	Z	20.65 22.74	107.68	41.04 37.14	0.56	50.0 60.0	± 9.6 %
DAC	EDGE-FDD (TDMA, 8PSK, TN 0-1)	X	17.09	107.18	34.58	9.56	60.0	I 9.0 %
		Z	19.56	100.67	35.45		60.0	
10027- DAC	GPRS-FDD (TDMA, GMSK, TN 0-1-2)	X	100.00	118.87	29.89	4.80	80.0	± 9.6 %
<i>D</i> /10		Υ	100.00	115.45	27.78		80.0	
		Ż	100.00	119.07	30.22		80.0	
10028- DAC	GPRS-FDD (TDMA, GMSK, TN 0-1-2-3)	Х	100.00	119.42	29.31	3.55	100.0	± 9.6 %
		Υ	100.00	115.85	27.21		100.0	
		Z	100.00	119.09	29.37		100.0	
10029- DAC	EDGE-FDD (TDMA, 8PSK, TN 0-1-2)	X	14.97	97.57	32.79	7.80	80.0	± 9.6 %
		Z	11.33	91.85	30.38		80.0	
10030- CAA	IEEE 802.15.1 Bluetooth (GFSK, DH1)	X	13.70 100.00	94.63 118.36	31.63 30.01	5.30	70.0	± 9.6 %
		Y	100.00	114.74	27.76		70.0	
		Z	100.00	118.80	30.46		70.0	
10031- CAA	IEEE 802.15.1 Bluetooth (GFSK, DH3)	X	100.00	121.98	28.84	1.88	100.0	± 9.6 %
		Υ	100.00	117.00	26.24		100.0	
		Z	100.00	120.23	28.25	]	100.0	

10032- CAA	IEEE 802.15.1 Bluetooth (GFSK, DH5)	Х	100.00	128.67	30.50	1.17	100.0	± 9.6 %
		Y	100.00	122.90	27.66	<del> </del>	100.0	
		Ż	100.00	124.38	28.87		100.0	
10033- CAA	IEEE 802.15.1 Bluetooth (PI/4-DQPSK, DH1)	X	24.23	102.94	29.00	5.30	70.0	± 9.6 %
		Υ	23.03	100.70	27.25		70.0	
		Z	13.78	92.43	25.72		70.0	
10034- CAA	IEEE 802.15.1 Bluetooth (PI/4-DQPSK, DH3)	X	11.07	94.32	25.04	1.88	100.0	± 9.6 %
		Υ	10.51	92.09	23.22	"	100.0	
40005		Z	6.22	84.45	21.59		100.0	
10035- CAA	IEEE 802.15.1 Bluetooth (PI/4-DQPSK, DH5)	X	5.82	86.43	22.33	1.17	100.0	± 9.6 %
· -		Y	5.46	84.67	20.69		100.0	
10036-	IEEE 000 45 4 Disease II (0 DDOIS DITE	Z	3.82	79.09	19.43		100.0	
CAA	IEEE 802.15.1 Bluetooth (8-DPSK, DH1)	X	30.87	107.24	30.28	5.30	70.0	± 9.6 %
		Y	31.94	106.09	28.82		70.0	
10037-	SEEE 000 45 4 Physical 22 PROV. The	Z	15.75	94.83	26.54	<u></u>	70.0	
CAA	IEEE 802.15.1 Bluetooth (8-DPSK, DH3)	X	10.70	93.84	24.85	1.88	100.0	± 9.6 %
		Y	9.44	90.62	22.74		100.0	
10038-	JEEE 000 45 4 DL . I. (0 DD014 DLD)	Z	6.06	84.12	21.44		100.0	
CAA	IEEE 802.15.1 Bluetooth (8-DPSK, DH5)	Х	6.09	87.40	22.75	1.17	100.0	± 9.6 %
		Υ	5.73	85.66	21.12		100.0	
10039-	CDMA2000 (4-DTT DO4)	Z	3.92	79.69	19.73		100.0	
CAB	CDMA2000 (1xRTT, RC1)	Х	2.51	76.10	18.44	0.00	150.0	± 9.6 %
		Υ	2.58	77.34	18.13		150.0	
40040	10.54.410.400.555.455.455.455.455.455.455.455.45	Ζ	1.93	71.68	16.25		150.0	
10042- CAB	IS-54 / IS-136 FDD (TDMA/FDM, PI/4- DQPSK, Halfrate)	X	100.00	118.55	30.95	7.78	50.0	± 9.6 %
		Υ	100.00	115.26	28.77		50.0	
40044	10.04(514.551) -55	Z	30.52	101.01	26.83		50.0	
10044- CAA	IS-91/EIA/TIA-553 FDD (FDMA, FM)	Х	0.01	122.84	6.61	0.00	150.0	± 9.6 %
		Υ	0.00	101.52	0.76		150.0	
10010		Z	0.01	121.65	1.51		150.0	
10048- CAA	DECT (TDD, TDMA/FDM, GFSK, Full Slot, 24)	X	12.97	86.24	25.23	13.80	25.0	± 9.6 %
		Υ	16.21	90.42	25.53	"	25.0	
40040	DECT/TOD TOWN	Z	11.00	82.40	24.22		25.0	
10049- CAA	DECT (TDD, TDMA/FDM, GFSK, Double Slot, 12)	X	16.11	91.33	25.58	10.79	40.0	± 9.6 %
* "		Υ	21.17	95.34	25.70		40.0	
10056	LIMTO TOD (TO CODIAL A COLLA	Z	12.51	86.41	24.27		40.0	
10056- CAA	UMTS-TDD (TD-SCDMA, 1.28 Mcps)	Х	14.93	90.68	26.04	9.03	50.0	± 9.6 %
		Y	15.30	90.91	25.15		50.0	
10058-	EDGE EDD /TDMA ODGI/ THIS 4 S S	Ζ	12.28	86.39	24.64		50.0	
DAC	EDGE-FDD (TDMA, 8PSK, TN 0-1-2-3)	Х	10.77	90.92	29.72	6.55	100.0	± 9.6 %
<del></del>		Y	8.37	86.08	27.58		100.0	
10059- CAB	IEEE 802.11b WiFi 2.4 GHz (DSSS, 2 Mbps)	Z X	10.19 1.56	88.91 68.48	28.83 17.84	0.61	100.0 110.0	± 9.6 %
J. 10	mopo)	Y	1.47	67.07	47.00		4400	
		2	1.52	67.87 67.28	17.29		110.0	
10060- CAB	IEEE 802.11b WiFi 2.4 GHz (DSSS, 5.5	X	100.00	133.74	16.88 34.89	1.30	110.0 110.0	± 9.6 %
OVD	Mbps)	<u> </u>	100.00	100 :=				
		Y	100.00	132.17	33.87		110.0	
	1	Ζ	100.00	130.92	33.73		110.0	

10061- CAB	IEEE 802.11b WiFi 2.4 GHz (DSSS, 11 Mbps)	Х	16.46	105,21	30.01	2.04	110.0	± 9.6 %
		Y	11.67	99.37	27.84		110.0	
		Ζ	8.39	92.33	25.80		110.0	
10062- CAB	IEEE 802.11a/h WiFi 5 GHz (OFDM, 6 Mbps)	Х	4.94	67.14	16.89	0.49	100.0	± 9.6 %
		Υ	4.78	67.19	16.74		100.0	
		Ζ	4.92	67.01	16.73		100.0	
10063- CAB	IEEE 802.11a/h WiFi 5 GHz (OFDM, 9 Mbps)	X	4.98	67.31	17.04	0.72	100.0	± 9.6 %
		Υ	4.81	67.33	16.86		100.0	
40004	LEEF AND ALL TO MICH SOLD COMMENTS	Z	4.96	67.18	16.88		100.0	
10064- CAB	IEEE 802.11a/h WiFi 5 GHz (OFDM, 12 Mbps)	Х	5.32	67.65	17.30	0.86	100.0	± 9.6 %
		Y	5.11	67.60	17.09		100.0	
10065-	IEEE 200 44 of Mile E CHE (OEDM 40	Z	5.31	67.54	17.16	4.0.1	100.0	
CAB	IEEE 802.11a/h WiFi 5 GHz (OFDM, 18 Mbps)	X	5.22	67.69	17.47	1.21	100.0	± 9.6 %
		Y	5.01	67.59	17.23		100.0	
10000	IEEE 000 44 of MEE' E OUT (OED) I O	Z	5.22	67.59	17.34	,	100.0	
10066- CAB	IEEE 802.11a/h WiFi 5 GHz (OFDM, 24 Mbps)	X	5.28	67.82	17.71	1.46	100.0	± 9.6 %
		Υ	5.05	67.68	17.43		100.0	
40007	IEEE 000 44 % WEEE COLL (DED) 1 00	Z	5.28	67.74	17.58		100.0	
10067- CAB	IEEE 802.11a/h WiFi 5 GHz (OFDM, 36 Mbps)	X	5.59	67.95	18.15	2.04	100.0	± 9.6 %
		Y	5.36	67.86	17.87		100.0	
40000	JEEE 000 44 - A- MUEL COLL (OED) 1 40	Z	5.61	67.93	18.06	0.55	100.0	
10068- CAB	IEEE 802.11a/h WiFi 5 GHz (OFDM, 48 Mbps)	Х	5.74	68.35	18.54	2.55	100.0	± 9.6 %
		Υ	5.47	68.07	18.17		100.0	
		Z	5.77	68.35	18.47		100.0	
10069- CAB	IEEE 802.11a/h WiFi 5 GHz (OFDM, 54 Mbps)	Х	5.82	68.26	18.71	2.67	100.0	± 9.6 %
		Υ	5.55	68.05	18.34		100.0	
		Z	5.85	68.30	18.66		100.0	
10071- CAB	IEEE 802.11g WiFi 2.4 GHz (DSSS/OFDM, 9 Mbps)	X	5.35	67.58	17.97	1.99	100.0	± 9.6 %
		Υ	5.16	67.52	17.72		100.0	
		Z	5.37	67.56	17.88		100.0	
10072- CAB	IEEE 802.11g WiFi 2.4 GHz (DSSS/OFDM, 12 Mbps)	Х	5.42	68.17	18.31	2.30	100.0	± 9.6 %
		Υ	5.20	68.01	18.01		100.0	
		Z	5.45	68.15	18.22		100.0	
10073- CAB	IEEE 802.11g WiFi 2.4 GHz (DSSS/OFDM, 18 Mbps)	X	5.56	68.52	18.74	2.83	100.0	± 9.6 %
		Y	5.32	68.31	18.39		100.0	
400==		Z	5.60	68.54	18.67		100.0	
10074- CAB	IEEE 802.11g WiFi 2.4 GHz (DSSS/OFDM, 24 Mbps)	Х	5.59	68.60	19.01	3.30	100.0	± 9.6 %
		Y	5.35	68.34	18.61		100.0	ļ
40000		Z	5.65	68.66	18.95		100.0	
10075- CAB	IEEE 802.11g WiFi 2.4 GHz (DSSS/OFDM, 36 Mbps)	Х	5.76	69.14	19.54	3.82	90.0	± 9.6 %
		Y	5.46	68.68	19.02	ļ	90.0	
		Z	5.83	69.24	19.50		90.0	<u> </u>
10076- CAB	IEEE 802.11g WiFi 2.4 GHz (DSSS/OFDM, 48 Mbps)	Х	5.75	68.91	19.64	4.15	90.0	±9.6 %
<u> </u>		Υ	5.48	68.50	19.14		90.0	
		Z	5.84	69.05	19.63		90.0	
10077- CAB	IEEE 802.11g WiFi 2.4 GHz (DSSS/OFDM, 54 Mbps)	Х	5.79	69.00	19.75	4.30	90.0	± 9.6 %
		Υ	5.52	68.61	19.25		90.0	
		Z	5.89	69.15	19.74		90.0	

10081- CAB	CDMA2000 (1xRTT, RC3)	X	1.18	70.18	15.67	0.00	150.0	± 9.6 %
		Y	1.02	69.06	14.35	<del> </del>	150.0	-
		Ż	0.97	66.70	13.60		150.0	-
10082- CAB	IS-54 / IS-136 FDD (TDMA/FDM, PI/4- DQPSK, Fullrate)	X	2.27	64.65	9.36	4.77	80.0	± 9.6 %
		Υ	1.70	62.49	7.53		80.0	
		Z	2.45	65.05	9.86		80.0	
10090- DAC	GPRS-FDD (TDMA, GMSK, TN 0-4)	X	100.00	119.81	31.30	6.56	60.0	± 9.6 %
		Y	100.00	116.49	29.13		60.0	
10097-	UMTS-FDD (HSDPA)	Z	65.88	114.04	30.31		60.0	
CAB	OWIS-PDD (HSDPA)	X	1.98	68.72	16.60	0.00	150.0	± 9.6 %
		Z	1.94	68.99	16.45		150.0	
10098-	UMTS-FDD (HSUPA, Subtest 2)	X	1.87 1.94	67.43	15.70	0.00	150.0	
CAB	OMTO-PDD (HOOFA, Sublest 2)	^ Y	1.94	68.72	16.59	0.00	150.0	± 9.6 %
		Z	1.83	68.95	16.42 15.68		150.0	
10099-	EDGE-FDD (TDMA, 8PSK, TN 0-4)	X	22.60	67.41 106.99	37.08	0.50	150.0	1.000/
DAC	CDOLTIDD (TDIVIA, OF SIX, TIV 0-4)	^   Y	17.07	100.89	34.55	9.56	60.0	± 9.6 %
<del></del>		Z	19.45				60.0	
10100-	LTE-FDD (SC-FDMA, 100% RB, 20	X	3.50	102.29 71.91	35.39 17.47	0.00	60.0	
CAC	MHz, QPSK)	Ŷ	3.32			0.00	150.0	± 9.6 %
		Z	3.29	71.58	17.29		150.0	
10101-	LTE-FDD (SC-FDMA, 100% RB, 20	X	3.29	70.63	16.73	0.00	150.0	
CAC	MHz, 16-QAM)			68.41	16.46	0.00	150.0	± 9.6 %
		Y	3.33	68.22	16.28		150.0	
10100	LTE EDD (CC EDMA 4000) DD CC	Z	3.39	67.84	16.04		150.0	
10102- CAC	LTE-FDD (SC-FDMA, 100% RB, 20 MHz, 64-QAM)	X	3.56	68.27	16.50	0.00	150.0	± 9.6 %
		Y	3.43	68.17	16.36		150.0	
10103-	LTE TOD (CC FDMA 4000) DD 00	Z	3.49	67.75	16.11		150.0	
CAC	LTE-TDD (SC-FDMA, 100% RB, 20 MHz, QPSK)	X	8.90	78.76	21.58	3.98	65.0	± 9.6 %
		Υ	8.47	78.68	21.35		65.0	
10104-	LTC TDD (CC FDMA 4000) DD CC	Z	8.34	77.15	20.86		65.0	
10104- CAC	LTE-TDD (SC-FDMA, 100% RB, 20 MHz, 16-QAM)	X	8.80	77.42	21.93	3.98	65.0	± 9.6 %
		Υ	8.21	76.81	21.41		65.0	
4040E	LTC TOD (OO FDMA 4000) DD 00	Z	8.69	76.77	21.58		65.0	
10105- CAC	LTE-TDD (SC-FDMA, 100% RB, 20 MHz, 64-QAM)	X	7.68	74.71	21.04	3.98	65.0	± 9.6 %
		Y	7.62	75.33	21.07		65.0	
10108-	LTE-FDD (SC-FDMA, 100% RB, 10	Z	7.87	74.75	20.97		65.0	
CAD	MHz, QPSK)	Х	3.09	71.08	17.31	0.00	150.0	± 9.6 %
		Y	2.90	70.80	17.14		150.0	
10109-	LTE EDD (OC EDNA 4000) DD 40	Z	2.90	69.83	16.56		150.0	
CAD	LTE-FDD (SC-FDMA, 100% RB, 10 MHz, 16-QAM)	X	3.14	68.25	16.42	0.00	150.0	± 9.6 %
		Y	2.99	68.15	16.24		150.0	
10110- CAD	LTE-FDD (SC-FDMA, 100% RB, 5 MHz,	Z	3.05 2.54	67.61 70.21	15.95 17.07	0.00	150.0 150.0	± 9.6 %
OND	QPSK)	<del>  ,                                   </del>	2.20	00.05	40.04		1-0-	
		Y Z	2.36	69.95	16.81	<u> </u>	150.0	
10111-	LTE-FDD (SC-FDMA, 100% RB, 5 MHz,	X	2.39	68.91	16.24	0.00	150.0	1000
CAD	16-QAM)		2.84	68.87	16.76	0.00	150.0	± 9.6 %
		Y	2.74	69.25	16.71		150.0	
		Z	2.73	68.00	16.14		150.0	

10112- CAD	LTE-FDD (SC-FDMA, 100% RB, 10 MHz, 64-QAM)	Х	3.25	68.12	16.42	0.00	150.0	± 9.6 %
		Y	3.11	68.10	16.28		150.0	<u> </u>
		Z	3.17	67.53	15.98		150.0	
10113- CAD	LTE-FDD (SC-FDMA, 100% RB, 5 MHz, 64-QAM)	Х	2.99	68.87	16.82	0.00	150.0	± 9.6 %
		Υ	2.90	69.34	16.82		150.0	
		Z	2.88	68.07	16.24		150.0	
10114- CAB	IEEE 802.11n (HT Greenfield, 13.5 Mbps, BPSK)	X	5.29	67.49	16.64	0.00	150.0	± 9.6 %
		Y	5.18	67.60	16.59		150.0	
10115	[FFF 000 44 - (UT 0 - 6 1) 04 14	Z	5.26	67.32	16.47		150.0	
10115- CAB	IEEE 802.11n (HT Greenfield, 81 Mbps, 16-QAM)	Х	5.67	67.81	16.80	0.00	150.0	± 9.6 %
		Y	5.49	67.77	16.68		150.0	
10116-	IEEE 000 44% /IIT 000 00 6014 405 14	Z	5.63	67.65	16.65		150.0	
CAB	IEEE 802.11n (HT Greenfield, 135 Mbps, 64-QAM)	X	5.43	67.78	16.70	0.00	150.0	± 9.6 %
		Y	5.29	67.82	16.63		150.0	
10447	IEEE 900 44m /UT Missel 40 5 M	Z	5.39	67.60	16.54		150.0	
10117- CAB	IEEE 802.11n (HT Mixed, 13.5 Mbps, BPSK)	X	5.30	67.53	16.68	0.00	150.0	± 9.6 %
		Y	5.15	67.48	16.55		150.0	
40440	IEEE 000 44- (UT NEW J. 04 NEW J. 40	Z	5.27	67.35	16.51		150.0	
10118- CAB	IEEE 802.11n (HT Mixed, 81 Mbps, 16-QAM)	Х	5.73	67.95	16.88	0.00	150.0	± 9.6 %
		Y	5.58	67.98	16.80		150.0	
40440	IFFE BOO 44 . (I)This I don't a	Z	5.71	67.82	16.74		150.0	
10119- CAB	IEEE 802.11n (HT Mixed, 135 Mbps, 64-QAM)	Х	5.40	67.74	16.70	0.00	150.0	± 9.6 %
		Υ	5.26	67.75	16.61		150.0	
		Z	5.37	67.56	16.53		150.0	
10140- CAC	LTE-FDD (SC-FDMA, 100% RB, 15 MHz, 16-QAM)	Х	3.61	68.27	16.43	0.00	150.0	± 9.6 %
		Υ	3.47	68.16	16.27		150.0	
		Z	3.54	67.76	16.04		150.0	
10141- CAC	LTE-FDD (SC-FDMA, 100% RB, 15 MHz, 64-QAM)	Х	3.73	68.28	16.55	0.00	150.0	± 9.6 %
		Υ	3.59	68.25	16.43		150.0	
		Ζ	3.65	67.79	16.17		150.0	
10142- CAD	LTE-FDD (SC-FDMA, 100% RB, 3 MHz, QPSK)	Х	2.33	70.29	16.97	0.00	150.0	± 9.6 %
		Υ	2.16	70.21	16.65		150.0	
		Z	2.16	68.78	16.01		150.0	
10143- CAD	LTE-FDD (SC-FDMA, 100% RB, 3 MHz, 16-QAM)	Х	2.74	69.72	16.76	0.00	150.0	± 9.6 %
		Y	2.67	70.41	16.67		150.0	
40445		Z	2.59	68.55	15.97		150.0	
10144- CAD	LTE-FDD (SC-FDMA, 100% RB, 3 MHz, 64-QAM)	X	2.56	67.80	15.39	0.00	150.0	± 9.6 %
		Y	2.37	67.67	14.84		150.0	
1011=	175 500 100	Z	2.45	66.93	14.76		150.0	
10145- CAD	LTE-FDD (SC-FDMA, 100% RB, 1.4 MHz, QPSK)	X	1.73	69.15	15.06	0.00	150.0	± 9.6 %
		_	1.44	67.55	13.30		150.0	
		Z	1.51	66.84	13.63		150.0	
10146- CAD	LTE-FDD (SC-FDMA, 100% RB, 1.4 MHz, 16-QAM)	Х	4.00	75.69	17.38	0.00	150.0	± 9.6 %
		Υ	2.68	70.09	13.45		150.0	
		Z	3.36	72.93	16.09		150.0	
10147- CAD	LTE-FDD (SC-FDMA, 100% RB, 1.4 MHz, 64-QAM)	Х	5.35	79.98	19.20	0.00	150.0	± 9.6 %
		Υ	3.76	74.33	15.35		150.0	
		Z	4.15	75.99	17.51		150.0	

10149- CAC	LTE-FDD (SC-FDMA, 50% RB, 20 MHz, 16-QAM)	Х	3.15	68.30	16.47	0.00	150.0	± 9.6 %
		Υ	3.00	68.22	16.29		150.0	
		Z	3.06	67.66	15.99		150.0	
10150- CAC	LTE-FDD (SC-FDMA, 50% RB, 20 MHz, 64-QAM)	Х	3.26	68.16	16.46	0.00	150.0	± 9.6 %
		Υ	3.12	68.16	16.32		150.0	
		Z	3.18	67.57	16.02		150.0	
10151- CAC	LTE-TDD (SC-FDMA, 50% RB, 20 MHz, QPSK)	X	9.51	81.17	22.64	3.98	65.0	± 9.6 %
		Y	9.26	81.54	22.52		65.0	
40450	LTE TOD (OO EDIM FOR DD OO LILL	Z	9.00	79.66	21.96		65.0	
10152- CAC	LTE-TDD (SC-FDMA, 50% RB, 20 MHz, 16-QAM)	X	8.48	77.76	21.88	3.98	65.0	± 9.6 %
		Y	7.81	76.97	21.19		65.0	
10153-	LTE-TDD (SC-FDMA, 50% RB, 20 MHz,	Z	8.33	76.97	21.46		65.0	
CAC	64-QAM)	X	8.81	78.38	22.46	3.98	65.0	± 9.6 %
		Y	8.28	78.00	21.97		65.0	
10154-	LTE-FDD (SC-FDMA, 50% RB, 10 MHz,	Z	8.64	77.56	22.02	0.00	65.0	
CAD	QPSK)	X	2.61	70.67	17.35	0.00	150.0	± 9.6 %
		Y	2.43	70.50	17.14		150.0	
10155-	LTE-FDD (SC-FDMA, 50% RB, 10 MHz,	Z	2.44	69.28	16.48		150.0	
CAD	16-QAM)		2.84	68.87	16.77	0.00	150.0	± 9.6 %
		Y	2.74	69.26	16.73		150.0	
10156-	LTE-FDD (SC-FDMA, 50% RB, 5 MHz,	Z	2.73	68.00	16.15		150.0	
CAD	QPSK)	X	2.21	70.73	17.05	0.00	150.0	± 9.6 %
		Y	2.04	70.63	16.63		150.0	
10157-	LTE EDD (OO EDMA COOK DD CAN)	Z	2.02	68.93	15.94		150.0	
CAD	LTE-FDD (SC-FDMA, 50% RB, 5 MHz, 16-QAM)	X	2.42	68.64	15.67	0.00	150.0	± 9.6 %
		Y	2.25	68.58	15.08		150.0	
10158-	LTE FOO (OO FOMA FOO) DR. 40 MIL	Z	2.28	67.47	14.87		150.0	
CAD	LTE-FDD (SC-FDMA, 50% RB, 10 MHz, 64-QAM)	X	2.99	68.92	16.86	0.00	150.0	± 9.6 %
		Y	2.90	69.42	16.87		150.0	
40450	LTE EDD (OO ED) (A EOO( DD E LUI	Z	2.89	68.11	16.28		150.0	
10159- CAD	LTE-FDD (SC-FDMA, 50% RB, 5 MHz, 64-QAM)	X	2.54	69.05	15.93	0.00	150.0	± 9.6 %
		Y	2.38	69.17	15.42		150.0	
10160-	LTE CDD (OC CDMA 500) DD 45 MIL	Z	2.38	67.83	15.11		150.0	
CAC	LTE-FDD (SC-FDMA, 50% RB, 15 MHz, QPSK)	X	3.02	69.72	16.97	0.00	150.0	± 9.6 %
**		Y	2.87	69.64	16.82		150.0	
10161- CAC	LTE-FDD (SC-FDMA, 50% RB, 15 MHz, 16-QAM)	X	2.89 3.15	68.80 68.06	16.35 16.41	0.00	150.0 150.0	± 9.6 %
3/10	TO SCHIEL	Y	2.00	60.40	40.00			<u> </u>
		Z	3.02	68.13	16.28	ļ	150.0	
10162-	LTE-FDD (SC-FDMA, 50% RB, 15 MHz,	X	3.07	67.45	15.95	0.00	150.0	1000
CAC	64-QAM)			68.09	16.46	0.00	150.0	± 9.6 %
		Y	3.13	68.25	16.37		150.0	
10166- CAD	LTE-FDD (SC-FDMA, 50% RB, 1.4 MHz, QPSK)	Z X	3.18 4.03	67.52 70.84	16.02 19.96	3.01	150.0 150.0	± 9.6 %
		Y	3.83	71.14	19.84		150.0	<u> </u>
		Z	4.01	70.55	19.84		150.0	
10167- CAD	LTE-FDD (SC-FDMA, 50% RB, 1.4 MHz, 16-QAM)	X	5.25	74.55	20.76	3.01	150.0 150.0	± 9.6 %
	, o witti	Y	5.14	75.60	20.85		450.0	
		Z	5.14				150.0	
			0.10	74.06	20.47		150.0	

10168- CAD	LTE-FDD (SC-FDMA, 50% RB, 1.4 MHz, 64-QAM)	Х	5.75	76.52	21.89	3.01	150.0	± 9.6 %
		Υ	6.00	78.90	22.58		150.0	<del>-</del>
		Z	5.63	75.85	21.52		150.0	<del>-</del>
10169- CAC	LTE-FDD (SC-FDMA, 1 RB, 20 MHz, QPSK)	X	3.71	72.74	20.84	3.01	150.0	± 9.6 %
		Υ	3.37	72.07	20.29		150.0	
		Z	3.67	72.12	20.45		150.0	
10170- CAC	LTE-FDD (SC-FDMA, 1 RB, 20 MHz, 16-QAM)	Х	5.90	81.03	23.83	3.01	150.0	± 9.6 %
		Υ	6.20	83.55	24.55		150.0	
15151		Z	5.54	79.34	23.04		150.0	
10171- AAC	LTE-FDD (SC-FDMA, 1 RB, 20 MHz, 64-QAM)	X	4.69	76.04	20.92	3.01	150.0	± 9.6 %
		Y	4.32	75.87	20.46		150.0	
40470	LTC TDD (CC CDMA 4 DD CC MI)	Z	4.54	75.03	20.42		150.0	
10172- CAC	LTE-TDD (SC-FDMA, 1 RB, 20 MHz, QPSK)	X	39.66	116.21	35.79	6.02	65.0	±9.6%
		Y	26.05	109.12	33.27		65.0	
40470	LTE TOD (OO FDMA 4 DD 00 th)	Z	30.93	110.22	33.96		65.0	
10173- CAC	LTE-TDD (SC-FDMA, 1 RB, 20 MHz, 16-QAM)	X	52.84	115.80	33.80	6.02	65.0	± 9.6 %
		Y	100.00	126.65	35.61		65.0	
40474	LTE TOD (CO FD.M. LDD CO.M.	Z.	32.54	106.36	31.18		65.0	
10174- CAC	LTE-TDD (SC-FDMA, 1 RB, 20 MHz, 64-QAM)	Х	36.42	107.54	31.02	6.02	65.0	± 9.6 %
		Y	52.24	113.81	31.84		65.0	
40475	1.75 FDD (00 FD) 4 DD 40 M	Z	25.50	100.70	29.05		65.0	
10175- CAD	LTE-FDD (SC-FDMA, 1 RB, 10 MHz, QPSK)	Х	3.66	72.37	20.58	3.01	150.0	±9.6%
		Y	3.31	71.62	19.97		150.0	
		Z	3.62	71.80	20.21		150.0	
10176- CAD	LTE-FDD (SC-FDMA, 1 RB, 10 MHz, 16-QAM)	Х	5.91	81.06	23.84	3.01	150.0	± 9.6 %
		Υ	6.22	83.59	24.56	_	150.0	
		Z	5.55	79.36	23.05		150.0	
10177- CAF	LTE-FDD (SC-FDMA, 1 RB, 5 MHz, QPSK)	Х	3.70	72.55	20.68	3.01	150.0	± 9.6 %
		Υ	3.35	71.84	20.10		150.0	
		Z	3.65	71.95	20.31		150.0	
10178- CAD	LTE-FDD (SC-FDMA, 1 RB, 5 MHz, 16-QAM)	Х	5.81	80.70	23.67	3.01	150.0	± 9.6 %
		Υ	6.07	83.11	24.35		150.0	
		Z	5.47	79.07	22.91		150.0	
10179- CAD	LTE-FDD (SC-FDMA, 1 RB, 10 MHz, 64-QAM)	Х	5.24	78.36	22.22	3.01	150.0	± 9.6 %
		Υ	5.11	79.33	22.28		150.0	
40.00		Z	5.00	77.05	21.59		150.0	
10180- CAD	LTE-FDD (SC-FDMA, 1 RB, 5 MHz, 64-QAM)	Х	4.67	75.92	20.85	3.01	150.0	± 9.6 %
		Y	4.29	75.73	20.38		150.0	
		Z	4.52	74.94	20.36		150.0	
10181- CAC	LTE-FDD (SC-FDMA, 1 RB, 15 MHz, QPSK)	Х	3.69	72.54	20.68	3.01	150.0	± 9.6 %
		Υ	3.34	71.81	20.09		150.0	
10182-	LTE-FDD (SC-FDMA, 1 RB, 15 MHz,	Z X	3.65 5.80	71.94 80.67	20.30 23.66	3.01	150.0 150.0	± 9.6 %
CAC	16-QAM)	\	0.00	00.07	04.55	-	1	
		Y	6.06	83.07	24.33	1	150.0	
10100		Z	5.46	79.04	22.90	0.01	150.0	1000
10183- AAB	LTE-FDD (SC-FDMA, 1 RB, 15 MHz, 64-QAM)	Х	4.66	75.89	20.84	3.01	150.0	± 9.6 %
		Y	4.28	75.70	20.36		150.0	
		Z	4.51	74.92	20.35		150.0	

10184- CAD	LTE-FDD (SC-FDMA, 1 RB, 3 MHz, QPSK)	Х	3.70	72.58	20.70	3.01	150.0	± 9.6 %
		Υ	3.35	71.87	20.12		150.0	
		Z	3.66	71.98	20.32		150.0	
10185- CAD	LTE-FDD (SC-FDMA, 1 RB, 3 MHz, 16-QAM)	X	5.83	80.75	23.70	3.01	150.0	± 9.6 %
		Υ	6.11	83.20	24.39		150.0	
		Ζ	5.49	79.12	22.93		150.0	
10186- AAD	LTE-FDD (SC-FDMA, 1 RB, 3 MHz, 64-QAM)	X	4.69	75.98	20.88	3.01	150.0	± 9.6 %
		Y	4.31	75.80	20.41		150.0	
40407	LITE FOR 100 FRAIL 1 FR	Z	4.54	74.99	20.38		150.0	
10187- CAD	LTE-FDD (SC-FDMA, 1 RB, 1.4 MHz, QPSK)	Х	3.71	72.62	20.75	3.01	150.0	± 9.6 %
		Y	3.36	71.93	20.19		150.0	
40400	LTE EDD (OO EDMA A DD A ANII)	Z	3.67	72.03	20.37		150.0	
10188- CAD	LTE-FDD (SC-FDMA, 1 RB, 1.4 MHz, 16-QAM)	X	6.08	81.63	24.13	3.01	150.0	± 9.6 %
		Y	6.51	84.55	25.01		150.0	
40400	LTE EDD (CO EDLIA 4 DD 4 4 LT)	Z	5.69	79.85	23.31		150.0	
10189- AAD	LTE-FDD (SC-FDMA, 1 RB, 1.4 MHz, 64-QAM)	Х	4.82	76.52	21.19	3.01	150.0	± 9.6 %
**		Y	4.47	76.53	20.81		150.0	
10193-	IEEE 000 44. (UT O S N. O S N.	Z	4.65	75.46	20.66		150.0	
CAB	IEEE 802.11n (HT Greenfield, 6.5 Mbps, BPSK)	X	4.72	66.91	16.43	0.00	150.0	± 9.6 %
		Y	4.58	67.02	16.33		150.0	
40404		Z	4.68	66.73	16.24		150.0	
10194- CAB	IEEE 802.11n (HT Greenfield, 39 Mbps, 16-QAM)	Х	4.92	67.29	16.55	0.00	150.0	± 9.6 %
		Υ	4.76	67.35	16.45		150.0	
		Z	4.88	67.10	16.36		150.0	
10195- CAB	IEEE 802.11n (HT Greenfield, 65 Mbps, 64-QAM)	Х	4.96	67.30	16.55	0.00	150.0	± 9.6 %
		Υ	4.80	67.37	16.46		150.0	
		Z	4.92	67.11	16.37		150.0	
10196- CAB	IEEE 802.11n (HT Mixed, 6.5 Mbps, BPSK)	Х	4.74	67.02	16.47	0.00	150.0	±9.6 %
		Υ	4.59	67.09	16.35		150.0	
		Ζ	4.70	66.83	16.28		150.0	
10197- CAB	IEEE 802.11n (HT Mixed, 39 Mbps, 16-QAM)	Х	4.93	67.31	16.56	0.00	150.0	± 9.6 %
		Y	4.77	67.37	16.46		150.0	
		Z	4.90	67.12	16.37		150.0	
10198- CAB	IEEE 802.11n (HT Mixed, 65 Mbps, 64-QAM)	Х	4.96	67.32	16.56	0.00	150.0	± 9.6 %
······································		Υ	4.80	67.39	16.47		150.0	
10010	1	Z	4.93	67.13	16.38		150.0	
10219- CAB	IEEE 802.11n (HT Mixed, 7.2 Mbps, BPSK)	×	4.69	67.04	16.44	0.00	150.0	± 9.6 %
		Υ	4.54	67.11	16.31		150.0	
		Z	4.65	66.84	16.24		150.0	
10220- CAB	IEEE 802.11n (HT Mixed, 43.3 Mbps, 16-QAM)	Х	4.93	67.31	16.56	0.00	150.0	± 9.6 %
		Υ	4.77	67.34	16.45		150.0	
		Z	4.90	67.11	16.37		150.0	
10221- CAB	IEEE 802.11n (HT Mixed, 72.2 Mbps, 64-QAM)	X	4.97	67.25	16.55	0.00	150.0	± 9.6 %
		Υ	4.81	67.32	16.45		150.0	
		Ζ	4.93	67.06	16.37		150.0	
		T		07.55	46.60	0.00		± 9.6 %
10222- CAB	IEEE 802.11n (HT Mixed, 15 Mbps, BPSK)	Х	5.28	67.55	16.68	0.00	150.0	I 5.0 %
		Y	5.13	67.49	16.55	0.00	150.0	± 9.0 %

10223- CAB	IEEE 802.11n (HT Mixed, 90 Mbps, 16-QAM)	Х	5.67	67.92	16.89	0.00	150.0	± 9.6 %
		Y	5.43	67.67	16.66		150.0	
		Z	5.63	67.75	16.72		150.0	
10224- CAB	IEEE 802.11n (HT Mixed, 150 Mbps, 64-QAM)	Х	5.33	67.64	16.65	0.00	150.0	± 9.6 %
		Υ	5.17	67.60	16.53		150.0	
		Ž	5.29	67.46	16.47		150.0	
10225- CAB	UMTS-FDD (HSPA+)	Х	2.99	66.62	15.92	0.00	150.0	± 9.6 %
		Υ	2.87	66.77	15.69		150.0	
10000		Z	2.94	66.17	15.53		150.0	
10226- CAA	LTE-TDD (SC-FDMA, 1 RB, 1.4 MHz, 16-QAM)	Х	56.85	117.30	34.28	6.02	65.0	± 9.6 %
		Y	100.00	126.89	35.76		65.0	
10007	1.75 700 /00 75111	Z	34.18	107.38	31.54		65.0	
10227- CAA	LTE-TDD (SC-FDMA, 1 RB, 1.4 MHz, 64-QAM)	X	39.67	109.19	31.57	6.02	65.0	± 9.6 %
<del></del>		Υ	88.35	122.59	34.09		65.0	
40000	LITE TOD (OO TO )	Z	26.95	101.76	29.43		65.0	
10228- CAA	LTE-TDD (SC-FDMA, 1 RB, 1.4 MHz, QPSK)	Х	48.41	120.61	37.08	6.02	65.0	± 9.6 %
		Υ	45.84	120.16	36.35		65.0	
10000		Z	31.93	111.39	34.43		65.0	
10229- CAB	LTE-TDD (SC-FDMA, 1 RB, 3 MHz, 16-QAM)	X	52.77	115.76	33.79	6.02	65.0	± 9.6 %
		Y	100.00	126.65	35.62		65.0	
		Z	32.55	106.35	31.18		65.0	
10230- CAB	LTE-TDD (SC-FDMA, 1 RB, 3 MHz, 64-QAM)	X	37.48	108.07	31.19	6.02	65.0	± 9.6 %
		Y	75.87	119.84	33.34		65.0	
		Z	25.90	100.97	29.14		65.0	
10231- CAB	LTE-TDD (SC-FDMA, 1 RB, 3 MHz, QPSK)	Х	45.44	119.21	36.63	6.02	65.0	± 9.6 %
		Υ	41.18	117.91	35.67		65.0	
		Z	30.52	110.38	34.07		65.0	
10232- CAC	LTE-TDD (SC-FDMA, 1 RB, 5 MHz, 16-QAM)	X	52.80	115.78	33.80	6.02	65.0	± 9.6 %
		Y	100.00	126.66	35.62		65.0	
		Z	32.54	106.35	31.18		65.0	
10233- CAC	LTE-TDD (SC-FDMA, 1 RB, 5 MHz, 64- QAM)	Х	37.54	108.11	31.20	6.02	65.0	± 9.6 %
		Υ	75.89	119.86	33.34		65.0	
		Z	25.92	100.99	29.14		65.0	
10234- CAC	LTE-TDD (SC-FDMA, 1 RB, 5 MHz, QPSK)	X	42.47	117.63	36.10	6.02	65.0	± 9.6 %
		Υ	37.31	115.74	34.97		65.0	
		Z	29.08	109.25	33.65		65.0	
10235- CAC	LTE-TDD (SC-FDMA, 1 RB, 10 MHz, 16-QAM)	X	53.08	115.89	33.83	6.02	65.0	± 9.6 %
		Υ	100.00	126.67	35.62		65.0	
		Z	32.64	106.42	31.20		65.0	
10236- CAC	LTE-TDD (SC-FDMA, 1 RB, 10 MHz, 64-QAM)	X	37.96	108.28	31.24	6.02	65.0	± 9.6 %
		Υ	77.12	120.09	33.39		65.0	
		Z	26.14	101.12	29.18		65.0	
10237- CAC	LTE-TDD (SC-FDMA, 1 RB, 10 MHz, QPSK)	Х	46.10	119.52	36.72	6.02	65.0	± 9.6 %
		Υ	41.64	118.15	35.73		65.0	
		Z	30.82	110.60	34.14		65.0	
10238- CAC	LTE-TDD (SC-FDMA, 1 RB, 15 MHz, 16-QAM)	Х	52.89	115.82	33.81	6.02	65.0	± 9.6 %
CAC								<del> </del>
		Υ	100.00	126.66	35.62	1	65.0	

10239- CAC	LTE-TDD (SC-FDMA, 1 RB, 15 MHz, 64-QAM)	Х	37.59	108.15	31.21	6.02	65.0	± 9.6 %
		Υ	75.87	119.87	33.34		65.0	<u> </u>
		Z	25.93	101.02	29.15		65.0	
10240- CAC	LTE-TDD (SC-FDMA, 1 RB, 15 MHz, QPSK)	X	45.90	119.44	36.69	6.02	65.0	± 9.6 %
		Υ	41.47	118.08	35.71		65.0	
····		Ζ	30.71	110.54	34.12		65.0	
10241- CAA	LTE-TDD (SC-FDMA, 50% RB, 1.4 MHz, 16-QAM)	X	13.10	88.25	28.31	6.98	65.0	± 9.6 %
		Υ	12.64	88.66	27.87		65.0	
		Z	13.02	87.59	27.99		65.0	***
10242- CAA	LTE-TDD (SC-FDMA, 50% RB, 1.4 MHz, 64-QAM)	Х	11.52	85.34	27.10	6.98	65.0	± 9.6 %
		Υ	10.36	84.46	26.20		65.0	
		Ζ	12.32	86.33	27.43		65.0	
10243- CAA	LTE-TDD (SC-FDMA, 50% RB, 1.4 MHz, QPSK)	X	9.39	82.67	26.96	6.98	65.0	± 9.6 %
		Υ	7.89	80.01	25.32		65.0	
		Z	10.15	83.98	27.43		65.0	
10244- CAB	LTE-TDD (SC-FDMA, 50% RB, 3 MHz, 16-QAM)	Х	10.37	82.39	22.15	3.98	65.0	± 9.6 %
		Υ	9.21	80.31	20.18		65.0	
		Z	9.60	80.54	21.38		65.0	
10245- CAB	LTE-TDD (SC-FDMA, 50% RB, 3 MHz, 64-QAM)	Х	10.20	81.86	21.90	3.98	65.0	± 9.6 %
		Υ	8.91	79.56	19.85		65.0	"
		Ζ	9.50	80.13	21.18		65.0	
10246- CAB	LTE-TDD (SC-FDMA, 50% RB, 3 MHz, QPSK)	X	10.29	85.01	23.02	3.98	65.0	± 9.6 %
		Y	9.28	83.44	21.56		65.0	
		Ζ	8.83	81.79	21.72		65.0	
10247- CAC	LTE-TDD (SC-FDMA, 50% RB, 5 MHz, 16-QAM)	X	8.11	78.82	21.25	3.98	65.0	± 9.6 %
		Y	7.33	77.58	19.99		65.0	
		Z	7.71	77.37	20.55		65.0	
10248- CAC	LTE-TDD (SC-FDMA, 50% RB, 5 MHz, 64-QAM)	Х	8.09	78.31	21.04	3.98	65.0	± 9.6 %
<del></del>		Υ	7.21	76.86	19.68		65.0	1
		Ζ	7.75	77.03	20.41		65.0	
10249- CAC	LTE-TDD (SC-FDMA, 50% RB, 5 MHz, QPSK)	Х	11.01	86.29	24.03	3.98	65.0	± 9.6 %
		Υ	10.81	86.39	23.39		65.0	
		Ζ	9.54	83.16	22.78		65.0	
10250- CAC	LTE-TDD (SC-FDMA, 50% RB, 10 MHz, 16-QAM)	Х	8.83	80.24	22.94	3.98	65.0	± 9.6 %
		Υ	8.38	80.07	22.43		65.0	
		Ζ	8.48	78.94	22.29		65.0	
10251- CAC	LTE-TDD (SC-FDMA, 50% RB, 10 MHz, 64-QAM)	Х	8.37	78.15	21.84	3.98	65.0	± 9.6 %
		Υ	7.73	77.46	21.06		65.0	
		Z	8.17	77.24	21.36		65.0	
10252- CAC	LTE-TDD (SC-FDMA, 50% RB, 10 MHz, QPSK)	Х	10.43	84.63	24.00	3.98	65.0	± 9.6 %
		Υ	10.38	85.34	23.87		65.0	
		Ζ	9.48	82.30	23.02		65.0	
10253- CAC	LTE-TDD (SC-FDMA, 50% RB, 15 MHz, 16-QAM)	Х	8.24	77.12	21.67	3.98	65.0	± 9.6 %
		Υ	7.62	76.41	20.97		65.0	
		Z	8.12	76.42	21.28		65.0	
10254- CAC	LTE-TDD (SC-FDMA, 50% RB, 15 MHz, 64-QAM)	Х	8.59	77.78	22.22	3.98	65.0	±9.6%
UAU								
		Υ [	8.06	77.36	21.67		65.0	

10255- CAC	LTE-TDD (SC-FDMA, 50% RB, 15 MHz, QPSK)	Х	9.19	80.79	22.74	3.98	65.0	± 9.6 %
		Υ	8.89	81.04	22.54		65.0	
		Z	8.75	79.38	22.09		65.0	
10256- CAA	LTE-TDD (SC-FDMA, 100% RB, 1.4 MHz, 16-QAM)	X	9.46	80.54	20.72	3.98	65.0	± 9.6 %
<u></u>		Υ	7.26	76.12	17.61		65.0	
		Z	8.73	78.73	19.97		65.0	
10257- CAA	LTE-TDD (SC-FDMA, 100% RB, 1.4 MHz, 64-QAM)	Х	9.23	79.78	20.35	3.98	65.0	± 9.6 %
		Υ	6.96	75.17	17.14		65.0	
		Z	8.59	78.13	19.66		65.0	
10258- CAA	LTE-TDD (SC-FDMA, 100% RB, 1.4 MHz, QPSK)	Х	9.10	82.63	21.62	3.98	65.0	± 9.6 %
<del></del>		Υ	7.16	78.79	19.11		65.0	
10050	155 500 (00	Z	7.85	79.60	20.38		65.0	
10259- CAB	LTE-TDD (SC-FDMA, 100% RB, 3 MHz, 16-QAM)	Х	8.39	79.27	21.82	3.98	65.0	± 9.6 %
		Υ	7.73	78.47	20.85		65.0	
10000		Z	8.02	77.92	21.16		65.0	1
10260- CAB	LTE-TDD (SC-FDMA, 100% RB, 3 MHz, 64-QAM)	X	8.39	78.99	21.73	3.98	65.0	± 9.6 %
		Υ	7.70	78.11	20.72		65.0	
		Z	8.05	77.71	21.09		65.0	
10261- CAB	LTE-TDD (SC-FDMA, 100% RB, 3 MHz, QPSK)	Х	10.34	84.95	23.83	3.98	65.0	± 9.6 %
		Υ	10.04	85.03	23.28		65.0	
		Z	9.23	82.32	22.74		65.0	
10262- CAC	LTE-TDD (SC-FDMA, 100% RB, 5 MHz, 16-QAM)	Х	8.82	80.21	22.91	3.98	65.0	± 9.6 %
		Υ	8.36	80.01	22.38		65.0	
		Z	8.47	78.91	22.26		65.0	
10263- CAC	LTE-TDD (SC-FDMA, 100% RB, 5 MHz, 64-QAM)	Х	8.36	78.15	21.85	3.98	65.0	± 9.6 %
		Υ	7.72	77.44	21.06		65.0	
		Z	8.17	77.23	21.37		65.0	
10264- CAC	LTE-TDD (SC-FDMA, 100% RB, 5 MHz, QPSK)	Х	10.37	84.50	23.93	3.98	65.0	± 9.6 %
		Υ	10.27	85.13	23.77		65.0	
		Z	9.43	82.19	22.96		65.0	
10265- CAC	LTE-TDD (SC-FDMA, 100% RB, 10 MHz, 16-QAM)	Х	8.48	77.76	21.88	3.98	65.0	± 9.6 %
		Υ	7.81	76.97	21.20		65.0	
		Z	8.32	76.97	21.47		65.0	
10266- CAC	LTE-TDD (SC-FDMA, 100% RB, 10 MHz, 64-QAM)	Х	8.81	78.38	22.45	3.98	65.0	± 9.6 %
		Y	8.27	77.98	21.97		65.0	
		Z	8.64	77.56	22.02		65.0	
10267- CAC	LTE-TDD (SC-FDMA, 100% RB, 10 MHz, QPSK)	Х	9.50	81.14	22.63	3.98	65.0	± 9.6 %
		Υ	9.25	81.50	22.50		65.0	
		Z	8.99	79.63	21.95		65.0	L
10268- CAC	LTE-TDD (SC-FDMA, 100% RB, 15 MHz, 16-QAM)	Х	8.86	77.06	21.92	3.98	65.0	± 9.6 %
		Y	8.31	76.56	21.43		65.0	ļ
		Z	8.78	76.48	21.59		65.0	
10269- CAC	LTE-TDD (SC-FDMA, 100% RB, 15 MHz, 64-QAM)	Х	8.77	76.63	21.82	3.98	65.0	± 9.6 %
		Υ	8.23	76.12	21.32		65.0	
		Z	8.71	76.12	21.52		65.0	
10270- CAC	LTE-TDD (SC-FDMA, 100% RB, 15 MHz, QPSK)	Х	8.91	78.30	21.65	3.98	65.0	± 9.6 %
		Υ	8.57	78.39	21.47		65.0	
		Z	8.67	77.36	21.19		65.0	

10274- CAB	UMTS-FDD (HSUPA, Subtest 5, 3GPP Rel8.10)	Х	2.73	66.93	15.81	0.00	150.0	± 9.6 %
		Y	2.66	67.19	15.64	<del>                                     </del>	150.0	
		Ż	2.67	66.38	15.35		150.0	<u> </u>
10275- CAB	UMTS-FDD (HSUPA, Subtest 5, 3GPP Rel8.4)	X	1.85	69.82	16.81	0.00	150.0	± 9.6 %
		Υ	1.73	69.48	16.43		150.0	
		Z	1.70	68.07	15.69		150.0	
10277- CAA	PHS (QPSK)	X	5.86	70.53	14.71	9.03	50.0	± 9.6 %
		Y	4.40	66.90	11.75		50.0	
40070	DUO (ODOK DIN OO MATE DE IL (CO E)	Z	6.19	70.94	15.24		50.0	
10278- CAA	PHS (QPSK, BW 884MHz, Rolloff 0.5)	X	10.27	82.27	21.99	9.03	50.0	± 9.6 %
		Y	7.88	77.57	18.90		50.0	
10279-	PHS (QPSK, BW 884MHz, Rolloff 0.38)	Z	9.35	79.97	21.25	0.00	50.0	
CAA	PHO (QPON, BYY 004IVINZ, KUIIUII 0.30)	X	8.00	82.49	22.08	9.03	50.0	± 9.6 %
· · · · · · · · · · · · · · · · · · ·			9.52		18.99		50.0	
10290-	CDMA2000, RC1, SQ55, Full Rate	Z	2.00	80.18 72.56	21.35 16.71	0.00	50.0	1000
AAB	Sommerous, NOT, OCOU, I dil Nate	Y	1.81	72.56	15.72	0.00	150.0	±9.6 %
		Z	1.64	69.27			150.0	
10291-	CDMA2000, RC3, SO55, Full Rate	X	1.15	69.82	14.92 15.49	0.00	150.0	
AAB	00m/2000, 1100, 0000, 1 till 11ate	Y	0.99	68.71		0.00	150.0	± 9.6 %
		Z	0.95	66.46	14.17 13.46		150.0	
10292-	CDMA2000, RC3, SO32, Full Rate	X	1.59	75.79		0.00	150.0	1000
AAB	ODMP2000, NOO, OOSZ, I dii Naje				18.53	0.00	150.0	± 9.6 %
		Y	1.63	76.74	18.06	-	150.0	
10293-	CDMA2000, RC3, SO3, Full Rate	Z	1.13	69.78	15.46		150.0	
AAB	ODIVIAZOOO, ROS, SOS, FUII Rate	Х	2.45	82.81	21.72	0.00	150.0	± 9.6 %
		Y	4.29	91.48	23.73		150.0	
10295- AAB	CDMA2000, RC1, SO3, 1/8th Rate 25 fr.	Z X	1.46 11.26	73.68 85.50	17.64 25.18	9.03	150.0 50.0	± 9.6 %
		Υ	11.00	85.02	23.98		50.0	
		Z	10.64	83.52	24.39		50.0	
10297- AAB	LTE-FDD (SC-FDMA, 50% RB, 20 MHz, QPSK)	Х	3.10	71.18	17.38	0.00	150.0	± 9.6 %
		Υ	2.91	70.92	17.21		150.0	-
		Ζ	2.91	69.91	16.61		150.0	
10298- AAC	LTE-FDD (SC-FDMA, 50% RB, 3 MHz, QPSK)	Х	2.01	70.53	16.33	0.00	150.0	± 9.6 %
		Υ	1.80	70.02	15.42		150.0	
40000	LTC EDD (00 PELL)	Z	1.78	68.34	15.01		150.0	
10299- AAC	LTE-FDD (SC-FDMA, 50% RB, 3 MHz, 16-QAM)	Х	4.29	76.33	18.36	0.00	150.0	± 9.6 %
		Υ	3.82	74.61	16.37		150.0	
40000	LTC FDD (OO FD) (CO	Z	3.76	74.04	17.28		150.0	
10300- AAC	LTE-FDD (SC-FDMA, 50% RB, 3 MHz, 64-QAM)	Х	3.03	70.18	15.03	0.00	150.0	± 9.6 %
		Y	2.35	67.31	12.44		150.0	
10301- AAA	IEEE 802.16e WIMAX (29:18, 5ms, 10MHz, QPSK, PUSC)	Z	2.84 5.75	69.06 68.04	14.39 18.85	4.17	150.0 80.0	± 9.6 %
	10111121 GE ON, 1 000)	Y	5.34	67.50	10.20		00.0	
		Z	6.02	67.59 68.99	18.38		80.0	
10302- AAA	IEEE 802.16e WiMAX (29:18, 5ms, 10MHz, QPSK, PUSC, 3 CTRL symbols)	X	6.35	69.28	19.26 19.97	4.96	80.0 80.0	± 9.6 %
, 0 0 1	Totaliz, or or, 1 000, 0 OTAL Symbols)	Y	5.77	67.00	40.00		00.0	
<del></del>				67.89	18.92	·	80.0	<u> </u>
		<u> </u>	6.57	69.95	20.23		80.0	

10303- AAA	IEEE 802.16e WIMAX (31:15, 5ms, 10MHz, 64QAM, PUSC)	Х	6.22	69.45	20.09	4.96	80.08	± 9.6 %
		Y	5.58	67.78	18.88		80.0	<del>                                     </del>
'		Ż	6.47	70.23	20.40		80.0	
10304- AAA	IEEE 802.16e WiMAX (29:18, 5ms, 10MHz, 64QAM, PUSC)	Х	5.82	68.59	19.17	4.17	80.0	± 9.6 %
		Υ	5.30	67.36	18.23		80.0	
		Z	6.00	69.14	19.36		80.0	
10305- AAA	IEEE 802.16e WIMAX (31:15, 10ms, 10MHz, 64QAM, PUSC, 15 symbols)	X	7.58	77.08	24.20	6.02	50.0	± 9.6 %
		Y	6.71	75.99	23.36		50.0	
10306-	IEEE 802.16e WiMAX (29:18, 10ms,	Z	8.94	80.39	25.44	0.00	50.0	
AAA	10MHz, 64QAM, PUSC, 18 symbols)	Y	6.74	72,69	22.39	6.02	50.0	± 9.6 %
		Z	7.38	71.61 74.60	21.57 23.18		50.0	
10307-	IEEE 802.16e WIMAX (29:18, 10ms,	X	6.88	73.57	22.61	6.02	50.0	+060/
AAA	10MHz, QPSK, PUSC, 18 symbols)	Y	6.12	72.48	21.82	6.02	50.0	± 9.6 %
		Z	7.63	75.68	23.46		50.0	
10308-	IEEE 802.16e WiMAX (29:18, 10ms,	X	6.95	74.06	23.46	6.02	50.0	± 9.6 %
AAA	10MHz, 16QAM, PUSC)	Y	6.19	73.01	22.10	0.02	50.0	19.0%
		Z	7.77	76.32	23.75		50.0	
10309-	IEEE 802.16e WiMAX (29:18, 10ms,	X	6.88	73.08	22.59	6.02	50.0	± 9.6 %
AAA	10MHz, 16QAM, AMC 2x3, 18 symbols)	Y	5.75	69.67	20.38	0.02	50.0	1.9.0 %
		z	7.54	75.02	23.39		50.0	
10310- AAA	IEEE 802.16e WIMAX (29:18, 10ms, 10MHz, QPSK, AMC 2x3, 18 symbols)	X	6.76	72.98	22.43	6.02	50.0	± 9.6 %
		Y	6.05	71.97	21.66		50.0	
		Ż	7.45	74.97	23.24		50.0	
10311- AAB	LTE-FDD (SC-FDMA, 100% RB, 15 MHz, QPSK)	X	3.46	70.38	16.96	0.00	150.0	± 9.6 %
		Y	3.29	70.15	16.82		150.0	
		Ζ	3.26	69.20	16.26		150.0	
10313- AAA	iDEN 1:3	Х	8.57	80.77	19.81	6.99	70.0	± 9.6 %
		Υ	7.42	78.97	18.59		70.0	
		Z	7.51	78.37	19.04		70.0	
10314- AAA	iDEN 1:6	X	11.07	87.09	24.45	10.00	30.0	± 9.6 %
		Υ	12.16	89.30	24.68		30.0	
4004=		Z	8.76	82.33	22.85		30.0	
10315- AAB	IEEE 802.11b WiFi 2.4 GHz (DSSS, 1 Mbps, 96pc duty cycle)	X	1.21	65.47	16.38	0.17	150.0	± 9.6 %
		Y	1.17	65.32	16.10		150.0	
10316- AAB	IEEE 802.11g WiFi 2.4 GHz (ERP- OFDM, 6 Mbps, 96pc duty cycle)	Z X	1.18 4.82	64.56 67.11	15.52 16.64	0.17	150.0 150.0	± 9.6 %
, , , , ,	o. mily o mopol copo duty oyolo)	Υ	4.66	67.15	16.49		150.0	
		Z	4.80	66.95	16.46	1	150.0	
10317- AAB	IEEE 802.11a WiFi 5 GHz (OFDM, 6 Mbps, 96pc duty cycle)	Х	4.82	67.11	16.64	0.17	150.0	± 9.6 %
		Υ	4.66	67.15	16.49		150.0	
		Z	4.80	66.95	16.46		150.0	
10400- AAC	IEEE 802.11ac WiFi (20MHz, 64-QAM, 99pc duty cycle)	Х	4.93	67.37	16.55	0.00	150.0	± 9.6 %
		Y	4.75	67.39	16.43		150.0	
		Ζ	4.90	67.18	16.37		150.0	
10401- AAC	IEEE 802.11ac WiFi (40MHz, 64-QAM, 99pc duty cycle)	Х	5.56	67.43	16.63	0.00	150.0	± 9.6 %
		Υ	5.44	67.54	16.57		150.0	
		Z	5.53	67.31	16.49		150.0	

10402- AAC	IEEE 802.11ac WiFi (80MHz, 64-QAM, 99pc duty cycle)	X	5.86	67.95	16.72	0.00	150.0	± 9.6 %
		Υ	5.70	67.88	16.59		150.0	
		Z	5.83	67.79	16.56		150.0	
10403- AAB	CDMA2000 (1xEV-DO, Rev. 0)	Х	2.00	72.56	16.71	0.00	115.0	± 9.6 %
		Υ	1.81	72.10	15.72		115.0	
		Z	1.64	69.27	14.92		115.0	
10404- AAB	CDMA2000 (1xEV-DO, Rev. A)	Х	2.00	72.56	16.71	0.00	115.0	± 9.6 %
		Y	1.81	72.10	15.72		115.0	
40.400	ODM CORP.	Z	1.64	69.27	14.92		115.0	
10406- AAB	CDMA2000, RC3, SO32, SCH0, Full Rate	X	100.00	125.12	32.45	0.00	100.0	± 9.6 %
·		Υ	100.00	117.90	28.49		100.0	
10110		Z	100.00	124.11	32.05		100.0	
10410- AAB	LTE-TDD (SC-FDMA, 1 RB, 10 MHz, QPSK, UL Subframe=2,3,4,7,8,9)	X	100.00	121.42	31.29	3.23	80.0	± 9.6 %
		Υ	100.00	118.14	29.02		80.0	
40.66=		Z	100.00	121.09	31.26		80.0	
10415- AAA	IEEE 802.11b WiFi 2.4 GHz (DSSS, 1 Mbps, 99pc duty cycle)	Х	1.05	63.84	15.45	0.00	150.0	± 9.6 %
		Υ	1.03	63.83	15.26		150.0	
		Z	1.03	63.06	14.64		150.0	
10416- _AAA	IEEE 802.11g WiFi 2.4 GHz (ERP- OFDM, 6 Mbps, 99pc duty cycle)	Х	4.72	66.95	16.47	0.00	150.0	± 9.6 %
		Υ	4.58	67.06	16.39		150.0	
		Z	4.69	66.77	16.29		150.0	
10417- AAA	IEEE 802.11a/h WiFi 5 GHz (OFDM, 6 Mbps, 99pc duty cycle)	Х	4.72	66.95	16.47	0.00	150.0	± 9.6 %
		Υ	4.58	67.06	16.39		150.0	
		Z	4.69	66.77	16.29		150.0	·
10418- AAA	IEEE 802.11g WiFi 2.4 GHz (DSSS- OFDM, 6 Mbps, 99pc duty cycle, Long preambule)	Х	4.71	67.09	16.48	0.00	150.0	± 9.6 %
		Y	4.57	67.23	16.41		150.0	
		Z	4.67	66.90	16.28		150.0	
10419- AAA	IEEE 802.11g WiFi 2.4 GHz (DSSS- OFDM, 6 Mbps, 99pc duty cycle, Short preambule)	Х	4.73	67.05	16.49	0.00	150.0	± 9.6 %
		Υ	4.59	67.17	16.41		150.0	
		Ζ	4.70	66.86	16.30		150.0	
10422- AAA	IEEE 802.11n (HT Greenfield, 7.2 Mbps, BPSK)	Х	4.86	67.05	16.50	0.00	150.0	± 9.6 %
		Y	4.71	67.16	16.42		150.0	··· ·· ·· ·
		Z	4.82	66.88	16.32		150.0	·
10423- AAA	IEEE 802.11n (HT Greenfield, 43.3 Mbps, 16-QAM)	Х	5.07	67.45	16.64	0.00	150.0	± 9.6 %
		Υ	4.88	67.49	16.53		150.0	
		Z	5.03	67.26	16.46		150.0	
10424- AAA	IEEE 802.11n (HT Greenfield, 72.2 Mbps, 64-QAM)	Х	4.97	67.38	16.61	0.00	150.0	± 9.6 %
		Υ	4.80	67.44	16.51		150.0	
		Z	4.94	67.19	16.42		150.0	<del></del>
10425- AAA	IEEE 802.11n (HT Greenfield, 15 Mbps, BPSK)	Х	5.55	67.72	16.76	0.00	150.0	± 9.6 %
		Υ	5.40	67.74	16.67		150.0	
					16.60		150.0	
10426- AAA	IEEE 802.11n (HT Greenfield, 90 Mbps, 16-QAM)	Z	5.52 5.56	67.56 67.76	16.60 16.77	0.00	150.0 150.0	± 9.6 %
10426-		Ζ	5.52	67.56		0.00		± 9.6 %

10427- AAA	IEEE 802.11n (HT Greenfield, 150 Mbps, 64-QAM)	X	5.58	67.76	16.77	0.00	150.0	± 9.6 %
		Y	5.42	67.74	16.66		150.0	
		ż	5.55	67.59	16.61		150.0	
10430- AAA	LTE-FDD (OFDMA, 5 MHz, E-TM 3.1)	X	4.39	70.34	18.26	0.00	150.0	± 9.6 %
		Υ	4.45	71.92	18.77		150.0	
		Z	4.28	69.73	17.80		150.0	
10431- AAA	LTE-FDD (OFDMA, 10 MHz, E-TM 3.1)	Х	4.47	67.55	16.57	0.00	150.0	± 9.6 %
		Υ	4.28	67.68	16.44		150.0	
		Z	4.42	67.30	16.33		150.0	
10432- AAA	LTE-FDD (OFDMA, 15 MHz, E-TM 3.1)	X	4.75	67.43	16.59	0.00	150.0	± 9.6 %
		Y	4.57	67.51	16.47		150.0	
40400	LTC EDD (OFDIAL OO MILE THAN A)	Z	4.71	67.22	16.38		150.0	
10433- AAA	LTE-FDD (OFDMA, 20 MHz, E-TM 3.1)	X	4.99	67.43	16.63	0.00	150.0	± 9.6 %
		Y	4.82	67.48	16.53		150.0	
10424	W CDMA (BC T414-4-14 C4 DDC)	Z	4.95	67.24	16.45	0.00	150.0	
10434- AAA	W-CDMA (BS Test Model 1, 64 DPCH)	X	4.48	71.07	18.26	0.00	150.0	± 9.6 %
		Y	4.62	73.01	18.85		150.0	
10435-	LTE-TDD (SC-FDMA, 1 RB, 20 MHz,	Z	4.34	70.35	17.75	0.00	150.0	4000
AAB	QPSK, UL Subframe=2,3,4,7,8,9)	X	100.00	121.26	31.21	3.23	80.0	± 9.6 %
		Y	100.00	117.94	28.93		80.0	
10447-	LTE-FDD (OFDMA, 5 MHz, E-TM 3.1,	X	100.00 3.79	120.94 67.68	31.19 16.16	0.00	80.0 150.0	± 9.6 %
AAA	Clipping 44%)	ļ.,					<u> </u>	
		Y	3.59	67.83	15.87		150.0	
40440	LTE EDD (OEDHA 40 ML E THA 4	Z	3.72	67.28	15.81		150.0	
10448- AAA	LTE-FDD (OFDMA, 10 MHz, E-TM 3.1, Clippin 44%)	X	4.28	67.32	16.43	0.00	150.0	± 9.6 %
		Y	4.12	67.46	16.30		150.0	
40440	LTE EDD (OFD) A 45 MIL E 7M O 4	Z	4.23	67.06	16.18		150.0	
10449- AAA	LTE-FDD (OFDMA, 15 MHz, E-TM 3.1, Cliping 44%)	X	4.53	67.25	16.49	0.00	150.0	± 9.6 %
		Y	4.38	67.35	16.38		150.0	
		Z	4.49	67.03	16.27		150.0	
10450- AAA	LTE-FDD (OFDMA, 20 MHz, E-TM 3.1, Clipping 44%)	Х	4.71	67.18	16.49	0.00	150.0	± 9.6 %
		Y	4.57	67.25	16.39		150.0	
10151	W ODIM (DO T L A DECIL	Z	4.68	66.98	16.29		150.0	
10451- AAA	W-CDMA (BS Test Model 1, 64 DPCH, Clipping 44%)	X	3.73	68.01	15.94	0.00	150.0	± 9.6 %
		Y	3.50	68.08	15.53		150.0	
40450	1000 000 000 1000 1000 1000 1000 1000	Z	3.65	67.53	15.55	0.00	150.0	1000
10456- AAA	IEEE 802.11ac WiFi (160MHz, 64-QAM, 99pc duty cycle)	X	6.41	68.33	16.92	0.00	150.0	± 9.6 %
		Y	6.26	68.26	16.79		150.0	<u> </u>
40.453	LIMTO EDD (DO HEDDA)	Z	6.38	68.19	16.79		150.0	1000
10457- AAA	UMTS-FDD (DC-HSDPA)	X	3.89	65.58	16.22	0.00	150.0	± 9.6 %
		Y	3.82	65.69	16.10		150.0	-
10458- AAA	CDMA2000 (1xEV-DO, Rev. B, 2	Z	3.87 3.54	65.41 67.26	16.01 15.47	0.00	150.0 150.0	± 9.6 %
ivv1	carriers)	Y	3.31	67.35	14.92	1	150.0	
		Z	3.47	66.87	15.11	1	150.0	1
10459-	CDMA2000 (1xEV-DO, Rev. B, 3	X	4.64	65.34	16.09	0.00	150.0	± 9.6 %
AAA	carriers)					0.00		2.0.0 /
		Y	4.30	65.17	15.60	-	150.0	
		Z	4.52	64.85	15.72	1	150.0	1

10460- AAA	UMTS-FDD (WCDMA, AMR)	X	1.11	71.80	18.35	0.00	150.0	± 9.6 %
<i>N</i> -N-N		Y	1.02	70.04	17.70		450.0	
		<u>                                   </u>	0.94	70.94 68.21	17.72 16.13	<del></del>	150.0	
10461- AAA	LTE-TDD (SC-FDMA, 1 RB, 1.4 MHz, QPSK, UL Subframe=2,3,4,7,8,9)	X	100.00	125.25	33.13	3.29	80.0	± 9.6 %
		Υ	100.00	123.29	31.43		80.0	
40400	LITE TOP (OO FELL)	Z	100.00	123.80	32.59		80.0	
10462- AAA	LTE-TDD (SC-FDMA, 1 RB, 1.4 MHz, 16-QAM, UL Subframe=2,3,4,7,8,9)	X	100.00	111.09	26.31	3.23	80.0	± 9.6 %
		Y	100.00 100.00	103.84 110.71	22.21	ļ	80.0	
10463- AAA	LTE-TDD (SC-FDMA, 1 RB, 1.4 MHz, 64-QAM, UL Subframe=2,3,4,7,8,9)	X	100.00	108.22	26.28 24.94	3.23	80.0	± 9.6 %
		Υ	4.72	73.15	13.51		80.0	<del></del>
		Z	72.14	104.46	24.20		80.0	<u> </u>
10464- AAA	LTE-TDD (SC-FDMA, 1 RB, 3 MHz, QPSK, UL Subframe=2,3,4,7,8,9)	Х	100.00	123.51	32.16	3.23	80.0	± 9.6 %
		Y	100.00	120.82	30.14		80.0	
40405	LTC TDD (OO CDAM A DD O COM	Z	100.00	122.14	31.67		80.0	
10465- AAA	LTE-TDD (SC-FDMA, 1 RB, 3 MHz, 16- QAM, UL Subframe=2,3,4,7,8,9)	X	100.00	110.62	26.08	3,23	80.0	± 9.6 %
<del></del>		Z	27.97	91.21	19.17		80.0	
10466-	LTE-TDD (SC-FDMA, 1 RB, 3 MHz, 64-	X	100.00	110.30 107.77	26.07	2.00	80.0	
AAA	QAM, UL Subframe=2,3,4,7,8,9)	Ŷ	3.48	70.24	24.72	3.23	80.0	± 9.6 %
		Z	39.27	97.36	12.45		80.0	
10467- AAB	LTE-TDD (SC-FDMA, 1 RB, 5 MHz, QPSK, UL Subframe=2,3,4,7,8,9)	X	100.00	123.71	22.41 32.25	3.23	80.0 80.0	± 9.6 %
		Y	100.00	121.09	30.25		80.0	
		Z	100.00	122.32	31.75		80.0	
10468- AAB	LTE-TDD (SC-FDMA, 1 RB, 5 MHz, 16- QAM, UL Subframe=2,3,4,7,8,9)	Х	100.00	110.77	26.14	3.23	80.0	± 9.6 %
		Y	40.47	94.85	20.08		80.0	
10.100	175 700 (00 700)	Z	100.00	110.43	26.13		80.0	
10469- AAB	LTE-TDD (SC-FDMA, 1 RB, 5 MHz, 64- QAM, UL Subframe=2,3,4,7,8,9)	X	100.00	107.78	24.72	3.23	80.0	± 9.6 %
<del></del>		Y	3.50	70.33	12.47		80.0	
10470-	LTE-TDD (SC-FDMA, 1 RB, 10 MHz,	Z	40.62	97.74	22.51		80.0	
AAB	QPSK, UL Subframe=2,3,4,7,8,9)	X	100.00	123.74	32.26	3.23	80.0	± 9.6 %
		Y Z	100.00	121.11	30.26		80.0	
10471- AAB	LTE-TDD (SC-FDMA, 1 RB, 10 MHz, 16-QAM, UL Subframe=2,3,4,7,8,9)	X	100.00	122.35	31.76 26.12	3.23	80.0	± 9.6 %
		Υ	38.79	94.39	19.96		80.0	
		Z	100.00	110.39	26.11		80.0	
10472- AAB	LTE-TDD (SC-FDMA, 1 RB, 10 MHz, 64- QAM, UL Subframe=2,3,4,7,8,9)	X	100.00	107.74	24.69	3.23	80.0	± 9.6 %
		Y	3.46	70.20	12.41		80.0	
10473-	TE TOD (SO COMA 4 DO 45 MI)	Z	40.93	97.80	22.51		80.0	
AAB	LTE-TDD (SC-FDMA, 1 RB, 15 MHz, QPSK, UL Subframe=2,3,4,7,8,9)	X	100.00	123.71	32.25	3.23	80.0	± 9.6 %
<del>_</del>		Z	100.00 100.00	121.07 122.32	30.24		80.0	
10474- AAB	LTE-TDD (SC-FDMA, 1 RB, 15 MHz, 16- QAM, UL Subframe=2,3,4,7,8,9)	X	100.00	110.73	31.75 26.12	3.23	80.0 80.0	± 9.6 %
		Y	37.59	94.10	19.89		80.0	<del>-</del>
		Z	100.00	110.40	26.11	-	80.0	
10475- AAB	LTE-TDD (SC-FDMA, 1 RB, 15 MHz, 64- QAM, UL Subframe=2,3,4,7,8,9)	Х	100.00	107.75	24.70	3.23	80.0	± 9.6 %
		Υ	3.43	70.14	12.40		80.0	
		Ζ	40.21	97.61	22.46		80.0	

10477- AAB	LTE-TDD (SC-FDMA, 1 RB, 20 MHz, 16-	Х	100.00	110.58	26.05	3.23	80.0	± 9.6 %
7710	QAM, UL Subframe=2,3,4,7,8,9)	Υ	28.26	04.00	40.40	ļ <u> </u>		
		Z	100.00	91.26 110.26	19.16		80.0	
10478- AAB	LTE-TDD (SC-FDMA, 1 RB, 20 MHz, 64-QAM, UL Subframe=2,3,4,7,8,9)	X	100.00	107.71	26.05 24.68	3.23	80.0 80.0	± 9.6 %
		Υ	3.38	69.99	12.33		80.0	
		Z	39.53	97.39	22.40		80.0	
10479- AAA	LTE-TDD (SC-FDMA, 50% RB, 1.4 MHz, QPSK, UL Subframe=2,3,4,7,8,9)	X	16.61	96.96	27.34	3.23	80.0	± 9.6 %
		Υ	32.48	106.45	28.76		80.0	
10480- AAA	LTE-TDD (SC-FDMA, 50% RB, 1.4 MHz, 16-QAM, UL Subframe=2,3,4,7,8,9)	Z X	11.40 20.13	90.02 94.40	25.04 24.94	3.23	80.0 80.0	± 9.6 %
· · · · · · · · · · · · · · · · · · ·		Υ	34.21	99.63	24.79		80.0	
		Z	12.99	87.40	22.71		80.0	-
10481- AAA	LTE-TDD (SC-FDMA, 50% RB, 1.4 MHz, 64-QAM, UL Subframe=2,3,4,7,8,9)	Х	17.26	91.33	23.70	3.23	80.0	± 9.6 %
		Υ	20.52	91.89	22.28		80.0	
40.400		Z	11.58	85.08	21.67		80.0	
10482- AAA	LTE-TDD (SC-FDMA, 50% RB, 3 MHz, QPSK, UL Subframe=2,3,4,7,8,9)	Х	7.19	82.36	21.43	2.23	80.0	± 9.6 %
		Y	6.22	80.40	19.88		80.0	
10483-	LTE-TDD (SC-FDMA, 50% RB, 3 MHz,	Z	5.41	77.39	19.43	2.00	80.0	
AAA	16-QAM, UL Subframe=2,3,4,7,8,9)	X	10.36	84.69	22.14	2.23	80.0	± 9.6 %
		Y Z	9.30	82.35	20.02		80.0	
10484- AAA	LTE-TDD (SC-FDMA, 50% RB, 3 MHz, 64-QAM, UL Subframe=2,3,4,7,8,9)	X	8.11 9.50	80.45 83.16	20.55 21.63	2.23	80.0 80.0	± 9.6 %
	a de la contraction also illinistro	Y	8.10	80.30	19.34		80.0	
		Z	7.64	79.37	20.17		80.0	
10485- AAB	LTE-TDD (SC-FDMA, 50% RB, 5 MHz, QPSK, UL Subframe=2,3,4,7,8,9)	Х	7.05	82.24	22.03	2.23	80.0	± 9.6 %
		Υ	6.34	81.22	21.08		80.0	
10100		Z	5.64	78.03	20.28		80.0	
10486- AAB	LTE-TDD (SC-FDMA, 50% RB, 5 MHz, 16-QAM, UL Subframe=2,3,4,7,8,9)	Х	5.27	74.77	19.00	2.23	80.0	± 9.6 %
		Y	4.82	74.06	18.02		80.0	
10107	LTE TOD (OO EDMA SOO) DD SAUL	Z	4.76	72.67	17.96		80.0	
10487- AAB	LTE-TDD (SC-FDMA, 50% RB, 5 MHz, 64-QAM, UL Subframe=2,3,4,7,8,9)	X	5.20	74.21	18.78	2.23	80.0	± 9.6 %
		Z	4.72 4.74	73.41 72.26	17.75		80.0	1
10488- AAB	LTE-TDD (SC-FDMA, 50% RB, 10 MHz, QPSK, UL Subframe=2,3,4,7,8,9)	X	6.49	79.45	17.79 21.44	2.23	80.0	± 9.6 %
		Υ	5.74	78.36	20.74		80.0	
		Z	5.67	76.65	20.18		80.0	
10489- AAB	LTE-TDD (SC-FDMA, 50% RB, 10 MHz, 16-QAM, UL Subframe=2,3,4,7,8,9)	Х	5.12	73.18	19.22	2.23	0.08	± 9.6 %
		Y	4.72	72.73	18.67		80.0	
10.400	LITE TOD (OC EDMA 500/ DD 40 101	Z	4.87	71.89	18.50	0.00	80.0	1000
10490- AAB	LTE-TDD (SC-FDMA, 50% RB, 10 MHz, 64-QAM, UL Subframe=2,3,4,7,8,9)	X	5.15	72.75	19.07	2.23	80.0	± 9.6 %
		Y Z	4.76 4.93	72.36 71.59	18.54 18.41		80.0	ļ
10491- AAB	LTE-TDD (SC-FDMA, 50% RB, 15 MHz, QPSK, UL Subframe=2,3,4,7,8,9)	X	5.99	76.19	20.30	2.23	80.0	± 9.6 %
	as any or oddition ajojiji jojoj	Υ	5.39	75.34	19.75		80.0	
		Z	5.53	74.37	19.41	1	80.0	<b></b>
10492- AAB	LTE-TDD (SC-FDMA, 50% RB, 15 MHz, 16-QAM, UL Subframe=2,3,4,7,8,9)	Х	5.26	71.76	18.85	2.23	80.0	± 9.6 %
		Υ	4.86	71.30	18.38		80.0	
		Z	5.11	70.90	18.33		80.0	

10493- AAB	LTE-TDD (SC-FDMA, 50% RB, 15 MHz, 64-QAM, UL Subframe=2,3,4,7,8,9)	Х	5.30	71.51	18.76	2.23	80.0	± 9.6 %
		Υ	4.91	71.07	18.30	<u> </u>	80.0	
		Z	5.17	70.71	18.27		80.0	
10494- AAB	LTE-TDD (SC-FDMA, 50% RB, 20 MHz, QPSK, UL Subframe=2,3,4,7,8,9)	Х	6.84	78.43	20.95	2.23	80.0	± 9.6 %
		Υ	6.08	77.35	20.35		80.0	1
		Z	6.10	76.07	19.88		80.0	
10495- AAB	LTE-TDD (SC-FDMA, 50% RB, 20 MHz, 16-QAM, UL Subframe=2,3,4,7,8,9)	Х	5.38	72.41	19.10	2.23	80.0	± 9.6 %
		Y	4.95	71.82	18.61		80.0	<u> </u>
		Z	5.20	71.44	18.53		80.0	<del>                                     </del>
10496- AAB	LTE-TDD (SC-FDMA, 50% RB, 20 MHz, 64-QAM, UL Subframe=2,3,4,7,8,9)	Х	5.39	71.89	18.93	2.23	80.0	± 9.6 %
		Y	4.98	71.37	18.47		80.0	
		Z	5.24	71.04	18.41		80.0	
10497- AAA	LTE-TDD (SC-FDMA, 100% RB, 1.4 MHz, QPSK, UL Subframe=2,3,4,7,8,9)	X	5.97	79.48	19.78	2.23	80.0	± 9.6 %
		Υ	4.38	75.06	17.02		80.0	
		Z	4.42	74.52	17.73		80.0	
10498- AAA	LTE-TDD (SC-FDMA, 100% RB, 1.4 MHz, 16-QAM, UL Subframe=2,3,4,7,8,9)	X	4.17	71.56	15.92	2.23	80.0	± 9.6 %
		Y	2.60	65.94	12.29		80.0	
		Z	3.55	68.95	14.65	-	80.0	
10499- AAA	LTE-TDD (SC-FDMA, 100% RB, 1.4 MHz, 64-QAM, UL Subframe=2,3,4,7,8,9)	Х	4.06	70.87	15.52	2.23	80.0	± 9.6 %
		Y	2.47	65.10	11.77		80.0	-
		Z	3.49	68.43	14.31		80.0	
10500- AAA	LTE-TDD (SC-FDMA, 100% RB, 3 MHz, QPSK, UL Subframe=2,3,4,7,8,9)	Х	6.49	80.29	21.53	2.23	80.0	± 9.6 %
		Y	5.83	79.38	20.74		80.0	
		Z	5.49	76.96	20.08		80.0	
10501- AAA	LTE-TDD (SC-FDMA, 100% RB, 3 MHz, 16-QAM, UL Subframe=2,3,4,7,8,9)	Х	5.17	73.94	19.00	2.23	80.0	± 9.6 %
		Y	4.77	73.47	18.24		80.0	
		Z	4.79	72.25	18.12		80.0	
10502- AAA	LTE-TDD (SC-FDMA, 100% RB, 3 MHz, 64-QAM, UL Subframe=2,3,4,7,8,9)	Х	5.19	73.61	18.84	2.23	80.0	± 9.6 %
		Υ	4.79	73.16	18.07		80.0	
		Z	4.83	72.02	17.99		80.0	
10503- AAB	LTE-TDD (SC-FDMA, 100% RB, 5 MHz, QPSK, UL Subframe=2,3,4,7,8,9)	Х	6.41	79.23	21.35	2.23	80.0	± 9.6 %
		Υ	5.64	78.08	20.63		80.0	
		Ζ	5.60	76.47	20.11		80.0	
10504- AAB	LTE-TDD (SC-FDMA, 100% RB, 5 MHz, 16-QAM, UL Subframe=2,3,4,7,8,9)	Х	5.09	73.10	19.17	2.23	80.0	± 9.6 %
		Υ	4.69	72.61	18.60		80.0	1
		Z	4.85	71.82	18.46		80.0	
10505- AAB	LTE-TDD (SC-FDMA, 100% RB, 5 MHz, 64-QAM, UL Subframe=2,3,4,7,8,9)	Х	5.13	72.66	19.02	2.23	80.0	± 9.6 %
		Y	4.73	72.25	18.47		80.0	
		Z	4.91	71.52	18.36		80.0	
10506- AAB	LTE-TDD (SC-FDMA, 100% RB, 10 MHz, QPSK, UL Subframe=2,3,4,7,8,9)	Х	6.78	78.28	20.88	2.23	80.0	±9.6%
		Y	6.01	77.16	20.27		80.0	
7050-	1.77 700 400	Z	6.06	75.95	19.82		80.0	
10507- AAB	LTE-TDD (SC-FDMA, 100% RB, 10 MHz, 16-QAM, UL Subframe=2,3,4,7,8,9)	X	5.36	72.35	19.07	2.23	80.0	± 9.6 %
	Oubhame=2,0,4,7,0,9)	1 .		I .				
	Gubhaine-2,5,4,7,6,9)	Y	4.93	71.74	18.57		80.0	

10508- AAB	LTE-TDD (SC-FDMA, 100% RB, 10 MHz, 64-QAM, UL Subframe=2,3,4,7,8,9)	X	5.37	71.83	18.89	2.23	80.0	± 9.6 %
		Υ	4.96	71.29	18.42	-	80.0	<del> </del>
		Z	5.23	70.98	18.38		80.0	
10509- AAB	LTE-TDD (SC-FDMA, 100% RB, 15 MHz, QPSK, UL Subframe=2,3,4,7,8,9)	X	6.48	75.49	19.83	2.23	80.0	±9.6%
· · · · · · · · · · · · · · · · · · ·		Y	5.91	74.73	19.37		80.0	
		Z	6.04	73.93	19.06		80.0	
10510- AAB	LTE-TDD (SC-FDMA, 100% RB, 15 MHz, 16-QAM, UL Subframe=2,3,4,7,8,9)	X	5.74	71.59	18.80	2.23	80.0	±9.6 %
		Y	5.32	71.00	18.37		80.0	
/ n m / / .		Z	5.62	70.87	18.36		80.0	
10511- AAB	LTE-TDD (SC-FDMA, 100% RB, 15 MHz, 64-QAM, UL Subframe=2,3,4,7,8,9)	X	5.74	71.18	18.68	2.23	80.0	± 9.6 %
		Y	5.33	70.64	18.26		80.0	
40-7-		Z	5.63	70.53	18.27		80.0	
10512- AAB	LTE-TDD (SC-FDMA, 100% RB, 20 MHz, QPSK, UL Subframe=2,3,4,7,8,9)	X	7.25	77.99	20.61	2.23	80.0	± 9.6 %
<del>-</del>	1	Y	6.50	76.91	20.04		80.0	
40540		Z	6.53	75.84	19.64		80.0	
10513- AAB	LTE-TDD (SC-FDMA, 100% RB, 20 MHz, 16-QAM, UL Subframe=2,3,4,7,8,9)	X	5.72	72.19	19.03	2.23	80.0	± 9.6 %
		Y	5.25	71.45	18.54		80.0	
40544	1.75.755.700.555.75	Z	5.56	71.34	18.53		80.0	
10514- AAB	LTE-TDD (SC-FDMA, 100% RB, 20 MHz, 64-QAM, UL Subframe=2,3,4,7,8,9)	Х	5.63	71.53	18.83	2.23	80.0	± 9.6 %
		Υ	5.21	70.89	18.37		80.0	
		Z	5.51	70.80	18.38		80.0	
10515- AAA	IEEE 802.11b WiFi 2.4 GHz (DSSS, 2 Mbps, 99pc duty cycle)	Х	1.02	64.11	15.57	0.00	150.0	± 9.6 %
		Y	1.00	64.07	15.36		150.0	
10516-	IEEE 000 441 MEELO 4 OLL /FOOOD E.E.	Z	0.99	63.25	14.70		150.0	
AAA	IEEE 802.11b WiFi 2.4 GHz (DSSS, 5.5 Mbps, 99pc duty cycle)	X	0.98	79.68	22.01	0.00	150.0	± 9.6 %
		Y	0.77	75.78	20.20		150.0	
10517-	IEEE 802.11b WiFi 2.4 GHz (DSSS, 11	Z X	0.64 0.91	70.56	17.22	0.00	150.0	1000
AAA	Mbps, 99pc duty cycle)	Y	0.87	67.05 66.61	16.78 16.37	0.00	150.0 150.0	± 9.6 %
****		ż	0.85	65.23	15.33		150.0	
10518- AAA	IEEE 802.11a/h WiFi 5 GHz (OFDM, 9 Mbps, 99pc duty cycle)	X	4.72	67.03	16.46	0.00	150.0	± 9.6 %
		Υ	4.58	67.14	16.37		150.0	
		Ζ	4.68	66.84	16.27		150.0	
10519- AAA	IEEE 802.11a/h WiFi 5 GHz (OFDM, 12 Mbps, 99pc duty cycle)	Х	4.94	67.33	16.60	0.00	150.0	± 9.6 %
		Y	4.77	67.38	16.49		150.0	
10500	IEEE 000 44 / WIEEE CO. (CEDIC)	Z	4.90	67.14	16.41		150.0	
10520- AAA	IEEE 802.11a/h WiFi 5 GHz (OFDM, 18 Mbps, 99pc duty cycle)	X	4.79	67.32	16.53	0.00	150.0	± 9.6 %
		Y	4.62	67.35	16.42		150.0	
10521- AAA	IEEE 802.11a/h WiFi 5 GHz (OFDM, 24 Mbps, 99pc duty cycle)	X	4.75 4.72	67.11 67.33	16.33 16.52	0.00	150.0 150.0	± 9.6 %
		Υ	4.55	67.35	16.41		150.0	<u> </u>
		Z	4.68	67.11	16.32		150.0	
10522- AAA	IEEE 802.11a/n WiFi 5 GHz (OFDM, 36 Mbps, 99pc duty cycle)	X	4.76	67.29	16.55	0.00	150.0	± 9.6 %
		Υ	4.61	67.43	16.49		150.0	
		] Z	4.73	67.10	16.35		150.0	

10523- AAA	IEEE 802.11a/h WiFi 5 GHz (OFDM, 48	X	4.64	67.20	16.41	0.00	150.0	± 9.6 %
\(\alpha\)	Mbps, 99pc duty cycle)	Y	4.40	67.01	40.01		1000	
			4.49	67.31	16.34		150.0	ļ <u>.</u>
10524-	IEEE 802.11a/h WiFi 5 GHz (OFDM, 54	Z X	4.60 4.72	66.98	16.20	0.00	150.0	
AAA	Mbps, 99pc duty cycle)			67.26	16.54	0.00	150.0	± 9.6 %
		Y	4.55	67.35	16.45		150.0	
40505	IFFE 000 (4 MIE) (001 MA AND 00	Z	4.68	67.06	16.34		150.0	
10525- AAA	IEEE 802.11ac WiFi (20MHz, MCS0, 99pc duty cycle)	X	4.67	66.28	16.12	0.00	150.0	± 9.6 %
		Y	4.54	66.41	16.05		150.0	
40500	IFFE 000 44 - MEET (00) HILL MOOK	Z	4.64	66.07	15.92		150.0	
10526- AAA	IEEE 802.11ac WiFi (20MHz, MCS1, 99pc duty cycle)	Х	4.88	66.69	16.27	0.00	150.0	± 9.6 %
		Y	4.71	66.78	16.19		150.0	
40507	1555 000 44 NEST (001 11 1 1 1 0 0 0	Z	4.84	66.48	16.07		150.0	
10527- AAA	IEEE 802.11ac WiFi (20MHz, MCS2, 99pc duty cycle)	X	4.79	66.67	16.23	0.00	150.0	±9.6 %
		Υ	4.64	66.75	16.14		150.0	
40555		Z	4.75	66.45	16.02		150.0	
10528- AAA	IEEE 802.11ac WiFi (20MHz, MCS3, 99pc duty cycle)	Х	4.81	66.69	16.26	0.00	150.0	± 9.6 %
		Υ	4.65	66.76	16.17		150.0	
		Z	4.77	66.47	16.05		150.0	
10529- AAA	IEEE 802.11ac WiFi (20MHz, MCS4, 99pc duty cycle)	Х	4.81	66.69	16.26	0.00	150.0	± 9.6 %
		L Y	4.65	66.76	16.17		150.0	
		Z	4.77	66.47	16.05		150.0	
10531- AAA	IEEE 802.11ac WiFi (20MHz, MCS6, 99pc duty cycle)	X	4.83	66.85	16.29	0.00	150.0	± 9.6 %
		Y	4.65	66.88	16.19		150.0	
		Z	4.78	66.62	16.08		150.0	
10532- AAA	IEEE 802.11ac WiFi (20MHz, MCS7, 99pc duty cycle)	Х	4.68	66.72	16.24	0.00	150.0	± 9.6 %
		Y	4.51	66.74	16.13		150.0	
		Z	4.63	66.47	16.02		150.0	
10533- AAA	IEEE 802.11ac WiFi (20MHz, MCS8, 99pc duty cycle)	Х	4.83	66.71	16.24	0.00	150.0	± 9.6 %
		Y	4.66	66.81	16.16		150.0	···
		Z	4.78	66.49	16.03		150.0	
10534- AAA	IEEE 802.11ac WiFi (40MHz, MCS0, 99pc duty cycle)	X	5.33	66.83	16.29	0.00	150.0	± 9.6 %
		Y	5.18	66.84	16.20		150.0	·
		Z	5.29	66.64	16.12		150.0	
10535- AAA	IEEE 802.11ac WiFi (40MHz, MCS1, 99pc duty cycle)	Х	5.40	66.97	16.35	0.00	150.0	± 9.6 %
		Y	5.25	67.01	16.28		150.0	
		Z	5.36	66.78	16.17		150.0	
10536- AAA	IEEE 802.11ac WiFi (40MHz, MCS2, 99pc duty cycle)	X	5.27	66.97	16.34	0.00	150.0	± 9.6 %
		Y	5.12	66.97	16.25		150.0	
		Z	5.23	66.76	16.15		150.0	
10537- AAA	IEEE 802.11ac WiFi (40MHz, MCS3, 99pc duty cycle)	X	5.33	66.94	16.32	0.00	150.0	± 9.6 %
		Y	5.18	66.94	16.23		150.0	
		Z	5.29	66.75	16.14		150.0	
10538- AAA	IEEE 802.11ac WiFi (40MHz, MCS4, 99pc duty cycle)	X	5.45	67.02	16.40	0.00	150.0	± 9.6 %
		Y	5.27	66.95	16.28		150.0	
		Z	5.41	66.83	16.23		150.0	<u> </u>
10540-	1EEE 000 44 WEE (4014) - 14000		5.35	66.96	16.39	0.00	150.0	± 9.6 %
	IEEE 802.11ac WiFi (40MHz, MCS6, 99pc duty cycle)	×	0.00	00.00	10.00	0.00	100.0	20.070
10540- AAA	99pc duty cycle)	Х У	5.20	66.97	16.30		150.0	10.0 %

10541- AAA	IEEE 802.11ac WiFi (40MHz, MCS7, 99pc duty cycle)	X	5.33	66.87	16.34	0.00	150.0	± 9.6 %
		Y	5.17	66.84	16.23		150.0	<del> </del>
		Z	5.29	66.67	16.16		150.0	
10542- AAA	IEEE 802.11ac WiFi (40MHz, MCS8, 99pc duty cycle)	X	5.48	66.90	16.37	0.00	150.0	± 9.6 %
		Y	5.32	66.90	16.27		150.0	
		Z	5.44	66.72	16.20		150.0	
10543- AAA	IEEE 802.11ac WiFi (40MHz, MCS9, 99pc duty cycle)	Х	5.56	66.90	16.38	0.00	150.0	± 9.6 %
		Y	5.40	66.93	16.30		150.0	
10511		Z	5.52	66.73	16.22		150.0	
10544- AAA	IEEE 802.11ac WiFi (80MHz, MCS0, 99pc duty cycle)	X	5.60	66.92	16.27	0.00	150.0	± 9.6 %
		Y	5.49	66.94	16.19		150.0	
10545-	IEEE 902 1100 WIEI (90MH- MCO1	Z	5.57	66.75	16.10	0.00	150.0	
AAA	IEEE 802.11ac WiFi (80MHz, MCS1, 99pc duty cycle)	X	5.82	67.35	16.42	0.00	150.0	± 9.6 %
			5.68	67.35	16.34		150.0	
10546-	IEEE 802.11ac WiFi (80MHz, MCS2,	Z X	5.79	67.18	16.26	0.00	150.0	1000
AAA	99pc duty cycle)		5.71	67.23	16.38	0.00	150.0	± 9.6 %
		Y	5.56	67.16	16.26		150.0	
10547-	IEEE 802.11ac WiFi (80MHz, MCS3,	Z	5.67	67.04	16.21	0.00	150.0	
AAA	99pc duty cycle)	X	5.79	67.29	16.40	0.00	150.0	± 9.6 %
		Y	5.63	67.19	16.27		150.0	
10548-	IEEE 902 4400 WIE: (90MHz, MOCA	Z	5.75	67.11	16.24	0.00	150.0	
AAA	IEEE 802.11ac WiFi (80MHz, MCS4, 99pc duty cycle)	Х	6.16	68.54	17.00	0.00	150.0	± 9.6 %
		Y	5.89	68.14	16.71		150.0	
400		Z	6.10	68.32	16.82		150.0	
10550- AAA	IEEE 802.11ac WiFi (80MHz, MCS6, 99pc duty cycle)	Х	5.72	67.17	16.36	0.00	150.0	± 9.6 %
		Υ	5.58	67.16	16.27		150.0	
		Z	5.68	66.99	16.19		150.0	
10551- AAA	IEEE 802.11ac WiFi (80MHz, MCS7, 99pc duty cycle)	X	5.74	67.28	16.37	0.00	150.0	± 9.6 %
		Y	5.59	67.21	16.26		150.0	
		Z	5.70	67.08	16.20		150.0	
10552- AAA	IEEE 802.11ac WiFi (80MHz, MCS8, 99pc duty cycle)	X	5.64	67.02	16.26	0.00	150.0	± 9.6 %
·-····································		Υ	5.50	67.01	16.17		150.0	
10550	1555 000 44 NUSS (001 N) 14000	Z	5.60	66.83	16.09		150.0	
10553- AAA	IEEE 802.11ac WiFi (80MHz, MCS9, 99pc duty cycle)	X	5.73	67.06	16.31	0.00	150.0	± 9.6 %
		Y	5.58	67.04	16.21	<b></b>	150.0	ļ
10554-	IEEE 4000 4400 MEE! (400 MILE MOOO	Z	5.69	66.89	16.15	0.00	150.0	1000
AAA	IEEE 1602.11ac WiFi (160MHz, MCS0, 99pc duty cycle)	X	6.01	67.31	16.36	0.00	150.0	± 9.6 %
		Y	5.89	67.29	16.27		150.0	
40555		Z	5.97	67.14	16.21	0.00	150.0	
10555- AAA	IEEE 1602.11ac WiFi (160MHz, MCS1, 99pc duty cycle)	X	6.16	67.66	16.51	0.00	150.0	± 9.6 %
		Y	6.02	67.59	16.39		150.0	ļ
10556- AAA	IEEE 1602.11ac WiFi (160MHz, MCS2,	Z	6.12 6.17	67.49 67.67	16.35 16.51	0.00	150.0 150.0	± 9.6 %
72721	99pc duty cycle)	Υ	6.04	67.64	10.14		150.0	<del> </del>
		Z	6.04 6.14	67.64 67.50	16.41	ļ	150.0	-
10557-	IEEE 1602.11ac WiFi (160MHz, MCS3,	X	6.16	67.64	16.35	0.00	150.0	1060/
AAA	99pc duty cycle)				16.52	0.00	150.0	± 9.6 %
		Y	6.01	67.55	16.38	ļ	150.0	ļ
	1	Z	6.12	67.46	16.36	<u></u>	150.0	

10558- AAA	IEEE 1602.11ac WiFi (160MHz, MCS4, 99pc duty cycle)	X	6.23	67.85	16.64	0.00	150.0	± 9.6 %
		Y	6.06	67.71	16.48	1	150.0	
		Z	6.19	67.66	16.47		150.0	-
10560- AAA	IEEE 1602.11ac WiFi (160MHz, MCS6, 99pc duty cycle)	Х	6.21	67.65	16.58	0.00	150.0	± 9.6 %
· · · · · · · · · · · · · · · · · · ·		Υ	6.05	67.56	16.44		150.0	
		Z	6.17	67.48	16.42		150.0	
10561- AAA	IEEE 1602.11ac WiFi (160MHz, MCS7, 99pc duty cycle)	Х	6.12	67.61	16.60	0.00	150.0	± 9.6 %
		Υ	5.97	67.52	16.46		150.0	
		Z	6.09	67.44	16.44		150.0	
10562- AAA	IEEE 1602.11ac WiFi (160MHz, MCS8, 99pc duty cycle)	X	6.30	68.15	16.87	0.00	150.0	± 9.6 %
		Υ	6.10	67.92	16.66		150.0	
1000		Z	6.26	67.96	16.71		150.0	
10563- AAA	IEEE 1602.11ac WiFi (160MHz, MCS9, 99pc duty cycle)	X	6.62	68.62	17.05	0.00	150.0	±9.6 %
		Y	6.35	68.25	16.78		150.0	1
145		Z	6.58	68.47	16.91		150.0	
10564- AAA	IEEE 802.11g WiFi 2.4 GHz (DSSS- OFDM, 9 Mbps, 99pc duty cycle)	Х	5.06	67.17	16.65	0.46	150.0	± 9.6 %
		Υ	4.90	67.19	16.50		150.0	
		Z	5.03	67.02	16.49		150.0	
10565- AAA	IEEE 802.11g WiFi 2.4 GHz (DSSS- OFDM, 12 Mbps, 99pc duty cycle)	Х	5.32	67.64	16.96	0.46	150.0	±9.6 %
		Y	5.14	67.66	16.84		150.0	
		Z	5.29	67.48	16.80		150.0	
10566- AAA	IEEE 802.11g WiFi 2.4 GHz (DSSS- OFDM, 18 Mbps, 99pc duty cycle)	Х	5.16	67.53	16.80	0.46	150.0	± 9.6 %
***		Υ	4.97	67.52	16.66		150.0	
		Z	5.12	67.36	16.63		150.0	
10567- AAA	IEEE 802.11g WiFi 2.4 GHz (DSSS- OFDM, 24 Mbps, 99pc duty cycle)	Х	5.18	67.87	17.11	0.46	150.0	± 9.6 %
		Y	5.01	67.94	17.03		150.0	
		Z	5.14	67.68	16.93		150.0	
10568- AAA	IEEE 802.11g WiFi 2.4 GHz (DSSS- OFDM, 36 Mbps, 99pc duty cycle)	Х	5.07	67.28	16.58	0.46	150.0	± 9.6 %
		Υ	4.89	67.27	16.41		150.0	
		Z	5.04	67.14	16.42		150.0	
10569- AAA	IEEE 802.11g WiFi 2.4 GHz (DSSS- OFDM, 48 Mbps, 99pc duty cycle)	Х	5.11	67.89	17.13	0.46	150.0	± 9.6 %
		Y	4.97	68.06	17.11		150.0	
		Z	5.08	67.69	16.94		150.0	
10570- AAA	IEEE 802.11g WiFi 2.4 GHz (DSSS- OFDM, 54 Mbps, 99pc duty cycle)	Х	5.16	67.75	17.08	0.46	150.0	± 9.6 %
		Y	5.00	67.87	17.02		150.0	
		Z	5.13	67.56	16.90		150.0	
10571- AAA	IEEE 802.11b WiFi 2.4 GHz (DSSS, 1 Mbps, 90pc duty cycle)	Х	1.41	67.04	17.13	0.46	130.0	± 9.6 %
		Y	1.34	66.60	16.67		130.0	
105		Z	1.38	66.01	16.24		130.0	
10572- AAA	IEEE 802.11b WiFi 2.4 GHz (DSSS, 2 Mbps, 90pc duty cycle)	Х	1.44	67.79	17.55	0.46	130.0	± 9.6 %
		Υ	1.37	67.37	17.11		130.0	
40575		Z	1.40	66.61	16.58		130.0	
10573- AAA	IEEE 802.11b WiFi 2.4 GHz (DSSS, 5.5 Mbps, 90pc duty cycle)	Х	48.76	135.45	36.87	0.46	130.0	± 9.6 %
		Y	13.63	114.31	31.46		130.0	
4055		Z	3.91	91.83	24.74		130.0	
10574- AAA	IEEE 802.11b WiFi 2.4 GHz (DSSS, 11 Mbps, 90pc duty cycle)	Х	1.88	76.30	21.44	0.46	130.0	± 9.6 %
		Υ	1.78	75.95	21.10		130.0	
		Z					1 100.0	

10575- AAA	IEEE 802.11g WiFi 2.4 GHz (DSSS- OFDM, 6 Mbps, 90pc duty cycle)	X	4.87	67.03	16.75	0.46	130.0	± 9.6 %
~~~	OFDIM, 6 Mops, 90pc duty cycle)	<del>                                     </del>	4.74	07.00	40.50		<del>                                     </del>	
		Y	4.71	67.06	16.59		130.0	
10576-	IEEE 802.11g WiFi 2.4 GHz (DSSS-	Z	4.85	66.89	16.59		130.0	
AAA	OFDM, 9 Mbps, 90pc duty cycle)		4.90	67.18	16.80	0.46	130.0	± 9.6 %
-		Υ	4.74	67.24	16.66		130.0	
40577	1555 000 A4 14851 0 4 514 15 15 15 15 15 15 15 15 15 15 15 15 15	Z	4.88	67.03	16.63		130.0	
10577- AAA	IEEE 802.11g WiFi 2.4 GHz (DSSS- OFDM, 12 Mbps, 90pc duty cycle)	Х	5.14	67.51	16.98	0.46	130.0	±9.6 %
		Υ	4.95	67.52	16.83		130.0	
10578-	IFFE 900 44 - MIFE 0 4 OLL /P000	Z	5.11	67.36	16.82		130.0	
AAA	IEEE 802.11g WiFi 2.4 GHz (DSSS- OFDM, 18 Mbps, 90pc duty cycle)	X	5.03	67.68	17.07	0.46	130.0	± 9.6 %
		Y	4.85	67.72	16.95		130.0	
10579-	JEEE 000 44 - 14/E: 0 4 OUL (D000	Z	5.00	67.50	16.89		130.0	
AAA	IEEE 802.11g WiFi 2.4 GHz (DSSS- OFDM, 24 Mbps, 90pc duty cycle)	X	4.82	67.12	16.49	0.46	130.0	± 9.6 %
		Υ	4.61	66.97	16.24		130.0	
40000	LEGE 000 44 MUNICIPAL CONTRACTOR	Z	4.79	66.96	16.33		130.0	
10580- AAA	IEEE 802.11g WiFi 2.4 GHz (DSSS- OFDM, 36 Mbps, 90pc duty cycle)	Х	4.86	67.08	16.49	0.46	130.0	± 9.6 %
		Υ	4.65	66.99	16.25		130.0	
40504	IEEE AAA AA IMBI AA AA AA	Z	4.84	66.94	16.33		130.0	
10581- AAA	IEEE 802.11g WiFi 2.4 GHz (DSSS- OFDM, 48 Mbps, 90pc duty cycle)	Х	4.94	67.77	17.04	0.46	130.0	± 9.6 %
		Υ	4.75	67.79	16.91		130.0	
10000	1555 000 11 1115 0 1 011 15 0 0	Z	4.91	67.57	16.84		130.0	
10582- AAA	IEEE 802.11g WiFi 2.4 GHz (DSSS- OFDM, 54 Mbps, 90pc duty cycle)	Х	4.77	66.89	16.31	0.46	130.0	± 9.6 %
		Y	4.55	66.70	16.01		130.0	
10.00		Z	4.75	66.75	16.15		130.0	
10583- AAA	IEEE 802.11a/h WiFi 5 GHz (OFDM, 6 Mbps, 90pc duty cycle)	Х	4.87	67.03	16.75	0.46	130.0	± 9.6 %
		Υ	4.71	67.06	16.59		130.0	
		Z	4.85	66.89	16.59		130.0	
10584- AAA	IEEE 802.11a/h WiFi 5 GHz (OFDM, 9 Mbps, 90pc duty cycle)	Х	4.90	67.18	16.80	0.46	130.0	± 9.6 %
		Υ	4.74	67.24	16.66		130.0	
		Z	4.88	67.03	16.63		130.0	
10585- AAA	IEEE 802.11a/h WiFi 5 GHz (OFDM, 12 Mbps, 90pc duty cycle)	Х	5.14	67.51	16.98	0.46	130.0	± 9.6 %
		Υ	4.95	67.52	16.83		130.0	
		Z	5.11	67.36	16.82		130.0	
10586- AAA	IEEE 802.11a/h WiFi 5 GHz (OFDM, 18 Mbps, 90pc duty cycle)	Х	5.03	67.68	17.07	0.46	130.0	± 9.6 %
		Υ	4.85	67.72	16.95		130.0	
10000	1,500	Z	5.00	67.50	16.89		130.0	
10587- AAA	IEEE 802.11a/h WiFi 5 GHz (OFDM, 24 Mbps, 90pc duty cycle)	Х	4.82	67.12	16.49	0.46	130.0	± 9.6 %
		Υ	4.61	66.97	16.24		130.0	
		Z	4.79	66.96	16.33		130.0	
10588- AAA	IEEE 802.11a/h WiFi 5 GHz (OFDM, 36 Mbps, 90pc duty cycle)	X	4.86	67.08	16.49	0.46	130.0	± 9.6 %
		Υ	4.65	66.99	16.25		130.0	
		Z	4.84	66.94	16.33		130.0	
10589- AAA	IEEE 802.11a/h WiFi 5 GHz (OFDM, 48 Mbps, 90pc duty cycle)	Х	4.94	67.77	17.04	0.46	130.0	± 9.6 %
		Υ	4.75	67.79	16.91		130.0	
		Z	4.91	67.57	16.84		130.0	
10590- AAA	IEEE 802.11a/h WiFi 5 GHz (OFDM, 54 Mbps, 90pc duty cycle)	Х	4.77	66.89	16.31	0.46	130.0	± 9.6 %
		Υ	4.55	66.70	16.01		130.0	
		Z	4.75	66.75	16.15		130.0	

10591- AAA	IEEE 802.11n (HT Mixed, 20MHz, MCS0, 90pc duty cycle)	Х	5.02	67.07	16.83	0.46	130.0	± 9.6 %
		Y	4.86	67.11	16.68	 	130.0	
		Ž	5.00	66.93	16.67	1	130.0	
10592- AAA	IEEE 802.11n (HT Mixed, 20MHz, MCS1, 90pc duty cycle)	X	5.20	67.42	16.95	0.46	130.0	± 9.6 %
		Υ	5.02	67.45	16.81		130.0	
		Z	5.17	67.28	16.79		130.0	
10593- AAA	IEEE 802.11n (HT Mixed, 20MHz, MCS2, 90pc duty cycle)	Х	5.13	67.39	16.87	0.46	130.0	± 9.6 %
		Y	4.94	67.36	16.70		130.0	
		Z	5.11	67.24	16.71		130.0	
10594- AAA	IEEE 802.11n (HT Mixed, 20MHz, MCS3, 90pc duty cycle)	X	5.18	67.52	17.00	0.46	130.0	± 9.6 %
		Y	5.00	67.54	16.86		130.0	
		Z	5.15	67.37	16.84		130.0	
10595- AAA	IEEE 802.11n (HT Mixed, 20MHz, MCS4, 90pc duty cycle)	X	5.16	67.51	16.92	0.46	130.0	± 9.6 %
		Υ Υ	4.97	67.49	16.75		130.0	
		Z	5.13	67.35	16.75		130.0	
10596- AAA	IEEE 802.11n (HT Mixed, 20MHz, MCS5, 90pc duty cycle)	Х	5.10	67.51	16.92	0.46	130.0	± 9.6 %
		Y	4.90	67.49	16.76		130.0	
		Z	5.07	67.36	16.76		130.0	
10597- AAA	IEEE 802.11n (HT Mixed, 20MHz, MCS6, 90pc duty cycle)	X	5.05	67.46	16.83	0.46	130.0	± 9.6 %
		Y	4.85	67.39	16.64		130.0	
		Z	5.02	67.30	16.67		130.0	
10598- AAA	IEEE 802.11n (HT Mixed, 20MHz, MCS7, 90pc duty cycle)	X	5.03	67.69	17.08	0.46	130.0	± 9.6 %
		Υ	4.84	67.66	16.92		130.0	
		Z	5.00	67.51	16.90		130.0	
10599- AAA	IEEE 802.11n (HT Mixed, 40MHz, MCS0, 90pc duty cycle)	X	5.70	67.69	17.03	0.46	130.0	± 9.6 %
		Y	5.52	67.61	16.86		130.0	
***		Z	5.67	67.57	16.89		130.0	
10600- AAA	IEEE 802.11n (HT Mixed, 40MHz, MCS1, 90pc duty cycle)	Х	5.93	68.39	17.35	0.46	130.0	± 9.6 %
		Υ	5.66	68.03	17.04		130.0	
		Z	5.89	68.22	17.20		130.0	
10601- AAA	IEEE 802.11n (HT Mixed, 40MHz, MCS2, 90pc duty cycle)	Х	5.76	67.96	17.15	0.46	130.0	± 9.6 %
		Υ	5.55	67.79	16.94		130.0	
		Z	5.73	67.82	17.01		130.0	
10602- AAA	IEEE 802.11n (HT Mixed, 40MHz, MCS3, 90pc duty cycle)	X	5.85	67.98	17.08	0.46	130.0	± 9.6 %
		Y	5.64	67.79	16.85		130.0	
1005-		Z	5.82	67.84	16.94		130.0	
10603- AAA	IEEE 802.11n (HT Mixed, 40MHz, MCS4, 90pc duty cycle)	X	5.95	68.31	17.37	0.46	130.0	± 9.6 %
		Y	5.73	68.12	17.15		130.0	
40001	IPPE 000 11 11 IPPE	Z	5.91	68.13	17.20		130.0	
10604- AAA	IEEE 802.11n (HT Mixed, 40MHz, MCS5, 90pc duty cycle)	Х	5.70	67.66	17.03	0.46	130.0	± 9.6 %
		Y	5.53	67.58	16.87		130.0	
40005		Z	5.68	67.53	16.89		130.0	
10605- AAA	IEEE 802.11n (HT Mixed, 40MHz, MCS6, 90pc duty cycle)	X	5.82	67.98	17.20	0.46	130.0	± 9.6 %
		Υ	5.64	67.90	17.03		130.0	
		Z	5.79	67.85	17.07		130.0	
10606- AAA	IEEE 802.11n (HT Mixed, 40MHz, MCS7, 90pc duty cycle)	Х	5.59	67.45	16.81	0.46	130.0	± 9.6 %
		Υ	5.39	67.26	16.56	_	130.0	
		Z	5.56	67.33	16.68		130.0	

10607- AAA	IEEE 802.11ac WiFi (20MHz, MCS0, 90pc duty cycle)	Х	4.85	66.37	16.44	0.46	130.0	± 9.6 %
	oopo daty cycle)	Y	4.70	00.44	40.00		100 -	
			4.70	66.44	16.32		130.0	
10608-	IEEE 902 1100 MIE: (20MH- MOO4	_ Z	4.82	66.20	16.26		130.0	
AAA	IEEE 802.11ac WiFi (20MHz, MCS1, 90pc duty cycle)	Х	5.07	66.80	16.60	0.46	130.0	± 9.6 %
		Y	4.89	66.85	16.48		130.0	
		Z	5.04	66.63	16.42		130.0	
10609- AAA	IEEE 802.11ac WiFi (20MHz, MCS2, 90pc duty cycle)	X	4.96	66.70	16.47	0.46	130.0	± 9.6 %
		Υ	4.78	66.70	16.32		130.0	
		Z	4.93	66.52	16.29		130.0	
10610- AAA	IEEE 802.11ac WiFi (20MHz, MCS3, 90pc duty cycle)	Х	5.01	66.84	16.62	0.46	130.0	± 9.6 %
		Y	4.83	66.87	16.49		130.0	
		Z	4.98	66.66	16.44		130.0	
10611- AAA	IEEE 802.11ac WiFi (20MHz, MCS4, 90pc duty cycle)	X	4.94	66.69	16.49	0.46	130.0	± 9.6 %
		Y	4.75	66.67	16.34		130.0	İ
		Z	4.91	66.51	16.31		130.0	†
10612- AAA	IEEE 802.11ac WiFi (20MHz, MCS5, 90pc duty cycle)	Х	4.96	66.85	16.54	0.46	130.0	± 9.6 %
		Y	4.76	66.83	16.38		130.0	
		Z	4.92	66.67	16.36		130.0	
10613- AAA	IEEE 802.11ac WiFi (20MHz, MCS6, 90pc duty cycle)	X	4.97	66.79	16.45	0.46	130.0	± 9.6 %
		Y	4.76	66.71	16.26		130.0	
		Z	4.94	66.60	16.27		130.0	
10614- AAA	IEEE 802.11ac WiFi (20MHz, MCS7, 90pc duty cycle)	Х	4.90	66.94	16.66	0.46	130.0	± 9.6 %
		Y	4.71	66.92	16.51		130.0	
		Ż	4.86	66.73	16.46		130.0	
10615- AAA	IEEE 802.11ac WiFi (20MHz, MCS8, 90pc duty cycle)	X	4.94	66.52	16.29	0.46	130.0	± 9.6 %
	1	Y	4.74	66.48	16.10		130.0	
		Ż	4.91	66.36	16.12		130.0	
10616- AAA	IEEE 802.11ac WiFi (40MHz, MCS0, 90pc duty cycle)	X	5.51	66.93	16.62	0.46	130.0	± 9.6 %
		Y	5.34	66.89	16.49		130.0	
		Z	5.48	66.77	16.47		130.0	
10617- AAA	IEEE 802.11ac WiFi (40MHz, MCS1, 90pc duty cycle)	X	5.57	67.04	16.64	0.46	130.0	± 9.6 %
		Y	5.41	67.05	16.54		130.0	
		Z	5.54	66.88	16.49		130.0	
10618- AAA	IEEE 802.11ac WiFi (40MHz, MCS2, 90pc duty cycle)	X	5.46	67.12	16.70	0.46	130.0	± 9.6 %
		Υ	5.30	67.08	16.57		130.0	
		Z	5.43	66.94	16.53		130.0	
10619- AAA	IEEE 802.11ac WiFi (40MHz, MCS3, 90pc duty cycle)	Х	5.49	66.94	16.55	0.46	130.0	± 9.6 %
		Y	5.31	66.88	16.40		130.0	
		Z	5.46	66.78	16.40		130.0	
10620- AAA	IEEE 802.11ac WiFi (40MHz, MCS4, 90pc duty cycle)	X	5.61	67.07	16.67	0.46	130.0	± 9.6 %
		Υ	5.41	66.92	16.47		130.0	
		Z	5.58	66.91	16.51		130.0	
10621- AAA	IEEE 802.11ac WiFi (40MHz, MCS5, 90pc duty cycle)	Х	5.57	67.08	16.78	0.46	130.0	± 9.6 %
		Y	5.41	67.05	16.66		130.0	
		Z	5.54	66.91	16.62		130.0	
10622- AAA	IEEE 802.11ac WiFi (40MHz, MCS6, 90pc duty cycle)	Х	5.58	67.21	16.84	0.46	130.0	± 9.6 %
		Y	5.42	67.00	16.74	İ	120.0	1
		1	0.42	67.22	10.74	l	130.0	

10623- AAA	IEEE 802.11ac WiFi (40MHz, MCS7, 90pc duty cycle)	X	5.47	66.83	16.54	0.46	130.0	± 9.6 %
		Y	5.29	66,72	16.36		130.0	
		Z	5.44	66.67	16.38		130.0	
10624- AAA	IEEE 802.11ac WiFi (40MHz, MCS8, 90pc duty cycle)	Х	5.65	66.97	16.67	0.46	130.0	± 9.6 %
		Υ	5.48	66.92	16.52		130.0	
		Z	5.63	66.83	16.52		130.0	
10625- AAA	IEEE 802.11ac WiFi (40MHz, MCS9, 90pc duty cycle)	Х	6.08	68.09	17.28	0.46	130.0	±9.6 %
		Υ	5.86	67.92	17.07		130.0	
		Z	6.05	67.95	17.14	·	130.0	
10626- AAA	IEEE 802.11ac WiFi (80MHz, MCS0, 90pc duty cycle)	Х	5.76	66.94	16.55	0.46	130.0	± 9.6 %
		Y	5.63	66.92	16.43		130.0	
		Z	5.73	66.80	16.40		130.0	
10627- AAA	IEEE 802.11ac WiFi (80MHz, MCS1, 90pc duty cycle)	X	6.03	67.53	16.79	0.46	130.0	± 9.6 %
		Y	5.87	67.49	16.67		130.0	
10000		Z	6.00	67.38	16.65		130.0	
10628- AAA	IEEE 802.11ac WiFi (80MHz, MCS2, 90pc duty cycle)	X	5.84	67.16	16.55	0.46	130.0	± 9.6 %
		Y	5.67	67.02	16.37		130.0	
1000-		Z]	5.81	67.01	16.41		130.0	
10629- AAA	IEEE 802.11ac WiFi (80MHz, MCS3, 90pc duty cycle)	Х	5.93	67.23	16.58	0.46	130.0	± 9.6 %
		Y	5.75	67.09	16.40		130.0	
10000		Z	5.90	67.08	16.43		130.0	
10630- AAA	IEEE 802.11ac WiFi (80MHz, MCS4, 90pc duty cycle)	Х	6.57	69.29	17.61	0.46	130.0	± 9.6 %
		Υ	6.20	68.62	17.15		130.0	
		Z	6.52	69.09	17.44		130.0	
10631- AAA	IEEE 802.11ac WiFi (80MHz, MCS5, 90pc duty cycle)	Х	6.37	68.79	17.53	0.46	130.0	± 9.6 %
		Y	6.10	68.43	17.26		130.0	
		Z	6.32	68.57	17.35	,,	130.0	
10632- AAA	IEEE 802.11ac WiFi (80MHz, MCS6, 90pc duty cycle)	Х	6.00	67.56	16.93	0.46	130.0	± 9.6 %
		Υ	5.85	67.56	16.85		130.0	
		Z	5.96	67.39	16.77		130.0	
10633- AAA	IEEE 802.11ac WiFi (80MHz, MCS7, 90pc duty cycle)	X	5.94	67.43	16.71	0.46	130.0	± 9.6 %
		Υ	5.73	67.19	16.48		130.0	
		Z	5.91	67.25	16.55		130.0	
10634- AAA	IEEE 802.11ac WiFi (80MHz, MCS8, 90pc duty cycle)	Х	5.91	67.37	16.74	0.46	130.0	± 9.6 %
		Y	5.72	67.22	16.56		130.0	
4000-		Z	5.87	67.19	16.57		130.0	
10635- AAA	IEEE 802.11ac WiFi (80MHz, MCS9, 90pc duty cycle)	Х	5.80	66.77	16.19	0.46	130.0	± 9.6 %
		Y	5.59	66.52	15.94		130.0	
		Z	5.77	66.64	16.07		130.0	
10636- AAA	IEEE 1602.11ac WiFi (160MHz, MCS0, 90pc duty cycle)	Х	6.17	67.34	16.65	0.46	130.0	± 9.6 %
		Y	6.04	67.28	16.50		130.0	
1000-		Z	6.15	67.20	16.51		130.0	
10637- AAA	IEEE 1602.11ac WiFi (160MHz, MCS1, 90pc duty cycle)	X	6.35	67.76	16.83	0.46	130.0	± 9.6 %
		Υ	6.20	67.66	16.68		130.0	
1000		Z	6.32	67.61	16.69		130.0	
10638- AAA	IEEE 1602.11ac WiFi (160MHz, MCS2, 90pc duty cycle)	Х	6.35	67.72	16.79	0.46	130.0	± 9.6 %
		Y	6.20	67.63	16.64		130.0	
			VU	01.00	10.0		l lau.u	

10639- AAA	IEEE 1602.11ac WiFi (160MHz, MCS3, 90pc duly cycle)	X	6.35	67.74	16.85	0.46	130.0	± 9.6 %
		Y	6.18	67.59	16.66		130.0	
		Z	6.32	67.59	16.70		130.0	
10640- AAA	IEEE 1602.11ac WiFi (160MHz, MCS4, 90pc duty cycle)	Х	6.39	67.87	16.86	0.46	130.0	± 9.6 %
		Υ	6.18	67.60	16.61		130.0	
		Z	6.36	67.71	16.72		130.0	
10641- AAA	IEEE 1602.11ac WiFi (160MHz, MCS5, 90pc duty cycle)	X	6.37	67.56	16.72	0.46	130.0	± 9.6 %
		Υ	6.22	67.48	16.57		130.0	
		Z	6.34	67.42	16.59		130.0	
10642- AAA	IEEE 1602.11ac WiFi (160MHz, MCS6, 90pc duty cycle)	Х	6.43	67.86	17.02	0.46	130.0	± 9.6 %
		Υ	6.27	67.76	16.88		130.0	
		Z	6.40	67.70	16.88		130.0	
10643- AAA	IEEE 1602.11ac WiFi (160MHz, MCS7, 90pc duty cycle)	Х	6.27	67.59	16.80	0.46	130.0	± 9.6 %
		Υ	6.10	67.43	16.61		130.0	
		Ζ	6.24	67.44	16.67		130.0	
10644- AAA	IEEE 1602.11ac WiFi (160MHz, MCS8, 90pc duty cycle)	X	6.52	68.35	17.21	0.46	130.0	± 9.6 %
		Υ	6.27	67.95	16.89		130.0	
		Z	6.48	68.18	17.06		130.0	
10645- AAA	IEEE 1602.11ac WiFi (160MHz, MCS9, 90pc duty cycle)	Х	6.86	68.85	17.40	0.46	130.0	± 9.6 %
		Υ	6.65	68.64	17.18		130.0	
		Z	6.84	68.75	17.29		130.0	
10646- AAC	LTE-TDD (SC-FDMA, 1 RB, 5 MHz, QPSK, UL Subframe=2,7)	Х	42.01	120.68	39.91	9.30	60.0	± 9.6 %
		Υ	39.04	120.15	39.21		60.0	
		Z	32.57	113.89	37.85		60.0	
10647- AAB	LTE-TDD (SC-FDMA, 1 RB, 20 MHz, QPSK, UL Subframe=2,7)	Х	44.40	122.83	40.67	9.30	60.0	± 9.6 %
		Υ	37.67	120.23	39.39		60.0	
		Z	34.51	116.06	38.63		60.0	
10648- AAA	CDMA2000 (1x Advanced)	Х	0.92	66.62	13.41	0.00	150.0	± 9.6 %
		Y	0.77	65.29	11.91		150.0	
		Z	0.81	64.38	11.88		150.0	

^E Uncertainty is determined using the max, deviation from linear response applying rectangular distribution and is expressed for the square of the field value.

Calibration Laboratory of Schmid & Partner Engineering AG Zeughausstrasse 43, 8004 Zurich, Switzerland





Schweizerischer Kallbrierdienst Service suisse d'étalonnage Servizio svizzero di taratura Swiss Calibration Service

Accredited by the Swiss Accreditation Service (SAS)

The Swiss Accreditation Service is one of the signatories to the EA

Multilateral Agreement for the recognition of calibration certificates

Accreditation No.: SCS 0108

Client

PC Test

Certificate No: EX3-7406_Apr17

S

C

S

CALIBRATION CERTIFICATE

Object

EX3DV4 - SN:7406

Calibration procedure(s)

QA CAL-01.v9, QA CAL-12.v9, QA CAL-23.v5, QA CAL-25.v6

Calibration procedure for dosimetric E-field probes

3NN 5-3-2017

Calibration date:

April 18, 2017

This calibration certificate documents the traceability to national standards, which realize the physical units of measurements (SI). The measurements and the uncertainties with confidence probability are given on the following pages and are part of the certificate.

All calibrations have been conducted in the closed laboratory facility: environment temperature (22 ± 3)°C and humidity < 70%.

Calibration Equipment used (M&TE critical for calibration)

Primary Standards	ID	Cal Date (Certificate No.)	Scheduled Calibration
Power meter NRP	SN: 104778	04-Арг-17 (No. 217-02521/02522)	Apr-18
Power sensor NRP-Z91	SN: 103244	04-Apr-17 (No. 217-02521)	Apr-18
Power sensor NRP-Z91	SN: 103245	04-Apr-17 (No. 217-02525)	Apr-18
Reference 20 dB Attenuator	SN: S5277 (20x)	07-Apr-17 (No. 217-02528)	Apr-18
Reference Probe ES3DV2	SN: 3013	31-Dec-16 (No. ES3-3013_Dec16)	Dec-17
DAE4	SN: 660	7-Dec-16 (No. DAE4-660_Dec16)	Dec-17
Secondary Standards	ID	Check Date (in house)	Scheduled Check
Power meter E4419B	SN: GB41293874	06-Apr-16 (in house check Jun-16)	In house check: Jun-18
Power sensor E4412A	SN: MY41498087	06-Apr-16 (in house check Jun-16)	In house check: Jun-18
Power sensor E4412A	SN: 000110210	06-Apr-16 (in house check Jun-16)	In house check: Jun-18
RF generator HP 8648C	SN: US3642U01700	04-Aug-99 (in house check Jun-16)	In house check: Jun-18
Network Analyzer HP 8753E	SN: US37390585	18-Oct-01 (in house check Oct-16)	In house check: Oct-17

Calibrated by:

Name

Function

Laboratory Technician

Signature

Approved by:

Certificate No: EX3-7406_Apr17

Katja Pokovic

Michael Weber

Technical Manager

Issued: April 18, 2017

This calibration certificate shall not be reproduced except in full without written approval of the laboratory.

Calibration Laboratory of Schmid & Partner

Engineering AG Zeughausstrasse 43, 8004 Zurich, Switzerland





Schweizerischer Kalibrierdienst S Service suisse d'étalonnage C Servizio svizzero di taratura **Swiss Calibration Service**

Accreditation No.: SCS 0108

Accredited by the Swiss Accreditation Service (SAS)

The Swiss Accreditation Service is one of the signatories to the EA Multilateral Agreement for the recognition of calibration certificates

Glossarv:

TSL NORMx,y,z

tissue simulatina liquid sensitivity in free space

ConvF DCP

sensitivity in TSL / NORMx,v,z diode compression point

CF A, B, C, D crest factor (1/duty_cycle) of the RF signal modulation dependent linearization parameters

Polarization o

φ rotation around probe axis

Polarization 9

9 rotation around an axis that is in the plane normal to probe axis (at measurement center),

i.e., 9 = 0 is normal to probe axis

Connector Angle

information used in DASY system to align probe sensor X to the robot coordinate system

Calibration is Performed According to the Following Standards:

- a) IEEE Std 1528-2013, "IEEE Recommended Practice for Determining the Peak Spatial-Averaged Specific Absorption Rate (SAR) in the Human Head from Wireless Communications Devices: Measurement Techniques", June 2013
 IEC 62209-1, "Procedure to measure the Specific Absorption Rate (SAR) for hand-held devices used in close
- proximity to the ear (frequency range of 300 MHz to 3 GHz)", February 2005
- IEC 62209-2, "Procedure to determine the Specific Absorption Rate (SAR) for wireless communication devices used in close proximity to the human body (frequency range of 30 MHz to 6 GHz)". March 2010
- d) KDB 865664, "SAR Measurement Requirements for 100 MHz to 6 GHz"

Methods Applied and Interpretation of Parameters:

- *NORMx.v.z*: Assessed for E-field polarization $\vartheta = 0$ (f ≤ 900 MHz in TEM-cell; f > 1800 MHz: R22 waveguide). NORMx,y,z are only intermediate values, i.e., the uncertainties of NORMx,y,z does not affect the E2-field uncertainty inside TSL (see below ConvF).
- $NORM(f)x,y,z = NORMx,y,z * frequency_response$ (see Frequency Response Chart). This linearization is implemented in DASY4 software versions later than 4.2. The uncertainty of the frequency response is included in the stated uncertainty of ConvF.
- DCPx,y,z: DCP are numerical linearization parameters assessed based on the data of power sweep with CW signal (no uncertainty required). DCP does not depend on frequency nor media.
- PAR: PAR is the Peak to Average Ratio that is not calibrated but determined based on the signal characteristics
- Ax,y,z; Bx,y,z; Cx,y,z; Dx,y,z; VRx,y,z: A, B, C, D are numerical linearization parameters assessed based on the data of power sweep for specific modulation signal. The parameters do not depend on frequency nor media. VR is the maximum calibration range expressed in RMS voltage across the diode.
- ConvF and Boundary Effect Parameters: Assessed in flat phantom using E-field (or Temperature Transfer Standard for f < 800 MHz) and inside waveguide using analytical field distributions based on power measurements for f > 800 MHz. The same setups are used for assessment of the parameters applied for boundary compensation (alpha, depth) of which typical uncertainty values are given. These parameters are used in DASY4 software to improve probe accuracy close to the boundary. The sensitivity in TSL corresponds to NORMx,y,z * ConvF whereby the uncertainty corresponds to that given for ConvF. A frequency dependent ConvF is used in DASY version 4.4 and higher which allows extending the validity from ± 50 MHz to ± 100
- Spherical isotropy (3D deviation from isotropy): in a field of low gradients realized using a flat phantom exposed by a patch antenna.
- Sensor Offset: The sensor offset corresponds to the offset of virtual measurement center from the probe tip (on probe axis). No tolerance required.
- Connector Angle: The angle is assessed using the information gained by determining the NORMx (no uncertainty required).

Probe EX3DV4

SN:7406

Manufactured: November 24, 2015 Calibrated: April 18, 2017

April 18, 2017

Calibrated for DASY/EASY Systems

(Note: non-compatible with DASY2 system!)

DASY/EASY - Parameters of Probe: EX3DV4 - SN:7406

Basic Calibration Parameters

	Sensor X	Sensor Y	Sensor Z	Unc (k=2)
Norm (μV/(V/m) ²) ^A	0.47	0.42	0.45	± 10.1 %
DCP (mV) ^B	99.5	98.3	95.1	

Modulation Calibration Parameters

UID	Communication System Name		Α	В	С	D	VR	Unc
			dB	dB√μV ˈ		dB	mV	(k=2)
0	CW	Х	0.0	0.0	1.0	0.00	138.9	±2.5 %
		Y	0.0	0.0	1.0		129.6	
		Z	0.0	0.0	1.0		128.2	

Note: For details on UID parameters see Appendix.

Sensor Model Parameters

Certificate No: EX3-7406_Apr17

	C1	C2	α	T1	T2	Т3	T4	T5	Т6
	fF	fF	V-1	ms.V⁻²	ms.V⁻¹	ms	V-2	V-1	
Х	48.83	366.9	3 6.13	15.06	1.101	4.968	0.251	0.437	1.003
Υ	19.57	145.7	35.6	3.888	0.704	4.934	0	0.021	1.004
Z	45.42	343.9	36.58	10.69	0.846	4.98	0	0.36	1.004

The reported uncertainty of measurement is stated as the standard uncertainty of measurement multiplied by the coverage factor k=2, which for a normal distribution corresponds to a coverage probability of approximately 95%.

⁸ Numerical linearization parameter: uncertainty not required.

A The uncertainties of Norm X,Y,Z do not affect the E2-field uncertainty inside TSL (see Pages 5 and 6).

E Uncertainty is determined using the max. deviation from linear response applying rectangular distribution and is expressed for the square of the field value.

April 18, 2017

DASY/EASY - Parameters of Probe: EX3DV4 - SN:7406

Calibration Parameter Determined in Head Tissue Simulating Media

f (MHz) ^c	Relative Permittivity ^F	Conductivity (S/m) F	ConvF X	ConvF Y	ConvF Z	Alpha ^G	Depth ^G (mm)	Unc (k=2)
600	42.7	0.88	10.42	10.42	10.42	0.10	1.20	± 13.3 %
750	41.9	0.89	10.26	10.26	10.26	0.52	0.80	± 12.0 %
835	41.5	0.90	9.97	9.97	9.97	0.53	0.81	± 12.0 %
1750	40.1	1.37	8.88	8.88	8.88	0.42	0.80	± 12.0 %
1900	40.0	1.40	8.40	8.40	8.40	0.26	0.87	± 12.0 %
2300	39.5	1.67	8.04	8.04	8.04	0.25	0.80	± 12.0 %
2450	39.2	1.80	7.68	7.68	7.68	0.38	0.80	± 12.0 %
2600	39.0	1.96	7.44	7.44	7.44	0.40	0.83	± 12.0 %

^c Frequency validity above 300 MHz of ± 100 MHz only applies for DASY v4.4 and higher (see Page 2), else it is restricted to ± 50 MHz. The uncertainty is the RSS of the ConvF uncertainty at calibration frequency and the uncertainty for the indicated frequency band. Frequency validity below 300 MHz is ± 10, 25, 40, 50 and 70 MHz for ConvF assessments at 30, 64, 128, 150 and 220 MHz respectively. Above 5 GHz frequency validity can be extended to ± 110 MHz.

validity can be extended to ± 110 MHz.

F At frequencies below 3 GHz, the validity of tissue parameters (ε and σ) can be relaxed to ± 10% if liquid compensation formula is applied to measured SAR values. At frequencies above 3 GHz, the validity of tissue parameters (ε and σ) is restricted to ± 5%. The uncertainty is the RSS of the CopyE proceedings for indicated target tissue parameters.

the ConvF uncertainty for indicated target tissue parameters.

Galpha/Depth are determined during calibration. SPEAG warrants that the remaining deviation due to the boundary effect after compensation is always less than ± 1% for frequencies below 3 GHz and below ± 2% for frequencies between 3-6 GHz at any distance larger than half the probe tip diameter from the boundary.

EX3DV4-SN:7406

DASY/EASY - Parameters of Probe: EX3DV4 - SN:7406

Calibration Parameter Determined in Body Tissue Simulating Media

f (MHz) ^C	Relative Permittivity ^F	Conductivity (S/m) ^F	ConvF X	ConvF Y	ConvF Z	Alpha ^G	Depth ^G (mm)	Unc (k=2)
600	56.1	0.95	10.82	10.82	10.82	0.10	1.20	± 13.3 %
750	55.5	0.96	9,90	9.90	9.90	0.51	0.83	± 12.0 %
835	55.2	0.97	9.77	9.77	9.77	0.46	0.80	± 12.0 %
1750	53.4	1.49	8.08	8.08	8.08	0.41	0.85	± 12.0 %
1900	53.3	1.52	7.81	7.81	7.81	0.44	0.80	± 12.0 %
2300	52.9	1.81	7.65	7.65	7.65	0.38	0.84	± 12.0 %
2450	52.7	1.95	7.60	7.60	7.60	0.33	0.89	± 12.0 %
2600	52.5	2.16	7.31	7.31	7.31	0.31	0.94	± 12.0 %

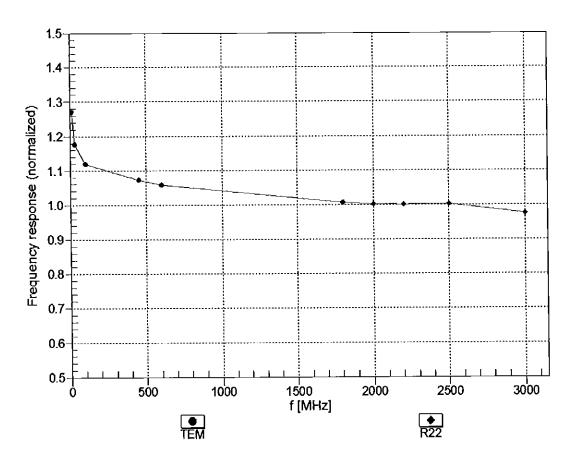
 $^{^{\}rm c}$ Frequency validity above 300 MHz of \pm 100 MHz only applies for DASY v4.4 and higher (see Page 2), else it is restricted to \pm 50 MHz. The uncertainty is the RSS of the ConvF uncertainty at calibration frequency and the uncertainty for the indicated frequency band. Frequency validity below 300 MHz is \pm 10, 25, 40, 50 and 70 MHz for ConvF assessments at 30, 64, 128, 150 and 220 MHz respectively. Above 5 GHz frequency validity can be extended to \pm 110 MHz.

F At frequencies below 3 GHz, the validity of tissue parameters (ϵ and σ) can be relaxed to \pm 10% if liquid compensation formula is applied to measured SAR values. At frequencies above 3 GHz, the validity of tissue parameters (ϵ and σ) is restricted to \pm 5%. The uncertainty is the RSS of the ConvE uncertainty for indicated target liesue parameters.

the ConvF uncertainty for indicated target tissue parameters.

Galpha/Depth are determined during calibration. SPEAG warrants that the remaining deviation due to the boundary effect after compensation is always less than ± 1% for frequencies below 3 GHz and below ± 2% for frequencies between 3-6 GHz at any distance larger than half the probe tip diameter from the boundary.

Frequency Response of E-Field (TEM-Cell:ifi110 EXX, Waveguide: R22)

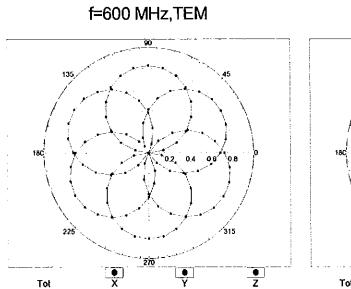


Uncertainty of Frequency Response of E-field: ± 6.3% (k=2)

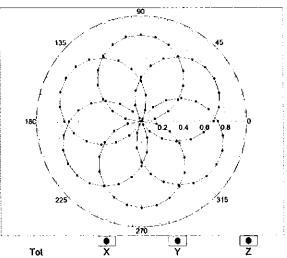
April 18, 2017 EX3DV4-SN:7406

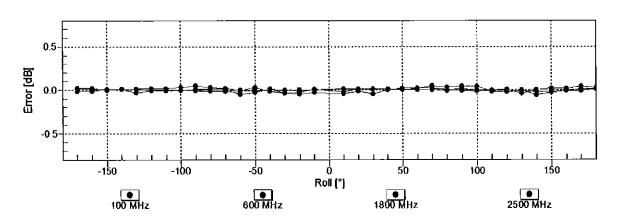
Receiving Pattern (ϕ), $\vartheta = 0^{\circ}$





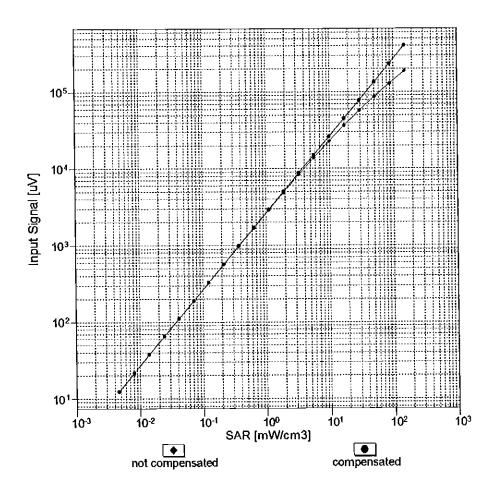
f=1800 MHz,R22

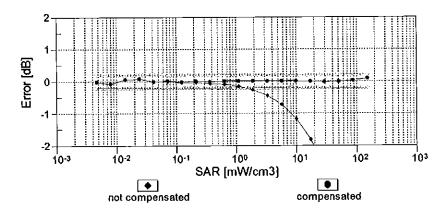




Uncertainty of Axial Isotropy Assessment: ± 0.5% (k=2)

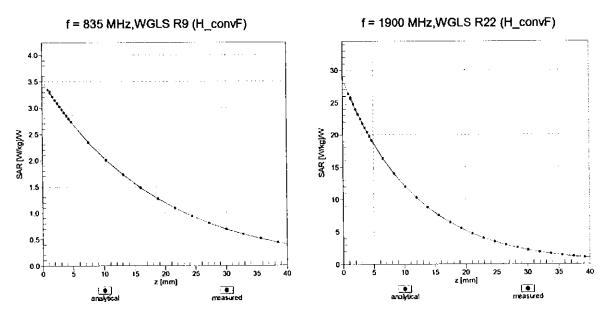
Dynamic Range f(SAR_{head}) (TEM cell , f_{eval}= 1900 MHz)



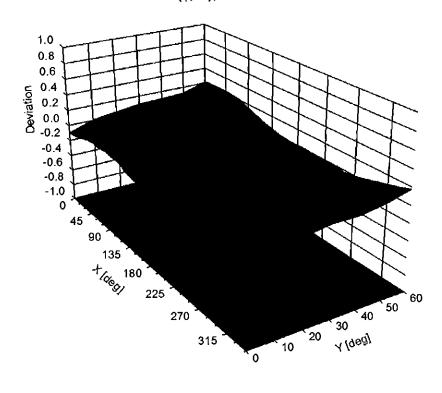


Uncertainty of Linearity Assessment: ± 0.6% (k=2)

Conversion Factor Assessment



Deviation from Isotropy in Liquid Error (φ, θ), f = 900 MHz



April 18, 2017

DASY/EASY - Parameters of Probe: EX3DV4 - SN:7406

Other Probe Parameters

Sensor Arrangement	Triangular
Connector Angle (°)	0
Mechanical Surface Detection Mode	enabled
Optical Surface Detection Mode	disabled
Probe Overall Length	337 mm
Probe Body Diameter	10 mm
Tip Length	9 mm
Tip Diameter	2.5 mm
Probe Tip to Sensor X Calibration Point	1 mm
Probe Tip to Sensor Y Calibration Point	1 mm
Probe Tip to Sensor Z Calibration Point	1 mm
Recommended Measurement Distance from Surface	1.4 mm

EX3DV4- SN:7406 April 18, 2017

Appendix: Modulation Calibration Parameters

ÜID	Communication System Name		A dB	B dBõV	С	D dB	VR mV	Max Unc ^E (k=2)
0	CW	Х	0.00	0.00	1.00	0.00	138.9	± 2.5 %
		Υ	0.00	0.00	1.00		129.6	
10010	0.45.77 11.17 (0	Z	0.00	0.00	1.00	40.00	128.2	. 0.0 %
10010- CAA	SAR Validation (Square, 100ms, 10ms)	Х	2.73	66.22	10.89	10.00	20.0	± 9.6 %
<u> </u>		Υ	2.50	65.91	10.39		20.0	
		Z	2.53	65.90	10.54		20.0	
10011- CAB	UMTS-FDD (WCDMA)	Х	1.16	69.53	16.71	0.00	150.0	± 9.6 %
		Υ	1.55	76.79	19.47		150.0	
40040	IEEE 000 14h MIE: 0 1 OH- (D000 1	Z	1.09	68.24	15.96	0.44	150.0	
10012- CAB	IEEE 802.11b WiFi 2.4 GHz (DSSS, 1 Mbps)	X	1.21	64.38	15.70	0.41	150.0	± 9.6 %
		Y	1.20 1.18	65.37 63.82	16.13 15.33		150.0 150.0	
10013-	IEEE 802.11g WiFi 2.4 GHz (DSSS-	X	4.87	66.56	16.98	1.46	150.0	± 9.6 %
CAB	OFDM, 6 Mbps)	Y	4.34	67.27	16.96		150.0	1 3.0 70
		Z	4.83	66.50	16.95		150.0	
10021- DAC	GSM-FDD (TDMA, GMSK)	X	9.99	82.36	18.50	9.39	50.0	± 9.6 %
	-	Υ	13.63	85.86	18.88		50.0	
		Z	18.22	90.00	20.60		50.0	
10023- DAC	GPRS-FDD (TDMA, GMSK, TN 0)	Х	8.49	80.16	17.78	9.57	50.0	± 9.6 %
		Y	7.32	78.16	16.31	<u> </u>	50.0	
10024- DAC	GPRS-FDD (TDMA, GMSK, TN 0-1)	X	12.47 18.19	85.19 89.55	19.17 19.31	6.56	50.0 60.0	± 9.6 %
DAO		Y	100.00	107.67	23.01		60.0	
		Z	100.00	108.36	23.76	_	60.0	
10025- DAC	EDGE-FDD (TDMA, 8PSK, TN 0)	Х	5.54	75.78	27.74	12.57	50.0	± 9.6 %
		Y	8.76	92.32	36.08		50.0	
10000	FROE FRE (TOMA ORON THE A)	Z	4.44	70.37	25.26	0.50	50.0	1069/
10026- DAC	EDGE-FDD (TDMA, 8PSK, TN 0-1)	X	9.90	90.96	31.21	9.56	60.0	± 9.6 %
		Y	5.70 7.85	81.99 86.95	28.84 30.11	ļ	60.0 60.0	
10027- DAC	GPRS-FDD (TDMA, GMSK, TN 0-1-2)	X	100.00	106.69	22.59	4.80	80.0	± 9.6 %
DAO	<u> </u>	Y	100.00	110.45	23.34	 	80.0	
		Z	100.00	108.23	22.93		80.0	
10028- DAC	GPRS-FDD (TDMA, GMSK, TN 0-1-2-3)	Х	100.00	107.01	22.11	3.55	100.0	± 9.6 %
		Y	100.00	117,41	25.54		100.0	
1000	FROE FRO (TRIAL SPOY TV C 4 5)	Z	100.00	109.42	22.79	7.00	100.0	1000
10029- DAC	EDGE-FDD (TDMA, 8PSK, TN 0-1-2)	X	6.41 3.86	81.80 73.74	26.70 24.21	7.80	80.0	± 9.6 %
		Y Z	5.17	78.18	25.56		80.0	
10030- CAA	IEEE 802.15.1 Bluetooth (GFSK, DH1)	X	13.75	86.21	17.68	5.30	70.0	± 9.6 %
		Υ	8.41	82.76	15.88		70.0	
		Z	100.00	106.60	22.49		70.0	
10031- CAA	IEEE 802.15.1 Bluetooth (GFSK, DH3)	X	100.00	106.42	20.68	1.88	100.0	± 9.6 %
		Y	100.00	120.98	25.51		100.0	<u> </u>
_		Z	100.00	108.89	21.35		100.0	L

10032- CAA	IEEE 802.15.1 Bluetooth (GFSK, DH5)	X	100.00	113.18	22.62	1.17	100.0	± 9.6 %
		Υ	100.00	160.14	39.75	 -	100.0	
		Z	100.00	117.70	24.05		100.0	
10033- CAA	IEEE 802.15.1 Bluetooth (PI/4-DQPSK, DH1)	X	6.02	81.27	20.17	5.30	70.0	± 9.6 %
		Υ	2.18	67.67	12.00		70.0	<u> </u>
		Z	5.24	80.63	20.08		70.0	i
10034- CAA	IEEE 802.15.1 Bluetooth (PI/4-DQPSK, DH3)	Х	2.82	75.11	17.10	1.88	100.0	±9.6 %
		Υ	0.75	61.82	7.32		100.0	
40005	IFFE OOG AF A PLANT TO	Z	2.29	73.13	16.28		100.0	
10035- CAA	IEEE 802.15.1 Bluetooth (PI/4-DQPSK, DH5)	X	2.17	73.18	16.32	1.17	100.0	± 9.6 %
	-	Y	0.59	61.24	6.75		100.0	
40000	JEEE 000 45 4 PL 1 40 10 PROVIDENCE	Z	1.79	71.19	15.39		100.0	
10036- CAA	IEEE 802.15.1 Bluetooth (8-DPSK, DH1)	Х	7.12	83.90	21.15	5.30	70.0	± 9.6 %
		Υ	2.26	68.25	12.32		70.0	
10027	IEEE 000 45 4 51 4 41 52 =====	Z	6.24	83.43	21.13		70.0	
10037- CAA	IEEE 802.15.1 Bluetooth (8-DPSK, DH3)	X	2.66	74.41	16.79	1.88	100.0	± 9.6 %
		Y	0.71	61.41	7.10		100.0	
40000	THE OO IS A DIVINION OF THE OWNER OWNER OF THE OWNER OWNE	Z	2.15	72.41	15.96		100.0	
10038- CAA	IEEE 802.15.1 Bluetooth (8-DPSK, DH5)	X	2.20	73.62	16.61	1.17	100.0	± 9.6 %
		Υ	0.60	61.36	6.93		100.0	
40000	OD144000044 DT7	Z	1.80	71.51	15.64		100.0	_
10039- CAB	CDMA2000 (1xRTT, RC1)	X	2.76	78.09	18.48	0.00	150.0	± 9.6 %
		Y	0.37	60.00	5.64		150.0	
		Z	2.22	74.97	16.93		150.0	
10042- CAB	IS-54 / IS-136 FDD (TDMA/FDM, PI/4- DQPSK, Halfrate)	Х	7.43	78.80	16.12	7.78	50.0	± 9.6 %
		Υ	8.26	80.71	16.15		50.0	
		Ζ	12.01	84.59	17.75		50.0	
10044- CAA	IS-91/EIA/TIA-553 FDD (FDMA, FM)	Х	0.00	100.49	0.10	0.00	150.0	± 9.6 %
		Υ	0.04	60.00	50.13		150.0	
		Z	0.00	96.59	0.05		150.0	
10048- CAA	DECT (TDD, TDMA/FDM, GFSK, Full Slot, 24)	Х	6.27	73.35	16.78	13.80	25.0	± 9.6 %
		Υ	5.47	69.78	14.42		25.0	
		Z	7.09	74.59	16.89	_	25.0	
10049- CAA	DECT (TDD, TDMA/FDM, GFSK, Double Slot, 12)	Х	6.62	76.07	16.59	10.79	40.0	± 9.6 %
	 	Υ	5.50	73.13	14.63		40.0	
40050	LINITO TOP (TT COTO)	Z	7.47	77.74	16.92		40.0	
10056- CAA	UMTS-TDD (TD-SCDMA, 1.28 Mcps)	Х	8.73	81.97	20.70	9.03	50.0	± 9.6 %
		~	5.30	74.02	15.71		50.0	
40050	FDOE FDD /TTTT	Z	9.70	84.35	21.49		50.0	
10058- DAC	EDGE-FDD (TDMA, 8PSK, TN 0-1-2-3)	X	4.93	77.02	24.10	6.55	100.0	± 9.6 %
	 	Υ	3.18	70.36	21.96		100.0	
40050	HEEF DOO AND SHIPTON TO SHIPTON T	Ζ	4.10	73.99	23.08		100.0	
10059- CAB	IEEE 802.11b WiFi 2.4 GHz (DSSS, 2 Mbps)	Х	1.26	65.49	16.19	0.61	110.0	± 9.6 %
		Υ	1.20	65.95	16.36		110.0	
10000		Z	1.20	64.67	15.74		110.0	
10060-	IEEE 802.11b WiFi 2.4 GHz (DSSS, 5.5	Х	13.21	104.87	27.26	1.30	110.0	± 9.6 %
CAB	Mbps)							
		Y	4.90	96.93	26.57		110.0	

10061- CAB	IEEE 802.11b WiFi 2.4 GHz (DSSS, 11 Mbps)	X	2.92	78.86	20.97	2.04	110.0	± 9.6 %
		Υ	1.70	73.25	19.05		110.0	
		Z	2.19	75.27	19.88		110.0	
10062- CAB	IEEE 802.11a/h WiFi 5 GHz (OFDM, 6 Mbps)	X	4.70	66.68	16.55	0.49	100.0	± 9.6 %
		Υ	4.18	67.42	16.56		100.0	
		z	4.65	66.61	16.51		100.0	
10063- CAB	IEEE 802.11a/h WiFi 5 GHz (OFDM, 9 Mbps)	X	4.70	66.73	16.62	0.72	100.0	± 9.6 %
		Y	4.18	67.49	16.63		100.0	
		Z	4.66	66.66	16.57		100.0	
10064- CAB	IEEE 802.11a/h WiFi 5 GHz (OFDM, 12 Mbps)	Х	4.99	66.98	16.82	0.86	100.0	± 9.6 %
		Y	4.36	67.60	16.75		100.0	
		Z	4.94	66.90	16.78		100.0	
10065- CAB	IEEE 802.11a/h WiFi 5 GHz (OFDM, 18 Mbps)	×	4.85	66.84	16.87	1.21	100.0	± 9.6 %
	<u> </u>	Υ	4.23	67.25	16.71		100.0	
		Z	4.80	66.75	16.83		100.0	
10066- CAB	IEEE 802.11a/h WiFi 5 GHz (OFDM, 24 Mbps)	X	4.86	66.83	16.99	1.46	100.0	± 9.6 %
		Υ	4.21	67.08	16.71		100.0	
		Z	4.80	66.72	16.95		100.0	
10067- CAB	IEEE 802.11a/h WiFi 5 GHz (OFDM, 36 Mbps)	X	5.14	66.93	17.36	2.04	100.0	± 9.6 %
		Ϋ́	4.40	67.10	16.99		100.0	
		Z	5.08	66.86	17.34		100.0	
10068- CAB	IEEE 802.11a/h WiFi 5 GHz (OFDM, 48 Mbps)	X	5.19	66.98	17.55	2.55	100.0	± 9.6 %
		ΙY	4.52	67.37	17.35		100.0	
		Z	5.12	66.84	17.50		100.0	
10069- CAB	IEEE 802.11a/h WiFi 5 GHz (OFDM, 54 Mbps)	Х	5.27	66.95	17.72	2.67	100.0	±9.6 %
		Υ	4.52	67.17	17.38		100.0	
		Z	5.20	66.85	17.69		100.0	
10071- CAB	IEEE 802.11g WiFi 2.4 GHz (DSSS/OFDM, 9 Mbps)	Х	4.96	66.60	17.22	1.99	100.0	± 9.6 %
		T	4.44	67.29	17.20		100.0	
		Z	4.91	66.53	17.19		100.0	
10072- CAB	IEEE 802,11g WiFi 2.4 GHz (DSSS/OFDM, 12 Mbps)	Х	4.94	66.90	17.40	2.30	100.0	± 9.6 %
		Υ	4.35	67.27	17.25		100.0	
		Z	4.87	66.79	17.36		100.0	
10073- CAB	IEEE 802.11g WiFi 2.4 GHz (DSSS/OFDM, 18 Mbps)	Х	4.99	67.03	17.67	2.83	100.0	± 9.6 %
		Υ	4.41	67.49	17.58		100.0	
		Z	4.92	66.90	17.63		100.0	
10074- CAB	IEEE 802.11g WiFi 2.4 GHz (DSSS/OFDM, 24 Mbps)	X	4.97	66.91	17.78	3.30	100.0	± 9.6 %
		Υ	4.49	67.70	17.84		100.0	
		Z	4.90	66.77	17.74	.	100.0	
10075- CAB	IEEE 802.11g WiFi 2.4 GHz (DSSS/OFDM, 36 Mbps)	X	5.02	67.05	18.08	3.82	90.0	± 9.6 %
		Υ	4.55	67.83	18.12		90.0	l
		Z	4.94	66.85	18.01	 	90.0	
10076- CAB	IEEE 802.11g WiFi 2.4 GHz (DSSS/OFDM, 48 Mbps)	Х	5.03	66.84	18.17	4.15	90.0	± 9.6 %
		<u> Y</u>	4.61	67.72	18.28		90.0	<u> </u>
		Z	4.95	66.65	18.12	<u> </u>	90.0	
10077- CAB	IEEE 802.11g WiFi 2.4 GHz (DSSS/OFDM, 54 Mbps)	X	5.06	66.90	18.26	4.30	90.0	± 9.6 %
		Υ	4.65	67.85	18.42		90.0	
		Z	4.98	66.71	18.21		90.0	

10081- CAB	CDMA2000 (1xRTT, RC3)	X	1.05	69.26	14.55	0.00	150.0	± 9.6 %
		İΥ	0.28	60.00	5.33		150.0	
_		Z	0.92	67.44	13.36		150.0	<u> </u>
10082- CAB	IS-54 / IS-136 FDD (TDMA/FDM, PI/4- DQPSK, Fullrate)	Х	0.71	58.22	3.69	4.77	80.0	± 9.6 %
		Υ	0.41	56.78	1.87		80.0	
		Z	0.54	57.53	2.88		80.0	
10090- DAC	GPRS-FDD (TDMA, GMSK, TN 0-4)	Х	17.35	89.03	19.19	6.56	60.0	±9.6 %
		Y	100.00	107.61	23.00		60.0	
		Z	100.00	108.37	23.77		60.0	
10097- CAB	UMTS-FDD (HSDPA)	X	1.96	68.94	16.57	0.00	150.0	± 9.6 %
		Υ	2.57	76.20	18.23		150.0	
40000	LINES EDD (VOLD)	Z	1.90	68.41	16.17		150.0	
10098- CAB	UMTS-FDD (HSUPA, Subtest 2)	X	1,92	68.91	16.54	0.00	150.0	± 9.6 %
·		Y	2.54	76.26	18.30		150.0	
40000	FDOE FDD /TDMA SBOW THE A	Z	1.86	68.36	16.14		150.0	
10099- DAC	EDGE-FDD (TDMA, 8PSK, TN 0-4)	X	9.94	91.01	31.21	9.56	60.0	± 9.6 %
		Ý	5.73	82.09	28.86		60.0	
10100-	LTE CDD (CC CDMA 4000) DD CC	Z	7.90	87.03	30.13	0	60.0	
CAC	LTE-FDD (SC-FDMA, 100% RB, 20 MHz, QPSK)	X	3.32	71.40	17.37	0.00	150.0	± 9.6 %
		Y	2.95	71.83	18.07		150.0	
40404	LTE EDD (OO EDLA) (OO) DD OO	Z	3.20	70.72	17.06		150.0	
10101- CAC	LTE-FDD (SC-FDMA, 100% RB, 20 MHz, 16-QAM)	Х	3.33	67.99	16.32	0.00	150.0	± 9.6 %
		Υ	3.00	68.42	16.63		<u>15</u> 0.0	
		Z	3.27	67.68	16.15		150.0	
10102- CAC	LTE-FDD (SC-FDMA, 100% RB, 20 MHz, 64-QAM)	Х	3.43	67.94	16.40	0.00	150.0	± 9.6 %
		Υ	3.10	68.46	16.71		150.0	
		Z	3.37	67.66	16.24	-	150.0	
10103- CAC	LTE-TDD (SC-FDMA, 100% RB, 20 MHz, QPSK)	X	6.02	73.90	19.30	3.98	65.0	± 9.6 %
		Υ	4.68	73.18	19.41		65.0	
		Z	5.62	73.49	19.33		65.0	
10104- CAC	LTE-TDD (SC-FDMA, 100% RB, 20 MHz, 16-QAM)	Х	6.42	73.34	19.91	3.98	65.0	± 9.6 %
		Υ	4.72	70.79	18.81		65.0	
		Z	5.88	72.35	19.63		65.0	
10105- CAC	LTE-TDD (SC-FDMA, 100% RB, 20 MHz, 64-QAM)	X	6.34	73.01	20.09	3.98	65.0	± 9.6 %
		Y	4.65	70.25	18.83		65.0	
10165		Z	<u>5</u> .51	70.92	19.28		65.0	
10108- CAD	LTE-FDD (SC-FDMA, 100% RB, 10 MHz, QPSK)	X	2.90	70.63	17.22	0.00	150.0	± 9.6 %
		Υ	2.58	72.09	18.15		150.0	
1016		Z	2.79	69.99	16.90	ļ	150.0	
10109- CAD	LTE-FDD (SC-FDMA, 100% RB, 10 MHz, 16-QAM)	Х	2.99	67.94	16.29	0.00	150.0	± 9.6 %
		Y	2.69	69.27	16.60		150.0	
10110-	LTE-FDD (SC-FDMA, 100% RB, 5 MHz,	Z X	2.93 2.37	67.61 69.82	16.08 16.91	0.00	150.0 150.0	± 9.6 %
CAD	QPSK)	1.,	0.47	70.00	47.00		,	<u> </u>
	 	Y	2.17	72.66	17.66		150.0	
10111	LTC COD (CO CDMA 4000) DD C	Z	2.27	69.17	16.53		150.0	
10111- CAD	LTE-FDD (SC-FDMA, 100% RB, 5 MHz, 16-QAM)	Х	2.75	69.14	16.80	0.00	150.0	± 9.6 %
		Υ	2.72	72.65	17.00		<u> 150.0</u>	
		Z	2.68	68.77	16.52		150.0	

10112- CAD	LTE-FDD (SC-FDMA, 100% RB, 10 MHz, 64-QAM)	X	3.11	67.90	16.33	0.00	150.0	± 9.6 %
		Υ	2.81	69.41	16.67		150.0	
		z	3.05	67.61	16.14		150.0	
10113- CAD	LTE-FDD (SC-FDMA, 100% RB, 5 MHz, 64-QAM)	Х	2.91	69.24	16.90	0.00	150.0	± 9.6 %
		Y	2.80	72.45	16.91		150.0	
	·	Z	2.83	68.91	16.64		150.0	
10114- CAB	IEEE 802.11n (HT Greenfield, 13.5 Mbps, BPSK)	X	5.18	67.36	16.63	0.00	150.0	± 9.6 %
		Y	4.69	67.54	16.80		150.0	
		Z	5.15	67.30	16.59		150.0	
10115- CAB	IEEE 802.11n (HT Greenfield, 81 Mbps, 16-QAM)	X	5.48	67.50	16.70	0.00	150.0	± 9.6 %
		Υ	4.94	67.76	16.85		150.0	
		Z	5.42	67.37	16.64		150.0	
10116- CAB	IEEE 802.11n (HT Greenfield, 135 Mbps, 64-QAM)	Х	5.28	67.57	16.65	0.00	150.0	± 9.6 %
		Υ	4.76	67.79	16.84		150.0	
		Z	5.24	67.47	16.61		150.0	
10117- CAB	IEEE 802.11n (HT Mixed, 13.5 Mbps, BPSK)	X	5.14	67.22	16.57	0.00	150.0	± 9.6 %
		Y	4.68	67.44	16.77		150.0	
		Z	5.11	67.13	16.53		150.0	
10118- CAB	IEEE 802.11n (HT Mixed, 81 Mbps, 16-QAM)	Х	5.56	67.71	16.81	0.00	150.0	± 9.6 %
		Y	4.92	67.65	16.80		150.0	
		Ζ	5.51	67.59	16.75		150.0	
10119- CAB	IEEE 802.11n (HT Mixed, 135 Mbps, 64-QAM)	Х	5.26	67.51	16.64	0.00	150.0	± 9.6 %
		Υ	4.75	67.71	16.81		150.0	
		Ž	5.23	67.43	16.60		150.0	
10140- CAC	LTE-FDD (SC-FDMA, 100% RB, 15 MHz, 16-QAM)	X	3.47	67.94	16.32	0.00	150.0	± 9.6 %
		Y	3.08	68.53	16.60		150.0	
		Ż	3.41	67.65	16.15		150.0	1
10141- CAC	LTE-FDD (SC-FDMA, 100% RB, 15 MHz, 64-QAM)	X	3.59	68.02	16.48	0.00	150.0	± 9.6 %
		Y	3.23	68.87	16.85		150.0	
		Z	3.53	67.77	16.33		150.0	
10142- CAD	LTE-FDD (SC-FDMA, 100% RB, 3 MHz, QPSK)	X	2.17	70.14	16.75	0.00	150.0	± 9.6 %
		Y	1.93	72.39	15.85		150.0	
		Z	2.06	69.38	16.26		150.0	
10143- CAD	LTE-FDD (SC-FDMA, 100% RB, 3 MHz, 16-QAM)	Х	2.69	70.39	16.77	0.00	150.0	± 9.6 %
		Υ	1.77	67.88	12.65		150.0	
		Z	2.58	69.83	16.31		150.0	
10144- CAD	LTE-FDD (SC-FDMA, 100% RB, 3 MHz, 64-QAM)	Х	2.37	67.50	14.86	0.00	150.0	± 9.6 %
		Y	1.24	63.02	9.52		150.0	
		Z	2.27	66.99	14.42		150.0	
10145- CAD	LTE-FDD (SC-FDMA, 100% RB, 1.4 MHz, QPSK)	Х	1.43	67.32	13.24	0.00	150.0	± 9.6 %
		Υ	0.41	60.00	4.04		150.0	
		Z	1.25	65.61	11.99		150.0	
10146- CAD	LTE-FDD (SC-FDMA, 100% RB, 1.4 MHz, 16-QAM)	X	1.83	65.71	11.47	0.00	150.0	± 9.6 %
		Υ	19.01	355.37	40.53		150.0	
		Z	1.52	64.01	10.27		150.0	
10147- CAD	LTE-FDD (SC-FDMA, 100% RB, 1.4 MHz, 64-QAM)	X	2.14	67.65	12.55	0.00	150.0	± 9.6 %
CAD		1		:			T 450 0	
		Y	123.11	63.95	2.67		150.0	

10149- CAC	LTE-FDD (SC-FDMA, 50% RB, 20 MHz, 16-QAM)	X	3.00	68.01	16.34	0.00	150.0	± 9.6 %
		Y	2.71	69.38	16.67		150.0	
		Z	2.94	67.68	16.14		150.0	1
10150- CAC	LTE-FDD (SC-FDMA, 50% RB, 20 MHz, 64-QAM)	Х	3.12	67.96	16.38	0.00	150.0	± 9.6 %
		Y	2.83	69,51	16.73		150.0	
		Z	3.06	67.68	16.19		150.0	
10151- CAC	LTE-TDD (SC-FDMA, 50% RB, 20 MHz, QPSK)	Х	6.55	76.73	20.51	3.98	65.0	± 9.6 %
		Υ	4.65	75.11	19.92		65.0	
10150	· · · · · · · · · · · · · · · · · · ·	Z	5.91	75.87	20.37		65.0	
10152- CAC	LTE-TDD (SC-FDMA, 50% RB, 20 MHz, 16-QAM)	X	5.92	73.14	19.51	3.98	65.0	± 9.6 %
		Y	4.14	70.22	17.64		65.0	
40450		Z	5.38	72.11	19.20		65.0	
10153- CAC	LTE-TDD (SC-FDMA, 50% RB, 20 MHz, 64-QAM)	Х	6.32	74.15	20.32	3.98	65.0	± 9.6 %
		Υ	4.49	71.52	18.62		65.0	
40451	LTE EDD (00 PD)	Z	5.75	73.14	20.03		65.0	
10154- CAD	LTE-FDD (SC-FDMA, 50% RB, 10 MHz, QPSK)	Х	2.44	70.37	17.23	0.00	150.0	± 9.6 %
		Y	2.24	73.24	17.96		150.0	
40.1==		Z	2.32	69.67	16.83		150.0	
10155- CAD	LTE-FDD (SC-FDMA, 50% RB, 10 MHz, 16-QAM)	X	2.75	69.15	16.81	0.00	150.0	± 9.6 %
		Υ	2.75	72.83	17.10	_	150.0	
40.450		Z	2.68	68.79	16.53		150.0	
10156- CAD	LTE-FDD (SC-FDMA, 50% RB, 5 MHz, QPSK)	X	2.05	70.60	16.74	0.00	150.0	± 9.6 %
		Y	1.46	69.42	13.50		150.0	
	-\- <u>-</u>	Z	1.92	69.63	16.11		150.0	
10157- CAD	LTE-FDD (SC-FDMA, 50% RB, 5 MHz, 16-QAM)	X	2.25	68.47	15.12	0.00	150.0	± 9.6 %
		Υ	0.93	61.53	7.91		150.0	
<u> </u>		Z	2.13	67.76	14.53		150.0	
10158- CAD	LTE-FDD (SC-FDMA, 50% RB, 10 MHz, 64-QAM)	X	2.91	69.31	16.96	0.00	150.0	± 9.6 %
		Υ	2.84	72.68	17.03		150.0	
		Z	2.84	68.99	16.70		150.0	
10159- CAD	LTE-FDD (SC-FDMA, 50% RB, 5 MHz, 64-QAM)	Х	2.39	69.07	15.47	0.00	150.0	± 9.6 %
		Υ	0.94	61.44	7.84		150.0	
40400		Z	2.25	68.30	14.85		150.0	
10160- CAC	LTE-FDD (SC-FDMA, 50% RB, 15 MHz, QPSK)	×	2.87 	69.48	16.90	0.00	150.0	± 9.6 %
	 	Y	2.53	71.06	17.44		150.0	
10161-	LITE EDD /CC EDMA 500/ DD 45 LD	Z	2.80	69.08	16.66		150.0	
CAC	LTE-FDD (SC-FDMA, 50% RB, 15 MHz, 16-QAM)	Х	3.02	67.94	16.33	0.00	150.0	± 9.6 %
<u>_</u>	 	Y	2.72	69.68	16.46		150.0	
10162-	LTE EDD (CC EDMA 500) DD 45 15	Z	2.96	67.65	16.13		150.0	
CAC	LTE-FDD (SC-FDMA, 50% RB, 15 MHz, 64-QAM)	X	3.13	68.07	16.43	0.00	150.0	± 9.6 %
	 	Y	2.84	70.03	16.63		150.0	
10166	LITE EDD (DO EDMA FOX DD 4 /)	Z	3.07	67.81	16.24		150.0	
10166- CAD	LTE-FDD (SC-FDMA, 50% RB, 1.4 MHz, QPSK)	X	3.48	69.00	18.84	3.01	150.0	± 9.6 %
	 	Y	2.37	66.02	18.17		150.0	
10167-	LITE EDD (SO EDMA FOR DD 4 444)	Z	3.30	68.39	18.62		150.0	
CAD	LTE-FDD (SC-FDMA, 50% RB, 1.4 MHz, 16-QAM)	Х	4.17	71.58	19.19	3.01	150.0	± 9.6 %
		Y	2.29	67.15	18.12		150.0	
		Z	3.79	70.56	18.83		150.0	

10168- CAD	LTE-FDD (SC-FDMA, 50% RB, 1.4 MHz, 64-QAM)	X	4.66	74.00	20,63	3.01	150.0	± 9.6 %
	or serving	Y	2.48	69.25	19.67		150.0	
		ż	4.22	72.96	20.30		150.0	
10169- CAC	LTE-FDD (SC-FDMA, 1 RB, 20 MHz, QPSK)	Х	2.83	68.21	18.52	3.01	150.0	± 9.6 %
		Y	1.98	64.24	17.28		150.0	
		Z	2.57	66.84	17.97		150.0	
10170- CAC	LTE-FDD (SC-FDMA, 1 RB, 20 MHz, 16-QAM)	Х	3.78	73.87	20.84	3.01	150.0	± 9.6 %
		Y	1.95	66.56	18.68		150.0	
40474	1.TE EDD (00 ED)	Z	3.16	71.49	20.02	0.04	150.0	
10171- AAC	LTE-FDD (SC-FDMA, 1 RB, 20 MHz, 64-QAM)	X	3.08	69.63	17.94	3.01	150.0	± 9.6 %
		Y	1.72	64.21	16.34		150.0	
10172	LTE TDD (CC EDMA 4 DD 20 MILE		2.64	67.80	17.26	- 00	150.0	1000
10172- CAC	LTE-TDD (SC-FDMA, 1 RB, 20 MHz, QPSK)	X	5.42	80.62	23.60	6.02	65.0	± 9.6 %
 	-	Y	2.15	69.85	20.42		65.0	
40470	LTC TDD (OO COMA 4 DD 00 M)	Z	4.45_	78.76	23.36	0.00	65.0	1000
10173- CAC	LTE-TDD (SC-FDMA, 1 RB, 20 MHz, 16-QAM)	X	8.97	86.28	23.79	6.02	65.0	± 9.6 %
		Y	2.26	72.00	19.72		65.0	
40474	LTE TOD (OO EDMA 4 DD OO M!!	Z	6.61	83.59	23.38	0.00	65.0	1000
10174- CAC	LTE-TDD (SC-FDMA, 1 RB, 20 MHz, 64-QAM)	X	7.82	83.09	22.18	6.02	65.0	± 9.6 %
		Y	1.97	69.58	18.06	<u> </u>	65.0	
40477	1.TE EDD (00 ED)(1 1 DD 10 10)	Z	5.22	78.89	21.15	0.04	65.0	
10175- CAD	LTE-FDD (SC-FDMA, 1 RB, 10 MHz, QPSK)	X	2.79	67.90	18.26	3.01	150.0	± 9.6 %
		Y	1.97	64.07	17.08		150.0	
		Z	2.54	66.56	17.72		150.0	
10176- CAD	LTE-FDD (SC-FDMA, 1 RB, 10 MHz, 16-QAM)	Х	3.78	73.89	20.85	3.01	150.0	± 9.6 %
		Υ	1.95	66.57	18.69		150.0	
		Z	3.1 <u>6</u>	71.52	20.03	<u> </u>	150.0	
10177- CAF	LTE-FDD (SC-FDMA, 1 RB, 5 MHz, QPSK)	X	2.82	68.06	18.36	3.01	150.0	± 9.6 %
		7	1.98	64.12	17.12		150.0	
		Z	2.56	66.70	17.81		150.0	_
10178- CAD	LTE-FDD (SC-FDMA, 1 RB, 5 MHz, 16-QAM)	X	3.74	73.65	20.71	3.01	150.0	± 9.6 %
		Υ	1.95	66.53	18.65		150.0	
		Z	3.13	71.32	19.91		150.0	
10179- CAD	LTE-FDD (SC-FDMA, 1 RB, 10 MHz, 64-QAM)	×	3.39	71.59	19.23	3.01	150.0	±9.6 %
		Y	1.82	65.39	17.45		150.0	
		Z	2.87	69.52	18.50	200	150.0	1.222
10180- CAD	LTE-FDD (SC-FDMA, 1 RB, 5 MHz, 64-QAM)	X	3.08	69.55	17.88	3.01	150.0	± 9.6 %
		Y	1.72	64.21	16.33	-	150.0	
		Z	2.64	67.75	17.21	1	150.0	
10181- CAC	LTE-FDD (SC-FDMA, 1 RB, 15 MHz, QPSK)	X	2.81	68.04	18.35	3.01	150.0	± 9.6 %
		ļΥ	1.97	64.11	17.12		150.0	1
10182-	LTE-FDD (SC-FDMA, 1 RB, 15 MHz,	X	2.56 3.73	66.68 73.62	17.80 20.70	3.01	150.0 150.0	±9.6 %
CAC	16-QAM)	+-	4.05	CC E4	10.64	 -	150.0	1
	-	Z	1.95 3.13	66.51 71.29	18.64 19.90	 	150.0 150.0	
10183-	LTE-FDD (SC-FDMA, 1 RB, 15 MHz,	 	3.13	69.53	17.87	3.01	150.0	± 9.6 %
AAB	64-QAM)					3.01		2 3.0 /0
	 	Y	1.72	64.19	16.32	 -	150.0	1
		Z	2.64	67.72	17.20		150.0	1

Y 1.98	10184- CAD	LTE-FDD (SC-FDMA, 1 RB, 3 MHz, QPSK)	Х	2.82	68.08	18.37	3.01	150.0	± 9.6 %
LTE-FDD (SC-FDMA, 1 RB, 3 MHz, 16-			+-	1 00	64.40	17 10	 	450.0	
10186- LTE-FDD (SC-FDMA, 1 RB, 3 MHz, 16- X 3.75 73.70 20.74 3.01 150.0 ±9.6							ļ		
Title							3.01		± 9.6 %
Title			Y	1.96	66.56	18.67		150.0	
10186- LTE-FDD (SC-FDMA, 1 RB, 3 MHz, 64- X 3.09 69.80 17.91 3.01 150.0 ±9.61									
10187- CAD CPSK) T. 23 150.0 ± 9.61							3.01		± 9.6 %
Total			Υ	1.73	64.23	16.35		150.0	
10187- CAD OPSK) Y 1,199	_		Z						
10188- CAD				2.83	68.13		3.01		± 9.6 %
10188- LTE-FDD (SC-FDMA, 1 RB, 1.4 MHz, X 3.88 74.41 21.15 3.01 150.0 ±9.61							_	150.0	
CAD 16-QAM	40400	175 500 (0.0 50)						150.0	
AD			1		<u>L</u>		3.01	150.0	± 9.6 %
10189- LTE-FDD (SC-FDMA, 1 RB, 1.4 MHz, AD Y 1.74									
AAD 64-QAM) Y 1.74 64.44 16.55 150.0	10100	LTE EDD (CO EDMA 4 ED							
10193- IEEE 802.11n (HT Greenfield, 6.5 Mbps, X 4.57 66.79 16.35 0.00 150.0 ± 9.63 16.99 16.35 0.00 150.0 ± 9.63 16.99 16.35 0.00 150.0 ± 9.63 16.94 16.94 150.0 150.0 ± 9.63 16.94 16.94 150.0 150.0 ± 9.63 16.94 16.94 150.0 150.0 ± 9.63 16.94 16.9							3.01		± 9.6 %
LEEE 802.11n (HT Greenfield, 6.5 Mbps, BPSK)	_	 							
CAB	10102	IFFE 000 44% (UT O-115 LL O 5 M							
Total		BPSK)					0.00	<u> </u>	± 9.6 %
The color of the		 							
CAB 16-QAM) Y 4.22 68.00 16.68 150.0 £9.63 10195-CAB IEEE 802.11n (HT Greenfield, 65 Mbps, 64-QAM) X 4.79 67.02 16.41 150.0 ±9.63 10195-CAB IEEE 802.11n (HT Mixed, 65 Mbps, 64-QAM) Y 4.23 67.92 16.65 150.0 ±9.63 10196-CAB Y 4.23 66.86 16.37 0.00 150.0 ±9.63 10197-CAB Y 4.11 67.92 16.54 150.0 ±9.63 10197-CAB IEEE 802.11n (HT Mixed, 39 Mbps, 16-Y X 4.76 67.13 16.48 0.00 150.0 ±9.63 10198-CAB IEEE 802.11n (HT Mixed, 65 Mbps, 64-Y X 4.76 67.13 16.48 0.00 150.0 ±9.63 10198-CAB IEEE 802.11n (HT Mixed, 65 Mbps, 64-Y X 4.79 67.15 16.50 0.00 150.0 ±9.63 10219-CAB IEEE 802.11n (HT Mixed, 7.2 Mbps, 64-Y X 4.79 67.91 16.64 150.0 150.0	10194-	IEEE 802 11p /UT Croopfold 20 Mb							
Total Tota							0.00		± 9.6 %
LEEE 802.11n (HT Greenfield, 65 Mbps, X 4.79 67.14 16.49 0.00 150.0 ± 9.6 s 150.0 150.0 150.0 150.0 ± 9.6 s 150.0 150.0 150.0 150.0 150.0		 							
CAB 64-QAM) Y 4.23 67.92 16.65 150.0 10196- CAB BPSK) IEEE 802.11n (HT Mixed, 6.5 Mbps, BPSK) Y 4.11 67.92 16.54 150.0 Z 4.54 66.78 16.30 150.0 10197- CAB GAM) Y 4.23 67.92 16.54 150.0 Y 4.11 67.92 16.54 150.0 IEEE 802.11n (HT Mixed, 39 Mbps, 16- X 4.54 66.78 16.30 150.0 Y 4.23 66.00 16.69 150.0 Y 4.23 66.00 16.69 150.0 Y 4.23 66.00 16.69 150.0 IEEE 802.11n (HT Mixed, 65 Mbps, 64- X 4.79 67.15 16.50 0.00 150.0 ±9.6 9 CAB BPSK) Y 4.22 67.91 16.64 150.0 IEEE 802.11n (HT Mixed, 7.2 Mbps, X 4.53 66.88 16.34 0.00 150.0 ±9.6 9 IEEE 802.11n (HT Mixed, 43.3 Mbps, 16- X 4.76 67.10 16.47 0.00 150.0 ±9.6 9 IEEE 802.11n (HT Mixed, 43.3 Mbps, 16- X 4.76 67.10 16.47 0.00 150.0 ±9.6 9 IEEE 802.11n (HT Mixed, 72.2 Mbps, 64- X 4.71 67.01 16.41 150.0 IEEE 802.11n (HT Mixed, 72.2 Mbps, 64- X 4.76 67.01 16.41 150.0 IEEE 802.11n (HT Mixed, 72.2 Mbps, 64- X 4.76 67.01 16.41 150.0 IEEE 802.11n (HT Mixed, 72.2 Mbps, 64- X 4.76 67.01 16.41 150.0 IEEE 802.11n (HT Mixed, 72.2 Mbps, 64- X 4.80 67.08 16.67 150.0 150.0 ±9.6 9 IEEE 802.11n (HT Mixed, 72.2 Mbps, 64- X 4.80 67.08 16.48 0.00 150.0 ±9.6 9 IEEE 802.11n (HT Mixed, 72.2 Mbps, 64- X 4.80 67.08 16.48 0.00 150.0 ±9.6 9 IEEE 802.11n (HT Mixed, 72.2 Mbps, 64- X 4.80 67.08 16.48 0.00 150.0 ±9.6 9 IEEE 802.11n (HT Mixed, 72.2 Mbps, 64- X 4.80 67.02 16.65 150.0 150.0 ±9.6 9 IEEE 802.11n (HT Mixed, 15 Mbps, X 5.12 67.23 16.57 0.00 150.0 ±9.6 9 IEEE 802.11n (HT Mixed, 15 Mbps, X 5.12 67.23 16.57 0.00 150.0 ±9.6 9	10105	IEEE 002 445 (UT Occupant) OS NE							_
10196-							0.00		± 9.6 %
Total Cab		 							
CAB BPSK) Y 4.11 67.92 16.54 150.0 10197-CAB IEEE 802.11n (HT Mixed, 39 Mbps, 16-QAM) X 4.76 67.13 16.48 0.00 150.0 ± 9.6 9 10198-CAB Y 4.23 68.00 16.69 150.0 ± 9.6 9 10198-CAB IEEE 802.11n (HT Mixed, 65 Mbps, 64-QAM) X 4.79 67.15 16.50 0.00 150.0 ± 9.6 9 10219-CAB IEEE 802.11n (HT Mixed, 7.2 Mbps, BPSK) X 4.74 67.07 16.44 150.0 ± 9.6 9 10220-CAB IEEE 802.11n (HT Mixed, 43.3 Mbps, 16-QAM) X 4.76 67.10 16.58 150.0 ± 9.6 9 10220-CAB IEEE 802.11n (HT Mixed, 43.3 Mbps, 16-QAM) X 4.76 67.10 16.47 0.00 150.0 ± 9.6 9 10221-CAB IEEE 802.11n (HT Mixed, 72.2 Mbps, 64-QAM) X 4.76 67.10 16.47 0.00 150.0 ± 9.6 9 10221-CAB IEEE 802.11n (HT Mixed, 72.2 Mbps, 64-QAM) X 4.76 67.00	10106	IEEE 000 44 - /UTAN - LO ELA							
10197- IEEE 802.11n (HT Mixed, 39 Mbps, 16- X 4.76 67.13 16.48 0.00 150.0 ± 9.6 9							0.00	150.0	± 9.6 %
Total									
CAB QAM) Y 4.23 68.00 16.69 150.0 10198- CAB QAM) IEEE 802.11n (HT Mixed, 65 Mbps, 64- QAM) Y 4.22 67.91 16.64 150.0 Z 4.74 67.07 16.44 150.0 10219- CAB BPSK) Y 4.08 68.06 16.58 150.0 Z 4.49 66.80 16.27 150.0 10220- CAB QAM) Y 4.22 67.91 16.64 150.0 Z 4.74 67.07 16.44 150.0 Y 4.08 68.06 16.58 150.0 Z 4.49 66.80 16.27 150.0 10220- CAB QAM) Y 4.22 67.96 16.67 150.0 Z 4.49 66.80 16.27 150.0 Y 4.22 67.96 16.67 150.0 10221- CAB QAM) Y 4.22 67.96 16.67 150.0 Z 4.71 67.01 16.41 150.0 IEEE 802.11n (HT Mixed, 72.2 Mbps, 64- CAB QAM) Y 4.25 67.92 16.65 150.0 Y 4.25 67.92 16.65 150.0 IEEE 802.11n (HT Mixed, 15 Mbps, 64- CAB QAM) Y 4.25 67.92 16.65 150.0 IEEE 802.11n (HT Mixed, 15 Mbps, 64- CAB BPSK) Y 4.25 67.92 16.65 150.0 IEEE 802.11n (HT Mixed, 15 Mbps, 64- CAB BPSK) Y 4.26 67.00 16.42 150.0 IEEE 802.11n (HT Mixed, 15 Mbps, 64- CAB BPSK) Y 4.26 67.00 16.42 150.0	10107	ICEC 000 44 - /UTAC 100 tr						150.0	
10198- IEEE 802.11n (HT Mixed, 65 Mbps, 64- X 4.79 67.15 16.50 0.00 150.0 ± 9.6 9		QAM)					0.00		± 9.6 %
10198-CAB			-						
CAB QAM) Y 4.22 67.91 16.64 150.0 10219- CAB BPSK) Y 4.08 68.06 16.58 150.0 Y 4.08 66.80 16.27 150.0 IEEE 802.11n (HT Mixed, 43.3 Mbps, 16- X 4.76 67.10 16.47 0.00 150.0 ±9.6 9 Y 4.22 67.96 16.67 150.0 Y 4.22 67.96 16.67 150.0 Y 4.22 67.96 16.67 150.0 Y 4.22 67.96 16.41 150.0 IEEE 802.11n (HT Mixed, 72.2 Mbps, 64- X 4.80 67.08 16.48 0.00 150.0 ±9.6 9 Y 4.25 67.92 16.65 150.0 IEEE 802.11n (HT Mixed, 15 Mbps, X 5.12 67.23 16.57 0.00 150.0 ±9.6 9 Y 4.67 67.48 16.77 150.0	10108	IEEE 900 44m /LIT Missed OF Missed							
10219- CAB BPSK Z 4.74 67.07 16.44 150.0 150.0 ± 9.6 % 16.34 0.00 150.0 ± 9.6 % 16.27 150.0 150.0 150.0 ± 9.6 % 16.27 150.0 16.47 0.00 150.0 ± 9.6 % 16.27 150.0 16.47 0.00 150.0 ± 9.6 % 16.27 150.0 16.47 0.00 150.0 ± 9.6 % 16.27 150.0 16.47 0.00 150.0 ± 9.6 % 16.27 150.0 16.47 0.00 150.0 ± 9.6 % 16.27 150.0 16.47 150.0 16.47 150.0 16.47 150.0 16.47 150.0 16.48 0.00 150.0 ± 9.6 % 16.48 0.00 150.0 ± 9.6 % 16.48 16.48 0.00 150.0 ± 9.6 % 16.48							0.00		± 9.6 %
10219- Ree Rog. 11n (HT Mixed, 7.2 Mbps, BPSK)									
Y 4.08 68.06 16.58 150.0							0.00		± 9.6 %
10220- IEEE 802.11n (HT Mixed, 43.3 Mbps, 16- X 4.76 67.10 16.47 0.00 150.0 ± 9.6 %			 	4.09	68.06	16 50		450.0	
10220- CAB IEEE 802.11n (HT Mixed, 43.3 Mbps, 16- X 4.76 67.10 16.47 0.00 150.0 ± 9.6 9 Y 4.22 67.96 16.67 150.0 Z 4.71 67.01 16.41 150.0 10221- CAB IEEE 802.11n (HT Mixed, 72.2 Mbps, 64- X 4.80 67.08 16.48 0.00 150.0 ± 9.6 9 Y 4.25 67.92 16.65 150.0 Z 4.75 67.00 16.42 150.0 10222- CAB IEEE 802.11n (HT Mixed, 15 Mbps, X 5.12 67.23 16.57 0.00 150.0 ± 9.6 9 Y 4.67 67.48 16.77 150.0									
CAB QAM) Y 4.22 67.96 16.67 150.0 10221- CAB QAM) IEEE 802.11n (HT Mixed, 72.2 Mbps, 64- CAB QAM) Y 4.25 67.92 16.65 150.0 Z 4.75 67.00 16.42 150.0 10222- CAB BPSK) Y 4.67 67.48 16.77 150.0	10220-	IEEE 802.11n (HT Mixed, 43.3 Mbns, 16-					0.00		1000
10221- IEEE 802.11n (HT Mixed, 72.2 Mbps, 64- X 4.80 67.08 16.48 0.00 150.0 ± 9.6 %			<u>.</u>				0.00		± 9.6 %
10221- CAB IEEE 802.11n (HT Mixed, 72.2 Mbps, 64- X 4.80 67.08 16.48 0.00 150.0 ± 9.6 %			-						
Y 4.25 67.92 16.65 150.0 Z 4.75 67.00 16.42 150.0 10222- CAB BPSK) Y 4.67 67.48 16.77 150.0							0.00		± 9.6 %
10222- CAB BPSK) Z 4.75 67.00 16.42 150.0 150.0 2 4.67 67.48 16.77 150.0 150.0			Y	4.25	67.92	16 65		150.0	·
10222- CAB BPSK) X 5.12 67.23 16.57 0.00 150.0 ± 9.6 % Y 4.67 67.48 16.77 150.0									
Y 4.67 67.48 16.77 150.0		IEEE 802.11n (HT Mixed, 15 Mbps, BPSK)					0.00		± 9.6 %
			Y	4.67	67.48	16 77		150 0	
			Ż	5.09	67.14	16.52		150.0	

10223- CAB	IEEE 802.11n (HT Mixed, 90 Mbps, 16-QAM)	X	5.42	67.42	16.68	0.00	150.0	± 9.6 %
		Υ	4.85	67.57	16.77		150.0	
		Z	5.40	67.40	16.67		150.0	<u> </u>
10224- CAB	IEEE 802.11n (HT Mixed, 150 Mbps, 64-QAM)	Х	5.17	67.35	16.56	0.00	150.0	± 9.6 %
		Y	4.71	67.68	16.79		150.0	
		Z	5.13	67.25	16.51		150.0	
10225- CAB	UMTS-FDD (HSPA+)	Х	2.87	66.58	15.73	0.00	150.0	± 9.6 %
		Υ	2.38	67.09	13.98		150.0	
40000	LTG TDD (00 TDL)	Z	2.82	66.38	15.50		150.0	
10226- CAA	LTE-TDD (SC-FDMA, 1 RB, 1.4 MHz, 16-QAM)	X	9.50	87.34	24.24	6.02	65.0	± 9.6 %
		<u> </u>	2.34	72.67	20.10		65.0	
40007	LTE TOD (OO EDIM A DD 4 AAA)	Z	6.98	84.60	23.83		65.0	
10227- CAA	LTE-TDD (SC-FDMA, 1 RB, 1.4 MHz, 64-QAM)	X	8.72	84.77	22.80	6.02	65.0	± 9.6 %
		Y	2.21	71.55	18.95		65.0	
40000	LTE TOD (OC COMA 4 CD 4 4 A ")	Z	6.78	83.00	22.65	0.00	65.0	
10228- CAA	LTE-TDD (SC-FDMA, 1 RB, 1.4 MHz, QPSK)	X	7.70	87.24	26.02	6.02	65.0	± 9.6 %
		Y	2.35	71.63	21.26		65.0	
40000	LIFE TOD (CO EDIAM A DD CAME)	Z	5.43	82.72	24.92	0.00	65.0	-:
10229- CAB	LTE-TDD (SC-FDMA, 1 RB, 3 MHz, 16-QAM)	X	9.03	86.38	23.83	6.02	65.0	± 9.6 %
	<u> </u>	Y	2.27	72.06	19.75		65.0	
40000	LITE TOD (OO FOLIA 4 DD O MILL OA	Z	6.67	83.69	23.42	2.22	65.0	
10230- CAB	LTE-TDD (SC-FDMA, 1 RB, 3 MHz, 64-QAM)	×	8.29	83.90	22.43	6.02	65.0	± 9.6 %
		ΙΥ	2.13	70.90	18.60		65.0	
10001		Z	6.44	82.12	22.26		65.0	
10231- CAB	LTE-TDD (SC-FDMA, 1 RB, 3 MHz, QPSK)	Х	7.38	86.38	25.64	6.02	65.0	± 9.6 %
		Y	2.30	71.12	20.95		65.0	
40000		Z	5.24	81.97	24.56	2.00	65.0	
10232- CAC	LTE-TDD (SC-FDMA, 1 RB, 5 MHz, 16-QAM)	X	9.02	86.36	23.83	6.02	65.0	± 9.6 %
		Y	2.27	72.05	19.75		65.0	
10000		Z	6.65	83.67	23.41		65.0	
10233- CAC	LTE-TDD (SC-FDMA, 1 RB, 5 MHz, 64- QAM)	X	8.28	83.89	22.42	6.02	65.0	± 9.6 %
		Y	2.13	70.87	18.59		65.0	!
10234- CAC	LTE-TDD (SC-FDMA, 1 RB, 5 MHz, QPSK)	X	6.43 7.10	82.09 85.54	22.25 25.23	6.02	65.0 65.0	± 9.6 %
0/10	GR OIT	Y	2.26	70.79	20.68		65.0	
		Ż	5.08	81.30	24.19		65.0	
10235- CAC	LTE-TDD (SC-FDMA, 1 RB, 10 MHz, 16-QAM)	X	9.02	86.38	23.84	6.02	65.0	± 9.6 %
	1	Υ	2.27	72.05	19.76	İ	65.0	
		Z	6.65	83.69	23.42		65.0	
10236- CAC	LTE-TDD (SC-FDMA, 1 RB, 10 MHz, 64-QAM)	Х	8.34	83.99	22.45	6.02	65.0	± 9.6 %
		Υ	2.15	70.97	18.63		65.0	
		Z	6.48	82.21	22.28		65.0	
10237- CAC	LTE-TDD (SC-FDMA, 1 RB, 10 MHz, QPSK)	Х	7.38	86.43	25.66	6.02	65.0	± 9.6 %
		Υ	2.30	71.11	20.95		65.0	
		Z	5.24	82.00	24.57		65.0	
10238- CAC	LTE-TDD (SC-FDMA, 1 RB, 15 MHz, 16-QAM)	Х	9.00	86.33	23.82	6.02	65.0	± 9.6 %
		Υ	2.26	72.03	19.74		65.0	
		Z	6.63	83.64	23.40		65.0	

10240- CAC 10241- CAA 10242- CAA	LTE-TDD (SC-FDMA, 1 RB, 15 MHz, QPSK) LTE-TDD (SC-FDMA, 50% RB, 1.4 MHz,	Y Z X	2.13 6.41 7.36	70.85 82.06	18.59		65.0	
10241- CAA 10242- CAA	QPSK)	Z X	6.41				U.CO	l
10241- CAA 10242- CAA	QPSK)	X		82.06				
10241- CAA 10242- CAA	QPSK)		7.36		22.24		65.0	
10242- CAA	LTE-TDD (SC-FDMA, 50% RB, 1.4 MHz,	Y	_	86.38	25.64	6.02	65.0	± 9.6 %
10242- CAA	LTE-TDD (SC-FDMA, 50% RB, 1.4 MHz,	-	2.30	71.11	20.95		65.0	
10242- CAA	LTE-TDD (SC-FDMA, 50% RB, 1.4 MHz,	Ζ	5.22	81.96	24.56		65.0	
CAA	16-QAM)	X	7.65	78.90	23.86	6.98	65.0	± 9.6 %
CAA		Υ	4.15	74.63	23.03		65.0	
CAA	<u> </u>	Z	6.65	77.23	23.41	· -	65.0	
10243-	LTE-TDD (SC-FDMA, 50% RB, 1.4 MHz, 64-QAM)	X	7.40	78.25	23.51	6.98	65.0	± 9.6 %
10243-		Υ	3.84	73.21	22.33		65.0	
10243-		Z	6.07	75.38	22.52		65.0	
I .	LTE-TDD (SC-FDMA, 50% RB, 1.4 MHz, QPSK)	Х	6.13	75.50	23.22	6.98	65.0	± 9.6 %
		Υ	3.68	71.24	22.18		65.0	
		Ż	5.17	72.72	22.17		65.0	
	LTE-TDD (SC-FDMA, 50% RB, 3 MHz, 16-QAM)	X	4.96	71.78	16.23	3.98	65.0	± 9.6 %
. -		Y	1.47	60.59	6.86		65.0	
		Ž	4.27	70.57	15.63		65.0	
	LTE-TDD (SC-FDMA, 50% RB, 3 MHz, 64-QAM)	X	4.90	71.39	16.01	3.98	65.0	± 9.6 %
	<u> </u>	Υ	1.47	60.48	6.73		65.0	
		Z	4.22	70.14	15.39		65.0	
	LTE-TDD (SC-FDMA, 50% RB, 3 MHz, QPSK)	Х	4.94	75.03	17.94	3.98	65.0	± 9.6 %
		Y	1.46	62.04	8.51		65.0	
		Ż	4.23	73.72	17.40		65.0	
	LTE-TDD (SC-FDMA, 50% RB, 5 MHz, 16-QAM)	X	4.94	72.43	17.57	3.98	65.0	± 9.6 %
		Υ	2.10	63.24	9.90		65.0	
		ż	4.38	71.34	17.07		65.0	
	LTE-TDD (SC-FDMA, 50% RB, 5 MHz, 64-QAM)	X	4.96	72.03	17.39	3.98	65.0	± 9.6 %
		Y	2.10	62.93	9.72		65.0	
		Z	4.40	70.92	16.87		65.0	
	LTE-TDD (SC-FDMA, 50% RB, 5 MHz, QPSK)	X	6.07	78.35	20.13	3.98	65.0	± 9.6 %
	<u> </u>	Υ	2.33	67.19	12.94	_	65.0	_
	· -	Z	5.28	77.21	19.80		65.0	
	LTE-TDD (SC-FDMA, 50% RB, 10 MHz, 16-QAM)	X	5.95	75.24	20.37	3.98	65.0	± 9.6 %
		Υ	3.82	70.93	16.95		65.0	-
		Z	5.33	74.14	20.02		65.0	
	LTE-TDD (SC-FDMA, 50% RB, 10 MHz, 64-QAM)	×	5.69	73.28	19.20	3.98	65.0	± 9.6 %
	·	Υ	3.45	68.36	15.25		65.0	-
-		Z	5.13	72.25	18.83	-	65.0	1
	LTE-TDD (SC-FDMA, 50% RB, 10 MHz, QPSK)	X	6.58	78.88	21.28	3.98	65.0	± 9.6 %
		Y	4.11	75.12	18.99		65.0	
		Ż	5.80	77.80	21.07		65.0	
	LTE-TDD (SC-FDMA, 50% RB, 15 MHz, 16-QAM)	×	5.80	72.65	19.29	3.98	65.0	± 9.6 %
		Υ	4.01	69.64	16.98		65.0	
		Z	5.29	71.67	18.98		65.0	
	LTE-TDD (SC-FDMA, 50% RB, 15 MHz, 64-QAM)	x	6.17	73.58	20.02	3.98	65.0	± 9.6 %
	my	Υ	4.31	70.68	17.76		65.0	
		Z	5.63	72.60	19.71		65.0	

10255- CAC	LTE-TDD (SC-FDMA, 50% RB, 15 MHz, QPSK)	Х	6.29	76.23	20.52	3.98	65.0	± 9.6 %
		ΙΥ	4.41	74.27	19.43		65.0	
		Z	5.67	75.30	20.34		65.0	
10256- CAA	LTE-TDD (SC-FDMA, 100% RB, 1.4 MHz, 16-QAM)	X	3.88	68.28	13.63	3.98	65.0	± 9.6 %
		Y	1.05	58.86	4.54		65.0	
		Ž	3.28	66.95	12.85		65.0	
10257- CAA	LTE-TDD (SC-FDMA, 100% RB, 1.4 MHz, 64-QAM)	X	3.85	67.85	13.35	3.98	65.0	± 9.6 %
		Y	1.05	58.75	4.36		65.0	
		Z	3.25	66.51	12.54		65.0	
10258- CAA	LTE-TDD (SC-FDMA, 100% RB, 1.4 MHz, QPSK)	Х	3.78	70.85	15.35	3.98	65.0	± 9.6 %
		Υ	1.11	60.00	5.99		65.0	
		Z	3.18	69.35	14.58	_	65.0	
10259- CAB	LTE-TDD (SC-FDMA, 100% RB, 3 MHz, 16-QAM)	Х	5.33	73.49	18.59	3.98	65.0	± 9.6 %
	<u> </u>	Υ	2.60	65.55	12,14		65.0	
		Z	4.76	72.43	18.16		65.0	
10260- CAB	LTE-TDD (SC-FDMA, 100% RB, 3 MHz, 64-QAM)	Х	5.38	73.29	18.52	3.98	65.0	± 9.6 %
		Υ	2.62	65.36	12.01		65.0	
		Z	4.80	72.23	18.08		65.0	
10261- CAB	LTE-TDD (SC-FDMA, 100% RB, 3 MHz, QPSK)	Х	6.02	77.89	20.37	3.98	65.0	± 9.6 %
-		Y	2.87	69.70	14.96		65.0	
		Z	5.26	76.76	20.06		65.0	
10262- CAC	LTE-TDD (SC-FDMA, 100% RB, 5 MHz, 16-QAM)	Х	5.94	75.19	20.32	3.98	65.0	± 9.6 %
		Y	3.80	70.83	16.88		65.0	1
		Z	5.32	74.09	19.98		65.0	
10263- CAC	LTE-TDD (SC-FDMA, 100% RB, 5 MHz, 64-QAM)	Х	5.68	73.26	19.19	3.98	65.0	± 9.6 %
		Y	3.45	68.35	15.24		65.0	
		Z	5.12	72.23	18.82		65.0	
10264- CAC	LTE-TDD (SC-FDMA, 100% RB, 5 MHz, QPSK)	X	6.52	78.70	21.19	3.98	65.0	± 9.6 %
		Y	4.06	74.89	18.86		65.0	
		Z	5.75	77.62	20.97		65.0	
10265- CAC	LTE-TDD (SC-FDMA, 100% RB, 10 MHz, 16-QAM)	Х	5.92	73.14	19.52	3.98	65.0	± 9.6 %
		Υ	4.14	70.23	17.64		65.0	
		Z	5.38	72.12	19.20		65.0	
10266- CAC	LTE-TDD (SC-FDMA, 100% RB, 10 MHz, 64-QAM)	Х	6.31	74.13	20.31	3.98	65.0	± 9.6 %
		Y	4.49	71.50	18.60		65.0	
		Z	5.75	73.12	20.02		65.0	
10267- CAC	LTE-TDD (SC-FDMA, 100% RB, 10 MHz, QPSK)	X	6.54	76.70	20.49	3.98	65.0	± 9.6 %
		Υ	4.64	75.05	19.89		65.0	ļ
		Z	5.90	75.83	20.35		65.0	
10268- CAC	LTE-TDD (SC-FDMA, 100% RB, 15 MHz, 16-QAM)	X	6.58	73,24	19.99	3.98	65.0	± 9.6 %
		Υ	4.89	71.06	18.92	1	65.0	
		Z	6.05	72.29	19.72		65.0	
10269- CAC	LTE-TDD (SC-FDMA, 100% RB, 15 MHz, 64-QAM)	Х	6.56	72.88	19.90	3.98	65.0	± 9.6 %
	1	Y	4.96	70.94	18.86		65.0	
		Z	6.05	71.95	19.63		65.0	
10270- CAC	LTE-TDD (SC-FDMA, 100% RB, 15 MHz, QPSK)	X	6.52	74.64	19.85	3.98	65.0	± 9.6 %
		Y	4.97	73.67	19.72		65.0	
-		Z	5.98	73.87	19.71		65.0	

10274- CAB	UMTS-FDD (HSUPA, Subtest 5, 3GPP Rel8.10)	Х	2.66	67.03	15.70	0.00	150.0	± 9.6 %
CAB	Relo. 10)	-	0.24	CO FF	44.00		4500	
	 	Z	2.34 2.62	68.55 66.83	14.63 15.48		150.0	
10275- CAB	UMTS-FDD (HSUPA, Subtest 5, 3GPP Rel8.4)	X	1.75	69.41	16.56	0.00	150.0 150.0	± 9.6 %
		Υ	2.02	74.91	18.12		150.0	
		Z	1.67	68.59	16.06		150.0	
10277- CAA	PHS (QPSK)	X	2.57	62.13	7.82	9.03	50.0	± 9.6 %
		Υ	1.60	59.68	4.94		50.0	
		Z	2.26	61.44	7.11		50.0	
10278- CAA	PHS (QPSK, BW 884MHz, Rolloff 0.5)	Х	4.26	69.41	14.02	9.03	50.0	± 9.6 %
		Υ	2.29	61.84	7.55		50.0	
		Z	3.87	68.64	13.41		50.0	
10279- CAA	PHS (QPSK, BW 884MHz, Rolloff 0.38)	×	4.37	69.66	14.18	9.03	50.0	± 9.6 %
		Y	2.31	61.88	7.61		50.0	
10000	001110000 001 001	Z	3.97	68.90	13.58		50.0	
10290- AAB	CDMA2000, RC1, SO55, Full Rate	Х	1.85	72.31	15.88	0.00	150.0	± 9.6 %
		Υ	0.36	60.00	5.29		150.0	
10001	0001140000 0000 0000 0000	Z	1.58	70.17	14.63		150.0	
10291- AAB	CDMA2000, RC3, SO55, Full Rate	Х	1.02	68.88	14.36	0.00	150.0	± 9.6 %
		Υ	0.28	60.00	5.31		150.0	
10000		Z	0.90	67.15	13.20		150.0	
10292- AAB	CDMA2000, RC3, SO32, Full Rate	Х	1.80	77.95	18.61	0.00	150.0	± 9.6 %
		Υ	0.38	62.69	7.21		150.0	
		Z	1.39	74.03	16.69		150.0	
10293- AAB	CDMA2000, RC3, SO3, Full Rate	×	5.83	95.82	25.10	0.00	150.0	± 9.6 %
		Υ	100.00	107.50	20.43		150.0	
		Z	3.54	87.74	22.15		150.0	
10295- AAB	CDMA2000, RC1, SO3, 1/8th Rate 25 fr.	Х	7.34	78.85	20.80	9.03	50.0	± 9.6 %
		Υ	17.07	85.10	19.02		50.0	
		Z	7.80	80.40	21.29		50.0	
10297- AAB	LTE-FDD (SC-FDMA, 50% RB, 20 MHz, QPSK)	X	2.92	70.76	17.30	0.00	150.0	± 9.6 %
		Ý	2.60	72.27	18.25		150.0	
		Z	2.80	70.10	16.98		150.0	
10298- AAC	LTE-FDD (SC-FDMA, 50% RB, 3 MHz, QPSK)	Х	1.81	69.98	15.49	0.00	150.0	± 9.6 %
		Υ	0.52	60.00	6.04		150.0	
10299-	LTE-FDD (SC-FDMA, 50% RB, 3 MHz,	Z X	1.63 2.47	68.52 68.97	14.51 14.03	0.00	150.0 150.0	±9.6 %
AAC	16-QAM)	 , -	L			<u> </u>	1	
		Y	0.58	60.00	4.73	<u></u>	150.0	
10200	LTC CDD (CO CDMA CON DD O AU)	Z	2.10	67.38	13.05	0.00	150.0	
10300- _AAC	LTE-FDD (SC-FDMA, 50% RB, 3 MHz, 64-QAM)	X	1.87	64.64	11.20	0.00	150.0	±9.6 %
		Y	0.56	60.00	4.04		150.0	
10301- AAA	IEEE 802.16e WiMAX (29:18, 5ms,	Z X	1.64 4.64	63.62 64.99	10.41 17.32	4.17	150.0 50.0	± 9.6 %
~~~	10MHz, QPSK, PUSC)	Y	3.97	66.09	16.87	<del> </del>	50.0	
	<u> </u>	Z	4.63	65.19	17.38	<del> </del>	50.0	1
10302- AAA	IEEE 802.16e WIMAX (29:18, 5ms, 10MHz, QPSK, PUSC, 3 CTRL symbols)	X	5.19	65.93	18.20	4.96	50.0	± 9.6 %
-	Tomitz, Grott, 1 000, 0 0 (INE symbols)	Y	4.41	66.55	17.60	-	50.0	<del>                                     </del>
	<del>                                     </del>	Z	5.08	65.68	18.02			<del> </del>
		1 4	1 0.00	1 00.00	10.02	<u> </u>	50.0	L

IEEE 802.16e WIMAX (31:15, 5ms,	X	4.95	65.59	18.05	4.96	50.0	± 9.6 %
TOMINE, OTODIVI, FUSC)	$+$ $\downarrow$ $\downarrow$	4.06	66.60	17 10		50.0	<u> </u>
<del></del>							
IEEE 802.16e WiMAX (29:18, 5ms, 10MHz, 64QAM, PUSC)	X	4.75	65.47	17.56	4.17	50.0	± 9.6 %
	Y	4.05	66.34	16.93		50.0	
IEEE 802.16e WiMAX (31:15, 10ms, 10MHz, 64QAM, PUSC, 15 symbols)	X	4.49	67.73	19.78	6.02	35.0	± 9.6 %
	Y	3.71	67.28	16.67		35.0	<u>_</u>
	Ζ	4.28	66.94	19.23		35.0	
IEEE 802.16e WIMAX (29:18, 10ms, 10MHz, 64QAM, PUSC, 18 symbols)		4.75	66.48	19.22	6.02	35.0	± 9.6 %
<u> </u>						35.0	
ļ. <u></u>							
IEEE 802.16e WIMAX (29:18, 10ms, 10MHz, QPSK, PUSC, 18 symbols)					6.02		± 9.6 %
IFFE 000 40. NOV. 105 15 15					<u></u>		
IEEE 802.16e WiMAX (29:18, 10ms, 10MHz, 16QAM, PUSC)					6.02		± 9.6 %
LEEE OOG 40 MANAY (CO. 10. 10.							
10MHz, 16QAM, AMC 2x3, 18 symbols)					6.02		± 9.6 %
10MHz, QPSK, AMC 2x3, 18 symbols)					6.02		± 9.6 %
ļ. <u> </u>							
LTE-FDD (SC-FDMA, 100% RB, 15 MHz, QPSK)					0.00		± 9.6 %
iDEN 1:3					6.99		± 9.6 %
iDEN 1:6					10.00		± 9.6 %
I							
Mbps, 96pc duty cycle)					0.17		± 9.6 %
TIPE 000 44 - WIPE 0 4 OUI- /EDD					0.47		1000
OFDM, 6 Mbps, 96pc duty cycle)					0.17		± 9.6 %
<del> </del>							
ICCE 900 110 WICLE OH- (OCDM 6	-				0.47		4069/
Mbps, 96pc duty cycle)					0.17		± 9.6 %
ļ. <del></del>							<del> </del>
IEEE 802.11ac WiFi (20MHz, 64-QAM,	X	4.56	66.65	16.32	0.00	150.0	± 9.6 %
Japo duty Cycle)	<del>                                     </del>	4.00	67.65	16.48		150.0	+
+	Z	4.69	67.06	16.40		150.0	<del>                                     </del>
		5.44	67.31	16.60	0.00	150.0	± 9.6 %
IEEE 802.11ac WiFi (40MHz, 64-QAM,	X	5.44	07.01	10.00		10010	
IEEE 802.11ac WiFi (40MHz, 64-QAM, 99pc duty cycle)	Y	4.84	67.31	16.60		150.0	
	IEEE 802.16e WiMAX (29:18, 5ms, 10MHz, 64QAM, PUSC)  IEEE 802.16e WiMAX (31:15, 10ms, 10MHz, 64QAM, PUSC, 15 symbols)  IEEE 802.16e WiMAX (29:18, 10ms, 10MHz, 64QAM, PUSC, 18 symbols)  IEEE 802.16e WiMAX (29:18, 10ms, 10MHz, QPSK, PUSC, 18 symbols)  IEEE 802.16e WiMAX (29:18, 10ms, 10MHz, 16QAM, PUSC)  IEEE 802.16e WiMAX (29:18, 10ms, 10MHz, 16QAM, AMC 2x3, 18 symbols)  IEEE 802.16e WiMAX (29:18, 10ms, 10MHz, QPSK, AMC 2x3, 18 symbols)  IEEE 802.16e WiMAX (29:18, 10ms, 10MHz, QPSK, AMC 2x3, 18 symbols)  IEEE 802.16e WiMAX (29:18, 10ms, 10MHz, QPSK, AMC 2x3, 18 symbols)  IEEE 802.16e WiMAX (29:18, 10ms, 10MHz, QPSK, AMC 2x3, 18 symbols)  IEEE 802.16e WiMAX (29:18, 10ms, 10MHz, QPSK, AMC 2x3, 18 symbols)	10MHz, 64QAM, PUSC)	10MHz, 64QAM, PUSC)	10MHz, 64QAM, PUSC)	10MHz, 64QAM, PUSC)	10MHz, 64QAM, PUSC)	10MHz, 64QAM, PUSC)

AAC 99pc duty cycle)  10403- AAB  10404- AAB  10406- AAB  10410- AAB  10415- AAA  IEEE 802.11g WiFi 2.4 GHz (DSSS, Mbps, 99pc duty cycle)  10417- AAA  10417- AAA  10418- AAA  10418- AAA  IEEE 802.11g WiFi 2.4 GHz (DSSS, Mbps, 99pc duty cycle)  10418- AAA  10419- AAA  IEEE 802.11g WiFi 2.4 GHz (DSSS, Mbps, 99pc duty cycle)  10418- AAA  IEEE 802.11g WiFi 2.4 GHz (DSSS, Mbps, 99pc duty cycle)  10419- AAA  IEEE 802.11g WiFi 2.4 GHz (DSSS, Mbps, 99pc duty cycle)  10419- AAA  IEEE 802.11g WiFi 2.4 GHz (DSSS, Mbps, 99pc duty cycle, Lot preambule)  10420- AAA  IEEE 802.11g WiFi 2.4 GHz (DSSS, Mbps, 99pc duty cycle, Shpreambule)  10421- AAA  IEEE 802.11g WiFi 2.4 GHz (DSSS, Mbps, 99pc duty cycle, Shpreambule)  10422- AAA  IEEE 802.11n (HT Greenfield, 7.2 MBPSK)  IEEE 802.11n (HT Greenfield, 43.3 Mbps, 16-QAM)	M, X	5.69	67.61	16.60	0.00	150.0	± 9.6 %
10404- AAB  10406- AAB  10410- AAB  10410- AAB  10415- AAA  10416- AAA  10416- AAA  10416- AAA  10416- AAA  10416- AAA  10416- AAA  10417- AAA  10417- AAA  10417- AAA  10418- AAA  10418- AAA  10418- AAA  10418- AAA  10419- 10419- AAA  10419- AAA  10419- AAA  10419- AAA  10419- AAA  10419- AAA  10419- AAA  10419- AAA  10419- AAA  10419- AAA  10419- AAA  10419- AAA  10419- AAA  10419- AAA  10419- AAA  10419- AAA  10419- AAA  10419- AAA  10419- AAA  10419- AAA  10419- AAA  10419- AAA  10419- AAA  10419- AAA  10419- AAA  10419- AAA  10419- AAA  10419- AAA  10419- AAA  10419- AAA  10419- AAA  10419- AAA  10419- AAA  10419- AAA  10419- AAA  10419- AAA  10419- AAA  10419- AAA  10419- AAA  10419- AAA  10419- AAA  10419- AAA  10419- AAA  10419- AAA  10419- AAA  10419- AAA  10419- AAA  10419- AAA  10419- AAA  10419- AAA  10419- AAA  10419- AAA  10419- AAA  10419- AAA  10419- AAA  10419- AAA  10419- AAA  10419- AAA  10419- AAA  10419- AAA  10419- AAA  10419- AAA  10419- AAA  10419- AAA  10419- AAA  10419- AAA  10419- AAA  10419- AAA  10419- AAA  10419- AAA  10419- AAA  10419- AAA  10419- AAA  10419- AAA  10419- AAA  10419- AAA  10419- AAA  10419- AAA  10419- AAA  10419- AAA  10419- AAA  10419- AAA  10419- AAA  10419- AAA  10419- AAA  10419- AAA  10419- AAA  10419- AAA  10419- AAA  10419- AAA  10419- AAA  10419- AAA  10419- AAA  10419- AAA  10419- AAA  10419- AAA  10419- AAA  10419- AAA  10419- AAA  10419- AAA  10419- AAA  10419- AAA  10419- AAA  10419- AAA  10419- AAA  10419- AAA  10419- AAA  10419- AAA  10419- AAA  10419- AAA  10419- AAA  10419- AAA  10419- AAA  10419- AAA  10419- AAA  10419- AAA  10419- AAA  10419- AAA  10419- AAA  10419- AAA  10419- AAA  10419- AAA  10419- AAA  10419- AAA  10419- AAA  10419- AAA  10419- AAA  10419- AAA  10419- AAA  10419- AAA  10419- AAA  10419- AAA  10419- AAA  10419- AAA  10419- AAA  10419- AAA  10419- AAA  10419- AAA  10419- AAA  10419- AAA  10419- AAA  10419- AAA  10419- AAA  10419- AAA  10419- AAA  10419- AAA  10419- AAA  10419- AAA  10419- AAA  10419- AAA  10419- AAA  10419- AAA	Ŷ	5.24	67.76	16.80	i	150.0	
10404- AAB  10404- AAB  10406- AAB  10410- AAB  10410- AAB  10415- AAA  10416- AAA  10416- AAA  10416- AAA  10416- AAA  10417- AAA  10417- AAA  10417- AAA  10418- AAA  10418- AAA  10418- AAA  10419- AAA  10419- AAA  10419- AAA  10419- AAA  10419- AAA  10419- AAA  10419- AAA  10419- AAA  10419- AAA  10419- AAA  10419- AAA  10419- AAA  10419- AAA  10419- AAA  10419- AAA  10419- AAA  10419- AAA  10419- AAA  10419- AAA  10419- AAA  10419- AAA  10419- AAA  10419- AAA  10419- AAA  10419- AAA  10419- AAA  10419- AAA  10419- AAA  10419- AAA  10419- AAA  10419- AAA  10419- AAA  10419- AAA  10419- AAA  10419- AAA  10419- AAA  10419- AAA  10419- AAA  10419- AAA  10419- AAA  10419- AAA  10419- AAA  10419- AAA  10419- AAA  10419- AAA  10419- AAA  10419- AAA  10419- AAA  10419- AAA  10419- AAA  10419- AAA  10419- AAA  10419- AAA  10419- AAA  10419- AAA  10419- AAA  10419- AAA  10419- AAA  10419- AAA  10419- AAA  10419- AAA  10419- AAA  10419- AAA  10419- AAA  10419- AAA  10419- AAA  10419- AAA  10419- AAA  10419- AAA  10419- AAA  10419- AAA  10419- AAA  10419- AAA  10419- AAA  10419- AAA  10419- AAA  10419- AAA  10419- AAA  10419- AAA  10419- AAA  10419- AAA  10419- AAA  10419- AAA  10419- AAA  10419- AAA  10419- AAA  10419- AAA  10419- AAA  10419- AAA  10419- AAA  10419- AAA  10419- AAA  10419- AAA  10419- AAA  10419- AAA  10419- AAA  10419- AAA  10419- AAA  10419- AAA  10419- AAA  10419- AAA  10419- AAA  10419- AAA  10419- AAA  10419- AAA  10419- AAA  10419- AAA  10419- AAA  10419- AAA  10419- AAA  10419- AAA  10419- AAA  10419- AAA  10419- AAA  10419- AAA  10419- AAA  10419- AAA  10419- AAA  10419- AAA  10419- AAA  10419- AAA  10419- AAA  10419- AAA  10419- AAA  10419- AAA  10419- AAA  10419- AAA  10419- AAA  10419- AAA  10419- AAA  10419- AAA  10419- AAA  10419- AAA  10419- AAA  10419- AAA  10419- AAA  10419- AAA  10419- AAA  10419- AAA  10419- AAA  10419- AAA  10419- AAA  10419- AAA  10419- AAA  10419- AAA  10419- AAA  10419- AAA  10419- AAA  10419- AAA  10419- AAA  10419- AAA  10419- AAA  10419- AAA  10419- AAA  10419-	Z	5.65	67.50	16.56		150.0	
10406- AAB  10410- AAB  10410- AAB  104110- AAB  10415- AAA  10415- AAA  10416- AAA  10416- AAA  10417- AAA  10417- AAA  10418- AAA  10418- AAA  10418- AAA  10418- AAA  10418- AAA  10418- AAA  10418- AAA  10418- AAA  10418- AAA  10418- AAA  10418- AAA  10418- AAA  10418- AAA  10418- AAA  10418- AAA  10418- AAA  10418- AAA  10419- AAA  10420- AAA  10420- AAA  10421- AAA  10421- AAA  10422- AAA  10423- AAA  10423- AAA  10424- AAA  10424- AAA  10424- AAA  10425- IEEE 802.11n (HT Greenfield, 72.2 Mbps, 64-QAM)  10425- IEEE 802.11n (HT Greenfield, 72.2 Mbps, 64-QAM)	X	1.85	72.31	15.88	0.00	115.0	± 9.6 %
10406- AAB  10410- AAB  10410- AAB  10415- AAA  10416- AAA  10416- AAA  10417- AAA  10417- AAA  10418- AAA  10418- AAA  10419- AAA  10419- AAA  10419- AAA  10419- AAA  10422- AAA  10423- AAA  10423- AAA  10424- AAA  10425- IEEE 802.11n (HT Greenfield, 72.2 Mbps, 64-QAM)  10425- IEEE 802.11n (HT Greenfield, 72.2 Mbps, 64-QAM)  10425- IEEE 802.11n (HT Greenfield, 72.2 Mbps, 64-QAM)	Y	0.36	60.00	5.29		115.0	
10406- AAB  10410- AAB  10410- AAB  10415- AAA  10416- AAA  10416- AAA  10417- AAA  10417- AAA  10418- AAA  10418- AAA  10419- AAA  10419- AAA  10419- AAA  10419- AAA  10422- AAA  10423- AAA  10423- AAA  10424- AAA  10425- IEEE 802.11n (HT Greenfield, 72.2 Mbps, 64-QAM)  10425- IEEE 802.11n (HT Greenfield, 72.2 Mbps, 64-QAM)  10425- IEEE 802.11n (HT Greenfield, 72.2 Mbps, 64-QAM)	Z	1.58	70.17	14.63		115.0	
AAB Rate  10410- AAB LTE-TDD (SC-FDMA, 1 RB, 10 MHz QPSK, UL Subframe=2,3,4,7,8,9)  10415- AAA IEEE 802.11b WiFi 2.4 GHz (DSSS, Mbps, 99pc duty cycle)  10416- AAA OFDM, 6 Mbps, 99pc duty cycle)  10417- AAA IEEE 802.11g WiFi 2.4 GHz (OFDM, Mbps, 99pc duty cycle)  10418- AAA OFDM, 6 Mbps, 99pc duty cycle, Lor preambule)  10419- AAA IEEE 802.11g WiFi 2.4 GHz (DSSS- OFDM, 6 Mbps, 99pc duty cycle, Lor preambule)  10422- AAA IEEE 802.11n (HT Greenfield, 7.2 M BPSK)  10423- AAA Mbps, 16-QAM)  10424- AAA IEEE 802.11n (HT Greenfield, 72.2 Mbps, 64-QAM)	X	1.85	72.31	15.88	0.00	115.0	± 9.6 %
AAB Rate  10410- AAB LTE-TDD (SC-FDMA, 1 RB, 10 MHz QPSK, UL Subframe=2,3,4,7,8,9)  10415- AAA IEEE 802.11b WiFi 2.4 GHz (DSSS, Mbps, 99pc duty cycle)  10416- AAA OFDM, 6 Mbps, 99pc duty cycle)  10417- AAA IEEE 802.11g WiFi 2.4 GHz (OFDM, Mbps, 99pc duty cycle)  10418- AAA OFDM, 6 Mbps, 99pc duty cycle, Lor preambule)  10419- AAA IEEE 802.11g WiFi 2.4 GHz (DSSS- OFDM, 6 Mbps, 99pc duty cycle, Lor preambule)  10422- AAA IEEE 802.11n (HT Greenfield, 7.2 M BPSK)  10423- AAA Mbps, 16-QAM)  10424- AAA IEEE 802.11n (HT Greenfield, 72.2 Mbps, 64-QAM)	Y	0.36	60.00	5.29		115.0	
AAB Rate  10410- AAB LTE-TDD (SC-FDMA, 1 RB, 10 MHz QPSK, UL Subframe=2,3,4,7,8,9)  10415- AAA IEEE 802.11b WiFi 2.4 GHz (DSSS, Mbps, 99pc duty cycle)  10416- AAA OFDM, 6 Mbps, 99pc duty cycle)  10417- AAA IEEE 802.11g WiFi 2.4 GHz (OFDM, Mbps, 99pc duty cycle)  10418- AAA OFDM, 6 Mbps, 99pc duty cycle, Lor preambule)  10419- AAA IEEE 802.11g WiFi 2.4 GHz (DSSS- OFDM, 6 Mbps, 99pc duty cycle, Lor preambule)  10422- AAA IEEE 802.11n (HT Greenfield, 7.2 M BPSK)  10423- AAA Mbps, 16-QAM)  10424- AAA IEEE 802.11n (HT Greenfield, 72.2 Mbps, 64-QAM)	Z	1.58	70.17	14.63		115.0	
AAB QPSK, UL Subframe=2,3,4,7,8,9)  10415- IEEE 802.11b WiFi 2.4 GHz (DSSS, Mbps, 99pc duty cycle)  10416- AAA IEEE 802.11g WiFi 2.4 GHz (ERP-OFDM, 6 Mbps, 99pc duty cycle)  10417- AAA IEEE 802.11a/h WiFi 5 GHz (OFDM, Mbps, 99pc duty cycle)  10418- AAA OFDM, 6 Mbps, 99pc duty cycle, Lorpreambule)  10419- AAA IEEE 802.11g WiFi 2.4 GHz (DSSS-OFDM, 6 Mbps, 99pc duty cycle, Lorpreambule)  10420- AAA IEEE 802.11n (HT Greenfield, 7.2 MBPSK)  10423- AAA IEEE 802.11n (HT Greenfield, 43.3 Mbps, 16-QAM)  10424- AAA IEEE 802.11n (HT Greenfield, 72.2 Mbps, 64-QAM)		53.12	115.17	29.24	0.00	100.0	± 9.6 %
AAB QPSK, UL Subframe=2,3,4,7,8,9)  10415- IEEE 802.11b WiFi 2.4 GHz (DSSS, Mbps, 99pc duty cycle)  10416- AAA IEEE 802.11g WiFi 2.4 GHz (ERP-OFDM, 6 Mbps, 99pc duty cycle)  10417- AAA IEEE 802.11a/h WiFi 5 GHz (OFDM, Mbps, 99pc duty cycle)  10418- AAA OFDM, 6 Mbps, 99pc duty cycle, Lorpreambule)  10419- AAA IEEE 802.11g WiFi 2.4 GHz (DSSS-OFDM, 6 Mbps, 99pc duty cycle, Lorpreambule)  10420- AAA IEEE 802.11n (HT Greenfield, 7.2 MBPSK)  10423- AAA IEEE 802.11n (HT Greenfield, 43.3 Mbps, 16-QAM)  10424- AAA IEEE 802.11n (HT Greenfield, 72.2 Mbps, 64-QAM)	Y	100.00	124.65	27.76		100.0	
AAB QPSK, UL Subframe=2,3,4,7,8,9)  10415- IEEE 802.11b WiFi 2.4 GHz (DSSS, Mbps, 99pc duty cycle)  10416- AAA IEEE 802.11g WiFi 2.4 GHz (ERP-OFDM, 6 Mbps, 99pc duty cycle)  10417- AAA IEEE 802.11a/h WiFi 5 GHz (OFDM, Mbps, 99pc duty cycle)  10418- AAA OFDM, 6 Mbps, 99pc duty cycle, Lorpreambule)  10419- AAA IEEE 802.11g WiFi 2.4 GHz (DSSS-OFDM, 6 Mbps, 99pc duty cycle, Lorpreambule)  10420- AAA IEEE 802.11n (HT Greenfield, 7.2 MBPSK)  10423- AAA IEEE 802.11n (HT Greenfield, 43.3 Mbps, 16-QAM)  10424- AAA IEEE 802.11n (HT Greenfield, 72.2 Mbps, 64-QAM)	Z	28.83	109.13	27.97		100.0	
AAA Mbps, 99pc duty cycle)  10416- AAA IEEE 802.11g WiFi 2.4 GHz (ERP-OFDM, 6 Mbps, 99pc duty cycle)  10417- AAA Mbps, 99pc duty cycle)  10418- AAA IEEE 802.11g WiFi 2.4 GHz (DSSS-OFDM, 6 Mbps, 99pc duty cycle, Lorpreambule)  10419- AAA IEEE 802.11g WiFi 2.4 GHz (DSSS-OFDM, 6 Mbps, 99pc duty cycle, Shipreambule)  10420- AAA IEEE 802.11n (HT Greenfield, 7.2 MBPSK)  10423- AAA IEEE 802.11n (HT Greenfield, 43.3 Mbps, 16-QAM)  10424- AAA IEEE 802.11n (HT Greenfield, 72.2 Mbps, 64-QAM)		6.68	83.50	19.17	3.23	80.0	± 9.6 %
AAA Mbps, 99pc duty cycle)  10416- AAA IEEE 802.11g WiFi 2.4 GHz (ERP-OFDM, 6 Mbps, 99pc duty cycle)  10417- AAA Mbps, 99pc duty cycle)  10418- AAA IEEE 802.11g WiFi 2.4 GHz (DSSS-OFDM, 6 Mbps, 99pc duty cycle, Lorpreambule)  10419- AAA IEEE 802.11g WiFi 2.4 GHz (DSSS-OFDM, 6 Mbps, 99pc duty cycle, Shipreambule)  10420- AAA IEEE 802.11n (HT Greenfield, 7.2 MBPSK)  10423- AAA IEEE 802.11n (HT Greenfield, 43.3 Mbps, 16-QAM)  10424- AAA IEEE 802.11n (HT Greenfield, 72.2 Mbps, 64-QAM)	_ Y	1.37	73.33	16.57		80.0	
AAA Mbps, 99pc duty cycle)  10416- AAA IEEE 802.11g WiFi 2.4 GHz (ERP-OFDM, 6 Mbps, 99pc duty cycle)  10417- AAA Mbps, 99pc duty cycle)  10418- AAA IEEE 802.11g WiFi 2.4 GHz (DSSS-OFDM, 6 Mbps, 99pc duty cycle, Lorpreambule)  10419- AAA IEEE 802.11g WiFi 2.4 GHz (DSSS-OFDM, 6 Mbps, 99pc duty cycle, Shpreambule)  10422- AAA IEEE 802.11n (HT Greenfield, 7.2 MBPSK)  10423- AAA IEEE 802.11n (HT Greenfield, 43.3 Mbps, 16-QAM)  10424- AAA IEEE 802.11n (HT Greenfield, 72.2 Mbps, 64-QAM)	Z	5.13	82.70	19.33		80.0	
AAA OFDM, 6 Mbps, 99pc duty cycle)  10417- AAA IEEE 802.11a/h WiFi 5 GHz (OFDM, Mbps, 99pc duty cycle)  10418- AAA OFDM, 6 Mbps, 99pc duty cycle, Lorpreambule)  10419- AAA IEEE 802.11g WiFi 2.4 GHz (DSSSOFDM, 6 Mbps, 99pc duty cycle, Lorpreambule)  10420- AAA IEEE 802.11n (HT Greenfield, 7.2 MBPSK)  10423- AAA IEEE 802.11n (HT Greenfield, 43.3 Mbps, 16-QAM)  10424- AAA IEEE 802.11n (HT Greenfield, 72.2 Mbps, 64-QAM)		1.04	63.68	15.36	0.00	150.0	± 9.6 %
AAA OFDM, 6 Mbps, 99pc duty cycle)  10417- AAA IEEE 802.11a/h WiFi 5 GHz (OFDM, Mbps, 99pc duty cycle)  10418- AAA OFDM, 6 Mbps, 99pc duty cycle, Lorpreambule)  10419- AAA IEEE 802.11g WiFi 2.4 GHz (DSSSOFDM, 6 Mbps, 99pc duty cycle, Lorpreambule)  10420- AAA IEEE 802.11n (HT Greenfield, 7.2 MBPSK)  10423- AAA IEEE 802.11n (HT Greenfield, 43.3 Mbps, 16-QAM)  10424- AAA IEEE 802.11n (HT Greenfield, 72.2 Mbps, 64-QAM)	Y	1.11	65.66	16.32		150.0	
AAA OFDM, 6 Mbps, 99pc duty cycle)  10417- AAA IEEE 802.11a/h WiFi 5 GHz (OFDM, Mbps, 99pc duty cycle)  10418- AAA OFDM, 6 Mbps, 99pc duty cycle, Lorpreambule)  10419- AAA IEEE 802.11g WiFi 2.4 GHz (DSSSOFDM, 6 Mbps, 99pc duty cycle, Shpreambule)  10422- AAA IEEE 802.11n (HT Greenfield, 7.2 MBPSK)  10423- AAA IEEE 802.11n (HT Greenfield, 43.3 Mbps, 16-QAM)  10424- AAA IEEE 802.11n (HT Greenfield, 72.2 Mbps, 64-QAM)	Z	1.04	63.32	15.03		150.0	
AAA Mbps, 99pc duty cycle)  10418- AAA IEEE 802.11g WiFi 2.4 GHz (DSSS-OFDM, 6 Mbps, 99pc duty cycle, Lorpreambule)  10419- AAA IEEE 802.11g WiFi 2.4 GHz (DSSS-OFDM, 6 Mbps, 99pc duty cycle, Shipreambule)  10422- AAA IEEE 802.11n (HT Greenfield, 7.2 MBPSK)  10423- AAA IEEE 802.11n (HT Greenfield, 43.3 Mbps, 16-QAM)  10424- AAA IEEE 802.11n (HT Greenfield, 72.2 Mbps, 64-QAM)	X	4.58	66.83	16.42	0.00	150.0	± 9.6 %
AAA Mbps, 99pc duty cycle)  10418- AAA IEEE 802.11g WiFi 2.4 GHz (DSSS-OFDM, 6 Mbps, 99pc duty cycle, Lorpreambule)  10419- AAA IEEE 802.11g WiFi 2.4 GHz (DSSS-OFDM, 6 Mbps, 99pc duty cycle, Shipreambule)  10422- AAA IEEE 802.11n (HT Greenfield, 7.2 MBPSK)  10423- AAA IEEE 802.11n (HT Greenfield, 43.3 Mbps, 16-QAM)  10424- AAA IEEE 802.11n (HT Greenfield, 72.2 Mbps, 64-QAM)	Y	4.11	67.78	16.58		150.0	
AAA Mbps, 99pc duty cycle)  10418- AAA IEEE 802.11g WiFi 2.4 GHz (DSSS-OFDM, 6 Mbps, 99pc duty cycle, Lorpreambule)  10419- AAA IEEE 802.11g WiFi 2.4 GHz (DSSS-OFDM, 6 Mbps, 99pc duty cycle, Shipreambule)  10422- AAA IEEE 802.11n (HT Greenfield, 7.2 MBPSK)  10423- AAA IEEE 802.11n (HT Greenfield, 43.3 Mbps, 16-QAM)  10424- AAA IEEE 802.11n (HT Greenfield, 72.2 Mbps, 64-QAM)	Z	4.54	66.76	16.35		150.0	
AAA OFDM, 6 Mbps, 99pc duty cycle, Lorpreambule)  10419- IEEE 802.11g WiFi 2.4 GHz (DSSS-OFDM, 6 Mbps, 99pc duty cycle, Shipreambule)  10422- AAA IEEE 802.11n (HT Greenfield, 7.2 MBPSK)  10423- AAA IEEE 802.11n (HT Greenfield, 43.3 Mbps, 16-QAM)  10424- AAA IEEE 802.11n (HT Greenfield, 72.2 Mbps, 64-QAM)		4.58	66.83	16.42	0.00	150.0	± 9.6 %
AAA OFDM, 6 Mbps, 99pc duty cycle, Lorpreambule)  10419- IEEE 802.11g WiFi 2.4 GHz (DSSS-OFDM, 6 Mbps, 99pc duty cycle, Shipreambule)  10422- AAA IEEE 802.11n (HT Greenfield, 7.2 MBPSK)  10423- AAA IEEE 802.11n (HT Greenfield, 43.3 Mbps, 16-QAM)  10424- AAA IEEE 802.11n (HT Greenfield, 72.2 Mbps, 64-QAM)	Y	4.11	67.78	16.58		150.0	
AAA OFDM, 6 Mbps, 99pc duty cycle, Lorpreambule)  10419- IEEE 802.11g WiFi 2.4 GHz (DSSS-OFDM, 6 Mbps, 99pc duty cycle, Shipreambule)  10422- AAA IEEE 802.11n (HT Greenfield, 7.2 MBPSK)  10423- AAA IEEE 802.11n (HT Greenfield, 43.3 Mbps, 16-QAM)  10424- AAA IEEE 802.11n (HT Greenfield, 72.2 Mbps, 64-QAM)	Z	4.54	66.76	16.35		150.0	
AAA OFDM, 6 Mbps, 99pc duty cycle, Shipreambule)  10422- IEEE 802.11n (HT Greenfield, 7.2 MBPSK)  10423- IEEE 802.11n (HT Greenfield, 43.3 Mbps, 16-QAM)  10424- AAA IEEE 802.11n (HT Greenfield, 72.2 Mbps, 64-QAM)  10425- IEEE 802.11n (HT Greenfield, 15 Mt	ng	4.57	67.00	16.44	0.00	150.0	± 9.6 %
AAA OFDM, 6 Mbps, 99pc duty cycle, Shipreambule)  10422- IEEE 802.11n (HT Greenfield, 7.2 MBPSK)  10423- IEEE 802.11n (HT Greenfield, 43.3 Mbps, 16-QAM)  10424- AAA IEEE 802.11n (HT Greenfield, 72.2 Mbps, 64-QAM)  10425- IEEE 802.11n (HT Greenfield, 15 Mt	Y	4.09	68.01	16.69		150.0	
AAA OFDM, 6 Mbps, 99pc duty cycle, Shipreambule)  10422- IEEE 802.11n (HT Greenfield, 7.2 MBPSK)  10423- IEEE 802.11n (HT Greenfield, 43.3 Mbps, 16-QAM)  10424- AAA IEEE 802.11n (HT Greenfield, 72.2 Mbps, 64-QAM)  10425- IEEE 802.11n (HT Greenfield, 15 Mt	Z	4.53	66.93	16.39	_	150.0	
AAA BPSK)  10423- IEEE 802.11n (HT Greenfield, 43.3 Mbps, 16-QAM)  10424- AAA IEEE 802.11n (HT Greenfield, 72.2 Mbps, 64-QAM)  10425- IEEE 802.11n (HT Greenfield, 15 Mt	X	4.59	66.94	16.44	0.00	150.0	± 9.6 %
AAA BPSK)  10423- IEEE 802.11n (HT Greenfield, 43.3 Mbps, 16-QAM)  10424- AAA IEEE 802.11n (HT Greenfield, 72.2 Mbps, 64-QAM)  10425- IEEE 802.11n (HT Greenfield, 15 Mt	Y	4.11	67.93	16.65		150.0	
AAA BPSK)  10423- IEEE 802.11n (HT Greenfield, 43.3 Mbps, 16-QAM)  10424- AAA IEEE 802.11n (HT Greenfield, 72.2 Mbps, 64-QAM)  10425- IEEE 802.11n (HT Greenfield, 15 Mt	Z	4.55	66.87	16.38		150.0	
AAA Mbps, 16-QAM)  10424- IEEE 802.11n (HT Greenfield, 72.2 AAA Mbps, 64-QAM)  10425- IEEE 802.11n (HT Greenfield, 15 Mt	bps, X	4.71	66.93	16.45	0.00	150.0	± 9.6 %
AAA Mbps, 16-QAM)  10424- IEEE 802.11n (HT Greenfield, 72.2 AAA Mbps, 64-QAM)  10425- IEEE 802.11n (HT Greenfield, 15 Mt	Υ	4.19	67.82	16.64		150.0	
AAA Mbps, 16-QAM)  10424- IEEE 802.11n (HT Greenfield, 72.2 AAA Mbps, 64-QAM)  10425- IEEE 802.11n (HT Greenfield, 15 Mt	Z	4.66	66.86	16.39		150.0	_
AAA Mbps, 64-QAM)  10425- IEEE 802.11n (HT Greenfield, 15 Mb	Х	4.87	67.25	16.56	0.00	150.0	± 9.6 %
AAA Mbps, 64-QAM)  10425- IEEE 802.11n (HT Greenfield, 15 Mb	Υ	4.27	68.04	16.70		150.0	
AAA Mbps, 64-QAM)  10425- IEEE 802.11n (HT Greenfield, 15 Mb	Z	4.82	67.16	16.50		150.0	
,	Х	4.79	67.20	16.54	0.00	150.0	± 9.6 %
,	Υ	4.21	67.94	16.67		150.0	L
,	Z	4.74	67.12	16.47		150.0	
	. ,	5.39	67.48	16.69	0.00	150.0	± 9.6 %
	Y	4.86	67.72	16.85		150.0	
	Z	5.35	67.38	16.64		150.0	
10426- IEEE 802.11n (HT Greenfield, 90 Mt 16-QAM)		5.40	67.51	16.70	0.00	150.0	±9.6 %
	Υ	4.89	67.85	16.91		150.0	
	Z	5.37	67.47	16.68		150.0	-

10427- AAA	IEEE 802.11n (HT Greenfield, 150 Mbps, 64-QAM)	x	5.41	67.49	16.68	0.00	150.0	± 9.6 %
	o r squarij	Y	4.87	67.71	16.83		150.0	
		Z	5.37	67.41	16.64			
10430- AAA	LTE-FDD (OFDMA, 5 MHz, E-TM 3.1)	X	4.48	71.93	18.89	0.00	150.0 150.0	± 9.6 %
		Υ	5.16	77.88	19.19		150.0	
		Z	4.43	71.96	18.79		150.0	
10431- AAA	LTE-FDD (OFDMA, 10 MHz, E-TM 3.1)	X	4.27	67.46	16.46	0.00	150.0	± 9.6 %
_		Υ	3.63	68.54	16.11	1	150.0	
		Z	4.21	67.36	16.35		150.0	
10432- <u>A</u> AA	LTE-FDD (OFDMA, 15 MHz, E-TM 3.1)	Х	4.56	67.28	16.50	0.00	150.0	± 9.6 %
		Υ	3.98	68.25	16.55		150.0	
	·	Z	4.51	67.19	16.43		150.0	
10433- AAA	LTE-FDD (OFDMA, 20 MHz, E-TM 3.1)	Х	4.81	67.24	16.56	0.00	150.0	± 9.6 %
		Y	4.24	68.00	16.70		150.0	
40424	W CDMA (DO Tank No. 1) 4 CA DDC(1)	Z	4.76	67.15	16.49	0.00	150.0	
10434- AAA	W-CDMA (BS Test Model 1, 64 DPCH)	X	4.67	73.09	18.99	0.00	150.0	± 9.6 %
	-	Y	4.20	74.62	16.81		150.0	
10/25	LTE-TDD (SC-FDMA, 1 RB, 20 MHz,	Z	4.61	73.09	18.84	0.00	150.0	1000
10435- AAB	QPSK, UL Subframe=2,3,4,7,8,9)	X	6.37	82.80 72.76	18.90 16.26	3.23	80.0	± 9.6 %
	-	Z	1.33				80.0	
10447- AAA	LTE-FDD (OFDMA, 5 MHz, E-TM 3.1, Clipping 44%)	X	4.91 3.58	82.00 67.63	19.05 15.88	0.00	80.0 150.0	± 9.6 %
7501	Onpping 4470)	Y	2.52	66.35	12.95		150.0	
·		ż	3.50	67.43	15.64		150.0	
10448- AAA	LTE-FDD (OFDMA, 10 MHz, E-TM 3.1, Clippin 44%)	X	4.11	67.25	16.33	0.00	150.0	± 9.6 %
		Υ	3.54	68.41	16.05		150.0	
		Z	4.05	67.14	16.22		150.0	
10449- AAA	LTE-FDD (OFDMA, 15 MHz, E-TM 3.1, Cliping 44%)	Х	4.38	67.12	16.41	0.00	150.0	± 9.6 %
	,	Y	3.87	68.13	16.50		150.0	
		Z	4.33	67.03	16.33		150.0	
10450- AAA	LTE-FDD (OFDMA, 20 MHz, E-TM 3.1, Clipping 44%)	Х	4.57	67.02	16.42	0.00	150.0	± 9.6 %
		Υ	4.09	67.80	16.59		150.0	
		Z	4.53	66.93	16.35		150.0	
10451- AAA	W-CDMA (BS Test Model 1, 64 DPCH, Clipping 44%)	Х	3.49	67.88	15.53	0.00	150.0	± 9.6 %
		Y	2.00	64.08	10.79		150.0	
		Z	3.38	67.58	15.21		150.0	
10456- AAA	IEEE 802.11ac WiFi (160MHz, 64-QAM, 99pc duty cycle)	X	6.26	68.00	16.81	0.00	150.0	± 9.6 %
		Υ	6.16	68.95	17.43		150.0	
40427	LINTO FOR (CO LIGORA)	Z	6.24	67.94	16.79	0.00	150.0	1000
10457- AAA	UMTS-FDD (DC-HSDPA)	X	3.82	65.46	16.13	0.00	150.0	± 9.6 %
	<del> </del>	Y	3.61	66.92	16.42		150.0	
10458- AAA	CDMA2000 (1xEV-DO, Rev. B, 2 carriers)	X	3.81 3.29	65.40 67.12	16.06 14.89	0.00	150.0 150.0	± 9.6 %
7070	- Currioral	Y	1.44	60.53	7.42	<del>                                     </del>	150.0	
<u> </u>	+	<del>  ż</del>	3.18	66.78	14.49		150.0	
10459- AAA	CDMA2000 (1xEV-DO, Rev. B, 3 carriers)	X	4.43	65.51	15.86	0.00	150.0	± 9.6 %
		Y	2.62	61.35	10.29		150.0	

10460- AAA	UMTS-FDD (WCDMA, AMR)	X	1.04	71.02	17.96	0.00	150.0	± 9.6 %
	<del>                                     </del>	Υ	1.96	84.00	22.92		150.0	
		Z	0.97	69.34	16.98		150.0	<del>                                     </del>
10461- AAA	LTE-TDD (SC-FDMA, 1 RB, 1.4 MHz, QPSK, UL Subframe=2,3,4,7,8,9)	X	3.48	77.15	17.91	3.29	80.0	± 9.6 %
		Υ	0.97	69.25	15.91		80.0	
		Z	2.58	75.48	17.77		80.0	
10462- AAA	LTE-TDD (SC-FDMA, 1 RB, 1.4 MHz, 16-QAM, UL Subframe=2,3,4,7,8,9)	X	1.03	60.33	8.14	3.23	80.0	± 9.6 %
			0.21	55.42	3.53		80.0	
10463- AAA	LTE-TDD (SC-FDMA, 1 RB, 1.4 MHz, 64-QAM, UL Subframe=2,3,4,7,8,9)	X	0.84 1.01	60.00 60.00	7.93 7.51	3.23	80.0 80.0	± 9.6 %
	5 : 6 mj 52 565 mm 2 2 51 11 15 15 1	Υ	28.36	203.22	3.05		80.0	
-		Ż	0.86	60.00	7.39		80.0	
10464- AAA	LTE-TDD (SC-FDMA, 1 RB, 3 MHz, QPSK, UL Subframe=2,3,4,7,8,9)	Х	2.64	73.32	15.98	3.23	80.0	± 9.6 %
		Υ	0.75	66.12	13.77		80.0	
<u></u>		Z	2.03	72.11	15.91		80.0	
10465- AAA	LTE-TDD (SC-FDMA, 1 RB, 3 MHz, 16- QAM, UL Subframe=2,3,4,7,8,9)	Х	0.99	60.00	7.91	3.23	80.0	± 9.6 %
		Υ	29.96	194.97	5.15		80.0	
		_Z	0.84	60.00	7.86		80.0	
10466- AAA	LTE-TDD (SC-FDMA, 1 RB, 3 MHz, 64- QAM, UL Subframe=2,3,4,7,8,9)	×	1.01	60.00	7.46	3.23	80.0	± 9.6 %
		Y	30.98	196.96	1.83		80.0	
40407	175 700 (00 5011) 4 00 5 140	Z	0.86	60.00	7.34		80.0	
10467- AAB	LTE-TDD (SC-FDMA, 1 RB, 5 MHz, QPSK, UL Subframe=2,3,4,7,8,9)	X	2.77	73.96	16.25	3.23	80.0	± 9.6 %
		Υ	0.77	66.65	14.10		80.0	
40.100		Ζ	2.12	72.73	16.19		80.0	
10468- AAB	LTE-TDD (SC-FDMA, 1 RB, 5 MHz, 16- QAM, UL Subframe=2,3,4,7,8,9)	×	0.99	60.08	7.96	3.23	80.0	± 9.6 %
_		Υ	0.21	55.39	3.50		80.0	
		Z	0.84	60.00	7.88		80.0	
10469- AAB	LTE-TDD (SC-FDMA, 1 RB, 5 MHz, 64- QAM, UL Subframe=2,3,4,7,8,9)	Х	1.01	60.00	7.46	3.23	80.0	± 9.6 %
		Υ	30.66	197.41	1.31		80.0	
40470	1.75 700 100 50111 1 100 100 100 100 100 100 1	Z	0.86	60.00	7.34		80.0	
10470- AAB	LTE-TDD (SC-FDMA, 1 RB, 10 MHz, QPSK, UL Subframe=2,3,4,7,8,9)	Х	2.76	73.94	16.23	3.23	80.0	± 9.6 %
	· <del> </del>	Υ	0.77	66.67	14.10		80.0	
10471-	LTE-TDD (SC-FDMA, 1 RB, 10 MHz, 16-	X	2.11 0.99	72.72 60.05	7.93	3.23	80.0 80.0	± 9.6 %
AAB	QAM, UL Subframe=2,3,4,7,8,9)	.,	00.5:	400 10			<u> </u>	ļ
		Y	29.34	196.18	6.49	<u> </u>	80.0	<del>                                     </del>
10472- AAB	LTE-TDD (SC-FDMA, 1 RB, 10 MHz, 64- QAM, UL Subframe=2,3,4,7,8,9)	X	0.84 1.01	60.00	7.87 7.45	3.23	80.0	± 9.6 %
	= = = = = = = = = = = = = = = = = = = =	Υ	30.49	197.73	1.27		80.0	<del> </del>
		Z	0.86	60.00	7.33	ļ	80.0	<del>                                     </del>
10473- AAB	LTE-TDD (SC-FDMA, 1 RB, 15 MHz, QPSK, UL Subframe=2,3,4,7,8,9)	Х	2.76	73.90	16.22	3.23	80.0	± 9.6 %
		Υ	0.77	66.63	14.08		80.0	-
		Z	2.11	72.69	16.16		80.0	
10474- AAB	LTE-TDD (SC-FDMA, 1 RB, 15 MHz, 16-QAM, UL Subframe=2,3,4,7,8,9)	Х	0.99	60.03	7.93	3.23	80.0	± 9.6 %
		_ Y	29.25	196.25	6.42		80.0	
		Z	0.84	60.00	7.87		80.0	
10475- AAB	LTE-TDD (SC-FDMA, 1 RB, 15 MHz, 64- QAM, UL Subframe=2,3,4,7,8,9)	Х	1.01	60.00	7.45	3.23	80.0	± 9.6 %
		Υ	30.47	197.62	1.42		80.0	
		Ζ	0.86	60.00	7.33		80.0	

10477- AAB	LTE-TDD (SC-FDMA, 1 RB, 20 MHz, 16- QAM, UL Subframe=2,3,4,7,8,9)	Х	0.98	60.00	7.89	3.23	80.0	± 9.6 %
		Υ	29.49	195.72	5.56		80.0	
		Z	0.84	60.00	7.84		80.0	
10478- AAB	LTE-TDD (SC-FDMA, 1 RB, 20 MHz, 64- QAM, UL Subframe=2,3,4,7,8,9)	Х	1.01	60.00	7.44	3.23	80.0	± 9.6 %
_		Υ	30.62	197.39	1.80		80.0	
		Z	0.86	60.00	7.32		80.0	
10479- AAA	LTE-TDD (SC-FDMA, 50% RB, 1.4 MHz, QPSK, UL Subframe=2,3,4,7,8,9)	X	3.88	74.90	18.39	3.23	80.0	± 9.6 %
_		Υ	2.49	77.92	19.26		80.0	
40400	LITE TOP (OO FOLK)	Z	3.49	74.59	18.40		80.0	
10480- AAA	LTE-TDD (SC-FDMA, 50% RB, 1.4 MHz, 16-QAM, UL Subframe=2,3,4,7,8,9)	Х	3.37	69.78	14.78	3.23	80.0	± 9.6 %
	<del></del>	1	0.68	60.27	8.31		80.0	<u> </u>
40404	LTE TOD (OO EDMA 500) DD 4 4 AUG	Z	2.92	69.11	14.47		80.0	
10481- AAA	LTE-TDD (SC-FDMA, 50% RB, 1.4 MHz, 64-QAM, UL Subframe=2,3,4,7,8,9)	Х	2.92	67.65	13.55	3.23	80.0	± 9.6 %
		Υ	0.66	60.00	7.51		80.0	
40400	LITE TOD (OO FOLKS FOR DO OAT)	Z	2.50	66.84	13.14		80.0	
10482- _AAA	LTE-TDD (SC-FDMA, 50% RB, 3 MHz, QPSK, UL Subframe=2,3,4,7,8,9)	X	2.52	68.86	15.13	2.23	80.0	± 9.6 %
			0.83	60.00	6.91		80.0	
40400	LITE TOD (OC COMA COM DD CAN)	Z	2.14	67.39	14.41		80.0	
10483- AAA	LTE-TDD (SC-FDMA, 50% RB, 3 MHz, 16-QAM, UL Subframe=2,3,4,7,8,9)	X	2.86	67.07	13.71	2.23	80.0	± 9.6 %
	-	\	1.05	60.00	5.62		80.0	
10101	LTC TDD (OO CD) (A SON DD O LIN	Z	2.44	65.81	13.01		80.0	
10484- AAA	LTE-TDD (SC-FDMA, 50% RB, 3 MHz, 64-QAM, UL Subframe=2,3,4,7,8,9)	X	2.80	66.60	13.51	2.23	80.0	± 9.6 %
		Υ	1.07	60.00	5.60		80.0	
		Z	2.40	65.34	12.79		80.0	
10485- AAB	LTE-TDD (SC-FDMA, 50% RB, 5 MHz, QPSK, UL Subframe=2,3,4,7,8,9)	Х	2.96	70.85	16.91	2.23	80.0	± 9.6 %
		Υ	1.17	62.58	10.56	<u> </u>	80.0	
		Z	2.58	69.54	16.39		80.0	
10486- AAB	LTE-TDD (SC-FDMA, 50% RB, 5 MHz, 16-QAM, UL Subframe=2,3,4,7,8,9)	X	2.96	67.72	15.13	2.23	80.0	± 9.6 %
		Υ	1.13	60.00	7.87		80.0	
		Z	2.66	66.76	14.61		80.0	
10487- AAB	LTE-TDD (SC-FDMA, 50% RB, 5 MHz, 64-QAM, UL Subframe=2,3,4,7,8,9)	Х	2.97	67.43	14.99	2.23	0.08	± 9.6 %
		Υ	1.16	60.00	7.81		80.0	
		Z	2.67	66.49	14.47		80.0	
10488- AAB	LTE-TDD (SC-FDMA, 50% RB, 10 MHz, QPSK, UL Subframe=2,3,4,7,8,9)	Х	3.38	70.90	17.67	2.23	80.0	± 9.6 %
		Υ	2.25	69.00	16.17		80.0	ļ. <u>.</u>
		Z	3.02	69.76	17.29		80.0	
10489- AAB	LTE-TDD (SC-FDMA, 50% RB, 10 MHz, 16-QAM, UL Subframe=2,3,4,7,8,9)	X	3.39	68.12	16.57	2.23	80.0	± 9.6 %
		Υ	2.32	66.16	14.18		80.0	
		Z	3.13	67.37	16.26		80.0	
10490- AAB	LTE-TDD (SC-FDMA, 50% RB, 10 MHz, 64-QAM, UL Subframe=2,3,4,7,8,9)	X	3.49	68.02	16.54	2.23	80.08	± 9.6 %
		Y	2.33	65.79	13.96		80.0	1
	1	Z	3.23	67.30	16.25		80.0	
10491- AAB	LTE-TDD (SC-FDMA, 50% RB, 15 MHz, QPSK, UL Subframe=2,3,4,7,8,9)	Х	3.68	69.90	17.42	2.23	80.0	± 9.6 %
		Υ	2.62	68.57	16.67	ļ. <u>.</u> .	80.0	
		Z	3.36	68.97	17.13	<u> </u>	80.0	
10492- AAB	LTE-TDD (SC-FDMA, 50% RB, 15 MHz, 16-QAM, UL Subframe=2,3,4,7,8,9)	X	3.77	67.68	16.72	2.23	80.0	± 9.6 %
		Υ	2.84	66.78	15.53		80.0	
		Z	3.53	67.02	16.47		80.0	

10402	LITE TOD (CO EDMA EON DD 45 MIL	1 7 1	0.04	07.50	40.70	0.00	000	
10493- AAB	LTE-TDD (SC-FDMA, 50% RB, 15 MHz, 64-QAM, UL Subframe=2,3,4,7,8,9)	×	3.84	67.59	16.70	2.23	80.0	± 9.6 %
		Y	2.87	66.60	15.40		80.0	
		Z	3.60	66.95	16.45		80.0	
10494- AAB	LTE-TDD (SC-FDMA, 50% RB, 20 MHz, QPSK, UL Subframe=2,3,4,7,8,9)	Х	3.93	71.14	17.78	2.23	80.0	±9.6 %
		Υ	2.77	69.47	17.23		80.0	
		Z	3.56	70.11	17.48		80.0	
10495- AAB	LTE-TDD (SC-FDMA, 50% RB, 20 MHz, 16-QAM, UL Subframe=2,3,4,7,8,9)	Х	3.80	68.03	16.89	2.23	80.0	± 9.6 %
		Υ	2.91	67.12	16.06		80.0	
		Z	3.55	67.32	16.64		80.0	
10496- AAB	LTE-TDD (SC-FDMA, 50% RB, 20 MHz, 64-QAM, UL Subframe=2,3,4,7,8,9)	Х	3.89	67.83	16.85	2.23	80.0	± 9.6 %
		Y	2.99	66.99	16.00		80.0	
		Ζ	3.64	67.16	16.61		80.0	
10497- AAA	LTE-TDD (SC-FDMA, 100% RB, 1.4 MHz, QPSK, UL Subframe=2,3,4,7,8,9)	×	1.81	64.83	12.37	2.23	80.0	± 9.6 %
		Υ	0.97	60.00	4.80		80.0	
		Z	1.52	63.38	11.47		80.0	
10498- AAA	LTE-TDD (SC-FDMA, 100% RB, 1.4 MHz, 16-QAM, UL Subframe=2,3,4,7,8,9)	X	1.56	60.98	9.46	2.23	80.0	±9.6 %
	·	Υ	19.60	209.65	15.97		80.0	
		Z	1.35	60.00	8.64		80.0	
10499- AAA	LTE-TDD (SC-FDMA, 100% RB, 1.4 MHz, 64-QAM, UL Subframe=2,3,4,7,8,9)	X	1.53	60.58	9.11	2.23	80.0	± 9.6 %
		Υ	17.31	229.94	5.52		80.0	
		Z	1.37	60.00	8.51		80.0	i
10500- AAA	LTE-TDD (SC-FDMA, 100% RB, 3 MHz, QPSK, UL Subframe=2,3,4,7,8,9)	Х	3.10	70.67	17.16	2.23	80.0	± 9.6 %
		Υ	1.60	65.48	12.91		80.0	
		Z	2.73	69.49	16.71		80.0	
10501- AAA	LTE-TDD (SC-FDMA, 100% RB, 3 MHz, 16-QAM, UL Subframe=2,3,4,7,8,9)	Х	3.16	67.97	15.73	2.23	80.0	± 9.6 %
		Υ	1.34	60.72	9.33		80.0	
	<u> </u>	Z	2.88	67.15	15.31		80.0	
10502- AAA	LTE-TDD (SC-FDMA, 100% RB, 3 MHz, 64-QAM, UL Subframe=2,3,4,7,8,9)	X	3.22	67.87	15.63	2,23	80.0	± 9.6 %
		Υ	1.33	60.43	9.07		80.0	
		Z	2.93	67.06	15.21		80.0	
10503- AAB	LTE-TDD (SC-FDMA, 100% RB, 5 MHz, QPSK, UL Subframe=2,3,4,7,8,9)	X	3.34	70.72	17.57	2.23	80.0	±9.6 %
		Υ	2.22	68.78	16.06		80.0	
		Z	2.98	69.59	17.20		80.0	
10504- AAB	LTE-TDD (SC-FDMA, 100% RB, 5 MHz, 16-QAM, UL Subframe=2,3,4,7,8,9)	Х	3.37	68.03	16.51	2.23	80.0	± 9.6 %
		ΙY	2.30	66.01	14.09		80.0	
		Z	3,11	67.28	16.20		80.0	
10505- AAB	LTE-TDD (SC-FDMA, 100% RB, 5 MHz, 64-QAM, UL Subframe=2,3,4,7,8,9)	X	3.47	67.93	16.49	2.23	80.0	± 9.6 %
		Υ	2.31	65.66	13.87		80.0	
		Z	3.21	67.21	16.19		80.0	
10506- AAB	LTE-TDD (SC-FDMA, 100% RB, 10 MHz, QPSK, UL Subframe=2,3,4,7,8,9)	Х	3.90	71.01	17.71	2.23	80.0	± 9.6 %
		Υ	2.75	69.34	17.15		80.0	ļ
		Z	3.53	69.98	17.41		80.0	
10507- AAB	LTE-TDD (SC-FDMA, 100% RB, 10 MHz, 16-QAM, UL Subframe=2,3,4,7,8,9)	×	3.78	67.97	16.85	2.23	80.0	± 9.6 %
		_		+	+	<del></del> -		+
		Y	2.90	67.04	16.01		80.0	

10508- AAB	LTE-TDD (SC-FDMA, 100% RB, 10 MHz, 64-QAM, UL Subframe=2,3,4,7,8,9)	X	3.87	67.76	16.81	2.23	80.0	± 9.6 %
		Υ	2.97	66.90	15.95		80.0	
		Ζ	3.63	67.09	16.57		80.0	
10509- AAB	LTE-TDD (SC-FDMA, 100% RB, 15 MHz, QPSK, UL Subframe=2,3,4,7,8,9)	X	4.29	70.13	17.39	2.23	80.0	± 9.6 %
		Y	3.19	68.68	17.10		80.0	
		Z	3.96	69.31	17.16		80.0	
10510- AAB	LTE-TDD (SC-FDMA, 100% RB, 15 MHz, 16-QAM, UL Subframe=2,3,4,7,8,9)	X	4.29	67.87	16.94	2.23	80.0	± 9.6 %
		Υ	3.35	66.74	16.37		80.0	
40544	1 = = = = = = = = = = = = = = = = = = =	Z	4.04	67.22	16.73		80.0	
10511- AAB	LTE-TDD (SC-FDMA, 100% RB, 15 MHz, 64-QAM, UL Subframe=2,3,4,7,8,9)	X	4.35	67.67	16.90	2.23	80.0	± 9.6 %
		Υ	3.43	66.67	16.35		80.0	
		Z	4.11	67.05	16.70		80.0	
10512- AAB	LTE-TDD (SC-FDMA, 100% RB, 20 MHz, QPSK, UL Subframe=2,3,4,7,8,9)	Х	4.41	71.37	17.74	2.23	80.0	± 9.6 %
<u> </u>		Y	3.20	69.31	17.29		80.0	
	·	Z	4.03	70.41	17.47		80.0	
10513- AAB	LTE-TDD (SC-FDMA, 100% RB, 20 MHz, 16-QAM, UL Subframe=2,3,4,7,8,9)	×	4.17	68.08	17.01	2.23	80.0	± 9.6 %
		Υ	3.27	66.70	16.44		80.0	
		Z	3.92	67.38	16.78		80.0	
10514- AAB	LTE-TDD (SC-FDMA, 100% RB, 20 MHz, 64-QAM, UL Subframe=2,3,4,7,8,9)	X	4.20	67.73	16.93	2.23	80.0	± 9.6 %
		Υ	3.34	66.53	16.38		80.0	
		Z	3.96	67.07	16.71		80.0	
10515- AAA	IEEE 802.11b WiFi 2.4 GHz (DSSS, 2 Mbps, 99pc duty cycle)	X	1.01	63.92	15.46	0.00	150.0	± 9.6 %
		Y	1.07	66.05	16.52		150.0	
:	1555	Z	1.00	63.52	15.11		150.0	. 5.0.0/
10516- AAA	IEEE 802.11b WiFi 2.4 GHz (DSSS, 5.5 Mbps, 99pc duty cycle)	X	0.80	76.03	20.57	0.00	150.0	± 9.6 %
		Y	1.63	90.26	26.95		150.0	
10517-	IEEE 000 445 MEE: 0 4 OU - (DCCC 44	Z	0.67	72.14	18.59	0.00	150.0 150.0	1000
AAA	IEEE 802.11b WiFi 2.4 GHz (DSSS, 11 Mbps, 99pc duty cycle)		0.88	66.52 69.72	16.52 18.29	0.00	150.0	± 9.6 %
_		Z	0.86	65.67	15.91		150.0	
10518- AAA	IEEE 802.11a/h WiFi 5 GHz (OFDM, 9 Mbps, 99pc duty cycle)	X	4.57	66.91	16.40	0.00	150.0	± 9.6 %
· ·		Υ	4.10	67.98	16.63		150.0	
		Z	4.53	66.84	16.34		150.0	
10519- AAA	IEEE 802.11a/h WiFi 5 GHz (OFDM, 12 Mbps, 99pc duty cycle)	Х	4.75	67.14	16.51	0.00	150.0	± 9.6 %
		Υ	4.20	68.09	16.69		150.0	
		Z	4.70	67.05	16.44		150.0	
10520- AAA	IEEE 802.11a/h WiFi 5 GHz (OFDM, 18 Mbps, 99pc duty cycle)	X	4.61	67.11	16.44	0.00	150.0	± 9.6 %
	<del> </del>	Y	4.07	67.97	16.60		150.0 150.0	
10521- AAA	IEEE 802.11a/h WiFi 5 GHz (OFDM, 24 Mbps, 99pc duty cycle)	X	4.56 4.54	67.01 67.11	16.37 16.43	0.00	150.0	± 9.6 %
		Υ	4.00	67.83	16.53		150.0	
-		Z	4.49	67.00	16.36		150.0	
10522- AAA	IEEE 802.11a/h WiFi 5 GHz (OFDM, 36 Mbps, 99pc duty cycle)	Х	4.60	67.20	16.52	0.00	150.0	± 9.6 %
		Υ	4.00	67.82	16.53		150.0	
		Z	4.55	67.12	16.45		150.0	

Page 30 of 38

10523- AAA	IEEE 802.11a/h WiFi 5 GHz (OFDM, 48 Mbps, 99pc duty cycle)	X	4.49	67.08	16.37	0.00	150.0	± 9.6 %
		TY	4.01	68.16	16.68		150.0	
		Ż	4.44	67.01	16.31		150.0	<del> </del>
10524- AAA	IEEE 802.11a/h WiFi 5 GHz (OFDM, 54 Mbps, 99pc duty cycle)	Х	4.54	67.12	16.48	0.00	150.0	± 9.6 %
		Y ]	3.97	67.92	16.63		150.0	
		Z	4.49	67.03	16.42		150.0	
10525- AAA	IEEE 802.11ac WiFi (20MHz, MCS0, 99pc duty cycle)	X	4.54	66.18	16.08	0.00	150.0	± 9.6 %
		Y	4.09	67.26	16.38		150.0	
10526-	IEEE 802.11ac WiFi (20MHz, MCS1,	Z	4.50	66.10	16.02		150.0	
AAA	99pc duty cycle)	X	4.71	66.55	16.22	0.00	150.0	± 9.6 %
		Y	4.14	67.37	16.43		150.0	
10527-	IEEE 802.11ac WiFi (20MHz, MCS2,	Z	4.65	66.45	16.16	0.00	150.0	1000
AAA	99pc duly cycle)	Ŷ	4.63	66.51	16.17	0.00	150.0	± 9.6 %
			4.11	67.44	16.42		150.0	
10528-	IEEE 802.11ac WiFi (20MHz, MCS3,	Z	4.58	66.41	16.10	0.00	150.0	1000
AAA	99pc duty cycle)	X	4.64	66.53	16.20	0.00	150.0	± 9.6 %
	-	Y	4.10	67.35	16.39		150.0	
10529-	IEEE 802.11ac WiFi (20MHz, MCS4,	Z	4.59	66.42	16.13	0.00	150.0	
AAA	99pc duty cycle)		4.64	66.53	16.20	0.00	150.0	± 9.6 %
	<del> </del>	Y	4.10	67.35	16.39		150.0	
10531-	IEEE 802.11ac WiFi (20MHz, MCS6,	$\frac{2}{X}$	4.59	66.42	16.13	0.00	150.0	
AAA	99pc duty cycle)		4.64	66.64	16.22	0.00	150.0	± 9.6 %
	<del>                                     </del>	Y	4.06	67.36	16.37		150.0	
10532-	1555 000 44 Mis: (00M) 1 M007	Z	4.58	66.51	16.14		150.0	<u> </u>
AAA	IEEE 802.11ac WiFi (20MHz, MCS7, 99pc duty cycle)	X	4.50	66.50	16.16	0.00	150.0	± 9.6 %
	<del> </del>	Y.	3.98	67.28	16.33	_	150.0	
10533-	IEEE 000 44 Mis: (20MI) - MODO	Z	4.44	66.37	16.07		150.0	
AAA	IEEE 802.11ac WiFi (20MHz, MCS8, 99pc duty cycle)	X	4.65	66.58	16.19	0.00	150.0	± 9.6 %
		Y	4.11	67.58	16.46		150.0	
10504	(FFF 000 44 - 1455) (4014) - 14000	Z	4.60	66.49	16.13		150.0	
10534- AAA	IEEE 802.11ac WiFi (40MHz, MCS0, 99pc duty cycle)	X	5.17	66.59	16.23	0.00	150.0	± 9.6 %
	<del></del>	Y	4.70	66.96	16.45		150.0	
10535-	IEEE 900 44 co WIE: (40MH- A4004	Z	5.13	66.48	16.18		150.0	
AAA	IEEE 802.11ac WiFi (40MHz, MCS1, 99pc duty cycle)	Х	5.24	66.77	16.31	0.00	150.0	± 9.6 %
-	<del> </del>	Y	4.70	67.00	16.48		150.0	
10536-	IEEE 802 1120 MIE: /40MI - MCCC	Z	5.20	66.68	16.26	0.00	150.0	
AAA	IEEE 802.11ac WiFi (40MHz, MCS2, 99pc duty cycle)	Х	5.11	66.73	16.27	0.00	150.0	± 9.6 %
	<del>-</del>	Y	4.62	67.02	16.47		150.0	ļ
10E27	IEEE 900 44ee WEE: (40M) - 44000	Z	5.07	66.63	16.22		150.0	L
10537- AAA	IEEE 802.11ac WiFi (40MHz, MCS3, 99pc duty cycle)	X	5.17	66.69	16.25	0.00	150.0	±9.6 %
	<del>                                       </del>	Y	4.71	67.16	16.55		150.0	
10538- AAA	IEEE 802.11ac WiFi (40MHz, MCS4, 99pc duty cycle)	Z X	5.13 5.26	66.59 66.70	16.20 16.30	0.00	150.0 150.0	± 9.6 %
7007	oopo duty cycle)	Υ	4.72	66.92	16.45		450.0	
		Z	5.21	66.59	16.45	-	150.0	
10540-	IEEE 802.11ac WiFi (40MHz, MCS6,	X	5.19	66.73	16.33	0.00	150.0	1060
AAA	99pc duty cycle)					0.00	150.0	± 9.6 %
	<del>                                     </del>	Y	4.66	66.87	16.46		150.0	
		<u> </u>	5.14	66.60	16.27	L	150.0	

10541-	IEEE 000 44 MEE: /40MIL MOOT	1 37 1		T				
AAA	IEEE 802.11ac WiFi (40MHz, MCS7, 99pc duty cycle)	X	5.16	66.59	16.25	0.00	150.0	± 9.6 %
7401	Jope daty cycle)	Y	4.67	66.90	16.44		450.0	
		Z	5.12	66.48	16.19		150.0 150.0	
10542-	IEEE 802.11ac WiFi (40MHz, MCS8,		5.31	66.65	16.19	0.00	150.0	± 9.6 %
AAA	99pc duty cycle)	^	0.01	00.03	10.23	0.00	150.0	19.0%
		Y	4.80	66.97	16.49		150.0	
		Z	5.27	66.55	16.25		150.0	
10543-	IEEE 802.11ac WiFi (40MHz, MCS9,	$\bar{\mathbf{x}}$	5.39	66.68	16.33	0.00	150.0	± 9.6 %
AAA	99pc duty cycle)							2 0.0 70
		Y	4.85	67.01	16.54		150.0	
		Z	5.34	66.57	16.28		150.0	
10544-	IEEE 802.11ac WiFi (80MHz, MCS0,	X	5.48	66.68	16.21	0.00	150.0	± 9.6 %
<u> </u>	99pc duly cycle)	╄ ┤						
		Y	5.09	66.77	16.36		150.0	
10545-	IEEE 000 44 WEE: (004) A004	Z	5.46	66.59	16.17		150.0	
10545- AAA	IEEE 802.11ac WiFi (80MHz, MCS1, 99pc duty cycle)	X	5.68	67.10	16.37	0.00	150.0	± 9.6 %
70'04	sape duty cycle)	Υ	E 00	07.44	40.54		450.0	
<u> </u>	-	Z	5.20	67.11	16.51		150.0	
10546-	IEEE 802.11ac WiFi (80MHz, MCS2,	<del>   </del>	5.65 5.55	67.02 66.89	16.33 16.28	0.00	150.0	1000
AAA	99pc duty cycle)	^	0.00	00.09	10.28	0.00	150.0	± 9.6 %
	3353 221) 33007	Y	5.10	66.84	16.37		150.0	
		l ż	5,51	66.77	16.22		150.0	
10547-	IEEE 802.11ac WiFi (80MHz, MCS3,	<del>\ \ \</del>	5.62	66.93	16.29	0.00	150.0	± 9.6 %
AAA	99pc duty cycle)	'	0.02	55.55	10.20	0.00	100.0	20.0 %
		Y	5,22	67.15	16.53		150.0	-
_		Z	5.58	66.82	16.24		150.0	
10548-	IEEE 802.11ac WiFi (80MHz, MCS4,	X	5.87	67.85	16.72	0.00	150.0	± 9.6 %
AAA	99pc duty cycle)							
		Υ	5.13	67.04	16.46		150.0	
		Z	5.82	67.71	16.65		150.0	
10550-	IEEE 802.11ac WiFi (80MHz, MCS6,	X	5.58	66.91	16.30	0.00	150.0	± 9.6 %
AAA	99pc duty cycle)	<u> </u>						
		Υ	5.24	67.42	16.68		150.0	
40554	JEEE OOG 44 - NEET (OOLALL AACOZ	Z	5.55	66.83	16.27	2.22	150.0	
10551- AAA	IEEE 802.11ac WiFi (80MHz, MCS7, 99pc duty cycle)	X	5.58	66.96	16.28	0.00	150.0	± 9.6 %
		Υ	5.07	66.77	16.33		150.0	
		Z	5.54	66.84	16.23		150.0	
10552- AAA	IEEE 802.11ac WiFi (80MHz, MCS8, 99pc duty cycle)	X	5.50	66.76	16.19	0.00	150.0	± 9.6 %
		Υ	5.09	66.99	16.43		150.0	
		Z	5.47	66.66	16.15		150.0	
10553- AAA	IEEE 802.11ac WiFi (80MHz, MCS9, 99pc duty cycle)	Х	5.58	66.78	16.23	0.00	150.0	± 9.6 %
		Y	5.11	66.82	16.35		150.0	
		Z	5.54	66.67	16.18		150.0	
10554- AAA	IEEE 1602.11ac WiFi (160MHz, MCS0, 99pc duty cycle)	X	5.89	67.03	16.29	0.00	150.0	± 9.6 %
		Υ	5.55	66.98	16.39		150.0	
		Z	5.87	66.94	16.25		150.0	
10555- AAA	IEEE 1602.11ac WiFi (160MHz, MCS1, 99pc duty cycle)	Х	6.02	67.33	16.41	0.00	150.0	± 9.6 %
<u> </u>		Υ	5.61	67.17	16.48		150.0	_
10000	1000 44	Z	5.99	67.24	16.37		150.0	
10556- AAA	IEEE 1602.11ac WiFi (160MHz, MCS2, 99pc duly cycle)	Х	6.04	67.38	16.43	0.00	150.0	± 9.6 %
		Y	5.65	67.28	16.52		150.0	
		Z	6.02	67.29	16.39		150.0	
10557- AAA	IEEE 1602.11ac WiFi (160MHz, MCS3, 99pc duly cycle)	X	6.01	67.28	16.40	0.00	150.0	± 9.6 %
		Y	5.60	67.14	16.47		150.0	
		Z	5.97	67.17	16.35		150.0	

10558- AAA	IEEE 1602.11ac WiFi (160MHz, MCS4, 99pc duty cycle)	X	6.05	67.44	16.50	0.00	150.0	± 9.6 %
7001	- Copo daty dydicy	Y	5.55	67.02	16.43		150.0	<u> </u>
	<del>                                     </del>	z	6.02	67.33	16.45		150.0	
10560- AAA	IEEE 1602.11ac WiFi (160MHz, MCS6, 99pc duty cycle)	X	6.05	67.29	16.46	0.00	150.0	± 9.6 %
		Y	5.59	67.02	16.46		150.0	
		Z	6.01	67.17	16.41		150.0	
10561- AAA	IEEE 1602.11ac WiFi (160MHz, MCS7, 99pc duty cycle)	Х	5.97	67.26	16.48	0.00	150.0	± 9.6 %
		Υ	5.53	66.98	16.46		150.0	
		Z	5.94	67.16	16.44		150.0	
10562- AAA	IEEE 1602.11ac WiFi (160MHz, MCS8, 99pc duty cycle)	Х	6.09	67.63	16.67	0.00	150.0	± 9.6 %
		Υ	5.59	67.19	16.57		150.0	
		Z	6.05	67.48	16.60		150.0	
10563- AAA	IEEE 1602.11ac WiFi (160MHz, MCS9, 99pc duty cycle)	Х	6.29	67.85	16.73	0.00	150.0	± 9.6 %
		Υ	5.86	67.78	16.84		150.0	
		Z	6.16	67.47	16.55		150.0	
10564- AAA	IEEE 802.11g WiFi 2.4 GHz (DSSS- OFDM, 9 Mbps, 99pc duty cycle)	X	4.89	66.92	16.50	0.46	150.0	± 9.6 %
		Υ	4.37	67.73	16.65		150.0	
		Z	4.84	66.85	16.44		150.0	
10565- AAA	IEEE 802.11g WiFi 2.4 GHz (DSSS- OFDM, 12 Mbps, 99pc duty cycle)	X	5.12	67.38	16.83	0.46	150.0	± 9.6 %
		Y	4.53	68.17	16.98		150.0	
		Ž	5.07	67.30	16.78		150.0	
10566- AAA	IEEE 802.11g WiFi 2.4 GHz (DSSS- OFDM, 18 Mbps, 99pc duty cycle)	Х	4.95	67.23	16.64	0.46	150.0	± 9.6 %
		Y	4.37	67.89	16.75		150.0	
		Z	4.90	67.13	16.58		150.0	
10567- AAA	IEEE 802.11g WiFi 2.4 GHz (DSSS- OFDM, 24 Mbps, 99pc duty cycle)	X	4.98	67.65	17.02	0.46	150.0	± 9.6 %
		Y	4.44	68.37	17.19		150.0	
		Z	4.94	67.56	16.97		150.0	
10568- AAA	IEEE 802.11g WiFi 2.4 GHz (DSSS- OFDM, 36 Mbps, 99pc duty cycle)	Х	4.85	66.96	16.38	0.46	150.0	± 9.6 %
		Y	4.20	67.26	16.25		150.0	
		Z	4.80	66.87	16.32		150.0	
10569- AAA	IEEE 802.11g WiFi 2.4 GHz (DSSS- OFDM, 48 Mbps, 99pc duty cycle)	Х	4.94	67.75	17.08	0.46	150.0	± 9.6 %
		Υ	4.45	68.76	17.43		150.0	
		Z	4.90	67.68	17.04		150.0	
10570- AAA	IEEE 802.11g WiFi 2.4 GHz (DSSS- OFDM, 54 Mbps, 99pc duty cycle)	Х	4.98	67.59	17.02	0.46	150.0	± 9.6 %
		ΙΥ	4.39	68.33	17.21		150.0	ļ
10==:		Z	4.93	67.52	16.97		150.0	
10571- _AAA	IEEE 802.11b WiFi 2.4 GHz (DSSS, 1 Mbps, 90pc duty cycle)	Х	1.19	64.81	15.85	0.46	130.0	± 9.6 %
		Y	1.17	65.59	16.16		130.0	ļ
		Z	1.15	64.12	15.44		130.0	
10572- AAA	IEEE 802.11b WiFi 2.4 GHz (DSSS, 2 Mbps, 90pc duty cycle)	X	1.21	65.43	16,24	0.46	130.0	± 9.6 %
		Y	1.18	66.27	16.61		130.0	
	<u> </u>	Z	1.17	64.67	15.80		130.0	ļ
10573- AAA	IEEE 802.11b WiFi 2.4 GHz (DSSS, 5.5 Mbps, 90pc duty cycle)	Х	2.73	90.43	24.99	0.46	130.0	± 9.6 %
<u> </u>		Υ	2.86	95.55	28.03		130.0	
		Z	1.51	81.07	21.85		130.0	
10574- AAA	IEEE 802.11b WiFi 2.4 GHz (DSSS, 11 Mbps, 90pc duty cycle)	Х	1.39	72.10	19.60	0.46	130.0	±9.6%
		Υ	1.35	73.36	20.46		130.0	
		Z	1.26	70.26	18.73		130.0	

10575- AAA	IEEE 802.11g WiFi 2.4 GHz (DSSS- OFDM, 6 Mbps, 90pc duly cycle)	X	4.65	66.62	16.45	0.46	130.0	± 9.6 %
7001	Or Divi, o wibbs, sope duty cycle)	Y	440	07.00	40.15		<u> </u>	
—·			4.13	67.33	16.45		130.0	
10576-	IEEE 802.11g WiFi 2.4 GHz (DSSS-	Z	4.61 4.68	66.55	16.40		130.0	
AAA	OFDM, 9 Mbps, 90pc duty cycle)			66,80	16.53	0.46	130.0	± 9.6 %
_	<del>-</del>	Y	4.17	67.68	16.63		130.0	
10577-	IEEE 802.11g WiFi 2.4 GHz (DSSS-	Z	4.64	66.73	16.48	<u> </u>	130.0	
_AAA	OFDM, 12 Mbps, 90pc duty cycle)	Х	4.88	67.09	16.70	0.46	130.0	± 9.6 %
		Z	4.28	67.86	16.75		130.0	
10578- AAA	IEEE 802.11g WiFi 2.4 GHz (DSSS- OFDM, 18 Mbps, 90pc duty cycle)	X	4.83	67.01 67.27	16.65 16.82	0.46	130.0 130.0	± 9.6 %
	,	Y	4.22	68.05	16.92		130.0	
_		T Z	4.73	67.18	16.77		130.0	
10579- AAA	IEEE 802.11g WiFi 2.4 GHz (DSSS- OFDM, 24 Mbps, 90pc duty cycle)	Х	4.53	66.48	16.08	0.46	130.0	± 9.6 %
		Y	3.91	66.80	15.89		130.0	
		Z	4.48	66.37	16.01	_	130.0	
10580- AAA	IEEE 802.11g WiFi 2.4 GHz (DSSS- OFDM, 36 Mbps, 90pc duty cycle)	X	4.58	66.51	16.09	0.46	130.0	± 9.6 %
		Y	3.89	66.66	15.78		130.0	
		Z	4.53	66.42	16.03		130.0	
10581- AAA	IEEE 802.11g WiFi 2.4 GHz (DSSS- OFDM, 48 Mbps, 90pc duty cycle)	Х	4.68	67.30	16.76	0.46	130.0	± 9.6 %
		Υ	4.14	68.18	16.94	i	130.0	
		Z	4.63	67.21	16.71		130.0	
10582- _AAA	IEEE 802.11g WiFi 2.4 GHz (DSSS- OFDM, 54 Mbps, 90pc duly cycle)	X	4.47	66.23	15.85	0.46	130.0	± 9.6 %
		Y	3.80	66.45	15.61		130.0	
		Z	4.42	66.12	15.78		130.0	
10583- AAA	IEEE 802.11a/n WiFi 5 GHz (OFDM, 6 Mbps, 90pc duty cycle)	Х	4.65	66.62	16.45	0.46	130.0	± 9.6 %
		Y	4.13	67.33	16.45		130.0	
		Z	4.61	66.55	16.40		130.0	
10584- AAA	IEEE 802,11a/n WiFi 5 GHz (OFDM, 9 Mbps, 90pc duty cycle)	X	4.68	66.80	16.53	0.46	130.0	±9.6%
		Υ	4.17	67.68	16.63		130.0	
		Z	4.64	66.73	16.48		130.0	
10585- AAA	IEEE 802.11a/h WiFi 5 GHz (OFDM, 12 Mbps, 90pc duty cycle)	Х	4.88	67.09	16.70	0.46	130.0	± 9.6 %
		Υ	4.28	67.86	16.75		130.0	
		Z	4.83	67.01	16.65		130.0	
10586- AAA	IEEE 802.11a/h WiFi 5 GHz (OFDM, 18 Mbps, 90pc duty cycle)	X	4.78	67.27	16.82	0.46	130.0	± 9.6 %
	<u> </u>	Y	4.22	68.05	16.92		130.0	
40		Z	4.73	67.18	16.77		130.0	
10587- AAA	IEEE 802.11a/h WiFi 5 GHz (OFDM, 24 Mbps, 90pc duty cycle)	X	4.53	66.48	16.08	0.46	130.0	± 9.6 %
		Y	3.91	66.80	15.89	_	130.0	
40500	LIEFE COO 44 A LAWE - COL COMPANY	Z	4.48	66.37	16.01		130.0	
10588- AAA	IEEE 802.11a/n WiFi 5 GHz (OFDM, 36 Mbps, 90pc duty cycle)	X	4.58	66.51	16.09	0.46	130.0	± 9.6 %
<del></del>		Y	3.89	66.66	15.78		130.0	
40500	IFFE 000 44 - 9 MEET 5 OUT (OFFICE 12	Z	4.53	66.42	16.03		130.0	
10589- AAA	IEEE 802.11a/h WiFi 5 GHz (OFDM, 48 Mbps, 90pc duty cycle)	X	4.68	67.30	16.76	0.46	130.0	± 9.6 %
		Y	4.14	68.18	16.94	ļ	130.0	
40500	IEEE 000 44 - F INEE E ON CORTA -	Z	4.63	67.21	16.71		130.0	
10590- AAA	IEEE 802.11a/n WiFi 5 GHz (OFDM, 54 Mbps, 90pc duty cycle)	X	4.47	66.23	15.85	0.46	130.0	± 9.6 %
		Υ	3.80	66.45	15.61		130.0	
_		Z	4.42	66.12	15.78		130.0	

10591- AAA	IEEE 802.11n (HT Mixed, 20MHz, MCS0, 90pc duly cycle)	×	4.80	66.69	16.56	0.46	130.0	± 9.6 %
	see, eeps day ojoio)	<del>                                      </del>	4.29	67.48	16.65		130.0	
		Ż	4.76	66.62	16.52		130.0	
10592- AAA	IEEE 802.11n (HT Mixed, 20MHz, MCS1, 90pc duly cycle)	X	4.96	67.02	16.69	0.46	130.0	± 9.6 %
		Υ	4.35	67.66	16.74		130.0	
		Z	4.91	66.95	16.65		130.0	
10593- AAA	IEEE 802.11n (HT Mixed, 20MHz, MCS2, 90pc duty cycle)	Х	4.87	66.92	16.57	0.46	130.0	± 9.6 %
		Υ	4.28	67.58	16.60		130.0	
		Z	4.82	66.84	16.52		130.0	
10594- AAA	IEEE 802.11n (HT Mixed, 20MHz, MCS3, 90pc duty cycle)	X	4.93	67.10	16.73	0.46	130.0	± 9.6 %
		Y	4.32	67.69	16.75		130.0	
		Z	4.88	67.02	16.68		130.0	
10595- AAA	IEEE 802.11n (HT Mixed, 20MHz, MCS4, 90pc duty cycle)	X	4.90	67.04	16.62	0.46	130.0	± 9.6 %
		Y	4.28	67.67	16.66		130.0	
40500		Z	4.85	66.97	16.57		130.0	
10596- AAA	IEEE 802.11n (HT Mixed, 20MHz, MCS5, 90pc duty cycle)	X	4.83	67.04	16.62	0.46	130.0	± 9.6 %
		Y	4.19	67.48	16.58		130.0	
40507	IPPE 000 44 (UT) II OO) III	Z	4.78	66.95	16.57		130.0	
10597- AAA	IEEE 802.11n (HT Mixed, 20MHz, MCS6, 90pc duty cycle)	X	4.78	66.93	16.50	0.46	130.0	± 9.6 %
		Y	4.17	67.42	16.44		130.0	
40500	1555 000 445 (UT 155 ) 1 001 (U	Z	4.73	66.84	16.44	2.12	130.0	
10598- _AAA	IEEE 802.11n (HT Mixed, 20MHz, MCS7, 90pc duty cycle)	Х	4.77	67.20	16.78	0.46	130.0	± 9.6 %
		Y	4.23	67.87	16.85		130.0	
10500	1555 000 11 1155 1155 1155	Z	4.72	67.09	16.72		130.0	
10599- AAA	IEEE 802.11n (HT Mixed, 40MHz, MCS0, 90pc duly cycle)	X	5.48	67.23	16.77	0.46	130.0	±9.6%
		Y	5.11	68.05	17.18		130.0	
		Z	5.44	67.15	16.74		130.0	
10600- AAA	IEEE 802.11n (HT Mixed, 40MHz, MCS1, 90pc duty cycle)	X	5.60	67.61	16.93	0.46	130.0	± 9.6 %
<del></del>		Υ	5.02	67.79	17.02		130.0	
		Z	5.57	67.57	16.91		130.0	
10601- AAA	IEEE 802.11n (HT Mixed, 40MHz, MCS2, 90pc duty cycle)	X	5.49	67.38	16.83	0.46	130.0	±9.6 %
	<u> </u>	Y	4.99	67.77	17.04		130.0	
		Z	5.46	67.31	16.81		130.0	
10602- AAA	IEEE 802.11n (HT Mixed, 40MHz, MCS3, 90pc duly cycle)	X	5.59	67.40	16.75	0.46	130.0	± 9.6 %
		Y	5.00	67.54	16.84		130.0	
40000	IEEE 000 445 (UTA)	Z	5.57	67.40	16.76	0.10	130.0	
10603- AAA	IEEE 802.11n (HT Mixed, 40MHz, MCS4, 90pc duty cycle)	X	5.67	67.72	17.05	0.46	130.0	± 9.6 %
	<del></del>	Y	5.02	67.69	17.07		130.0	ļ
10604	1000 000 115 AUT NOVE - 405 AUT	Z	5.64	67.68	17.04		130.0	1000
10604- AAA	IEEE 802.11n (HT Mixed, 40MHz, MCS5, 90pc duly cycle)	X	5.49	67.21	16.78	0.46	130.0	± 9.6 %
	<u> </u>	Y	5.00	67.56	16.96	<u> </u>	130.0	
10605-	IEEE 802.11n (HT Mixed, 40MHz,	X	5.49 5.59	67.27 67.50	16.82 16.92	0.46	130.0 130.0	± 9.6 %
AAA	MCS6, 90pc duty cycle)	Y	4.95	67 44	16.89	-	120.0	<del> </del>
	-	-	5.56	67.41 67.47	16.89	<del>                                     </del>	130.0 130.0	-
10606-	IEEE 802.11n (HT Mixed, 40MHz,	Z X	5.33	66.83	16.92	0.46	130.0	± 9.6 %
AAA	MCS7, 90pc duly cycle)					0.46		I 9.0 %
		Y	4.96	67.58	16.81	<u> </u>	130.0	
		Z	5.28	66.72	16.40	<u>L.</u>	130.0	

10607- AAA	IEEE 802.11ac WiFi (20MHz, MCS0, 90pc duty cycle)	X	4.64	66.02	16.19	0.46	130.0	± 9.6 %
	2000 0000	Y	4.16	66.91	16.36		120.0	
		Z	4.60	65.95			130.0	
10608- AAA	IEEE 802.11ac WiFi (20MHz, MCS1, 90pc duty cycle)	X	4.83	66.42	16.15 16.36	0.46	130.0 130.0	± 9.6 %
	1, .,	Y	4.22	67.08	16.44		130.0	
		Ż	4.78	66.34	16.31		130.0	
10609- AAA	IEEE 802.11ac WiFi (20MHz, MCS2, 90pc duty cycle)	X	4.71	66.26	16.19	0.46	130.0	± 9.6 %
		Y	4.14	66.94	16.27		130.0	
		Z	4.67	66.17	16.14		130.0	-
10610- AAA	IEEE 802.11ac WiFi (20MHz, MCS3, 90pc duty cycle)	X	4.77	66.42	16.36	0.46	130.0	± 9.6 %
		Y	4.18	67.09	16.43		130.0	
		Z	4.72	66.34	16.31		130.0	
10611- AAA	IEEE 802.11ac WiFi (20MHz, MCS4, 90pc duty cycle)	Х	4.68	66.22	16.20	0.46	130.0	± 9.6 %
		Y	4.10	66.87	16.26		130.0	
40040	LIFE 000 44. MIR (001 III III	Z	4.63	66.13	16.14		130.0	
10612- AAA	IEEE 802.11ac WiFi (20MHz, MCS5, 90pc duty cycle)	X	4.69	66.36	16.23	0.46	130.0	± 9.6 %
		Y	4.03	66.77	16.18		130.0	
10613-	IEEE 000 445- 1885: 700881 - 14000	Z	4.63	66.26	16.18		130.0	
AAA	IEEE 802.11ac WiFi (20MHz, MCS6, 90pc duty cycle)	X	4.69	66.24	16.12	0.46	130.0	± 9.6 %
	<del></del>	Y	4.05	66.68	16.06		130.0	
10614- AAA	IEEE 802.11ac WiFi (20MHz, MCS7, 90pc duty cycle)	Z X	4.63 4.64	66.13 66.46	16.05 16.37	0.46	130.0 130.0	± 9.6 %
		Y	4.09	67.10	16.44	_	130.0	
		ż	4.59	66.36	16.31		130.0	
10615- AAA	IEEE 802.11ac WiFi (20MHz, MCS8, 90pc duty cycle)	X	4.68	66.02	15.96	0.46	130.0	± 9.6 %
		Y	4.06	66.66	15.97		130.0	
		Z	4.62	65.94	15.90		130.0	
10616- AAA	IEEE 802.11ac WiFi (40MHz, MCS0, 90pc duty cycle)	Х	5.29	66.48	16.38	0.46	130.0	± 9.6 %
		Υ	4.78	66.74	16.52		130.0	
		Z	5.26	66.40	16.35		130.0	
10617- AAA	IEEE 802.11ac WiFi (40MHz, MCS1, 90pc duty cycle)	X	5.36	66.65	16.44	0.46	130.0	± 9.6 %
	<u></u>	Y	4.78	66.75	16.51		130.0	
		Z	5.33	66.60	16.42		130.0	
10618- AAA	IEEE 802.11ac WiFi (40MHz, MCS2, 90pc duty cycle)	X	5.25	66.67	16.46	0.46	130.0	± 9.6 %
	-	Y	4.72	66.85	16.58	ļ	130.0	
10619- AAA	IEEE 802.11ac WiFi (40MHz, MCS3, 90pc duty cycle)	X	5.21 5.26	66.61 66.46	16.44 16.29	0.46	130.0 130.0	± 9.6 %
		Y	4.77	66.81	16.49		130.0	
		Z	5.22	66.38	16.26	l	130.0	· · · · · ·
10620- AAA	IEEE 802.11ac WiFi (40MHz, MCS4, 90pc duty cycle)	Х	5.35	66.50	16.36	0.46	130.0	± 9.6 %
		Υ	4.78	66.60	16.41		130.0	
		Z	5.31	66.41	16.33		130.0	
10621- AAA	IEEE 802.11ac WiFi (40MHz, MCS5, 90pc duty cycle)	Х	5.35	66.65	16.56	0.46	130.0	± 9.6 %
		Y	4.83	66.85	16.68		130.0	
		Z	5.32	66.59	16.54		130.0	
10622- AAA	IEEE 802.11ac WiFi (40MHz, MCS6, 90pc duly cycle)	X	5.37	66.81	16.63	0.46	130.0	± 9.6 %
		Y	4.79	66.84	16.68		130.0	
		Z	5.33	66.74	16.61		130.0	

10623- AAA	IEEE 802.11ac WiFi (40MHz, MCS7, 90pc duty cycle)	X	5.24	66.32	16.25	0.46	130.0	± 9.6 %
		Y	4.72	66.50	16.34		130.0	
		Z	5.20	66.24	16.22		130.0	
10624- AAA	IEEE 802.11ac WiFi (40MHz, MCS8, 90pc duty cycle)	Х	5.43	66.52	16.42	0.46	130.0	± 9.6 %
		Υ	4.88	66.72	16.52		130.0	
		Z	5.40	66.45	16.39		130.0	
10625- AAA	IEEE 802.11ac WiFi (40MHz, MCS9, 90pc duty cycle)	X	5.79	67.47	16.94	0.46	130.0	± 9.6 %
		Y	5.00	67.06	16.76		130.0	
40000	DEED OOD AL MORE (OOD III ) 1000	Z	5.70	67.26	16.85		130.0	
10626- AAA	IEEE 802.11ac WiFi (80MHz, MCS0, 90pc duty cycle)	Х	5.59	66.53	16.33	0.46	130.0	± 9.6 %
	ļ	Y	5.18	66.57	16.44		130.0	
10627-	IEEE 802.11ac WiFi (80MHz, MCS1,	Z	5.56	66.46	16.31	0.40	130.0	
AAA	90pc duly cycle)		5.83	67.09	16.57	0.46	130.0	± 9.6 %
		Y	5.32	67.03	16.66		130.0	
10628-	IEEE 900 1100 WIEL (90MI - MOCO	Z	5.81	67.05	16.57	0.40	130.0	1008
AAA	IEEE 802.11ac WiFi (80MHz, MCS2, 90pc duty cycle)	1	5.62	66.61	16.26	0.46	130.0	± 9.6 %
	<del>                                       </del>	Y	5.14	66.45	16.28		130.0	
10629-	IEEE 000 44 as MEE: (00MH = MOOO	Z	5.58	66.50	16.22	0.10	130.0	
AAA	IEEE 802.11ac WiFi (80MHz, MCS3, 90pc duty cycle)	X	5.69	66.66	16.28	0.46	130.0	± 9.6 %
	<del></del>	Y	5.30	66.90	16.51		130.0	
10630-	IEEE 900 1100 MIE: (00MH = MCCA	Z	5.66	66.57	16.25	0.40	130.0	
AAA	IEEE 802.11ac WiFi (80MHz, MCS4, 90pc duty cycle)	Х	6.12	68.14	17.02	0.46	130.0	± 9.6 %
		Ϋ́	5.23	66.85	16.50		130.0	
40004	IEEE OOO 44 MIE (OO) III DOO	Z	6.06	67.97	16.95		130.0	
10631- AAA	IEEE 802.11ac WIFi (80MHz, MCS5, 90pc duty cycle)	×	6.03	67.99	17.15	0.46	130.0	± 9.6 %
	-	Υ	5.35	67.44	17.00		130.0	
		Z	5.98	67.84	17.09		130.0	
10632- AAA	IEEE 802.11ac WiFi (80MHz, MCS6, 90pc duty cycle)	Х	5.80	67.18	16.76	0.46	130.0	± 9.6 %
	·	Y	5.50	67.84	17.20		130.0	
		<u> </u> Z	5.78	67.15	16.76		130.0	
10633- AAA	IEEE 802.11ac WiFi (80MHz, MCS7, 90pc duty cycle)	Х	5.68	66.78	16.38	0.46	130.0	±9.6 %
		Υ	5.16	66.59	16.40		130.0	
		Z	5.65	66.69	16.35		130.0	
10634- AAA	IEEE 802.11ac WiFi (80MHz, MCS8, 90pc duty cycle)	X	5.67	66.82	16.47	0.46	130.0	± 9.6 %
		Y	5.24	66.99	16.65		130.0	
10005	IEEE 000 44 MEET (00) HILL AGES	Z	5.63	66.72	16.43		130.0	ļ
10635- AAA	IEEE 802.11ac WiFi (80MHz, MCS9, 90pc duty cycle)	X	5.54	66.10	15.82	0.46	130.0	± 9.6 %
	<del>-</del>	Y	5.01	65.92	15.79		130.0	ļ
40000	IEEE 4000 44 MEN (1500 H)	Z	5.50	65.99	15.78		130.0	ļ
10636- AAA	IEEE 1602.11ac WiFi (160MHz, MCS0, 90pc duty cycle)	X	6.00	66.89	16.41	0.46	130.0	± 9.6 %
		Y	5.65	66.81	16.48		130.0	L
4000-	I I I I I I I I I I I I I I I I I I I	Z	5.98	66.82	16.39	<u> </u>	130.0	ļ
10637- AAA	IEEE 1602.11ac WiFi (160MHz, MCS1, 90pc duty cycle)	X	6.16	67.27	16.58	0.46	130.0	± 9.6 %
		Y	5.75	67.13	16.64		130.0	
40000	1	Z	6.14	67.21	16.57		130.0	
10638- AAA	IEEE 1602.11ac WiFi (160MHz, MCS2, 90pc duty cycle)	X	6.15	67.24	16.55	0.46	130.0	± 9.6 %
		Υ	5.76	67.17	16.64		130.0	
		Z	6.13	67.17	16.53		130.0	

10639- AAA	IEEE 1602.11ac WiFi (160MHz, MCS3, 90pc duty cycle)	X	6.13	67.20	16.57	0.46	130.0	± 9.6 %
		Υ	5.71	67.01	16.60		130.0	<del> </del>
		Z	6.11	67.11	16.54	<del>                                     </del>	130.0	
10640- AAA	IEEE 1602.11ac WiFi (160MHz, MCS4, 90pc duty cycle)	Х	6.13	67.19	16.51	0.46	130.0	± 9.6 %
		Y	5.60	66.69	16.38		130.0	<del>                                     </del>
		Z	6.11	67.10	16.47		130.0	· -
10641- _AAA	IEEE 1602.11ac WiFi (160MHz, MCS5, 90pc duty cycle)	Х	6.18	67.10	16.48	0.46	130.0	± 9.6 %
		Υ	5.73	66.87	16.49		130.0	
		Z	6.17	67.05	16.47	-	130.0	
10642- AAA	IEEE 1602.11ac WiFi (160MHz, MCS6, 90pc duty cycle)	Х	6.23	67.38	16.79	0.46	130.0	± 9.6 %
		Υ	5.75	67.07	16.76		130.0	
		Z	6.20	67.30	16.77		130.0	
10643- AAA	IEEE 1602.11ac WiFi (160MHz, MCS7, 90pc duty cycle)	Х	6.06	67.04	16.51	0.46	130.0	± 9.6 %
		Υ	5.58	66.67	16.43		130.0	
		Z	6.04	66.97	16.50		130.0	
10644- AAA	IEEE 1602.11ac WiFi (160MHz, MCS8, 90pc duty cycle)	X	6.22	67.52	16.78	0.46	130.0	± 9.6 %
		Y	5.68	67.01	16.62		130.0	
		Z	6.17	67.37	16.71		130.0	
10645- AAA	IEEE 1602.11ac WiFi (160MHz, MCS9, 90pc duty cycle)	X	6.52	68.03	16.98	0.46	130.0	± 9.6 %
		Y	6.07	67.95	17.07		130.0	
		Z	6.34	67.53	16.76		130.0	
10646- AAC	LTE-TDD (SC-FDMA, 1 RB, 5 MHz, QPSK, UL Subframe=2,7)	X	13.12	97.57	31.83	9.30	60.0	± 9.6 %
		Y	3.90	78.39	26.30		60.0	
		Z	9.88	93.63	31.05		60.0	
10647- AAB	LTE-TDD (SC-FDMA, 1 RB, 20 MHz, QPSK, UL Subframe=2,7)	Х	12.04	96.40	31.56	9.30	60.0	± 9.6 %
		Υ	3.54	76.66	25.68		60.0	_
		Ζ	8.93	92.04	30.63		60.0	
10648- AAA	CDMA2000 (1x Advanced)	X	0.77	65.21	11.99	0.00	150.0	± 9.6 %
		Υ	0.27	60.00	4.67		150.0	
		Z	0.71	64.17	11.12		150.0	

^E Uncertainty is determined using the max, deviation from linear response applying rectangular distribution and is expressed for the square of the field value.

## APPENDIX D: SAR TISSUE SPECIFICATIONS

Measurement Procedure for Tissue verification:

- 1) The network analyzer and probe system was configured and calibrated.
- 2) The probe was immersed in the tissue. The tissue was placed in a nonmetallic container. Trapped air bubbles beneath the flange were minimized by placing the probe at a slight angle.
- 3) The complex admittance with respect to the probe aperture was measured
- 4) The complex relative permittivity  $\epsilon$  can be calculated from the below equation (Pournaropoulos and Misra):

$$Y = \frac{j2\omega\varepsilon_{r}\varepsilon_{0}}{\left[\ln(b/a)\right]^{2}} \int_{a}^{b} \int_{a}^{b} \int_{0}^{\pi} \cos\phi' \frac{\exp\left[-j\omega r(\mu_{0}\varepsilon_{r}'\varepsilon_{0})^{1/2}\right]}{r} d\phi' d\rho' d\rho$$

where Y is the admittance of the probe in contact with the sample, the primed and unprimed coordinates refer to source and observation points, respectively,  $r^2 = \rho^2 + \rho'^2 - 2\rho\rho'\cos\phi'$ ,  $\omega$  is the angular frequency, and  $j = \sqrt{-1}$ .

Table D-I Composition of the Tissue Equivalent Matter

Frequency (MHz)	750	750	835	835	1750	1750	1900	1900	2450	2450
Tissue	Head	Body	Head	Body	Head	Body	Head	Body	Head	Body
Ingredients (% by weight)										
Bactericide			0.1	0.1						
DGBE					47	31	44.92	29.44		26.7
HEC	See page	Caa maaa 2	1	1					Saa maaa 1	
NaCl	2-3	See page 2	1.45	0.94	0.4	0.2	0.18	0.39	See page 4	0.1
Sucrose			57	44.9						
Water			40.45	53.06	52.6	68.8	54.9	70.17		73.2

FCC ID: ZNFUN220	SAR EVALUATION REPORT		(LG	Approved by:  Quality Manager
Test Dates:	DUT Type:			APPENDIX D:
06/14/17 - 07/03/17	Portable Handset			Page 1 of 1

#### 2 Composition / Information on ingredients

The Item is composed of the following ingredients:

H₂O Water, 35 – 58%

Sucrose Sugar, white, refined, 40 – 60% NaCl Sodium Chloride, 0 – 6%

Hydroxyethyl-cellulose Medium Viscosity (CAS# 9004-62-0), <0.3%

Preventol-D7 Preservative: aqueous preparation, (CAS# 55965-84-9), containing 5-chloro-2-methyl-3(2H)-isothiazolone and 2-methyyl-3(2H)-isothiazolone,

0.1 – 0.7%

Relevant for safety; Refer to the respective Safety Data Sheet*.

## Figure D-1 Composition of 750 MHz Head and Body Tissue Equivalent Matter

**Note:** 750MHz liquid recipes are proprietary SPEAG. Since the composition is approximate to the actual liquids utilized, the manufacturer tissue-equivalent liquid data sheets are provided below.

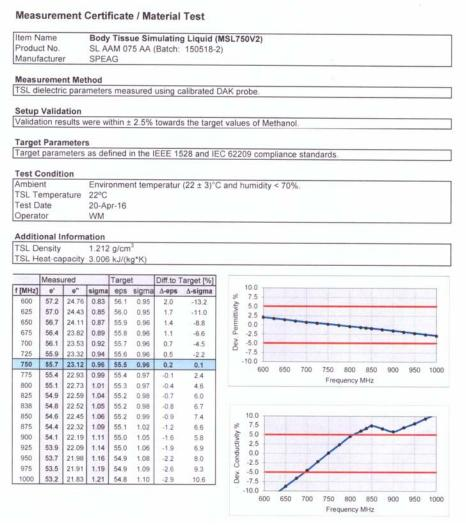


Figure D-2
750MHz Body Tissue Equivalent Matter

FCC ID: ZNFUN220	SAR EVALUATION REPORT		(LG	Approved by: Quality Manager
Test Dates:	DUT Type:			APPENDIX D:
06/14/17 - 07/03/17	Portable Handset			Page 2 of 2

### Measurement Certificate / Material Test

Item Name Head Tissue Simulating Liquid (HSL750V2)
Product No. SL AAH 075 AB (Batch: 160322-2)
Manufacturer SPEAG

### **Measurement Method**

TSL dielectric parameters measured using calibrated DAK probe.

#### **Setup Validation**

Validation results were within ± 2.5% towards the target values of Methanol.

### **Target Parameters**

Target parameters as defined in the IEEE 1528 and IEC 62209 compliance standards.

#### **Test Condition**

Ambient Environment temperatur (22 ± 3)°C and humidity < 70%.

TSL Temperature 22°C

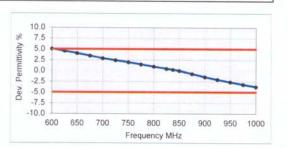
Test Date 23-Mar-16

Operator WM

#### **Additional Information**

TSL Density 1.284 g/cm³ TSL Heat-capacity 2.701 kJ/(kg*K)

	Measi	ured		Targe	et	Diff.to Target [%]	
f [MHz]	e'	е"	sigma	eps	sigma	Δ-eps	∆-sigma
600	44.9	22.60	0.75	42.7	0.88	5.1	-14.4
625	44.5	22.37	0.78	42.6	0.88	4.5	-12.0
650	44.2	22.13	0.80	42.5	0.89	4.0	-9.6
675	43.8	21.90	0.82	42.3	0.89	3.4	-7.4
700	43.4	21.67	0.84	42.2	0.89	2.8	-5.1
725	43.1	21.52	0.87	42.1	0.89	2.4	-2.6
750	42.8	21.37	0.89	41.9	0.89	2.0	-0.2
775	42.4	21.21	0.91	41.8	0.90	1.5	2.1
800	42.1	21.04	0.94	41.7	0.90	0.9	4.4
825	41.8	20.92	0.96	41.6	0.91	0.5	5.9
838	41.6	20.86	0.97	41.5	0.91	0.2	6.6
850	41.5	20.79	0.98	41.5	0.92	0.0	7.3
875	41.2	20.68	1.01	41.5	0.94	-0.7	6.7
900	40.9	20.56	1.03	41.5	0.97	-1.5	6.1
925	40.6	20.48	1.05	41.5	0.98	-2.0	7.3
950	40.3	20.39	1.08	41.4	0.99	-2.6	8.3
975	40.1	20.29	1.10	41.4	1.00	-3.2	9.5
1000	39.8	20.20	1.12	41.3	1.01	-3.7	10.7



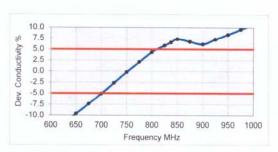


Figure D-3
750MHz Head Tissue Equivalent Matter

FCC ID: ZNFUN220	SAR EVALUATION REPORT		<b>⊕</b> LG	Approved by:  Quality Manager
Test Dates:	DUT Type:			APPENDIX D:
06/14/17 - 07/03/17	Portable Handset			Page 3 of 3

### 3 Composition / Information on ingredients

The Item is composed of the following ingredients:

Water

50 – 73 % 25 – 50 % polyoxyethylenesorbitan monolaurate Non-ionic detergents NaCl

0.05 - 0.1% Preventol-D7 Preservative

Safety relevant ingredients:

CAS-No. 55965-84-9 < 0.1 % aqueous preparation, containing 5-chloro-2-methyl-3(2H)-

isothiazolone and 2-methyyl-3(2H)-isothiazolone <50 % CAS-No. 9005-64-5

polyoxyethylenesorbitan monolaurate According to international guidelines, the product is not a dangerous mixture and therefore not required to be

marked by symbols.

## Figure D-4 Composition of 2.4 GHz Head Tissue Equivalent Matter

Note: 2.4 GHz head liquid recipes are proprietary SPEAG. Since the composition is approximate to the actual liquids utilized, the manufacturer tissue-equivalent liquid data sheets are provided below.

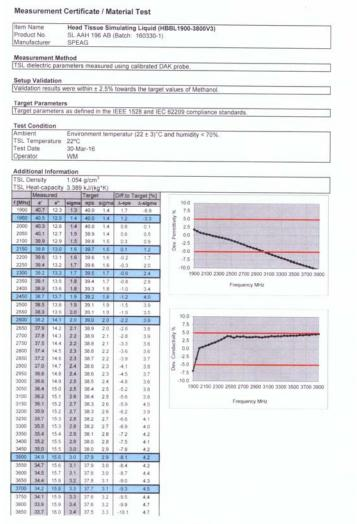


Figure D-5 2.4 GHz Head Tissue Equivalent Matter

FCC ID: ZNFUN220	SAR EVALUATION REPORT		(LG	Approved by:  Quality Manager
Test Dates:	DUT Type:			APPENDIX D:
06/14/17 - 07/03/17	Portable Handset			Page 4 of 4

## APPENDIX E: SAR SYSTEM VALIDATION

Per FCC KDB Publication 865664 D02v01r02, SAR system validation status should be documented to confirm measurement accuracy. The SAR systems (including SAR probes, system components and software versions) used for this device were validated against its performance specifications prior to the SAR measurements. Reference dipoles were used with the required tissue- equivalent media for system validation, according to the procedures outlined in FCC KDB Publication 865664 D01v01r04 and IEEE 1528-2013. Since SAR probe calibrations are frequency dependent, each probe calibration point was validated at a frequency within the valid frequency range of the probe calibration point, using the system that normally operates with the probe for routine SAR measurements and according to the required tissue-equivalent media.

A tabulated summary of the system validation status including the validation date(s), measurement frequencies, SAR probes and tissue dielectric parameters has been included.

> Table E-I **SAR System Validation Summary**

SAR	FREQ.		PROBE	PROBE			COND.	PERM.	CI	W VALIDATIO	N	MC	DD. VALIDATIO	N
SYSTEM	[MHz]	DATE	SN	TYPE	PROBE C	AL. POINT	(σ)	(εr)	SENSITIVITY	PROBE	PROBE	MOD.	DUTY	PAR
#	# [[VITI2]		SIN	IIFL			(0)	(13)	SENSITIVITI	LINEARITY	ISOTROPY	TYPE	FACTOR	FAIN
J	750	6/21/2017	3209	ES3DV3	750	Head	0.868	39.874	PASS	PASS	PASS	N/A	N/A	N/A
- 1	835	4/25/2017	3213	ES3DV3	835	Head	0.891	40.147	PASS	PASS	PASS	GMSK	PASS	N/A
E	1750	4/18/2017	3319	ES3DV3	1750	Head	1.373	39.389	PASS	PASS	PASS	N/A	N/A	N/A
J	1900	6/5/2017	3209	ES3DV3	1900	Head	1.456	39.187	PASS	PASS	PASS	GMSK	PASS	N/A
I	2450	6/1/2017	3213	ES3DV3	2450	Head	1.876	40.253	PASS	PASS	PASS	OFDM/TDD	PASS	PASS
J	750	6/14/2017	3209	ES3DV3	750	Body	0.963	56.405	PASS	PASS	PASS	N/A	N/A	N/A
Н	835	3/2/2017	3318	ES3DV3	835	Body	0.982	53.900	PASS	PASS	PASS	GMSK	PASS	N/A
K	835	5/2/2017	7406	EX3DV4	835	Body	0.966	53.380	PASS	PASS	PASS	GMSK	PASS	N/A
Н	1750	4/13/2017	3318	ES3DV3	1750	Body	1.512	51.846	PASS	PASS	PASS	N/A	N/A	N/A
Е	1750	4/24/2017	3319	ES3DV3	1750	Body	1.501	51.353	PASS	PASS	PASS	N/A	N/A	N/A
Н	1900	3/15/2017	3318	ES3DV3	1900	Body	1.556	52.524	PASS	PASS	PASS	GMSK	PASS	N/A
K	2450	5/3/2017	7406	EX3DV4	2450	Body	1.995	50.521	PASS	PASS	PASS	OFDM/TDD	PASS	PASS

NOTE: While the probes have been calibrated for both CW and modulated signals, all measurements were performed using communication systems calibrated for CW signals only. Modulations in the table above represent test configurations for which the measurement system has been validated per FCC KDB Publication 865664 D01v01r04 for scenarios when CW probe calibrations are used with other signal types. SAR systems were validated for modulated signals with a periodic duty cycle, such as GMSK, or with a high peak to average ratio (>5 dB), such as OFDM according to FCC KDB Publication 865664 D01v01r04.

FCC ID: ZNFUN220	PCTEST*	SAR EVALUATION REPORT	(LG	Approved by:  Quality Manager
Test Dates:	DUT Type:			APPENDIX E:
06/14/17 - 07/03/17	Portable Handset			Page 1 of 1
017 PCTEST Engineering Laboratory,	Inc.			REV 18.3 M