13. TEST SETUP PHOTOGRAPHS

FCC ID: ZNFTP260	PCTEST VINGINEERING LAIGHATORY, INC.	HAC (T-COIL) TEST REPORT	① LG	Reviewed by: Quality Manager
Filename:	Test Dates:	DUT Type:		Page 50 of 52
0Y1611071729.ZNF	11/14/2016 - 11/15/2016	Portable Handset		Page 50 of 52




Figure 13-1
Test Setup for Wireless Device




Figure 13-2
Test Setup for Wireless Device

FCC ID: ZNFTP260	POTEST VENGINEERING LADBATORY, INC.	HAC (T-COIL) TEST REPORT	LG	Reviewed by: Quality Manager	
Filename:	Test Dates:	DUT Type:		Dogg F1 of F0	
0Y1611071729.ZNF	11/14/2016 - 11/15/2016	Portable Handset		Page 51 of 52	




Figure 13-3
T-Coil Scan Overlay Magnetic Field Distributions

Note: Final measurement locations are indicated by a cursor on the contour plots.

FCC ID: ZNFTP260	PCTEST VENGINEERING LABORATORS, INC.	HAC (T-COIL) TEST REPORT	① LG	Reviewed by: Quality Manager	
Filename:	Test Dates:	DUT Type:		Dogo E2 of E2	
0Y1611071729.ZNF	11/14/2016 - 11/15/2016	Portable Handset		Page 52 of 52	

© 2016 PCTEST Engineering Laboratory, Inc.

REV 3.1.M 07/05/2016