

# **FCC SAR Test Report**

Test Report No. : OT-216-RWD-035

Reception No. : 2104002366

Applicant : LG Electronics USA, Inc.

Address : 111 Sylvan Ave, North Building, Englewood Cliffs, New Jersey, United States

Manufacturer : LG Electronics Inc.

Address : 222 LG-ro Jinwi-myeon, Pyeongtaek-si, Gyeonggi-do, Korea

Type of Equipment : Bluetooth Earbud

FCC ID : ZNFTONEFP5

Model Name : TONE-FP5

Multiple Model Name: TONE-FP5W, TONE-TFP5, TONE-TFP5W, TONE-UFP5, TONE-UFP5W,

TONE-DFP5, TONE-DFP5W, TONE-AFP5, TONE-AFP5W, TONE-FP5A,

**TONE-FP5WA** 

Serial number : N/A

Total page of Report: 72 pages (including this page)

Date of Incoming : May 31, 2021

Date of Test : June 07, 2021 ~ June 08, 2021

Date of issue : June 17, 2021

#### SUMMARY

The equipment complies with the regulation; CFR §2.1093.

This test report only contains the result of a single test of the sample supplied for the examination.

It is not a generally valid assessment of the features of the respective products of the mass-production.

Reviewed by:

Approved by:

No Gyun, Im / Senior Manager

ONETECH Corp.

Jung Wook Kim / Technical Manager

ONETECH Corp.



# **Revision history**

Report No.	Reason for Change	Date Issued
OT-216-RWD-035	Initial release	2021-06-17



# **TABLE OF CONTENTS**

1.	Summary of Maximum SAR Value	4
2.	Device Under Test	4
3.	INTRODUCTION	6
4.	DOSIMETRIC ASSESSMENT	8
5.	TEST CONFIGURATION POSITIONS	9
6.	RF EXPOSURE LIMITS	10
7.	FCC MEASUREMENT PROCEDURES	11
8.	RF CONDUCTED POWERS	12
9.	SYSTEM VERIFICATION	14
10.	SAR TEST DATA SUMMARY	16
11.	SAR MEASUREMENT VARIABILITY	18
12.	EQUIPMENT LIST	19
13.	MEASUREMENT UNCERTAINTIES	20
14.	CONCLUSION	21
15.	REFERENCES	22
APPENI	DIX A: SYSTEM VERIFICATION	24
APPENI	DIX B: SAR TEST DATA	27
APPENI	DIX C: PROBE & DIPOLE ANTENNA CALIBRATION	32
APPENI	DIX D: SAR TISSUE SPECIFICATIONS	62
APPENI	DIX E: SAR SYSTEM VALIDATION	64
APPENI	DIX E: DUT ANTENNA DIAGRAM & SAR TEST SETUP PHOTOGRAPHS	65



# 1. Summary of Maximum SAR Value

Equipment			SAR			
Equipment Class	Band & Mode	Tx Frequency	1 g Head (W/kg)	1 g Body (W/kg)	10g Hands (W/kg)	
DSS	Bluetooth	2 402 ~ 2 480 MHz	0.50	1.06	0.39	
Sir	N/A	N/A	N/A			

This wireless portable device has been shown to be capable of compliance for localized specific absorption rate (SAR) for uncontrolled environment/general population exposure limits specified in ANSI/IEEE C95.1-1992 and has been tested in accordance with the measurement procedures specified in Section 7 of this report;

### 2. Device Under Test

### 2.1. DUT Information

DUT Type	Bluetooth Earbud
FCC ID	ZNFTONEFP5
Model Name	TONE-FP5
Additional Model Name(s)	TONE-FP5W, TONE-TFP5, TONE-TFP5W, TONE-UFP5, TONE-UFP5W, TONE-DFP5, TONE-DFP5W, TONE-AFP5W, TONE-FP5A, TONE-FP5WA
Antenna Type	FPCB Antenna
DUT Stage	Identical Prototype

#### Note:

- 1. There are 12 model names for this product. These 12 models have the same hardware structure and functions.
- 2. For antenna peak gain and detailed antenna information, refer to the antenna report in FCC filing.

#### 2.2. Device Overview

Band & Mode	Operating Modes	Tx Frequency
Bluetooth	Data	2 402 ~ 2 480 MHz

#### 2.3. Power Reduction for SAR

There is no power reduction used for any band/mode implemented in the device for SAR purposes.

# 2.4. Nominal and Maximum Output Power Specifications

This device operates using the following maximum and nominal output power specifications. SAR values were scaled to the maximum allowed power to determine compliance per KDB Publication 447498 D01 v06.

### **Maximum Bluetooth Output Power**

Mode / Band		Modulated Average (dBm)
Division of the (DDD - 4 Minus)	Maximum	11.5
Bluetooth (BDR – 1 Mbps)	Nominal	10.0
Bluetooth (EDR – 2 Mbps, 3 Mbps)	Maximum	9.5
	Nominal	8.0
Bluetooth LE (1 Mbps, 2 Mbps)	Maximum	7.5
	Nominal	6.0



#### 2.5. DUT Antenna Locations

The DUT antenna locations are included in the filing.

# 2.6. Near Field Communications (NFC) Antenna

This DUT does not support NFC operations.

# 2.7. Simultaneous Transmission Capabilities

This device is supported only Bluetooth. So, simultaneous transmission analysis was not considered.

#### 2.8. Miscellaneous SAR Test Considerations

#### (A) Bluetooth

This device only supports Bluetooth BDR(1 Mbps), EDR(2 Mbps), EDR(3 Mbps) and LE (1 Mbps, 2 Mbps). Bluetooth SAR was measured with hopping disabled with DH5 operation and Tx Tests test mode type.

# 2.9. Guidance Applied

- IEEE 1528-2013
- FCC KDB Publication 447498 D01v06 (General SAR Guidance)
- FCC KDB Publication 865664 D01v01r04, D02v01r02 (SAR Measurements up to 6 GHz)
- FCC KDB Publication 690783 D01v01r03 (SAR Listings on Grants)
- October 2016 TCBC Workshop Notes (Bluetooth SAR Testing)
- October 2016 TCBC Workshop Notes (DUT Holder Perturbations)
- April 2019 TCBC Workshop Notes (Tissue Simulating Liquids (TSL))

### 2.10. Device Serial Numbers

Several samples with identical hardware were used to support SAR testing. The manufacturer has confirmed that the device(s) tested have the same physical, mechanical and thermal characteristics and are within operational tolerances expected for production units. The serial numbers used for each test are indicated alongside the results in Section 10.



# 3. INTRODUCTION

The FCC and Innovation, Science, and Economic Development Canada have adopted the guidelines for evaluating the environmental effects of radio frequency (RF) radiation in ET Docket 93-62 on Aug. 6, 1996 and Health Canada Safety Code 6 to protect the public and workers from the potential hazards of RF emissions due to FCC-regulated portable devices.

The safety limits used for the environmental evaluation measurements are based on the criteria published by the American National Standards Institute (ANSI) for localized specific absorption rate (SAR) in IEEE/ANSI C95.1-1992 Standard for Safety Levels with Respect to Human Exposure to Radio Frequency Electromagnetic Fields, 3 kHz to 300 GHz and Health Canada RF Exposure Guidelines Safety Code 6. The measurement procedure described in IEEE/ANSI C95.3-2002 Recommended Practice for the Measurement of Potentially Hazardous Electromagnetic Fields - RF and Microwave is used for guidance in measuring the Specific Absorption Rate (SAR) due to the RF radiation exposure from the Equipment Under Test (EUT). These criteria for SAR evaluation are similar to those recommended by the International Committee for Non-Ionizing Radiation Protection (ICNIRP) in Biological Effects and Exposure Criteria for Radiofrequency Electromagnetic Fields," Report No. Vol 74. SAR is a measure of the rate of energy absorption due to exposure to an RF transmitting source. SAR values have been related to threshold levels for potential biological hazards.

#### 3.1. SAR Definition

Specific Absorption Rate is defined as the time derivative (rate) of the incremental energy (dU) absorbed by (dissipated in) an incremental mass (dm) contained in a volume element (dV) of a given density ( ). It is also defined as the rate of RF energy absorption per unit mass at a point in an absorbing body (see Equation 3-1).

$$SAR = \frac{d}{dt} \left( \frac{dW}{dm} \right) = \frac{d}{dt} \left( \frac{dW}{\rho dV} \right)$$

**Equation 3-1 SAR Mathematical Equation** 

SAR is expressed in units of watts per kilogram (W/kg).

$$SAR = \frac{\sigma \mid E \mid^2}{\rho}$$

where:

 $\sigma$  = conductivity of the tissue (S/m)  $\rho$  = mass density of the tissue (kg/m<sup>3</sup>) E = rms electric field strength (V/m)

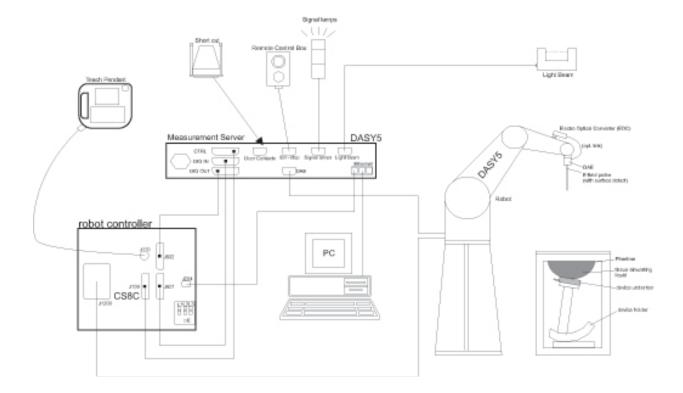
NOTE: The primary factors that control rate of energy absorption were found to be the wavelength of the incident field in relation to the dimensions and geometry of the irradiated organism, the orientation of the organism in relation to the polarity of field vectors, the presence of reflecting surfaces, and whether conductive contact is made by the organism with a ground plane.



# 3.2. SAR Measurement Setup

A standard high precision 6-axis robot with controller, teach pendant and software. An arm extension for accommodating the data acquisition electronics (DAE). An isotropic Field probe optimized and calibrated for the targeted measurement. Data acquisition electronics (DAE) which performs the signal amplification, signal multiplexing, AD-conversion, offset measurements, mechanical surface detection, collision detection, etc. The unit is battery powered with standard or rechargeable batteries. The signal is optically transmitted to the EOC.

The Electro-optical converter (EOC) performs the conversion from optical to electrical signals for the digital communication to the DAE. To use optical surface detection, a special version of the EOC is required. The EOC signal is transmitted to the measurement server. The function of the measurement server is to perform the time critical tasks such as signal filtering, control of the robot operation and fast movement interrupts. The Light Beam used is for probe alignment. This improves the (absolute) accuracy of the probe positioning. A computer running WinXP, Win7 or Win10 and the DASY5 software. Remote control and teach pendant as well as additional circuitry for robot safety such as warning lamps, etc. The phantom, the device holder and other accessories according to the targeted measurement.

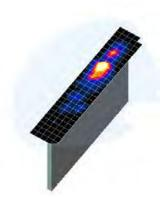




### 4. DOSIMETRIC ASSESSMENT

The evaluation was performed using the following procedure compliant to FCC KDB Publication 865664 D01v01r04 and IEEE 1528-2013:

- The SAR distribution at the exposed side of the head or body was measured at a distance no greater than 5.0 mm from the inner surface of the shell. The area covered the entire dimension of the device-head and body interface and the horizontal grid resolution was determined per FCC KDB Publication 865664 D01v01r04 (See Table 5-1) and IEEE 1528-2013.
- The point SAR measurement was taken at the maximum SAR region determined from Step 1 to enable the monitoring of SAR fluctuations/drifts during the 1g/10g cube evaluation. SAR at this fixed was measured and used as a reference value.



- 3. Based on the area scan data, the peak of the region with maximum SAR point was determined by spline interpolation. Around this point, a volume was assessed according to the measurement resolution and volume size requirements of FCC KDB Publication 865664 D01v01r04 (See Table 4-1) and IEEE 1528-2013. On the basis of this data set, the spatial peak SAR value was evaluated with the following procedure (see references or the DASY manual online for more details):
  - a) SAR values at the inner surface of the phantom are extrapolated from the measured values along the line away from the surface with spacing no greater than that in Table 4-1. The extrapolation was based on a least-squares algorithm. A polynomial of the fourth order was calculated through the points in the z-axis (normal to the phantom shell).
  - b) After the maximum interpolated values were calculated between the points in the cube, the SAR was averaged over the spatial volume (1g or 10g) using a 3D-Spline interpolation algorithm. The 3D-spline is composed of three one-dimensional splines with the "Not a knot" condition (in x, y, and z directions). The volume was then integrated with the trapezoidal algorithm. One thousand points (10 x 10 x 10) were obtained through interpolation, in order to calculate the averaged SAR.
  - c) All neighboring volumes were evaluated until no neighboring volume with a higher average value was found.
- 4. The SAR reference value, at the same location as step 2, was re-measured after the zoom scan was complete to calculate the SAR drift. If the drift deviated by more than 5%, the SAR test and drift measurements were repeated.

Table 4-1 Area and Zoom Scan Resolutions per FCC KDB Publication 865664 D01v01r04\*

F	Maximum Area Scan	1		Maximum Zoom Scan Spatial Resolution (mm)			
Frequency Resolution (mm) (Δx <sub>ama</sub> , Δy <sub>ama</sub> )		$(\Delta x_{200m}, \Delta y_{200m})$	Uniform Grid	Graded Grid		Volume (mm) (x,y,z)	
	3103	· Louis Flooris	$\Delta z_{zoom}(n)$	Δz <sub>zoom</sub> (1)*	$\Delta z_{zoom}(n>1)*$		
≤2 GHz	≤15	≤8	≤5	≤ 4	$\leq 1.5*\Delta z_{zoom}(n-1)$	≥ 30	
2-3 GHz	≤12	≤5	≤5	≤4	$\leq 1.5*\Delta z_{zoom}(n-1)$	≥ 30	
3-4 GHz	≤12	≤5	≤ 4	≤3	$\leq 1.5*\Delta z_{zoom}(n-1)$	≥ 28	
4-5 GHz	≤10	≤4	≤3	≤2.5	$\leq 1.5*\Delta z_{zoom}(n-1)$	≥ 25	
5-6 GHz	≤10	≤4	≤2	≤2	$\leq 1.5*\Delta z_{zoom}(n-1)$	≥ 22	

\*Also compliant to IEEE 1528-2013 Table 6



# 5. TEST CONFIGURATION POSITIONS

### 5.1. Device Holder

The device holder is made out of low-loss POM material having the following dielectric parameters: relative permittivity  $\varepsilon = 3$  and loss tangent  $\delta = 0.02$ .

# 5.2. Positioning for Testing

Based on FCC guidance and expected exposure conditions, the device was positioned with the outside of the device touching the flat phantom and such that the location of maximum SAR was captured during SAR testing. The SAR test setup photograph is included in Appendix F.



# 6. RF EXPOSURE LIMITS

In order for users to be aware of the body-worn operating requirements for meeting RF exposure compliance, operating instructions and cautions statements are included in the user's manual.

#### 6.1. Uncontrolled Environment

Uncontrolled Environments are defined as locations where there is the exposure of individuals who have no knowledge or control of their exposure. The general population/uncontrolled exposure limits are applicable to situations in which the general public may be exposed or in which persons who are exposed as a consequence of their employment may not be made fully aware of the potential for exposure or cannot exercise control over their exposure. Members of the general public would come under this category when exposure is not employment-related; for example, in the case of a wireless transmitter that exposes persons in its vicinity.

#### 6.2. Controlled Environment

Controlled Environments are defined as locations where there is exposure that may be incurred by persons who are aware of the potential for exposure, (i.e. as a result of employment or occupation). In general, occupational/controlled exposure limits are applicable to situations in which persons are exposed as a consequence of their employment, who have been made fully aware of the potential for exposure and can exercise control over their exposure. This exposure category is also applicable when the exposure is of a transient nature due to incidental passage through a location where the exposure levels may be higher than the general population/uncontrolled limits, but the exposed person is fully aware of the potential for exposure and can exercise control over his or her exposure by leaving the area or by some other appropriate means.

Table 8-1 SAR Human Exposure Specified in ANSI/IEEE C95.1-1992 and Health Canada Safety Code 6

	UNCONTROLLED ENVIRONMENT General Population (W/kg) or (mW/g)	CONTROLLED ENVIROMENT Professional Population (W/kg) or (mW/g)
SPATIAL PEAK SAR <sup>1</sup> Brain	1.60	8.00
SPATIAL AVERAGE SAR <sup>2</sup> Whole Body	0.08	0.40
SPATIAL PEAK SAR <sup>3</sup> Hands, Feet, Ankles, Wrists	4.00	20.00

<sup>&</sup>lt;sup>1</sup> The Spatial Peak value of the SAR averaged over any 1 gram of tissue (defined as a tissue volume in the shape of a cube) and over the appropriate averaging time.

EMC-003 (Rev.2)

<sup>&</sup>lt;sup>2</sup> The Spatial Average value of the SAR averaged over the whole body.

<sup>&</sup>lt;sup>3</sup> The Spatial Peak value of the SAR averaged over any 10 grams of tissue (defined as a tissue volume in the shape of a cube) and over the appropriate averaging time.



# 7. FCC MEASUREMENT PROCEDURES

Power measurements for licensed transmitters are performed using a base station simulator under digital average power.

# 7.1. Measured and Reported SAR

Per FCC KDB Publication 447498 D01v06, when SAR is not measured at the maximum power level allowed for production units, the results must be scaled to the maximum tune-up tolerance limit according to the power applied to the individual channels tested to determine compliance. For simultaneous transmission, the measured aggregate SAR must be scaled according to the sum of the differences between the maximum tune-up tolerance and actual power used to test each transmitter. When SAR is measured at or scaled to the maximum tune-up tolerance limit, the results are referred to as *reported* SAR. The highest *reported* SAR results are identified on the grant of equipment authorization according to procedures in KDB 690783 D01v01r03.

Per KDB Publication 447498 D01v06, testing of other required channels within the operating mode of a frequency band is not required when the reported 1g or 10g SAR for the mid-band or highest output power channel is:

- $\leq$  0.8 W/kg or 2.0 W/kg, for 1g or 10g respectively, when the transmission band is  $\leq$  100 MHz
- ≤ 0.6 W/kg or 1.5 W/kg, for 1g or 10g respectively, when the transmission band is between 100 MHz and 200 MHz
- ≤ 0.4 W/kg or 1.0 W/kg, for 1g or 10g respectively, when the transmission band is ≥ 200 MHz

# 7.2. Procedures Used to Establish RF Signal for SAR

Chipset based test mode software is hardware dependent and generally varies among manufacturers. The device operating parameters established in test mode for SAR measurements must be identical to those programmed in production units, including output power levels, amplifier gain settings and other RF performance tuning parameters. The reported SAR is scaled to 100% transmission duty factor to determine compliance at the maximum tune-up tolerance limit. Establishing connections in this manner ensure a consistent means for testing SAR and are recommended for evaluating SAR. Devices under test are evaluated prior to testing, with a fully charged battery and were configured to operate at maximum output power. In order to verify that the device is tested throughout the SAR test at maximum output power, the SAR measurement system measures a "point SAR" at an arbitrary reference point at the start and end of the 1 gram SAR evaluation, to assess for any power drifts during the evaluation. If the power drift deviates by more than 5%, the SAR test and drift measurements are repeated.

As required by §§ 2.1091(d)(2) and 2.1093(d)(5), RF exposure compliance must be determined at the maximum average power level according to source-based time-averaging requirements to determine compliance for general population exposure conditions. Unless it is specified differently in the *published RF exposure KDB procedures*, these requirements also apply to test reduction and test exclusion considerations. Time-averaged maximum conducted output power applies to SAR and, as required by § 2.1091(c), time-averaged effective radiated power applies to MPE. When an antenna port is not available on the device to support conducted power measurement, such as for FRS (Part 95) devices and certain Part 15 transmitters with built-in integral antennas, the maximum output power and tolerance allowed for production units should be used to determine RF exposure test exclusion and compliance.



# 8. RF CONDUCTED POWERS

# 8.1. Conducted Powers

#### 8.1.1. Bluetooth

**Table 8-1 Bluetooth Conducted Powers** 

Mode	Data Rate	Ch.	Eroguones	Average Con	ducted Power
Wiode	Data Kate	CII.	Frequency	dBm	mW
		0	2402	11.35	13.65
	1 Mbps	39	2441	11.39	13.77
		78	2480	11.28	13.43
		0	2402	8.83	7.64
	2 Mbps	39	2441	8.77	7.53
		78	2480	8.59	7.23
Diverse	3 Mbps	0	2402	8.95	7.85
Bluetooth		39	2441	9.01	7.96
(Right Ear)		78	2480	8.63	7.29
		0	2402	7.00	5.01
		19	2440	6.85	4.84
		39	2480	6.93	4.93
		0	2402	6.97	4.98
	LE 2 Mbps	19	2440	6.84	4.83
		39	2480	6.91	4.91

Note: The bolded data rates and channel above were tested for SAR.

 $\blacksquare$ Spectrum 4 Spectrum 3 Spectrum Spectrum 2 Ref Level 20.00 dBm Offset 0.80 dB ● RBW 1 MHz 30 dB 🅌 SWT 15 ms 🌘 **VBW** 3 MHz Att TRG: VID ●1Pk View D3[1] 3.7500 ms 11.58 dBm 3.7500 ms 10 dBm-M1[1] 0 dBm--10 dBm -20 dBm TRG -20.000 dBm -30 dBm -40 dBm--50 dBm -70 dBm-CF 2.441 GHz 1001 pts 1.5 ms/ Marker Type | Ref | Trc | Function **Function Result** X-value Y-value 3.75 ms 11.58 dBm D2 М1 2.88 ms 3.75 ms -0.19 dB -0.00 dB D3 M1

Figure 8-1 Bluetooth Transmission Plot

### Equation 8-1 Bluetooth Duty Cycle Calculation for Right ear

- DUTY cycle of this device is 76.8 %.
- DUTY Cycle [%] = (Pulse / Period) X 100 = (2.88/3.75) X 100 = 76.8 %

EMC-003 (Rev.2)



**Table 8-2 Bluetooth Conducted Powers** 

Mode	Data Rate	Ch.	Eroguoney	Average Conducted Power		
iviode	Data Kate	CII.	Frequency	dBm	mW	
		0	2402	11.42	13.87	
	1 Mbps	39	2441	11.49	14.09	
		78	2480	11.37	13.71	
		0	2402	8.73	7.46	
	2 Mbps	39	2441	8.69	7.40	
		78	2480	8.54	7.14	
Bluetooth	3 Mbps	0	2402	9.01	7.96	
		39	2441	8.82	7.62	
(Left Ear)		78	2480	8.71	7.43	
	LE 1 Mbps	0	2402	6.45	4.42	
		19	2440	6.25	4.22	
		39	2480	6.29	4.26	
		0	2402	6.45	4.42	
	LE 2 Mbps	19	2440	6.25	4.22	
		39	2480	6.32	4.29	

Note: The bolded data rates and channel above were tested for SAR.

 $\blacksquare$ Spectrum 3 Spectrum 4 Spectrum Spectrum 2 Ref Level 20.00 dBm Offset 0.80 dB @ RBW 1 MHz Att 30 dB 🁄 SWT 15 ms 🁄 **VBW** 3 MHz TRG: VID ●1Pk View D3[1] 0.00 dE 3.7500 ms 11.49 dBm 3.7500 ms 10 dBm-M1[1] 0 dBm--10 dBm-TRG -15.000 dBm -20 dBm--30 dBm--40 dBm--50 dBm -60 dBm--70 dBm-1001 pts 1.5 ms/ CF 2.441 GHz Marker Type | Ref | Trc | Y-value Function **Function Result** X-value 3.75 ms 11.49 dBm D2 М1 2.88 ms 3.75 ms -0.49 dB M1 -0.00 dB DЗ

Figure 8-2 Bluetooth Transmission Plot

# **Equation 8-2 Bluetooth Duty Cycle Calculation for Left ear**

- DUTY cycle of this device is 76.8 %.
- DUTY Cycle [%] = (Pulse / Period) X 100 = (2.88/3.75) X 100 = 76.8 %



# 9. SYSTEM VERIFICATION

### 9.1. Tissue Verification

**Table 9-1 Measured Head Tissue Properties** 

Tissue Type	Frequency (MHz)	Liquid Temp. (℃)	Measured Conductivity (σ)	Measured Permittivity (ε <sub>r</sub> )	Target Conductivity (σ)	Target Permittivity (ε <sub>r</sub> )	Conductivity Deviation (%)	Permittivity Deviation (%)	Test Date
	2 450		1.762	39.247	1.80	39.2	- 2.11	0.12	
UOI 2450	2 402	21.6	1.718	39.348	1.76	39.3	- 2.39	0.12	2021.06.07
HSL2450	2 441	21.6	1.754	39.287	1.79	39.2	- 2.01	0.22	2021.06.07
	2 480		1.793	39.072	1.83	39.2	- 2.02	- 0.33	
HSL2450	2 450		1.829	38.585	1.80	39.2	1.61	- 1.57	
	2 402	21.0	1.773	38.720	1.76	39.3	0.74	- 1.48	2024 06 09
	2 441	21.9	1.818	38.611	1.79	39.2	1.56	- 1.50	2021.06.08
	2 480		1.863	38.475	1.83	39.2	1.80	- 1.85	

Tissue Verification Notes:

- 1. The above measured tissue parameters were used in the DASY software. The DASY software was used to perform interpolation to determine the dielectric parameters at the SAR test device frequencies (per KDB Publication 865664 D01v01r04 and IEEE 1528-2013 6.6.1.2). The tissue parameters listed in the SAR test plots may slightly differ from the table above due to significant digit rounding in the software.
- 2. Per April 2019 TCBC Workshop Notes, effective February 19, 2019, FCC has permitted the use of single head-tissue simulating liquid specified in IEC 62209-1 for all SAR tests.



# 9.2. Test System Verification

Prior to SAR assessment, the system is verified to  $\pm$  10 % of the SAR measurement on the reference dipole at the time of calibration by the calibration facility. Full system validation status and result summary can be found in Appendix E.

Table 9-2 System	Verification	Results -	1 g
------------------	--------------	-----------	-----

SAR System #	Amb. Temp (°C)	Liquid Temp. (°C)	Test Date	Tissue Type	Frequency (MHz)	Input Power (mW)	1W Target SAR-1 g (W/kg)	Measured SAR-1 g (W/kg)	Normalized to 1W SAR-1 g (W/kg)	Deviation (%)	Dipole S/N	Probe S/N
3	22.2	21.6	2021.06.07	Head	2 450	100	52.00	5.24	52.40	0.77	920	7610
3	22.5	21.9	2021.06.08	Head	2 450	100	52.00	5.46	54.60	5.00	920	7610

Table 9-3 System Verification Results - 10 g

SAR System #	Amb. Temp (°C)	Liquid Temp. (°C)	Test Date	Tissue Type	Frequency (MHz)	Input Power (mW)	1W Target SAR-10 g (W/kg)	Measured SAR-10 g (W/kg)	Normalized to 1W SAR-10 g (W/kg)	Deviation (%)	Dipole S/N	Probe S/N
3	22.2	21.6	2021.06.07	Head	2 450	100	24.30	2.35	23.50	- 3.29	920	7610
3	22.5	21.9	2021.06.08	Head	2 450	100	24.30	2.45	24.50	0.82	920	7610

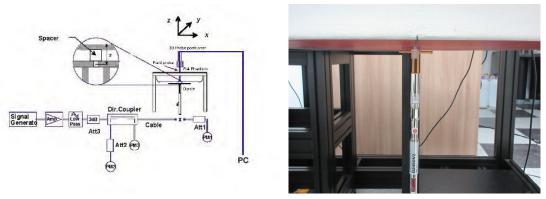


Figure 9-1 System Verification Setup Diagram and Photo



# 10. SAR TEST DATA SUMMARY

# 10.1. Standalone Head SAR Data

Table 10-1 Bluetooth Head SAR

Plot	Device	Frequ	iency			Test	Spacing	Maximum Allowed	Measured Conducted	Scaling	Scaling	Power	Measured	Reported
No.	Serial Number	MHz	Ch.	Mode	Service	Position	(cm)	Power (dBm)	Power	Factor (Duty Cycle)	Factor (Power)	Drift (dB)	SAR 1 g (W/kg)	SAR 1 g (W/kg)
1	SAR1	2 441	39	Bluetooth	1 Mbps	Right Ear	0	11.5	11.39	1.302	1.026	- 0.100	0.233	0.311
4	SAR1	2 441	39	Bluetooth	1 Mbps	Left Ear	0	11.5	11.49	1.302	1.002	- 0.190	0.382	0.499
	ANSI / IEEE C95.1 1992 – SAFETY LIMIT Spatial Peak Uncontrolled Exposure / General Population						Head 1.6 W/kg (mW/g) Averaged over 1 gram							

# 10.2. Standalone Body/Hands SAR Data

Table 10-2 Bluetooth Body/Hands SAR

Plot No.	Device Serial Number	Earphone Side	Frequ	Ch.	Mode	Service	Test Position	Spacing (cm)	Maximum Allowed Power	Measured Conducted Power	Scaling Factor (Duty Cycle)	Scaling Factor (Power)	Power Drift (dB)	Measured SAR 1 g (W/kg)	Reported SAR 1 g (W/kg)	Measured SAR 10 g (W/kg)	Reported SAR 10 g (W/kg)
	SAR1		2 441	39	Bluetooth	1 Mbps	Тор	0	(dBm) 11.5	(dBm) 11.39	1,302	1.026	0.060	0.056	0.075	0.027	0.036
	SAR1		2 441	39	Bluetooth	1 Mbps	Bottom	0	11.5	11.39	1.302	1.026	- 0.010	0.030	0.073	0.027	0.052
_								-			1.302			0.646		0.039	0.052
9	SAR1		2 441	39	Bluetooth	1 Mbps	Front	0	11.5	11.39		1.026	- 0.150	*****	0.863	*****	
	SAR1	Right Ear	2 441	39	Bluetooth	1 Mbps	Rear	0	11.5	11.39	1.302	1.026	- 0.100	0.233	0.311	0.085	0.114
	SAR1	Ü	2 441	39	Bluetooth	1 Mbps	Right	0	11.5	11.39	1.302	1.026	0.120	0.324	0.433	0.119	0.159
	SAR1		2 441	39	Bluetooth	1 Mbps	Left	0	11.5	11.39	1.302	1.026	0.190	0.354	0.473	0.131	0.175
	SAR1		2 402	0	Bluetooth	1 Mbps	Front	0	11.5	11.35	1.302	1.035	0.160	0.617	0.832	0.181	0.244
	SAR1		2 480	78	Bluetooth	1 Mbps	Front	0	11.5	11.28	1.302	1.052	0.170	0.626	0.857	0.180	0.247
	SAR1		2 441	39	Bluetooth	1 Mbps	Тор	0	11.5	11.49	1.302	1.002	- 0.150	0.047	0.061	0.022	0.029
	SAR1		2 441	39	Bluetooth	1 Mbps	Bottom	0	11.5	11.49	1.302	1.002	- 0.190	0.140	0.183	0.053	0.069
	SAR1		2 441	39	Bluetooth	1 Mbps	Front	0	11.5	11.49	1.302	1.002	- 0.020	0.455	0.594	0.147	0.192
	SAR1		2 441	39	Bluetooth	1 Mbps	Rear	0	11.5	11.49	1.302	1.002	- 0.190	0.382	0.499	0.135	0.176
19	SAR1	Left Ear	2 441	39	Bluetooth	1 Mbps	Right	0	11.5	11.49	1.302	1.002	- 0.070	0.809	1.056	0.298	0.389
	SAR1		2 441	39	Bluetooth	1 Mbps	Left	0	11.5	11.49	1.302	1.002	- 0.160	0.373	0.487	0.122	0.159
	SAR1		2 402	0	Bluetooth	1 Mbps	Right	0	11.5	11.42	1.302	1.019	0.040	0.785	1.041	0.288	0.382
	SAR1		2 480	78	Bluetooth	1 Mbps	Right	0	11.5	11.37	1.302	1.030	- 0.050	0.780	1.046	0.285	0.382
	SAR1		2 441	39	Bluetooth	1 Mbps	Right		11.5	11.49	1.302	1.002	- 0.040	0.803	1.048	0.296	0.386
	ANSI / IEEE C95.1 1992 – SAFETY LIMIT Spatial Peak Uncontrolled Exposure / General Population							Body 1.6 W/kg (mW/g) Averaged over 1 gram				Limbs (Hands) 4.0 W/kg (mW/g) Averaged over 10 gram			1		

Note: Green entry represents variability measurement.



#### 10.3. SAR Test Notes

#### General Notes:

- 1. The test data reported are the worst-case SAR values according to test procedures specified in IEEE 1528-2013, and FCC KDB Publication 447498 D01v06.
- 2. Batteries are fully charged at the beginning of the SAR measurements.
- 3. Liquid tissue depth was at least 15.0 cm for all frequencies.
- 4. The manufacturer has confirmed that the device(s) tested have the same physical, mechanical and thermal characteristics and are within operational tolerances expected for production units.
- 5. SAR results were scaled to the maximum allowed power to demonstrate compliance per FCC KDB Publication 447498 D01v06.
- 6. Device was tested using a fixed spacing for body testing. A separation distance of 0 cm was considered because the manufacturer has determined that there will be body available in the marketplace for users to support this separation distance.
- 7. Unless otherwise noted, when 10g SAR measurement is considered, a factor of 2.5 is applied to the thresholds below.
- 8. Per FCC KDB 865664 D01v01r04, variability SAR tests may be performed when the measured SAR results for a frequency band were greater than or equal to 0.8 W/kg. Repeated SAR measurements are highlighted in the tables above for clarity. Please see section 11 for variability analysis.
- Per FCC KDB 447498 D01v06, SAR Testing was performed on the Flat Phantom for normal use for Head.
   Additional SAR Testing was performed on the location closest to the Antenna of similar configuration to demonstrate compliance.
- 10. Right ear means tested with right earbud.
- 11. Left ear means tested with left earbud.

#### Bluetooth Notes:

- Bluetooth SAR was measured with hopping disabled with DH5 operation and Tx Tests test mode type. Per
  October 2016 TCBC Workshop Notes, the reported SAR was scaled to the 100 % transmission duty factor
  to determine compliance. See Section 8.1.1 for the time domain plot and calculation for the duty factor of
  the device.
- 2. Per FCC KDB Publication 447498 D01v06, if the reported (Scaled) SAR measured at the middle channel or highest output power channel for each test configuration is ≤ 0.8 W/kg for 1g evaluations then testing at the other channels is not required for such test configuration(s). When the maximum output power variation across the required test channels is > 1/2 dB, instead of the middle channel, the highest output power channel was used.

**Tested By:** No Gyun, Im / Senior Manager (ONETECH Corp.)



# 11. SAR MEASUREMENT VARIABILITY

# 11.1. Measurement Variability

Per FCC KDB Publication 865664 D01v01r04, SAR measurement variability was assessed for each frequency band, which was determined by the SAR probe calibration point and tissue-equivalent medium used for the device measurements. When both head and body tissue-equivalent media were required for SAR measurements in a frequency band, the variability measurement procedures were applied to the tissue medium with the highest measured SAR, using the highest measured SAR configuration for that tissue-equivalent medium. These additional measurements were repeated after the completion of all measurements requiring the same head or body tissue-equivalent medium in a frequency band. The test device was returned to ambient conditions (normal room temperature) with the battery fully charged before it was re-mounted on the device holder for the repeated measurement(s) to minimize any unexpected variations in the repeated results.

SAR Measurement Variability was assessed using the following procedures for each frequency band:

- 1) When the original highest measured SAR is  $\geq 0.80$  W/kg, the measurement was repeated once.
- 2) A second repeated measurement was performed only if the ratio of largest to smallest SAR for the original and first repeated measurements was > 1.20 or when the original or repeated measurement was ≥ 1.45 W/kg (~ 10 % from the 1 g SAR limit).
- 3) A third repeated measurement was performed only if the original, first or second repeated measurement was ≥ 1.5 W/kg and the ratio of largest to smallest SAR for the original, first and second repeated measurements is > 1.20.
- 4) Repeated measurements are not required when the original highest measured SAR is < 0.80 W/kg.
- 5) When 10 g SAR measurement is considered, a factor of 2.5 is applied to the thresholds above.

**Body Variability Results** 1s 2<sup>nd</sup> 3<sup>rd</sup> Measured Frequency Frequency Repeated Repeated Repeated Test Mode Service Spacing SAR (1 g) Ratio Ratio Ratio Band Position **SAR** (1 g) SAR (1 g) SAR (1 g) MHz Ch. (W/kg) (W/kg) (W/kg) (W/kg) 2 450 2 441 39 Bluetooth 1 Mbps Right 0 cm 0.809 0.803 1.01 N/A N/A N/A N/A ANSI / IEEE C95.1 1992 - SAFETY LIMIT Body 1.6 W/kg (mW/g) **Spatial Peak** Uncontrolled Exposure / General Population Averaged over 1 gram

Table 11-1 Body SAR Measurement Variability Results

# 11.2. Measurement Uncertainty

The measured SAR was < 1.5 W/kg for 1 g and < 3.75 W/kg for 10 g for all frequency bands. Therefore, per KDB Publication 865664 D01v01r04, the extended measurement uncertainty analysis per IEEE 1528-2013 was not required.



# 12. EQUIPMENT LIST

Manufacturer	Model	Description	Cal. Date	Cal. Interval	CaL.Due	Serial No.
SY Corp.	SAR ROOM #3	SAR Shield Room	N/A	N/A	N/A	N/A
STAUBLI	TX90 XLspeag	DASY6 Robot	N/A	N/A	N/A	F/20/0019420/A/001
STAUBLI	CS8Cspeag-Tx90	DASY6 Controller	N/A	N/A	N/A	F/20/0019420/A/001
Speag	SE UMS 028 CA	DASY6 Measurement Server	N/A	N/A	N/A	1676
STAUBLI	SP1	Robot Remote Control	N/A	N/A	N/A	D21142608A
Speag	SE UKS 030 AA	Light Beam SAR #3	N/A	N/A	N/A	1156
Speag	ELI Phantom V8.0	Phantom	N/A	N/A	N/A	2114
Speag	MD4HHTV5	Mounting Device	N/A	N/A	N/A	N/A
Speag	EX3DV4	SAR Probe	2020-08-31	Annual	2021-08-31	7610
Speag	DAE4	Data Acquisition Electronics	2020-08-31	Annual	2021-08-31	1631
Speag	D2450V2	Dipole Antenna	2020-08-18	Biennal	2022-08-18	920
HP	8665B	RF Signal Generator	2020-08-20	Annual	2021-08-20	3744A01349
EMPOWER	BBS3Q7ECK-2001	RF Power Amplifier	2020-08-21	Annual	2021-08-21	1045D/C0536
Agilent	E4419B	Power Meter	2020-08-21	Annual	2021-08-21	MY45100284
Anritsu	ML2495A	Power Meter	2020-07-21	Annual	2021-07-21	1924013
HP	8481H	Power Sensor	2020-08-21	Annual	2021-08-21	3318A17600
HP	8481A	Power Sensor	2020-08-21	Annual	2021-08-21	US37290447
Anritsu	MA2411B	Pulse Power Sensor	2020-07-21	Annual	2021-07-21	1726430
HP	11692D	Dual Directional Coupler	2020-08-20	Annual	2021-08-20	1212A05057
Bird	50-6A-MFN-30	Attenuator	2020-08-20	Annual	2021-08-20	N/A
HP	8491A	Attenuator	2020-08-20	Annual	2021-08-20	63272
WAINWRIGHT	WLJS3000-6EF	Low Pass Filter	2020-08-20	Annual	2021-08-20	1
Speag	DAK-3.5	Dielectric Assessment Kit	2020-11-25	Annual	2021-11-25	1040
Agilent	E8357A	Network Analyzer	2020-08-21	Annual	2021-08-21	US41070399
ROHDE & SCHWARZ	FSP	Spectrum Analyzer	2020-07-15	Annual	2021-07-15	100017
ROHDE & SCHWARZ	FSV40-N	Signal Analyzer	2021-04-16	Annual	2022-04-16	101457
LKM Electronic GmbH	DTM3000-Spezial	Hand-Held Thermometers	2020-08-26	Annual	2021-08-26	3247
CAS	TE-201	Temperature hygrometer	2020-08-25	Annual	2021-08-25	14011777-1

#### Notes:

- 1. CBT (Calibration Before Testing). Prior to testing, the measurement paths containing a cable, amplifier, attenuator, coupler or filter were connected to a calibrated source (i.e. a signal generator) to determine the losses of the measurement path. The power meter offset was then adjusted to compensate for the measurement system losses. This level offset is stored within the power meter before measurements are made. This calibration verification procedure applies to the system verification and output power measurements. The calibrated reading is then taken directly from the power meter after compensation of the losses for all final power measurements.
- 2. All equipment was used solely within its calibration period.



# 13. MEASUREMENT UNCERTAINTIES

Table 13-1 Uncertainty of SAR equipment for measurement Body 0.3 GHz to 3 GHz

			Uncertainty	Uncertainty	Probe	Div.	$C_i$	$C_i$	$U_i(y)$	$U_{i}(y)$	$V_i$
No.		Error Description	Value (1 g)	Value (10 g)	Dist.		(1 g)	(10 g)	(1 g)	(10 g)	or $V_{\it eff}$
			(%)	(%)							
1	U(PR <sub>C</sub> )	Probe Calibration	6.65	6.65	N	1.00	1.00	1.00	6.65	6.65	80
2	U(PR <sub>1</sub> )	Isotropy	1.87	1.87	R	√₃ 1.73	1.00	1.00	1.08	1.08	80
3	U(L)	Linearity	0.60	0.60	R	√₃ 1.73	1.00	1.00	0.35	0.35	80
4	U(PR <sub>MR</sub> )	Probe modulation response	2.40	2.40	R	√3 1.73	1.00	1.00	1.39	1.39	80
6	U(DL)	Detection Limits	1.00	1.00	R	√3 1.73	1.00	1.00	0.58	0.58	80
5	U(BE)	Boundary effect	1.00	1.00	R	√3 1.73	1.00	1.00	0.58	0.58	80
7	U(RE)	Readout Electronics	0.30	0.30	N	1.00	1.00	1.00	0.30	0.30	80
8	U(T <sub>RT</sub> )	Response Time	0.80	0.80	R	√₃ 1.73	1.00	1.00	0.46	0.46	œ
9	$U(T_{II})$	Integration Time	2.60	2.60	R	√3 1.73	1.00	1.00	1.50	1.50	80
10	U(A <sub>NO</sub> )	RF ambient conditions-noise	3.00	3.00	R	√3 1.73	1.00	1.00	1.73	1.73	œ
11	U(A RF)	RF ambient conditions-reflections	3.00	3.00	R	√₃ 1.73	1.00	1.00	1.73	1.73	80
12	U(PR <sub>PT</sub> )	Probe positioner mech. Restrictions	0.40	0.40	R	√₃ 1.73	1.00	1.00	0.23	0.23	80
13	U(PR <sub>PP</sub> )	Probe positioning with respect to phantom she	2.90	2.90	R	√3 1.73	1.00	1.00	1.67	1.67	80
14	U(PP <sub>MSE</sub> )	Post-processing(for max. SAR evaluation)	2.00	2.00	R	√₃ 1.73	1.00	1.00	1.15	1.15	8
15	U(DU)	Device Holder Uncertainty	3.60	3.60	N	1.00	1.00	1.00	3.60	3.60	5.00
16	U(PO <sub>EUT</sub> )	Test sample positioning	1.04	1.27	N	1.00	1.00	1.00	1.04	1.27	9.00
17	U(PS)	Power scaling	0.00	0.00	R	√₃ 1.73	1.00	1.00	0.00	0.00	8
18	U(PD)	Drift of output power(measured SAR drift)	5.00	5.00	R	√₃ 1.73	1.00	1.00	2.89	2.89	80
19	U(PU)	Phantom Uncertainty	7.50	7.50	R	√₃ 1.73	1.00	1.00	4.33	4.33	8
20	U(CS <sub>DPC)</sub>	Algorithm for correcting SAR for deviations in permittivity and conductivity	1.90	1.90	N	1.00	1.00	0.84	1.90	1.60	8
21	U(LC <sub>M</sub> )	Liquid Conductivity (meas.)	2.09	1.90	N	1.00	0.78	0.71	1.63	1.35	5.00
22	U(LP <sub>M</sub> )	Liquid Permittivity (meas.)	0.37	0.42	N	1.00	0.23	0.26	0.09	0.11	5.00
23	U(LC <sub>TU</sub> )	Liquid conductivity(temperature uncertainty)	1.87	1.71	R	√₃ 1.73	0.78	0.71	0.84	0.70	80
24	U(LP <sub>TU</sub> )	Liquid permittivity(temperature uncertainty)	0.13	R	√₃ 1.73	0.23	0.26	0.01	0.02	8	
/		Uc(sar) Combined standard uncertainty (	%)						10.44	10.36	347
/		Extended uncertainty $U(\%)$							20.88	20.72	



### 14. CONCLUSION

#### 14.1. Measurement Conclusion

The SAR evaluation indicates that the EUT complies with the RF radiation exposure limits of the FCC and Innovation, Science, and Economic Development Canada, with respect to all parameters subject to this test. These measurements were taken to simulate the RF effects of RF exposure under worst-case conditions. Precise laboratory measures were taken to assure repeatability of the tests. The results and statements relate only to the item(s) tested.

Please note that the absorption and distribution of electromagnetic energy in the body are very complex phenomena that depend on the mass, shape, and size of the body, the orientation of the body with respect to the field vectors, and the electrical properties of both the body and the environment. Other variables that may play a substantial role in possible biological effects are those that characterize the environment (e.g. ambient temperature, air velocity, relative humidity, and body insulation) and those that characterize the individual (e.g. age, gender, activity level, debilitation, or disease). Because various factors may interact with one another to vary the specific biological outcome of an exposure to electromagnetic fields, any protection guide should consider maximal amplification of biological effects as a result of field-body interactions, environmental conditions, and physiological variables.

# 14.2. Information on the Testing Laboratories

We, Onetech Corp. Laboratory were founded in 1989 to provide our best service in EMC, Radio, Telecom and Safety consultation. Our laboratories are accredited and approved according to ISO/IEC 17025.

If you have any comments, please feel free to contact us at the following:

Address: 43-14, Jinsaegol-gil, Chowol-eup, Gwangju-si, Gyeonggi-do, Korea Republic of, 12735

E-Mail: info@onetech.co.kr

Tel: +82-31-799-9500 Fax: +82-31-799-9599

#### Site Filing:

VCCI (Voluntary Control Council for Interference) – Registration No. R-4112/ C-14617/ G-10666/ T-11842

ISED (Innovation, Science and Economic Development Canada) – Registration No. Site# 3736A-3

KOLAS (Korea Laboratory Accreditation Scheme) - Accreditation NO. KT085

FCC (Federal Communications Commission) - Accreditation No. KR0013

RRA (Radio Research Agency) - Designation No. KR0013



# 15. REFERENCES

- [1] Federal Communications Commission, ET Docket 93-62, Guidelines for Evaluating the Environmental Effects of Radiofrequency Radiation, Aug. 1996.
- [2] ANSI/IEEE C95.1-2005, American National Standard safety levels with respect to human exposure to radio frequency electromagnetic fields, 3kHz to 300GHz, New York: IEEE, 2006.
- [3] ANSI/IEEE C95.1-1992, American National Standard safety levels with respect to human exposure to radio frequency electromagnetic fields, 3kHz to 300GHz, New York: IEEE, Sept. 1992.
- [4] ANSI/IEEE C95.3-2002, IEEE Recommended Practice for the Measurement of Potentially Hazardous Electromagnetic Fields RF and Microwave, New York: IEEE, December 2002.
- [5] IEEE Standards Coordinating Committee 39 –Standards Coordinating Committee 34 IEEE Std. 1528-2013, IEEE Recommended Practice for Determining the Peak Spatial-Average Specific Absorption Rate (SAR) in the Human Head from Wireless Communications Devices: Measurement Techniques.
- [6] NCRP, National Council on Radiation Protection and Measurements, Biological Effects and Exposure Criteria for RadioFrequency Electromagnetic Fields, NCRP Report No. 86, 1986. Reprinted Feb. 1995.
- [7] T. Schmid, O. Egger, N. Kuster, Automated E-field scanning system for dosimetric assessments, IEEE Transaction on Microwave Theory and Techniques, vol. 44, Jan. 1996, pp. 105-113.
- [8] K. Pokovic, T. Schmid, N. Kuster, Robust setup for precise calibration of E-field probes in tissue simulating liquids at mobile communications frequencies, ICECOM97, Oct. 1997, pp. 1 -124.
- [9] K. Pokovic, T. Schmid, and N. Kuster, E-field Probe with improved isotropy in brain simulating liquids, Proceedings of the ELMAR, Zadar, Croatia, June 23-25, 1996, pp. 172-175.
- [10] Schmid & Partner Engineering AG, Application Note: Data Storage and Evaluation, June 1998, p2.
- [11] V. Hombach, K. Meier, M. Burkhardt, E. Kuhn, N. Kuster, The Dependence of EM Energy Absorption upon Human Modeling at 900 MHz, IEEE Transaction on Microwave Theory and Techniques, vol. 44 no. 10, Oct. 1996, pp. 1865-1873.
- [12] N. Kuster and Q. Balzano, Energy absorption mechanism by biological bodies in the near field of dipole antennas above 300MHz, IEEE Transaction on Vehicular Technology, vol. 41, no. 1, Feb. 1992, pp. 17-23.
- [13] G. Hartsgrove, A. Kraszewski, A. Surowiec, Simulated Biological Materials for Electromagnetic Radiation Absorption Studies, University of Ottawa, Bioelectromagnetics, Canada: 1987, pp. 29-36.
- [14] Q. Balzano, O. Garay, T. Manning Jr., Electromagnetic Energy Exposure of Simulated Users of Portable Cellular Telephones, IEEE Transactions on Vehicular Technology, vol. 44, no.3, Aug. 1995.
- [15] W. Gander, Computermathematick, Birkhaeuser, Basel, 1992.
- [16] W.H. Press, S.A. Teukolsky, W.T. Vetterling, and B.P. Flannery, Numerical Recipes in C, The Art of Scientific Computing, Second edition, Cambridge University Press, 1992.



- [17] N. Kuster, R. Kastle, T. Schmid, Dosimetric evaluation of mobile communications equipment with known precision, IEEE Transaction on Communications, vol. E80-B, no. 5, May 1997, pp. 645-652.
- [18] CENELEC CLC/SC111B, European Prestandard (prENV 50166-2), Human Exposure to Electromagnetic Fields Highfrequency: 10kHz-300GHz, Jan. 1995.
- [19] Prof. Dr. Niels Kuster, ETH, Eidgenössische Technische Hoschschule Zürich, Dosimetric Evaluation of the Cellular Phone.
- [20] IEC 62209-1, Measurement procedure for the assessment of specific absorption rate of human exposure to radio frequency fields from hand-held and body-mounted wireless communication devices Part 1: Devices used next to the ear (Frequency range of 300 MHz to 6 GHz), July 2016.
- [21] Innovation, Science, Economic Development Canada RSS-102 Radio Frequency Exposure Compliance of Radiocommunication Apparatus (All Frequency Bands) Issue 5, March 2015.
- [22] Health Canada Safety Code 6 Limits of Human Exposure to Radio Frequency Electromagnetic Fields in the Frequency Range from 3 kHz 300 GHz, 2015
- [23] FCC SAR Test Procedures for 2G-3G Devices, Mobile Hotspot and UMPC Devices KDB Publications 941225, D01-D07
- [24] SAR Measurement Guidance for IEEE 802.11 Transmitters, KDB Publication 248227 D01
- [25] FCC SAR Considerations for Handsets with Multiple Transmitters and Antennas, KDB Publications 648474 D03-D04
- [26] FCC SAR Evaluation Considerations for Laptop, Notebook, Netbook and Tablet Computers, FCC KDB Publication 616217 D04
- [27] FCC SAR Measurement and Reporting Requirements for 100MHz 6 GHz, KDB Publications 865664 D01-D02
- [28] FCC General RF Exposure Guidance and SAR Procedures for Dongles, KDB Publication 447498, D01-D02
- [29] Anexo à Resolução No. 533, de 10 de Septembro de 2009.
- [30] IEC 62209-2, Human exposure to radio frequency fields from hand-held and body-mounted wireless communication devices Human models, instrumentation, and procedures Part 2: Procedure to determine the specific absorption rate (SAR) for wireless communication devices used in close proximity to the human body (frequency range of 30 MHz to 6 GHz), May. 2019.



# **APPENDIX A: SYSTEM VERIFICATION**



Test Laboratory: ONETECH CO., LTD. Lab Date: 6/7/2021

#### System Verification for 2 450 MHz

#### **DUT: D2450V2 - SN:920**

Communication System: CW; Frequency: 2450 MHz; Duty Cycle: 1:1

Medium: HSL2450 Medium parameters used: f=2450 MHz;  $\sigma=1.762$  S/m;  $\epsilon_r=39.247$ ;  $\rho=1000$  kg/m<sup>3</sup>

Ambient Temperature: 22.2 °C; Liquid Temperature: 21.6 °C

#### DASY5 Configuration:

- Probe: EX3DV4 SN7610; ConvF(7.84, 7.84, 7.84) @ 2450 MHz; Calibrated: 8/31/2020
- Sensor-Surface: 1.4mm (Mechanical Surface Detection)
- Electronics: DAE4 Sn1631; Calibrated: 8/31/2020
- Phantom: ELI V8.0 (20deg probe tilt); Type: QD OVA 004 Ax; Serial: 2114
- Measurement SW: DASY52, Version 52.10 (4); SEMCAD X Version 14.6.14 (7483)

# Pin = 100 mW/Area Scan (7x8x1): Measurement grid: dx=12mm, dy=12mm

Maximum value of SAR (measured) = 7.29 W/kg

#### Pin = 100 mW/Zoom Scan (7x7x7)/Cube 0: Measurement grid: dx=5mm, dy=5mm, dz=5mm

Reference Value = 73.56 V/m; Power Drift = -0.02 dB

Peak SAR (extrapolated) = 11.8 W/kg

# SAR(1 g) = 5.24 W/kg; SAR(10 g) = 2.35 W/kg

Smallest distance from peaks to all points 3 dB below = 9 mm

Ratio of SAR at M2 to SAR at M1 = 44%

Maximum value of SAR (measured) = 9.23 W/kg





Test Laboratory: ONETECH CO., LTD. Lab Date: 6/8/2021

#### System Verification for 2 450 MHz

#### **DUT: D2450V2 - SN:920**

Communication System: CW; Frequency: 2450 MHz; Duty Cycle: 1:1

Medium: HSL2450 Medium parameters used: f = 2450 MHz;  $\sigma = 1.829$  S/m;  $\epsilon_r = 38.585$ ;  $\rho = 1000$  kg/m<sup>3</sup> Ambient Temperature: 22.5 °C; Liquid Temperature: 21.9 °C

# DASY5 Configuration:

- Probe: EX3DV4 SN7610; ConvF(7.84, 7.84, 7.84) @ 2450 MHz; Calibrated: 8/31/2020
- Sensor-Surface: 1.4mm (Mechanical Surface Detection)
- Electronics: DAE4 Sn1631; Calibrated: 8/31/2020
- Phantom: ELI V8.0 (20deg probe tilt); Type: QD OVA 004 Ax; Serial: 2114
- Measurement SW: DASY52, Version 52.10 (4); SEMCAD X Version 14.6.14 (7483)

# Pin = 100 mW/Area Scan (7x8x1): Measurement grid: dx=12mm, dy=12mm Maximum value of SAR (measured) = 7.52 W/kg

Pin = 100 mW/Zoom Scan (7x7x7)/Cube 0: Measurement grid: dx=5mm, dy=5mm, dz=5mm

Reference Value = 74.10 V/m; Power Drift = -0.01 dB


Peak SAR (extrapolated) = 12.3 W/kg

# SAR(1 g) = 5.46 W/kg; SAR(10 g) = 2.45 W/kg

Smallest distance from peaks to all points 3 dB below = 9 mm

Ratio of SAR at M2 to SAR at M1 = 44%

Maximum value of SAR (measured) = 9.59 W/kg





# **APPENDIX B: SAR TEST DATA**



Test Laboratory: ONETECH CO., LTD. Lab Date: 6/7/2021

### P01\_Bluetooth\_1 Mbps\_Right Ear\_0 cm\_Ch.39

#### **DUT: TONE-FP5**

Communication System: Bluetooth; Frequency: 2441 MHz; Duty Cycle: 1:1.302 Medium: HSL2450 Medium parameters used: f=2441 MHz;  $\sigma=1.754$  S/m;  $\epsilon_r=39.287$ ;  $\rho=1000$  kg/m³ Ambient Temperature: 22.2 °C; Liquid Temperature: 21.6 °C


#### DASY 5 Configuration:

- Probe: EX3DV4 SN7610; ConvF(7.84, 7.84, 7.84) @ 2441 MHz; Calibrated: 8/31/2020
- Sensor-Surface: 1.4mm (Mechanical Surface Detection)
- Electronics: DAE4 Sn1631; Calibrated: 8/31/2020
- Phantom: ELI V8.0 (20deg probe tilt); Type: QD OVA 004 Ax; Serial: 2114
- Measurement SW: DASY52, Version 52.10 (4); SEMCAD X Version 14.6.14 (7483)
- **Area Scan (7x8x1):** Measurement grid: dx=12mm, dy=12mm Maximum value of SAR (measured) = 0.350 W/kg
- **Zoom Scan (7x7x7)/Cube 0:** Measurement grid: dx=5mm, dy=5mm, dz=5mm Reference Value = 15.79 V/m; Power Drift = -0.10 dB Peak SAR (extrapolated) = 1.04 W/kg

SAR(1 g) = 0.233 W/kg; SAR(10 g) = 0.085 W/kg Smallest distance from peaks to all points 3 dB below = 8.8 mm

Ratio of SAR at M2 to SAR at M1 = 45%

Maximum value of SAR (measured) = 0.530 W/kg





Test Laboratory: ONETECH CO., LTD. Lab Date: 6/8/2021

### P04\_Bluetooth\_1 Mbps\_Left Ear\_0 cm\_Ch.39

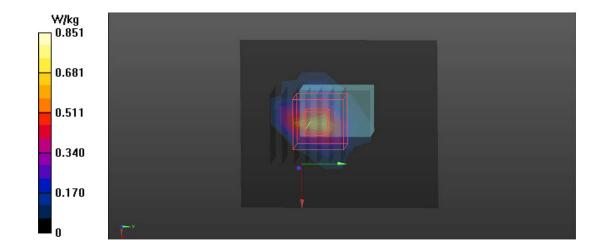
#### **DUT: TONE-FP5**

Communication System: Bluetooth; Frequency: 2441 MHz; Duty Cycle: 1:1.302 Medium: HSL2450 Medium parameters used: f=2441 MHz;  $\sigma=1.818$  S/m;  $\epsilon_r=38.611$ ;  $\rho=1000$  kg/m³ Ambient Temperature: 22.5 °C; Liquid Temperature: 21.9 °C

#### DASY5 Configuration:

- Probe: EX3DV4 SN7610; ConvF(7.84, 7.84, 7.84) @ 2441 MHz; Calibrated: 8/31/2020
- Sensor-Surface: 1.4mm (Mechanical Surface Detection)
- Electronics: DAE4 Sn1631; Calibrated: 8/31/2020
- Phantom: ELI V8.0 (20deg probe tilt); Type: QD OVA 004 Ax; Serial: 2114
- Measurement SW: DASY52, Version 52.10 (4); SEMCAD X Version 14.6.14 (7483)
- **Area Scan (7x8x1):** Measurement grid: dx=12mm, dy=12mm Maximum value of SAR (measured) = 0.663 W/kg
- Zoom Scan (7x7x7)/Cube 0: Measurement grid: dx=5mm, dy=5mm, dz=5mm Reference Value = 16.67 V/m; Power Drift = -0.19 dB Peak SAR (extrapolated) = 1.61 W/kg SAR(1 g) = 0.382 W/kg; SAR(10 g) = 0.135 W/kg

SAR(1 g) = 0.332 W/kg, SAR(10 g) = 0.133 W/kg Smallest distance from peaks to all points 3 dB below = 9.6 mm Ratio of SAR at M2 to SAR at M1 = 47.8% Maximum value of SAR (measured) = 0.851 W/kg





Test Laboratory: ONETECH CO., LTD. Lab Date: 6/7/2021

### P09\_Bluetooth\_1 Mbps\_Front\_0 cm\_Ch.39\_Right Ear


#### **DUT: TONE-FP5**

Communication System: Bluetooth; Frequency: 2441 MHz; Duty Cycle: 1:1.302 Medium: HSL2450 Medium parameters used: f=2441 MHz;  $\sigma=1.754$  S/m;  $\epsilon_r=39.287$ ;  $\rho=1000$  kg/m³ Ambient Temperature: 22.2 °C; Liquid Temperature: 21.6 °C

#### DASY5 Configuration:

- Probe: EX3DV4 SN7610; ConvF(7.84, 7.84, 7.84) @ 2441 MHz; Calibrated: 8/31/2020
- Sensor-Surface: 1.4mm (Mechanical Surface Detection)
- Electronics: DAE4 Sn1631; Calibrated: 8/31/2020
- Phantom: ELI V8.0 (20deg probe tilt); Type: QD OVA 004 Ax; Serial: 2114
- Measurement SW: DASY52, Version 52.10 (4); SEMCAD X Version 14.6.14 (7483)
- **Area Scan (7x8x1):** Measurement grid: dx=12mm, dy=12mm Maximum value of SAR (measured) = 0.676 W/kg
- Zoom Scan (7x7x7)/Cube 0: Measurement grid: dx=5mm, dy=5mm, dz=5mm Reference Value = 27.89 V/m; Power Drift = -0.15 dB Peak SAR (extrapolated) = 3.37 W/kg SAR(1 g) = 0.646 W/kg; SAR(10 g) = 0.189 W/kg

Smallest distance from peaks to all points 3 dB below = 7.6 mm Ratio of SAR at M2 to SAR at M1 = 48.8% Maximum value of SAR (measured) = 1.83 W/kg





Test Laboratory: ONETECH CO., LTD. Lab Date: 6/8/2021

### P19\_Bluetooth\_1 Mbps\_Right\_0 cm\_Ch.39\_Left Ear

#### **DUT: TONE-FP5**


Communication System: Bluetooth; Frequency: 2441 MHz; Duty Cycle: 1:1.302 Medium: HSL2450 Medium parameters used: f=2441 MHz;  $\sigma=1.818$  S/m;  $\epsilon_r=38.611$ ;  $\rho=1000$  kg/m³ Ambient Temperature: 22.5 °C; Liquid Temperature: 21.9 °C

#### DASY5 Configuration:

- Probe: EX3DV4 SN7610; ConvF(7.84, 7.84, 7.84) @ 2441 MHz; Calibrated: 8/31/2020
- Sensor-Surface: 1.4mm (Mechanical Surface Detection)
- Electronics: DAE4 Sn1631; Calibrated: 8/31/2020
- Phantom: ELI V8.0 (20deg probe tilt); Type: QD OVA 004 Ax; Serial: 2114
- Measurement SW: DASY52, Version 52.10 (4); SEMCAD X Version 14.6.14 (7483)
- **Area Scan (7x8x1):** Measurement grid: dx=12mm, dy=12mm Maximum value of SAR (measured) = 1.10 W/kg
- **Zoom Scan (7x7x7)/Cube 0:** Measurement grid: dx=5mm, dy=5mm, dz=5mm Reference Value = 29.80 V/m; Power Drift = -0.07 dB Peak SAR (extrapolated) = 2.22 W/kg

SAR(1 g) = 0.809 W/kg; SAR(10 g) = 0.298 W/kg Smallest distance from peaks to all points 3 dB below = 5.8 mm Ratio of SAR at M2 to SAR at M1 = 39.9%

Maximum value of SAR (measured) = 1.52 W/kg





# **APPENDIX C: PROBE & DIPOLE ANTENNA CALIBRATION**





Swiss Calibration Service

Accreditation No.: SCS 0108

Calibration Laboratory of Schmid & Partner Engineering AG Zeughausstrasse 43, 8004 Zurich, Switzerland

Accredited by the Swiss Accreditation Service (SAS)

The Swiss Accreditation Service is one of the signatories to the EA

Multitateral Agreement for the recognition of calibration certificates

Client Onetech (Dymstec) Cartificate No: EX3-7610\_Aug20/2

# CALIBRATION CERTIFICATE (Replacement of No: EX3-7610\_Aug20)

Object EX3DV4 - SN:7610

Calibratian procedure(a) QA CAL-01.v9, QA CAL-14.v6, QA CAL-23.v5, QA CAL-25.v7

Calibration procedure for dosimetric E-field probes

Calibration date August 31, 2020

This calibration contribute occuments the traceability to national standards, which realize the physical units of measurements (Si). The measurements and the uncertainties with confidence probability are given on the following pages and are part of the certificate

All calibrations have been conducted in the piosed laboratory facility: environment temperature (22 ± 3)°C and humidity < 70%.

Calibration Equipment used (MRTE critical for calibration)

Prznary Standards	ID	Cal Date (Certificate No.)	Scheduled Calibration
Power mater NRP	SN. 104776	01-Apr-20 (No. 217-03100/03101)	Apr21
Power sensor NRP-Z91	5N: 103244	01-Apr-20 (No. 217-03100)	Apr-21
Power sensor NRP-291	5N, 193245	01-Apr-20 (No. 217-03101)	Apr-21
Raference 20 dB Attenuator	5N: 0C2552 (20x)	31-Mar-20 (No. 217-03106)	Apr-21
DAE4	SN: 660	27-Dec-19 (No. DAE4-660 Dec19)	Dec-20
Reference Probe ES30V2	5N: 3013	31-Dec-19 (No. ES3-3013_Dec19)	Dec-20
Secondary Standards	10	Check Date (in House)	Scheduled Check
Power meter E4419B	SN: GB41293874	06-Apr-16 (in house check Jun-20)	In house check: Jun-22
Power sensor E4412A	SN. MY41498087	06-Apr-16 (in house check Jun/20)	In house check: Jun-22
Power sensor E4412A	SN: 000110210	06-Apr-16 (in house check Jun-20)	In house check, Jun-22
RF generator HP 8848C	SN: US3642U01700	04-Aug-99 (in house check Jun-20)	In house check: Jun-22
Network Analyzer E8358A	SN: US41080477	31-Mar-14 (in house check Oct-19)	In house check: Oct-20

Calibrated by:

Jeton Kestrati

Approved by:

Katja Pokovic

Technical Milnager

Issued: September 21, 2020

This calibration certificate shall not be reproduced except in full without written approval of the laboratory

Certificate No: EX3-7610\_Aug20/2

Page 1 of 21



#### Calibration Laboratory of Schmid & Partner Engineering AG Zeughavestrasse 43, 8004 Zurich, Switzerland





S Schweizerischer Kalibrierdiansi
C Service sulses d'étalonnage
Servizie svizzero di faratura
Swiss Calibration Service

Accreditation No.: SCS 0108

accredited by the Swas Accreditation Service (SAS)

The Swiss Accredition Service is one of the signatures to the EA Multilateral Agreement for the recognition of calibration certificates

Glossary:

TSL lissue simulating liquid
NORMx,y,z sensitivity in free space
ConvF sensitivity in TSL / NORMx,y,z
DCP diode compression point

CF crest factor (1/duty\_cycle) of the RF signal A, B, C, D modulation dependent linearization parameters

Polarization \( \phi \) o rotation around probe axis

Polarization 9 8 rotation around an axis that is in the plane normal to probe exis (at measurement center).

te., 3 = 0 is normal to probe axis

Connector Angle Information used in DASY system to align probe sensor X to the robot coordinate system

# Calibration is Performed According to the Following Standards:

- a) IEEE Sid 1528-2013, "IEEE Recommended Practice for Determining the Peak Spatial-Averaged Specific Absorption Rate (SAR) in the Human Head from Wireless Communications Devices: Measurement Techniques", June 2013
- Techniques', June 2013
  b) IEC 62209-1, ", "Measurement procedure for the assessment of Specific Absorption Rate (SAR) from hand-held and body-mounted devices used next to the ear (frequency range of 300 MHz to 6 GHz)", July 2016
- c) IEC 62209-2, "Procedure to determine the Specific Absorption Rale (SAR) for wheless communication devices used in close proximity to the human body (frequency range of 30 MHz to 6 GHz)", March 2010.
- d) KDB 865664, "SAR Measurement Requirements for 100 MHz to 6 GHz"

#### Methods Applied and Interpretation of Parameters:

- NORMx,y,z Assessed for E-field polarization 9 = 0 (f ≤ 900 MHz in TEM-cell; f > 1800 MHz: R22 waveguide).
   NORMx,y,z are only intermediate values, i.e., the uncertainties of NORMx,y,z does not affect the E<sup>2</sup>-field uncertainty inside TSL (see below ConvF).
- NORM(I)x,y,z = NORMx,y,z \* frequency\_response (see Frequency Response Chart). This linearization is
  implemented in DASY4 software versions later than 4.2. The uncertainty of the frequency response is included
  in the stated uncertainty of ConvF.
- DCPx,y,z. DCP are numerical linearization parameters assessed based on the data of power sweep with CW signal (no uncertainty required). DCP does not depend on frequency nor media.
- PAR: PAR is the Peak to Average Ratio that is not calibrated but determined based on the signal characteristics
- Ax.y.z; Bx.y.z; Cx.y.z; Dx.y.z; VRx.y.z: A, B, C. D are numerical linearization parameters assessed based on the data of power sweep for specific modulation signal. The parameters do not depend on frequency nor media. VR is the maximum calibration range expressed in RMS voltage across the diode.
- ConvF and Boundary Effect Parameters: Assessed in flat phantom using E-field (or Temperature Transfer Standard for f ≤ 800 MHz) and inside waveguide using analytical field distributions based on power measurements for f > 800 MHz. The same setups are used for assessment of the parameters applied for boundary compensation (alpha, depth) of which typical uncertainty values are given. These parameters are used in DASY4 software to Improve probe accuracy close to the boundary. The sensitivity in TSL corresponds to NORMx,y,z \* ConvF whereby the uncertainty corresponds to that given for ConvF. A frequency dependent ConvF is used in DASY version 4.4 and higher which allows extending the validity from ± 50 MHz to ± 100 MHz.
- Spherical isotropy (3D deviation from isotropy): in a field of low gradients realized using a flat phantom exposed by a patch antenna.
- Sensor Offset: The sensor offset corresponds to the offset of virtual measurement center from the probe tip (on probe axis). No tolerance required.
- Connector Angle: The angle is assessed using the information gained by determining the NORMx (no uncertainty required).

Certificate No: EX3-7610\_Aug20/2



EX3DV4 - SN:7610

August 31, 2020

# DASY/EASY - Parameters of Probe: EX3DV4 - SN:7610

#### **Basic Calibration Parameters**

	Sensor X	Sensor Y	Sensor Z	Unc (k=2)
Norm $(\mu V/(V/m)^2)^A$	0.59	0.69	0.73	± 10.1 %
DCP (mV) <sup>8</sup>	109.5	107.6	109.7	

Calibration Results for Modulation Response

UID	Communication System Name		A dB	B dB√μV	С	D dB	VR mV	Max dev.	Max Unc <sup>E</sup> (k=2)
0	CW	X	0.00	0.00	1.00	0.00	143.5	±3.5 %	± 4.7 %
		Y	0.00	0.00	1.00	7.55	138.1	1	1 3 3 1 10
		Z	0.00	0.00	1.00		148.7		
10352-	Pulse Waveform (200Hz, 10%)	X	1.66	61.48	7.21	10.00	60.0	± 4.0 %	± 9.6 %
AAA	The state of the s	Y	1.48	60.58	6.56	1000	60.0	100	5 34 5 5 5 5
		Z	1.62	60.93	6.61		60.0		
10353-	Pulse Waveform (200Hz, 20%)	X	0.89	60.00	5.56	6.99	80.0	±3.1%	± 9.6 %
AAA	1 1 1 1 1 1 1 1 1 1 1 1 1 1 1 1 1 1 1	Y	0.87	60.00	5.36	20.00	80.0	1000	
	the second second second	Z	0.84	60.00	5.06		80.0		
10354-	Pulse Waveform (200Hz, 40%)	X	2.00	66.00	7.00	3.98	95.0	±1.9 %	± 9.6 %
AAA		Y	0.52	60.00	4.43	100	95.0		
		Z	2.00	64.00	5.00		95.0		
10355-	Pulse Waveform (200Hz, 60%)	X	14.86	130.41	0.52	2.22	120.0	± 2.4 %	± 9.6 %
AAA.		Y	16.47	136.36	0.06		120.0		
		Z	13.12	143,97	13.20		120.0	1	
10387-	QPSK Waveform, 1 MHz	X	0.91	63.05	11.66	1.00	150.0	±4.0 %	± 9.6 %
AAA	1 - 2 - 2 - 1 - 1 - 1 - 1 - 1 - 1 - 1 -	Y	0.85	64.31	12.14		150.0	2	10.00
		Z	0.56	61.13	10.27		150.0		
10388-	QPSK Waveform, 10 MHz	X	1.47	63.87	13.05	0.00	150.0	± 1.6 %	±9.6 %
AAA	To see the contraction of	Y	1.51	65.10	13.57		150.0	2000	
	A Track of Labour Street	Z	1.24	63.18	12.29		150.0		
10396-	64-QAM Waveform, 100 kHz	X	1.74	64.17	15.38	3.01	150.0	± 0.9 %	± 9.6 %
AAA		Y	1.84	65.27	16.11		150.0		
		2	1.64	63.38	14.90		150.0		
10399-	64-QAM Waveform, 40 MHz	X	2.93	65.34	14.38	0.00	150.0	± 1.9 %	± 9.6 %
AAA		Y	2.83	65.22	14.35		150.0		
		Z	2.73	65.03	14.14		150.0		
10414-	WLAN CCDF, 64-QAM, 40MHz	X	4.13	64.99	14.70	0.00	150.0	± 4.0 %	± 9.6 %
AAA		Y	4.13	65.76	15.08		150.0		
		Z	3.78	64.97	14.55		150.0		

Note: For details on UID parameters see Appendix

The reported uncertainty of measurement is stated as the standard uncertainty of measurement multiplied by the coverage factor k=2, which for a normal distribution corresponds to a coverage probability of approximately 95%.

Certificate No: EX3-7610\_Aug20/2

Page 3 of 21

A The uncertainties of Norm X.Y.Z do not affect the E<sup>2</sup>-field uncertainty inside TSL (see Page 5).

B Numerical linearization parameter: uncertainty not required.

E Uncertainty is determined using the max. deviation from linear response applying rectangular distribution and is expressed for the square of the field value.



EX3DV4— SN:7610 August 31, 2020

# DASY/EASY - Parameters of Probe: EX3DV4 - SN:7610

### Sensor Model Parameters

	C1 fF	C2 fF	α V <sup>-1</sup>	T1 ms.V <sup>-2</sup>	T2 ms.V <sup>-1</sup>	T3 ms	T4 V <sup>-2</sup>	T5 V-1	Т6
X	19.1	133.25	31.26	6.75	0.00	4.93	0.63	0.00	1.00
Y	14.5	101.96	31.50	6.56	0.00	4.90	0.54	0.00	1.00
Z	11.8	83.04	31.75	3.45	0.00	4.90	0.45	0.00	1.00

#### Other Probe Parameters

Sensor Arrangement	Triangular
Connector Angle (°)	-77.3
Mechanical Surface Detection Mode	enabled
Optical Surface Detection Mode	disabled
Probe Overall Length	337 mm
Probe Body Diameter	10 mm
Tip Length	9 mm
Tip Diameter	2.5 mm
Probe Tip to Sensor X Calibration Point	1 mm
Probe Tip to Sensor Y Calibration Point	1 mm
Probe Tip to Sensor Z Calibration Point	1 mm
Recommended Measurement Distance from Surface	1.4 mm

Note: Measurement distance from surface can be increased to 3-4 mm for an Area Scan job.



EX3DV4-SN:7610

August 31, 2020

# DASY/EASY - Parameters of Probe: EX3DV4 - SN:7610

#### Calibration Parameter Determined in Head Tissue Simulating Media

f (MHz) <sup>C</sup>	Relative Permittivity <sup>F</sup>	Conductivity (S/m) <sup>F</sup>	ConvF X	ConvF Y	ConvF Z	Alpha <sup>G</sup>	Depth <sup>G</sup> (mm)	Unc (k=2)
750	41.9	0.89	11.17	11.17	11.17	0.40	0.80	± 12.0 %
835	41.5	0.90	10.69	10.69	10.69	0.47	0.80	± 12.0 %
900	41.5	0.97	10.43	10.43	10.43	0.34	0.94	± 12.0 %
1750	40,1	1.37	8.76	8.76	8.76	0.35	0.88	± 12.0 %
1950	40.0	1.40	8.40	8.40	8.40	0.35	0.88	± 12.0 9
2300	39.5	1.67	8.17	8.17	8.17	0.29	0.95	± 12.0 9
2450	39.2	1.80	7.84	7.84	7.84	0.20	1.06	± 12.0 %
2600	39.0	1.96	7.59	7.59	7.59	0.32	0.99	± 12.0 %
3500	37.9	2.91	6.84	6.84	6.84	0.35	1.35	± 13.1 %
3700	37.7	3.12	6.80	6.80	6.80	0.35	1.35	± 13.1 %
5200	36.0	4.66	5.56	5.56	5.56	0.40	1.80	± 13.1 %
5300	35.9	4.76	5.45	5.45	5.45	0.40	1,80	± 13.1 %
5500	35.6	4.96	5.04	5.04	5.04	0.40	1.80	± 13.1 %
5600	35.5	5.07	4.94	4.94	4.94	0.40	1.80	± 13.1 %
5800	35.3	5.27	5.00	5.00	5.00	0.40	1.80	± 13.1 %

Frequency validity above 300 MHz of ± 100 MHz only applies for DASY v4.4 and higher (see Page 2), else it is restricted to ± 50 MHz. The uncertainty is the RSS of the ConvF uncertainty at calibration frequency and the uncertainty for the indicated frequency band. Frequency validity below 300 MHz is ± 10, 25, 40, 50 and 70 MHz for ConvF assessments at 30, 64, 128, 150 and 220 MHz respectively. Validity of ConvF assessed at 6 MHz is 4-9 MHz, and ConvF assessed at 13 MHz is 9-19 MHz. Above 5 GHz frequency validity can be extended to ± 110 MHz.

At frequencies below 3 GHz, the validity of tissue parameters (s and of) can be relaxed to ± 10% if liquid compensation formula is applied to measured SAR values. At frequencies above 3 GHz, the validity of tissue parameters (s and of) is restricted to ± 5%. The uncertainty is the RSS of the ConvF uncertainty for indicated target tissue parameters.

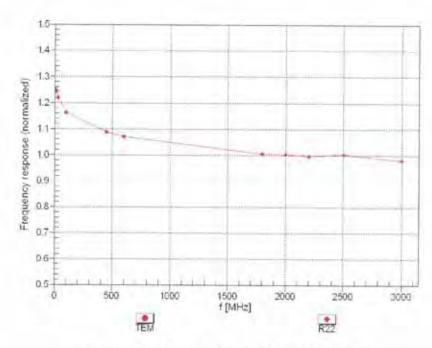
Apha/Depth are determined during calibration. SPEAG warrants that the remaining deviation due to the boundary effect after compensation is always less than ± 1% for frequencies below 3 GHz and below ± 2% for frequencies between 3-6 GHz at any distance larger than half the probe tip diameter from the boundary.

Certificate No: EX3-7610\_Aug20/2

Page 5 of 21



# Frequency Response of E-Field (TEM-Cell:ifi110 EXX, Waveguide: R22)

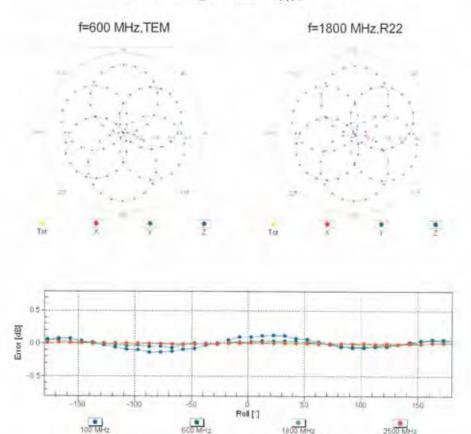


Uncertainty of Frequency Response of E-field: ± 6.3% (k=2)

Certificate No: EX3-7610\_Aug20/2 Page 6 of 21



# Receiving Pattern (6), 9 = 0°



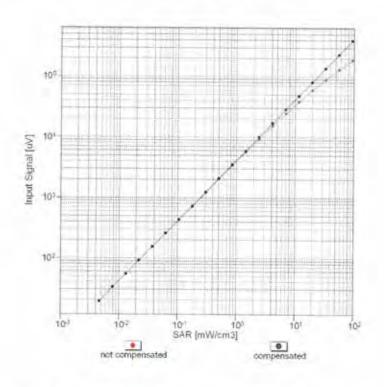
Uncertainty of Axial Isotropy Assessment: ± 0.5% (k=2)

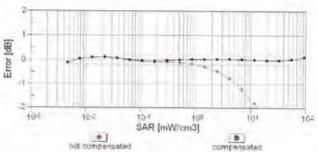
Certificate No: EX3-7610\_Aug20/2

Page 7 of 21



# Dynamic Range f(SAR<sub>head</sub>) (TEM cell , f<sub>eval</sub>= 1900 MHz)



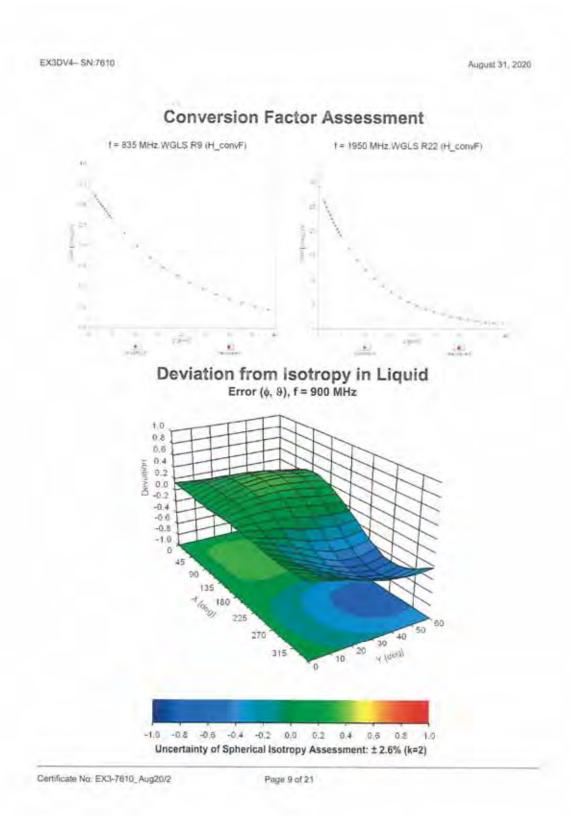


Uncertainty of Linearity Assessment: ± 0.6% (k=2)

Certificate No: EX3-7610\_Aug20/2

Page 8 of 21







#### Appendix: Modulation Calibration Parameters

UID	Rev	Communication System Name	Group	PAR (dB)	Unc <sup>E</sup> (k=2)
0		CW	CW	0.00	± 4.7 %
10010	CAA	SAR Validation (Square, 100ms, 10ms)	Test	10.00	± 9.6 %
10011	CAB	UMTS-FDD (WCDMA)	WCDMA	2.91	± 9.6 %
10012	CAB	IEEE 802.11b WiFi 2.4 GHz (DSSS, 1 Mbps)	WLAN	1.87	± 9.6 %
10013	CAB	IEEE 802.11g WiFi 2.4 GHz (DSSS-OFDM, 6 Mbps)	WLAN	9.46	± 9.6 %
10021	DAC	GSM-FDD (TDMA, GMSK)	GSM	9.39	± 9.6 %
10023	DAC	GPRS-FDD (TDMA, GMSK, TN 0)	GSM	9.57	± 9.6 %
10024	DAC	GPRS-FDD (TDMA, GMSK, TN 0-1)	GSM	6.56	± 9.6 %
10025	DAC	EDGE-FDD (TDMA, 8PSK, TN 0)	GSM	12.62	± 9.6 %
10026	DAC	EDGE-FDD (TDMA, 8PSK, TN 0-1)	GSM	9.55	± 9.6 %
10027	DAC	GPRS-FDD (TDMA, GMSK, TN 0-1-2)	GSM	4.80	±9.6 %
10028	DAC	GPRS-FDD (TDMA, GMSK, TN 0-1-2-3)	GSM	3.55	±9.6 %
10029	DAC	EDGE-FDD (TDMA, 8PSK, TN 0-1-2)	GSM	7.78	± 9.6 %
10030	CAA	IEEE 802.15.1 Bluetooth (GFSK, DH1)	Bluetooth	5.30	±9.6 %
10031	CAA	IEEE 802.15.1 Bluetooth (GFSK, DH3)	Bluetooth	1.87	±9.6 %
10032	CAA	IEEE 802.15.1 Bluetooth (GFSK, DH5)	Bluetooth	1.16	± 9.6 %
10033	CAA	IEEE 802,15.1 Bluetooth (PI/4-DQPSK, DH1)	Bluetooth	7.74	± 9.6 %
10034	CAA	IEEE 802.15.1 Bluetooth (PI/4-DQPSK, DH3)	Bluetooth	4.53	
10035	CAA	IEEE 802,15.1 Bluetooth (PI/4-DQPSK, DH5)	Bluetooth	3.83	±9.6 %
10036	CAA	IEEE 802.15.1 Bluetooth (8-DPSK, DH1)	Bluetooth		± 9.6 %
10037	CAA	IEEE 802.15.1 Bluetooth (8-DPSK, DH1)		8.01	± 9.6 %
10037	CAA	IEEE 802.15.1 Bluetooth (8-DPSK, DH3)	Bluetooth	4.77	± 9.6 %
10039	CAB	CDMA2000 (1xRTT, RC1)	Bluetooth	4.10	± 9.6 %
	1 1 1 1 1 1 1 1 1 1 1 1 1 1 1 1 1 1 1 1		CDMA2000	4.57	±9.6 %
10042	CAB	IS-54 / IS-136 FDD (TDMA/FDM, PI/4-DQPSK, Halfrate)	AMPS	7.78	± 9.6 %
10044	CAA	IS-91/EIA/TIA-553 FDD (FDMA, FM)	AMPS	0.00	±9.6 %
10048	CAA	DECT (TDD, TDMA/FDM, GFSK, Full Slot, 24)	DECT	13.80	± 9.6 %
10049	CAA	DECT (TDD, TDMA/FDM, GFSK, Double Slot, 12)	DECT	10.79	± 9.6 %
10056	CAA	UMTS-TDD (TD-SCDMA, 1.28 Mcps)	TD-SCDMA	11.01	±9.6 %
10058	DAC	EDGE-FDD (TDMA, 8PSK, TN 0-1-2-3)	GSM	6.52	± 9.6 %
10059	CAB	IEEE 802.11b WIFI 2.4 GHz (DSSS, 2 Mbps)	WLAN	2.12	±9.6 %
10060	CAB	IEEE 802.11b WiFi 2.4 GHz (DSSS, 5.5 Mbps)	WLAN	2.83	±9.6 %
10061	CAB	IEEE 802.11b WiFi 2.4 GHz (DSSS, 11 Mbps)	WLAN	3.60	± 9.6 %
10062	CAC	IEEE 802.11a/h WiFi 5 GHz (OFDM, 6 Mbps)	WLAN	8.68	± 9.6 %
10063	CAC	IEEE 802.11a/h WiFi 5 GHz (OFDM, 9 Mbps)	WLAN	8.63	±9.6%
10064	CAC	IEEE 802.11a/h WiFi 5 GHz (OFDM, 12 Mbps)	WLAN	9.09	±9.6 %
10065	CAC	IEEE 802.11a/h WiFi 5 GHz (OFDM, 18 Mbps)	WLAN	9.00	± 9.6 %
10066	CAC	IEEE 802.11a/h WiFi 5 GHz (OFDM, 24 Mbps)	WLAN	9.38	± 9.6 %
10067	CAC	IEEE 802.11a/h WiFi 5 GHz (OFDM, 36 Mbps)	WLAN	10.12	±9.6 %
10068	CAC	IEEE 802.11a/h WiFI 5 GHz (OFDM, 48 Mbps)	WLAN	10.24	±9.6 %
10069	CAC	IEEE 802.11a/h WiFi 5 GHz (OFDM, 54 Mbps)	WLAN	10.56	±9.6 %
10071	CAB	IEEE 802.11g WiFi 2.4 GHz (DSSS/OFDM, 9 Mbps)	WLAN	9.83	±9.6%
10072	CAB	IEEE 802,11g WiFi 2.4 GHz (DSSS/OFDM, 12 Mbps)	WLAN	9.62	±9.6 %
10073	CAB	IEEE 802.11g WiFi 2.4 GHz (DSSS/OFDM, 18 Mbps)	WLAN	9.94	±9.6 %
10074	CAB	IEEE 802.11g WiFi 2.4 GHz (DSSS/OFDM, 24 Mbps)	WLAN	10.30	±9.6 %
10075	CAB	IEEE 802.11g WiFi 2.4 GHz (DSSS/OFDM, 36 Mbps)	WLAN	10.77	±9.6 %
10076	CAB	IEEE 802.11g WiFi 2.4 GHz (DSSS/OFDM, 48 Mbps)	WLAN	10.94	±9.6 %
10077	CAB	IEEE 802.11g WiFi 2.4 GHz (DSSS/OFDM, 54 Mbps)	WLAN	11.00	±9.6 %
10081	CAB	CDMA2000 (1xRTT, RC3)	CDMA2000	3.97	±9.6 %
10082	CAB	IS-54 / IS-136 FDD (TDMA/FDM, PI/4-DQPSK, Fullrate)	AMPS	4,77	±9.6 %
10090	DAC	GPRS-FDD (TDMA, GMSK, TN 0-4)	GSM	6.56	±9.6 %
10097	CAB	UMTS-FDD (HSDPA)	WCDMA	3.98	±9.6%
0098	CAB	UMTS-FDD (HSUPA, Subtest 2)	WCDMA		
0099	DAC	EDGE-FDD (TDMA, 8PSK, TN 0-4)	GSM	3.98	± 9.6 %
10100	CAE			9.55	±9.6 %
10101	CAE	LTE-FDD (SC-FDMA, 100% RB, 20 MHz, QPSK)	LTE-FDD	5.67	±9.6 %
	_	LTE-FDD (SC-FDMA, 100% RB, 20 MHz, 16-QAM)	LTE-FDD	6.42	±9.6 %
10102	CAE	LTE-FDD (SC-FDMA, 100% RB, 20 MHz, 64-QAM)	LTE-FDD	6.60	±9.6 %
10103	CAG	LTE-TDD (SC-FDMA, 100% RB, 20 MHz, QPSK)	LTE-TDD	9.29	±9.6 %
10104	CAG	LTE-TDD (SC-FDMA, 100% RB, 20 MHz, 16-QAM)	LTE-TDD	9.97	±9.6%
10105	CAG	LTE-TDD (SC-FDMA, 100% RB, 20 MHz, 64-QAM)	LTE-TDD	10.01	±9.6%
10108	CAG	LTE-FDD (SC-FDMA, 100% RB, 10 MHz, QPSK)	LTE-FDD	5.80	±9.6 %



10109	CAG	LTE-FDD (SC-FDMA, 100% RB, 10 MHz, 16-QAM)	LTE-FDD	6.43	± 9.6 %
10110	CAG	LTE-FDD (SC-FDMA, 100% RB, 5 MHz, QPSK)	LTE-FDD	5.75	± 9.6 %
10111	CAG	LTE-FDD (SC-FDMA, 100% RB, 5 MHz, 16-QAM)	LTE-FDD	6.44	± 9.6 %
10112	CAG	LTE-FDD (SC-FDMA, 100% RB, 10 MHz, 64-QAM)	LTE-FDD	6.59	± 9.6 %
10113	CAG	LTE-FDD (SC-FDMA, 100% RB, 5 MHz, 64-QAM)	LTE-FDD	6.62	± 9.6 %
10114	CAC	IEEE 802.11n (HT Greenfield, 13.5 Mbps, BPSK)	WLAN	8.10	± 9.6 %
10115	CAC	IEEE 802.11n (HT Greenfield, 81 Mbps, 16-QAM)	WLAN	8.46	± 9.6 %
10116	CAC	IEEE 802.11n (HT Greenfield, 135 Mbps, 64-QAM)	WLAN	8.15	± 9.6 %
10117	CAC	IEEE 802.11n (HT Mixed, 13.5 Mbps, BPSK)	WLAN	8.07	± 9.6 %
10118	CAC	IEEE 802.11n (HT Mixed, 81 Mbps, 16-QAM)	WLAN	8.59	± 9.6 %
10119	CAC	IEEE 802.11n (HT Mixed, 135 Mbps, 64-QAM)	WLAN	8.13	± 9.6 %
10140	CAE	LTE-FDD (SC-FDMA, 100% RB, 15 MHz, 16-QAM)	LTE-FDD	6.49	± 9.6 %
10141	CAE	LTE-FDD (SC-FDMA, 100% RB, 15 MHz, 64-QAM)	LTE-FDD	6.53	± 9.6 %
10142	CAE	LTE-FDD (SC-FDMA, 100% RB, 3 MHz, QPSK)	LTE-FOD	5.73	± 9.6 %
10143	CAE	LTE-FDD (SC-FDMA, 100% RB, 3 MHz, 16-QAM)	LTE-FDD	6.35	± 9.6 %
10144	CAE	LTE-FDD (SC-FDMA, 100% RB, 3 MHz, 64-QAM)	LTE-FDD	6.65	± 9.6 %
10145	CAF	LTE-FDD (SC-FDMA, 100% RB, 1.4 MHz, QPSK)	LTE-FDD	5.76	± 9.6 %
10146	CAF	LTE-FDD (SC-FDMA, 100% RB, 1.4 MHz, 16-QAM)	LTE-FDD	6.41	± 9.6 %
10147	CAF	LTE-FDD (SC-FDMA, 100% RB, 1.4 MHz, 64-QAM)	LTE-FDD	6.72	± 9.6 %
10149	CAE	LTE-FDD (SC-FDMA, 50% RB, 20 MHz, 16-QAM)	LTE-FDD	6.42	
10150	CAE	LTE-FDD (SC-FDMA, 50% RB, 20 MHz, 16-QAM)	LTE-FDD		± 9.6 %
10151	CAG	LTE-TDD (SC-FDMA, 50% RB, 20 MHz, 64-QAM)	LTE-FDD	6.60	± 9.6 %
10152	CAG	LTE-TDD (SC-FDMA, 50% RB, 20 MHz, 16-QAM)	LTE-TDD	9.28	± 9.6 %
10153	CAG	LTE-TDD (SC-FDMA, 50% RB, 20 MHz, 64-QAM)		9.92	±9.6 %
10154	CAG	LTE-FDD (SC-FDMA, 50% RB, 20 MHz, 64-QAM)	LTE-TDD	10.05	± 9.6 %
10155	CAG		LTE-FDD	5.75	± 9.6 %
10156	CAG	LTE-FDD (SC-FDMA, 50% RB, 10 MHz, 16-QAM)	LTE-FDD	6.43	±9.6 %
10157	CAG	LTE-FDD (SC-FDMA, 50% RB, 5 MHz, QPSK)	LTE-FDD	5.79	±9.6 %
		LTE-FDD (SC-FDMA, 50% RB, 5 MHz, 16-QAM)	LTE-FDD	6.49	±9.6 %
10158	CAG	LTE-FDD (SC-FDMA, 50% RB, 10 MHz, 64-QAM)	LTE-FDD	6.62	±9.6 %
10159	CAG	LTE-FDD (SC-FDMA, 50% RB, 5 MHz, 64-QAM)	LTE-FDD	6.56	±9.6 %
10160	CAE	LTE-FDD (SC-FDMA, 50% RB, 15 MHz, QPSK)	LTE-FDD	5.82	±9.6 %
10161	CAE	LTE-FDD (SC-FDMA, 50% RB, 15 MHz, 16-QAM)	LTE-FDD	6.43	±9.6 %
10162	CAE	LTE-FDD (SC-FDMA, 50% RB, 15 MHz, 64-QAM)	LTE-FDD	6.58	±9.6 %
10166	GAF	LTE-FDD (SC-FDMA, 50% RB, 1.4 MHz, QPSK)	LTE-FDD	5.46	± 9.6 %
10167	CAF	LTE-FDD (SC-FDMA, 50% RB, 1.4 MHz, 16-QAM)	LTE-FDD	6.21	±9.6 %
10168	CAF	LTE-FDD (SC-FDMA, 50% RB, 1.4 MHz, 64-QAM)	LTE-FDD	6.79	± 9.6 %
10169	CAE	LTE-FDD (SC-FDMA, 1 RB, 20 MHz, QPSK)	LTE-FDD	5.73	± 9.6 %
10170	CAE	LTE-FDD (SC-FDMA, 1 RB, 20 MHz, 16-QAM)	LTE-FDD	6.52	±9.6 %
10171	AAE	LTE-FDD (SC-FDMA, 1 RB, 20 MHz, 64-QAM)	LTE-FDD	6.49	± 9.6 %
10172	CAG	LTE-TDD (SC-FDMA, 1 RB, 20 MHz, QPSK)	LTE-TDD	9.21	± 9.6 %
10173	CAG	LTE-TDD (SC-FDMA, 1 RB, 20 MHz, 16-QAM)	LTE-TOD	9.48	± 9.6 %
10174	CAG	LTE-TDD (SC-FDMA, 1 RB, 20 MHz, 64-QAM)	LTE-TDD	10.25	± 9.6 %
10175	CAG	LTE-FDD (SC-FDMA, 1 RB, 10 MHz, QPSK)	LTE-FDD	5.72	± 9.6 %
10176	CAG	LTE-FDD (SC-FDMA, 1 RB, 10 MHz, 16-QAM)	LTE-FDD	6.52	± 9.6 %
10177	CAI	LTE-FDD (SC-FDMA, 1 RB, 5 MHz, QPSK)	LTE-FDD	5.73	± 9.6 %
10178	CAG	LTE-FDD (SC-FDMA, 1 RB, 5 MHz, 16-QAM)	LTE-FDD	6.52	±9.6 %
10179	CAG	LTE-FDD (SC-FDMA, 1 RB, 10 MHz, 64-QAM)	LTE-FDD	6.50	±9.6%
10180	CAG	LTE-FDD (SC-FDMA, 1 RB, 5 MHz, 64-QAM)	LTE-FDD	6.50	±9.6 %
10181	CAE	LTE-FDD (SC-FDMA, 1 RB, 15 MHz, QPSK)	LTE-FDD	5.72	± 9.6 %
10182	CAE	LTE-FDD (SC-FDMA, 1 RB, 15 MHz, 16-QAM)	LTE-FDD	6.52	± 9.6 %
10183	AAD	LTE-FDD (SC-FDMA, 1 RB, 15 MHz, 64-QAM)	LTE-FDD	6.50	±9.6 %
10184	CAE	LTE-FDD (SC-FDMA, 1 RB, 3 MHz, QPSK)	LTE-FDD	5.73	±9.6 %
10185	CAE	LTE-FDD (SC-FDMA, 1 RB, 3 MHz, 16-QAM)	LTE-FDD	6.51	± 9.6 %
10186	AAE	LTE-FDD (SC-FDMA, 1 RB, 3 MHz, 64-QAM)	LTE-FDD	6.50	± 9.6 %
10187	CAF	LTE-FDD (SC-FDMA, 1 RB, 1.4 MHz, QPSK)	LTE-FDD	5.73	± 9.6 %
10188	CAF	LTE-FDD (SC-FDMA, 1 RB, 1.4 MHz, 16-QAM)	LTE-FDD	6.52	± 9.6 %
10189	AAF	LTE-FDD (SC-FDMA, 1 RB, 1.4 MHz, 64-QAM)	LTE-FDD	6.50	± 9.6 %
10193	CAC	IEEE 802.11n (HT Greenfield, 6.5 Mbps, BPSK)	WLAN	8.09	± 9.6 %
10194	CAC	IEEE 802.11n (HT Greenfield, 39 Mbps, 16-QAM)	WLAN	8.12	±9.6 %
10195	CAC	IEEE 802.11n (HT Greenfield, 65 Mbps, 64-QAM)	WLAN	8.21	±9.6 %
10196	CAC	IEEE 802.11n (HT Mixed, 6.5 Mbps, BPSK)	WLAN	8.10	± 9.6 %
10197	CAC	IEEE 802.11n (HT Mixed, 39 Mbps, 16-QAM)	WLAN		
10198	CAC	IEEE 802:11n (HT Mixed, 55 Mbps, 10-QAM)	WLAN	8.13	±9.6 %
10219	CAC			8.27	±9.6%
10213	CAC	IEEE 802,11n (HT Mixed, 7.2 Mbps, BPSK)	WLAN	8.03	±9.6%

Page 11 of 21



10220	CAC	IEEE 802.11n (HT Mixed, 43.3 Mbps, 16-QAM)	WLAN	8.13	± 9.6 %
10221	CAC	IEEE 802.11n (HT Mixed, 72.2 Mbps, 64-QAM)	WLAN	8.27	± 9.6 %
10222	CAC	IEEE 802.11n (HT Mixed, 15 Mbps, BPSK)	WLAN	8.06	± 9.6 %
10223	CAC	IEEE 802.11n (HT Mixed, 90 Mbps, 16-QAM)	WLAN	8.48	± 9.6 %
10224	CAC	IEEE 802.11n (HT Mixed, 150 Mbps, 64-QAM)	WLAN	8.08	± 9.6 %
10225	CAB	UMTS-FDD (HSPA+)	WCDMA	5.97	± 9.6 %
10226	CAB	LTE-TDD (SC-FDMA, 1 RB, 1.4 MHz, 16-QAM)	LTE-TDD	9.49	± 9.6 %
10227	CAB	LTE-TDD (SC-FDMA, 1 RB, 1.4 MHz, 64-QAM)	LTE-TDD	10.26	± 9.6 %
10228	CAB	LTE-TDD (SC-FDMA, 1 RB, 1.4 MHz, QPSK)	LTE-TDD	9.22	
10229	CAD	LTE-TDD (SC-FDMA, 1 RB, 3 MHz, 16-QAM)	LTE-TDD		± 9.6 %
10230	CAD	LTE-TDD (SC-FDMA, 1 RB, 3 MHz, 64-QAM)	LTE-TDD	9.48	± 9.6 %
10231	CAD	LTE-TDD (SC-FDMA, 1 RB, 3 MHz, QPSK)		10.25	± 9.6 %
10232	CAG	LTE-TDD (SC-FDMA, 1 RB, 5 MHz, 16-QAM)	LTE-TDD	9.19	± 9.6 %
10233	CAG	LTE-TDD (SC-FDMA, 1 RB, 5 MHz, 16-QAM)	LTE-TDD	9.48	± 9.6 %
10234	CAG	LTE-TDD (SC-FDMA, 1 RB, 5 MHz, QPSK)	LTE-TDD	10.25	± 9.6 %
10235	CAG		LTE-TDD	9.21	± 9.6 %
10236	CAG	LTE-TDD (SC-FDMA, 1 RB, 10 MHz, 16-QAM)	LTE-TDD	9.48	± 9.6 %
10236		LTE-TDD (SC-FDMA, 1 RB, 10 MHz, 64-QAM)	LTE-TDD	10.25	± 9.6 %
	CAG	LTE-TDD (SC-FDMA, 1 RB, 10 MHz, QPSK)	LTE-TDD	9.21	± 9.6 %
10238	CAF	LTE-TDD (SC-FDMA, 1 RB, 15 MHz, 16-QAM)	LTE-TDD	9.48	± 9.6 %
10239	CAF	LTE-TDD (SC-FDMA, 1 RB, 15 MHz, 64-QAM)	LTE-TDD	10.25	± 9.6 %
10240	CAF	LTE-TDD (SC-FDMA, 1 RB, 15 MHz, QPSK)	LTE-TDD	9.21	±9.6%
10241	CAB	LTE-TDD (SC-FDMA, 50% RB, 1.4 MHz, 16-QAM)	LTE-TDD	9.82	± 9.6 %
10242	CAB	LTE-TDD (SC-FDMA, 50% RB, 1.4 MHz, 64-QAM)	LTE-TDD	9.86	±9.6 %
10243	CAB	LTE-TDD (SC-FDMA, 50% RB, 1.4 MHz, QPSK)	LTE-TDD	9.46	± 9.6 %
10244	CAD	LTE-TDD (SC-FDMA, 50% RB, 3 MHz, 16-QAM)	LTE-TDD	10.06	± 9.6 %
10245	CAD	LTE-TDD (SC-FDMA, 50% RB, 3 MHz, 64-QAM)	LTE-TDD	10.06	± 9.6 %
10246	CAD	LTE-TDD (SC-FDMA, 50% RB, 3 MHz, QPSK)	LTE-TDD	9.30	± 9.6 %
10247	CAG	LTE-TDD (SC-FDMA, 50% RB, 5 MHz, 16-QAM)	LTE-TDD	9.91	± 9.6 %
10248	CAG	LTE-TDD (SC-FDMA, 50% RB, 5 MHz, 64-QAM)	LTE-TDD	10.09	± 9.6 %
10249	CAG	LTE-TDD (SC-FDMA, 50% RB, 5 MHz, QPSK)	LTE-TDD	9.29	± 9.6 %
10250.	CAG	LTE-TDD (SC-FDMA, 50% RB, 10 MHz, 16-QAM)	LTE-TDD	9.81	± 9.6 %
10251	CAG	LTE-TDD (SC-FDMA, 50% RB, 10 MHz, 64-QAM)	LTE-TDD	10.17	± 9.6 %
10252	CAG	LTE-TDD (SC-FDMA, 50% RB, 10 MHz, QPSK)	LTE-TDD	9.24	±9.6 %
10253	CAF	LTE-TDD (SC-FDMA, 50% RB, 15 MHz, 16-QAM)	LTE-TDD	9.90	± 9.6 %
10254	CAF	LTE-TDD (SC-FDMA, 50% RB, 15 MHz, 64-QAM)	LTE-TDD	10.14	±9.6 %
10255	CAF	LTE-TDD (SC-FDMA, 50% RB, 15 MHz, QPSK)	LTE-TDD	9.20	
10256	CAB	LTE-TDD (SC-FDMA, 100% RB, 1.4 MHz, 16-QAM)	LTE-TDD	9.96	±9.6 %
10257	CAB	LTE-TDD (SC-FDMA, 100% RB, 1.4 MHz, 64-QAM)	LTE-TDD	10.08	±9.6 %
10258	CAB	LTE-TDD (SC-FDMA, 100% RB, 1.4 MHz, QPSK)	LTE-TDD		± 9.6 %
10259	CAD	LTE-TDD (SC-FDMA, 100% RB, 3 MHz, 16-QAM)		9:34	±9.6 %
10260	CAD	LTE-TDD (SC-FDMA, 100% RB, 3 MHz, 64-QAM)	LTE-TOD	9.98	±9.6 %
10261	CAD	LTE-TDD (SC-FDMA, 100% RB, 3 MHz, QPSK)	LTE-TOD	9.97	±9.6 %
10262	CAG	LTE-TDD (SC-FDMA, 100% RB, 5 MHz, 16-QAM)	LTE-TDD	9.24	± 9.6 %
0263	CAG		LTE-TDD	9.83	± 9.6 %
10263		LTE-TDD (SC-FDMA, 100% RB, 5 MHz, 64-QAM)	LTE-TDD	10.16	± 9.6 %
0265	CAG	LTE-TDD (SC-FDMA, 100% RB, 5 MHz, QPSK)	LTE-TDD	9.23	± 9.6 %
	CAG	LTE-TDD (SC-FDMA, 100% RB, 10 MHz, 16-QAM)	LTE-TDD	9.92	± 9.6 %
0266	CAG	LTE-TDD (SC-FDMA, 100% RB, 10 MHz, 64-QAM)	LTE-TDD	10.07	± 9.6 %
0267	CAG	LTE-TDD (SC-FDMA, 100% RB, 10 MHz, QPSK)	LTE-TDD	9.30	± 9.6 %
0268	CAF	LTE-TDD (SC-FDMA, 100% RB, 15 MHz, 16-QAM)	LTE-TDD	10.06	± 9.6 %
0269	CAF	LTE-TDD (SC-FDMA, 100% RB, 15 MHz, 64-QAM).	LTE-TDD	10.13	±9.6 %
0270	CAF	LTE-TDD (SC-FDMA, 100% RB, 15 MHz, QPSK)	LTE-TDD	9.58	±9.6 %
0274	CAB	UMTS-FDD (HSUPA, Subtest 5, 3GPP Rel8.10)	WCDMA	4.87	±9.6 %
0275	CAB	UMTS-FDD (HSUPA, Subtest 5, 3GPP Rel8.4)	WCDMA	3.96	±9.6 %
0277	CAA	PHS (QPSK)	PHS	11.81	± 9.6 %
0278	CAA	PHS (QPSK, BW 884MHz, Rolloff 0.5)	PHS	11.81	± 9.6 %
0279	CAA	PHS (QPSK, BW 884MHz, Rolloff 0.38)	PHS	12.18	± 9.6 %
0290	AAB	CDMA2000, RC1, SO55, Full Rate	CDMA2000	3.91	± 9.6 %
0291	AAB	CDMA2000, RC3, SO55, Full Rate	CDMA2000	3.46	± 9.6 %
0292	AAB	CDMA2000, RC3, SO32, Full Rate	CDMA2000	3.39	± 9.6 %
0293	AAB	CDMA2000, RC3, SO3, Full Rate	CDMA2000	3.50	± 9.6 %
10295	AAB	CDMA2000, RC1, SO3, 1/8th Rate 25 fr.	CDMA2000		
0297	AAD	LTE-FDD (SC-FDMA, 50% RB, 20 MHz, QPSK)	LTE-FDD	12.49	±9.6 %
0298	AAD	LTE-FDD (SC-FDMA, 50% RB, 3 MHz, QPSK)		5.81	± 9.6 %
0299	AAD		LTE-FDD	5.72	± 9.6 %
ULUN	MML	LTE-FDD (SC-FDMA, 50% RB, 3 MHz, 16-QAM)	LTE-FDD	6.39	± 9.6 %

Page 12 of 21



10300	AAD	LTE-FDD (SC-FDMA, 50% RB, 3 MHz, 64-QAM)	LTE-FDD	6.60	± 9.6 %
10301	AAA	IEEE 802.16e WIMAX (29:18, 5ms, 10MHz, QPSK, PUSC)	WiMAX	12.03	± 9.6 %
10302	AAA	IEEE 802.16e WiMAX (29:18, 5ms, 10MHz, QPSK, PUSC, 3CTRL)	WiMAX	12.57	± 9.6 %
10303	AAA	IEEE 802.16e WiMAX (31:15, 5ms, 10MHz, 64QAM, PUSC)	WiMAX	12.52	± 9.6 %
10304	AAA	IEEE 802.16e WIMAX (29:18, 5ms, 10MHz, 64QAM, PUSC)	WiMAX	11.86	± 9.6 %
10305	AAA	IEEE 802.16e WIMAX (31:15, 10ms, 10MHz, 64QAM, PUSC)	WiMAX	15.24	± 9.6 %
10306	AAA	IEEE 802.16e WIMAX (29:18, 10ms, 10MHz, 64QAM, PUSC)	WiMAX	14.67	± 9.6 %
10307	AAA	IEEE 802.16e WIMAX (29:18, 10ms, 10MHz, QPSK, PUSC)	WiMAX	14.49	± 9.6 %
10308	AAA	IEEE 802.16e WiMAX (29:18, 10ms, 10MHz, 16QAM, PUSC)	WiMAX	14.46	± 9.6 %
10309	AAA	IEEE 802.16e WIMAX (29:18, 10ms, 10MHz, 16QAM,AMC 2x3)	WiMAX	14.58	± 9.6 %
10310	AAA	IEEE 802.16e WiMAX (29:18, 10ms, 10MHz, QPSK, AMC 2x3	WiMAX	14.57	± 9.6 %
10311	AAD	LTE-FDD (SC-FDMA, 100% RB, 15 MHz, QPSK)	LTE-FDD	6.06	± 9.6 %
10313	AAA	IDEN 1:3	IDEN	10.51	± 9.6 %
10314	AAA	IDEN 1:6	IDEN	13.48	± 9.6 %
10315	AAB	IEEE 802.11b WiFi 2.4 GHz (DSSS, 1 Mbps, 96pc dc)	WLAN	1.71	± 9.6 %
10316	AAB	IEEE 802.11g WiFi 2.4 GHz (ERP-OFDM, 6 Mbps, 96pc dc)	WLAN	8.36	± 9.6 %
10317	AAC	IEEE 802.11a WiFi 5 GHz (OFDM, 6 Mbps, 96pc dc)	WLAN	8.36	± 9.6 %
10352	AAA	Pulse Waveform (200Hz, 10%)	Generic	10.00	
10353	AAA	Pulse Waveform (200Hz, 20%)	Generic		± 9.6 %
10354	AAA	Pulse Waveform (200Hz, 40%)	Generic	6.99	±9.6 %
10355	AAA	Pulse Waveform (200Hz, 40%)  Pulse Waveform (200Hz, 60%)		3.98	±9.6 %
10356	AAA	Pulse Waveform (200Hz, 80%)	Generic	2.22	±9.6 %
10336	AAA		Generic	0.97	± 9.6 %
10388	AAA	QPSK Waveform, 1 MHz	Generic	5.10	± 9.6 %
10396	AAA	QPSK Waveform, 10 MHz	Generic	5.22	±9.6 %
		64-QAM Waveform, 100 kHz	Generic	6.27	±9.6 %
10399	AAA	64-QAM Waveform, 40 MHz	Generic	6.27	±9.6 %
10400	AAD	IEEE 802.11ac WiFi (20MHz, 64-QAM, 99pc dc)	WLAN	8.37	±9.6 %
10401	AAD	IEEE 802.11ac WiFi (40MHz, 64-QAM, 99pc dc)	WLAN	8.60	±9.6 %
10402	AAD	IEEE 802.11ac WiFi (80MHz, 64-QAM, 99pc dc)	WLAN	8.53	±9.6 %
10403	AAB	CDMA2000 (1xEV-DO, Rev. 0)	CDMA2000	3,76	± 9.6 %
10404	AAB	CDMA2000 (1xEV-DO, Rev. A)	CDMA2000	3,77	±9.6 %
10406	AAB	CDMA2000, RC3, SO32, SCH0, Full Rate	CDMA2000	5.22	±9.6 %
10410	AAG	LTE-TDD (SC-FDMA, 1 RB, 10 MHz, QPSK, UL Sub=2,3,4,7,8,9)	LTE-TDD	7.82	±9.6 %
10414	AAA	WLAN GCDF, 64-QAM, 40MHz	Generic	8.54	± 9.6 %
10415	AAA	IEEE 802.11b WiFi 2.4 GHz (DSSS, 1 Mbps, 99pc dc)	WLAN	1.54	±9.6 %
10416	AAA	IEEE 802,11g WiFi 2.4 GHz (ERP-OFDM, 6 Mbps, 99pc dc)	WLAN	8.23	±9.6 %
10417	AAB	IEEE 802.11a/h WiFl 5 GHz (OFDM, 6 Mbps, 99pc dc)	WLAN.	8.23	±9.6 %
10418	AAA	IEEE 802.11g WiFi 2.4 GHz (DSSS-OFDM, 6 Mbps, 99pc, Long)	WLAN	8.14	±9.6%
10419	AAA	IEEE 802.11g WiFi 2.4 GHz (DSSS-OFDM, 6 Mbps, 99pc, Short)	WLAN	8.19	± 9.6 %
10422	AAB	IEEE 802.11n (HT Greenfield, 7.2 Mbps, BPSK)	WLAN	8.32	± 9.6 %
10423	AAB	IEEE 802.11n (HT Greenfield, 43.3 Mbps, 16-QAM)	WLAN	8.47	±9.6 %
10424	AAB	IEEE 802.11n (HT Greenfield, 72.2 Mbps, 64-QAM)	WLAN	8.40	± 9.6 %
10425	AAB	IEEE 802.11n (HT Greenfield, 15 Mbps, BPSK)	WLAN	8.41	± 9.6 %
10426	AAB	IEEE 802.11n (HT Greenfield, 90 Mbps, 16-QAM)	WLAN	8.45	± 9.6 %
10427	AAB	IEEE 802.11n (HT Greenfield, 150 Mbps, 64-QAM)	WLAN	8.41	± 9.6 %
10430	AAD	LTE-FDD (OFDMA, 5 MHz, E-TM 3.1)	LTE-FDD	8.28	
10431	AAD	LTE-FDD (OFDMA, 10 MHz, E-TM 3.1)	LTE-FDD		±9.6 %
10432	AAC	LTE-FDD (OFDMA, 15 MHz, E-TM 3.1)		8.38	±9.6 %
0433	AAC	LTE-FDD (OFDMA, 13 MHz, E-TM 3.1)	LTE-FDD	8.34	± 9.6 %
10434	AAA	W-CDMA (BS Test Model 1, 64 DPCH)	LTE-FDD	8.34	±9.6 %
10434	AAF		WCDMA	8.60	±9.6 %
10435	AAD	LTE-TDD (SC-FDMA, 1 RB, 20 MHz, QPSK, UL Sub)	LTE-TDD	7.82	±9.6 %
10447	AAD	LTE-FDD (OFDMA, 5 MHz, E-TM 3.1, Clipping 44%)	LTE-FDD	7.56	±9.6 %
	1000	LTE-FDD (OFDMA, 10 MHz, E-TM 3.1, Clippin 44%)	LTE-FDD	7.53	±9.6 %
10449	AAC	LTE-FDD (OFDMA, 15 MHz, E-TM 3.1, Cliping 44%)	LTE-FDD	7.51	±9.6%
10450	AAC	LTE-FDD (OFDMA, 20 MHz, E-TM 3.1, Clipping 44%)	LTE-FDD	7.48	±9.6 %
10451	AAA	W-CDMA (BS Test Model 1, 64 DPCH, Clipping 44%)	WCDMA	7.59	±9.6 %
10453	AAD	Validation (Square, 10ms, 1ms)	Test	10.00	±9.6 %
10456	AAB	IEEE 802.11ac WiFi (160MHz, 64-QAM, 99pc dc)	WLAN	8.63	± 9.6 %
10457	AAA	UMTS-FDD (DC-HSDPA)	WCDMA	6.62	±9.6 %
10458	AAA	CDMA2000 (1xEV-DO, Rev. B, 2 carriers)	CDMA2000	6.55	±9.6 %
10459	AAA	CDMA2000 (1xEV-DO, Rev. B, 3 carriers)	CDMA2000	8.25	±9.6 %
10460	AAA	UMTS-FDD (WCDMA, AMR)	WCDMA	2.39	± 9.6 %
10461	AAB	LTE-TDD (SC-FDMA, 1 RB, 1.4 MHz, QPSK, UL Sub)	LTE-TDD	7.82	± 9.6 %
10462	AAB				

Certificate No: EX3-7610\_Aug20/2

Page 13 of 21



10463	AAB	LTE-TDD (SC-FDMA, 1 RB, 1.4 MHz, 64-QAM, UL Sub)	LTE-TDD	8.56	± 9.6 %
10464	AAC	LTE-TDD (SC-FDMA, 1 RB, 3 MHz, QPSK, UL Sub)	LTE-TDD	7.82	± 9.6 %
10465	AAC	LTE-TDD (SC-FDMA, 1 RB, 3 MHz, 16-QAM, UL Sub)	LTE-TDD	8.32	± 9.6 %
10466	AAC	LTE-TDD (SC-FDMA, 1 RB, 3 MHz, 64-QAM, UL Sub)	LTE-TDD	8.57	±9.6 %
10467	AAF	LTE-TDD (SC-FDMA, 1 RB, 5 MHz, QPSK, UL Sub)	LTE-TDD	7.82	± 9.6 %
10468	AAF	LTE-TDD (SC-FDMA, 1 RB, 5 MHz, 16-QAM, UL Sub)	LTE-TDD	8.32	± 9.6 %
10469	AAF	LTE-TDD (SC-FDMA, 1 RB, 5 MHz, 64-QAM, UL Sub)	LTE-TDD	8.56	± 9.6 %
10470	AAF	LTE-TDD (SC-FDMA, 1 RB, 10 MHz, QPSK, UL Sub)	LTE-TDD	7.82	± 9.6 %
10471	AAF	LTE-TDD (SC-FDMA, 1 RB, 10 MHz, 16-QAM, UL Sub)	LTE-TDD	8.32	± 9.6 %
10472	AAF	LTE-TDD (SC-FDMA, 1 RB, 10 MHz, 64-QAM, UL Sub)	LTE-TDD	8.57	± 9.6 %
10473	AAE	LTE-TDD (SC-FDMA, 1 RB, 15 MHz, QPSK, UL Sub)	LTE-TDD	7.82	± 9.6 %
10474	AAE	LTE-TDD (SC-FDMA, 1 RB, 15 MHz, 16-QAM, UL Sub)	LTE-TDD	8.32	± 9.6 %
10475	AAE	LTE-TDD (SC-FDMA, 1 RB, 15 MHz, 64-QAM, UL Sub)	LTE-TDD	8.57	± 9.6 %
10477	AAF	LTE-TDD (SC-FDMA, 1 RB, 20 MHz, 16-QAM, UL Sub)	LTE-TDD	8.32	± 9.6 %
10478	AAF	LTE-TDD (SC-FDMA, 1 RB, 20 MHz, 64-QAM, UL Sub)	LTE-TDD	8.57	± 9.6 %
10479	AAB	LTE-TDD (SC-FDMA, 50% RB, 1.4 MHz, QPSK, UL Sub)	LTE-TDD	7.74	± 9.6 %
10480	AAB	LTE-TDD (SC-FDMA, 50% RB, 1.4 MHz, 16-QAM, UL Sub)	LTE-TDD		
10481	AAB	LTE-TDD (SC-FDMA, 50% RB, 1.4 MHz, 64-QAM, UL Sub)	LTE-TDD	8.18	± 9.6 %
10482	AAC	LTE-TDD (SC-FDMA, 50% RB, 3 MHz, QPSK, UL Sub)		8.45	± 9.6 %
10483	AAC	LTE-TDD (SC-FDMA, 50% RB, 3 MHz, 16-QAM, Sub)	LTE-TDD	7.71	± 9.6 %
10484	AAC		LTE-TDD	8.39	± 9.6 %
10485	AAF	LTE-TDD (SC-FDMA, 50% RB, 3 MHz, 64-QAM, UL Sub)	LTE-TDD	8.47	± 9.6 %
10485	AAF	LTE-TDD (SC-FDMA, 50% RB, 5 MHz, QPSK, UL Sub)	LTE-TDD	7.59	± 9.6 %
10486	AAF	LTE-TDD (SC-FDMA, 50% RB, 5 MHz, 16-QAM, UL Sub)	LTE-TDD	8.38	± 9.6 %
	7.51,41,100	LTE-TDD (SC-FDMA, 50% RB, 5 MHz, 64-QAM, UL Sub)	LTE-TDD	8.60	± 9.6 %
10488	AAF	LTE-TDD (SC-FDMA, 50% RB, 10 MHz, QPSK, UL Sub)	LTE-TDD	7.70	± 9.6 %
10489	AAF	LTE-TDD (SC-FDMA, 50% RB, 10 MHz, 16-QAM, UL Sub)	LTE-TDD	8.31	± 9.6 %
10490	AAF	LTE-TDD (SC-FDMA, 50% RB, 10 MHz, 64-QAM, UL Sub)	LTE-TDD	8.54	± 9.6 %
10491	AAE	LTE-TDD (SC-FDMA, 50% RB, 15 MHz, QPSK, UL Sub)	LTE-TDD	7.74	± 9.6 %
10492	AAE	LTE-TDD (SC-FDMA, 50% RB, 15 MHz, 16-QAM, UL Sub)	LTE-TDD	8.41	± 9.6 %
10493	AAE	LTE-TDD (SC-FDMA, 50% RB, 15 MHz, 64-QAM, UL Sub)	LTE-TDD	8.55	±9.6 %
10494	AAF	LTE-TDD (SC-FDMA, 50% RB, 20 MHz, QPSK, UL Sub)	LTE-TDD	7.74	±9.6 %
10495	AAF	LTE-TDD (SC-FDMA, 50% RB, 20 MHz, 16-QAM, UL Sub)	LTE-TDD	8.37	± 9.6 %
10496	AAF	LTE-TDD (SC-FDMA, 50% RB, 20 MHz, 64-QAM, UL Sub)	LTE-TDD	8.54	± 9.6 %
10497	AAB	LTE-TDD (SC-FDMA, 100% RB, 1.4 MHz, QPSK, UL Sub)	LTE-TDD	7.67	±9.6 %
10498	AAB	LTE-TDD (SC-FDMA, 100% RB, 1.4 MHz, 16-QAM, UL Sub)	LTE-TDD	8.40	±9.6 %
10499	AAB	LTE-TDD (SC-FDMA, 100% RB, 1.4 MHz, 64-QAM, UL Sub)	LTE-TDD	8.68	±9.6 %
10500	AAC	LTE-TDD (SC-FDMA, 100% RB, 3 MHz, QPSK, UL Sub)	LTE-TDD	7,67	± 9.6 %
10501	AAC	LTE-TDD (SC-FDMA, 100% RB, 3 MHz, 16-QAM, UL Sub)	LTE-TDD	8.44	±9.6 %
10502	AAC	LTE-TDD (SC-FDMA, 100% RB, 3 MHz, 64-QAM, UL Sub)	LTE-TDD	8.52	± 9.6 %
10503	AAF	LTE-TDD (SC-FDMA, 100% RB, 5 MHz, QPSK, UL Sub)	LTE-TDD	7.72	± 9.6 %
10504	AAF	LTE-TDD (SC-FDMA, 100% RB, 5 MHz, 16-QAM, UL Sub)	LTE-TDD	8.31	± 9.6 %
10505	AAF	LTE-TDD (SC-FDMA, 100% RB, 5 MHz, 64-QAM, UL Sub)	LTE-TDD	8.54	± 9.6 %
10506	AAF	LTE-TDD (SC-FDMA, 100% RB, 10 MHz, QPSK, UL Sub)	LTE-TDD	7.74	± 9.6 %
10507	AAF	LTE-TDD (SC-FDMA, 100% RB, 10 MHz, 16-QAM, UL Sub)	LTE-TDD		
10508	AAF	LTE-TDD (SC-FDMA, 100% RB, 10 MHz, 64-QAM, UL Sub)	LTE-TDD	8.36	± 9.6 %
10509	AAE	LTE-TDD (SC-FDMA, 100% RB, 15 MHz, QPSK, UL Sub)		8.55	± 9.6 %
10510	AAE	LTE-TDD (SC-FDMA, 100% RB, 15 MHz, 16-QAM, UL Sub)	LTE-TOD	7.99	± 9.6 %
10511	AAE	LTE-TOD (SC-FDMA, 100% RB, 15 MHz, 16-QAM, UL Sub)	LTE-TDD	8.49	± 9.6 %
10512	AAF	LIETOD (SC EDMA 100% PD 20 MM, 04-QAM, DE SUB)	LTE-TDD	8.51	± 9.6 %
10512	AAF	LTE-TDD (SC-FDMA, 100% RB, 20 MHz, QPSK, UL Sub)	LTE-TDD	7.74	±9.6 %
		LTE-TDD (SC-FDMA, 100% RB, 20 MHz, 16-QAM, UL Sub)	LTE-TDD	8.42	±9.6 %
0514	AAF	LTE-TDD (SC-FDMA, 100% RB, 20 MHz, 64-QAM, UL Sub)	LTE-TDD	8.45	±9.6 %
0515	AAA	IEEE 802,11b WiFi 2.4 GHz (DSSS, 2 Mbps, 99pc dc)	WLAN	1.58	± 9.6 %
0516	AAA	IEEE 802.11b WiFi 2.4 GHz (DSSS, 5.5 Mbps, 99pc dc)	WLAN	1.57	±9.6 %
0517	AAA	IEEE 802 11b WiFi 2.4 GHz (DSSS, 11 Mbps, 99pc dc)	WLAN	1.58	±9.6%
0518	AAB	IEEE 802.11a/h WiFi 5 GHz (OFDM, 9 Mbps, 99pc dc)	WLAN	8.23	±9.6%
0519	AAB	IEEE 802.11a/h WiFi 5 GHz (OFDM, 12 Mbps, 99pc dc)	WLAN	8.39	±9.6%
0520	AAB	IEEE 802.11a/h WiFi 5 GHz (OFDM, 18 Mbps, 99pc dc)	WLAN	8.12	±9.6 %
0521	AAB	IEEE 802.11a/h WiFl 5 GHz (OFDM, 24 Mbps, 99pc dc)	WLAN	7.97	±9.6 %
0522	AAB	IEEE 802.11a/h WiFi 5 GHz (OFDM, 36 Mbps, 99pc dc)	WLAN	8.45	± 9.6 %
0523	AAB	IEEE 802.11a/h WiFi 5 GHz (OFDM, 48 Mbps, 99pc dc)	WLAN	8.08	± 9.6 %
0524	AAB	IEEE 802.11a/h WiFi 5 GHz (OFDM, 54 Mbps, 99pc dc)	WLAN	8.27	± 9.6 %
0525	AAB	IEEE 802.11ac WiFi (20MHz, MCS0, 99pc dc)	WLAN	8.36	± 9.6 %
0526	AAB	IEEE 802.11ac WiFi (20MHz, MCS1, 99pc dc)	WLAN	8.42	± 9.6 %
0527	AAB	IEEE 802.11ac WiFi (20MHz, MCS2, 99pc dc)	The second secon	40.00	

Page 14 of 21



IEEE 802.11ac WiFi (20MHz, MCS6, 99pc dc)	10583	AAB	IEEE 802.11a/h WiFi 5 GHz (OFDM, 6 Mbps, 90pc dc)	WLAN	8.67 8.59	± 9.6 %
IEEE 802.11ac WIFI (20MHz, MCSR, 99pc dc)	10582	AAA	IEEE 802.11g WiFi 2.4 GHz (DSSS-OFDM, 54 Mbps, 90pc dc)			
IEEE 802.11ac WIFI (20MHz, MCS7, 99pc dc)	10581	AAA	IEEE 802.11g WIFI 2.4 GHz (DSSS-OFDM, 48 Mbps, 90pc dc)			
IEEE 802.11ac WIFI (20MHz, MCSR, 99pc dc)	10580	AAA	IEEE 802.11g WiFi 2.4 GHz (DSSS-OFDM, 36 Mbps, 90pc dc)	WLAN		
IEEE 802.11ac WIFI (20MHz, MCS7, 99pc dc)	10579	AAA	IEEE 802.11g WiFi 2.4 GHz (DSSS-OFDM, 24 Mbps, 90pc dc)	WLAN		
IEEE 802.11ac WIFI (20MHz, MCSR, 99pc dc)	10578	AAA	IEEE 802.11g WiFi 2.4 GHz (DSSS-OFDM, 18 Mbps, 90pc dc)			
IEEE 802.11ac WiFi (20MHz, MCSR, 99pc dc)   WLAN   8.38 ± 9.6 %   IEEE 802.11ac WiFi (40MHz, MCSR, 99pc dc)   WLAN   8.45 ± 9.6 %   IEEE 802.11ac WiFi (40MHz, MCSR, 99pc dc)   WLAN   8.45 ± 9.6 %   IEEE 802.11ac WiFi (40MHz, MCSR, 99pc dc)   WLAN   8.45 ± 9.6 %   IEEE 802.11ac WiFi (40MHz, MCSR, 99pc dc)   WLAN   8.45 ± 9.6 %   IEEE 802.11ac WiFi (40MHz, MCSR, 99pc dc)   WLAN   8.44 ± 9.6 %   IEEE 802.11ac WiFi (40MHz, MCSR, 99pc dc)   WLAN   8.54 ± 9.6 %   IEEE 802.11ac WiFi (40MHz, MCSR, 99pc dc)   WLAN   8.54 ± 9.6 %   IEEE 802.11ac WiFi (40MHz, MCSR, 99pc dc)   WLAN   8.54 ± 9.6 %   IEEE 802.11ac WiFi (40MHz, MCSR, 99pc dc)   WLAN   8.46 ± 9.6 %   IEEE 802.11ac WiFi (40MHz, MCSR, 99pc dc)   WLAN   8.46 ± 9.6 %   IEEE 802.11ac WiFi (40MHz, MCSR, 99pc dc)   WLAN   8.46 ± 9.6 %   IEEE 802.11ac WiFi (40MHz, MCSR, 99pc dc)   WLAN   8.46 ± 9.6 %   IEEE 802.11ac WiFi (40MHz, MCSR, 99pc dc)   WLAN   8.46 ± 9.6 %   IEEE 802.11ac WiFi (80MHz, MCSR, 99pc dc)   WLAN   8.47 ± 9.6 %   IEEE 802.11ac WiFi (80MHz, MCSR, 99pc dc)   WLAN   8.47 ± 9.6 %   IEEE 802.11ac WiFi (80MHz, MCSR, 99pc dc)   WLAN   8.47 ± 9.6 %   IEEE 802.11ac WiFi (80MHz, MCSR, 99pc dc)   WLAN   8.47 ± 9.6 %   IEEE 802.11ac WiFi (80MHz, MCSR, 99pc dc)   WLAN   8.49 ± 9.6 %   IEEE 802.11ac WiFi (80MHz, MCSR, 99pc dc)   WLAN   8.49 ± 9.6 %   IEEE 802.11ac WiFi (80MHz, MCSR, 99pc dc)   WLAN   8.49 ± 9.6 %   IEEE 802.11ac WiFi (80MHz, MCSR, 99pc dc)   WLAN   8.49 ± 9.6 %   IEEE 802.11ac WiFi (80MHz, MCSR, 99pc dc)   WLAN   8.49 ± 9.6 %   IEEE 802.11ac WiFi (80MHz, MCSR, 99pc dc)   WLAN   8.45 ± 9.6 %   IEEE 802.11ac WiFi (80MHz, MCSR, 99pc dc)   WLAN   8.45 ± 9.6 %   IEEE 802.11ac WiFi (80MHz, MCSR, 99pc dc)   WLAN   8.45 ± 9.6 %   IEEE 802.11ac WiFi (80MHz, MCSR, 99pc dc)   WLAN   8.45 ± 9.6 %   IEEE 802.11ac WiFi (80MHz, MCSR, 99pc dc)   WLAN   8.45 ± 9.6 %   IEEE 802.11ac WiFi (80MHz, MCSR, 99pc dc)   WLAN   8.45 ± 9.6 %   IEEE 802.11ac WiFi (80MHz, MCSR, 99pc dc)   WLAN   8.45 ± 9.6 %   IEEE 802.11ac WiFi (80MHz, MCSR, 99pc dc)   WLAN   8.50 ± 9.6 %	10577	AAA	IEEE 802.11g WiFi 2.4 GHz (DSSS-OFDM, 12 Mbps, 90pc do)			
IEEE 802.11ac WiFi (20MHz, MCSR, 99pc dc)   WLAN	10576	AAA	IEEE 802.11g WiFi 2.4 GHz (DSSS-OFDM, 9 Mbps, 90pc dc)	WLAN		
IEEE 802.11ac WiFi (20MHz, MCSR, 99pc dc)   WLAN	10575	AAA	IEEE 802.11g WiFi 2.4 GHz (DSSS-OFDM, 6 Mbps, 90pc dc)	WLAN		
IEEE 802.11ac WiFi (20MHz, MCS8, 99pc dc)	10574	AAA		WLAN		
IEEE 802.11ac WiFi (20MHz, MCS8, 99pc dc)	10573	AAA		WLAN		
IEEE 802.11ac WiFi (20MHz, MCS8, 99pc dc)   WLAN   8.29 ± 9.6 9     IEEE 802.11ac WiFi (20MHz, MCS8, 99pc dc)   WLAN   8.38 ± 9.6 9     IEEE 802.11ac WiFi (40MHz, MCS0, 99pc dc)   WLAN   8.45 ± 9.6 9     IEEE 802.11ac WiFi (40MHz, MCS1, 99pc dc)   WLAN   8.45 ± 9.6 9     IEEE 802.11ac WiFi (40MHz, MCS2, 99pc dc)   WLAN   8.32 ± 9.6 9     IEEE 802.11ac WiFi (40MHz, MCS3, 99pc dc)   WLAN   8.44 ± 9.6 9     IEEE 802.11ac WiFi (40MHz, MCS4, 99pc dc)   WLAN   8.54 ± 9.6 9     IEEE 802.11ac WiFi (40MHz, MCS4, 99pc dc)   WLAN   8.39 ± 9.6 9     IEEE 802.11ac WiFi (40MHz, MCS6, 99pc dc)   WLAN   8.39 ± 9.6 9     IEEE 802.11ac WiFi (40MHz, MCS6, 99pc dc)   WLAN   8.65 ± 9.6 9     IEEE 802.11ac WiFi (40MHz, MCS8, 99pc dc)   WLAN   8.65 ± 9.6 9     IEEE 802.11ac WiFi (40MHz, MCS8, 99pc dc)   WLAN   8.65 ± 9.6 9     IEEE 802.11ac WiFi (40MHz, MCS9, 99pc dc)   WLAN   8.65 ± 9.6 9     IEEE 802.11ac WiFi (80MHz, MCS9, 99pc dc)   WLAN   8.55 ± 9.6 9     IEEE 802.11ac WiFi (80MHz, MCS1, 99pc dc)   WLAN   8.55 ± 9.6 9     IEEE 802.11ac WiFi (80MHz, MCS1, 99pc dc)   WLAN   8.35 ± 9.6 9     IEEE 802.11ac WiFi (80MHz, MCS3, 99pc dc)   WLAN   8.35 ± 9.6 9     IEEE 802.11ac WiFi (80MHz, MCS3, 99pc dc)   WLAN   8.35 ± 9.6 9     IEEE 802.11ac WiFi (80MHz, MCS3, 99pc dc)   WLAN   8.37 ± 9.6 9     IEEE 802.11ac WiFi (80MHz, MCS4, 99pc dc)   WLAN   8.37 ± 9.6 9     IEEE 802.11ac WiFi (80MHz, MCS8, 99pc dc)   WLAN   8.38 ± 9.6 9     IEEE 802.11ac WiFi (80MHz, MCS9, 99pc dc)   WLAN   8.38 ± 9.6 9     IEEE 802.11ac WiFi (80MHz, MCS9, 99pc dc)   WLAN   8.30 ± 9.6 9     IEEE 802.11ac WiFi (80MHz, MCS9, 99pc dc)   WLAN   8.30 ± 9.6 9     IEEE 802.11ac WiFi (80MHz, MCS9, 99pc dc)   WLAN   8.30 ± 9.6 9     IEEE 802.11ac WiFi (80MHz, MCS9, 99pc dc)   WLAN   8.37 ± 9.6 9     IEEE 802.11ac WiFi (80MHz, MCS9, 99pc dc)   WLAN   8.37 ± 9.6 9     IEEE 802.11ac WiFi (80MHz, MCS9, 99pc dc)   WLAN   8.37 ± 9.6 9     IEEE 802.11ac WiFi (80MHz, MCS9, 99pc dc)   WLAN   8.37 ± 9.6 9     IEEE 802.11ac WiFi (80MHz, MCS9, 99pc dc)   WLAN   8.50 ± 9.6 9     IEEE	10572	AAA		WLAN		
IEEE 802.11ac WiFi (20MHz, MCS7, 99pc dc)   WLAN   8.29	10571	AAA				
IEEE 802.11ac WiFi (20MHz, MCS8, 99pc dc)   WLAN   8.29	10570	AAA				-
IEEE 802.11ac WiFi (20MHz, MCSR, 99pc dc)   WLAN   8.38	10569	AAA	IEEE 802.11g WiFl 2.4 GHz (DSSS-OFDM, 48 Mbps, 99pc dc)			
IEEE 802.11ac WiFi (20MHz, MCSR, 99pc dc)   WLAN   8.38	10568	AAA		WLAN		
IEEE 802.11ac WiFi (20MHz, MCSR, 99pc dc)	10567	AAA				
IEEE 802.11ac WiFi (20MHz, MCS7, 99pc dc)	10566	AAA.	IEEE 802.11g WiFi 2.4 GHz (DSSS-OFDM, 18 Mbps, 99pc dc)	WLAN		
IEEE 802.11ac WiFi (20MHz, MCS7, 99pc dc)	10565	AAA				
IEEE 802.11ac WiFi (20MHz, MCS7, 99pc dc)	10564	AAA				
IEEE 802.11ac WiFi (20MHz, MCS7, 99pc dc)	10563	AAC		The same of the sa	8.77	±9.6%
IEEE 802.11ac WiFi (20MHz, MCS7, 99pc dc)   WLAN   8.29	10562	AAC				±9.6 %
IEEE 802.11ac WiFi (20MHz, MCS7, 99pc dc)   WLAN   8.29	10561	AAC				
IEEE 802.11ac WiFi (20MHz, MCS7, 99pc dc)						
IEEE 802.11ac WiFi (20MHz, MCS7, 99pc dc)	10558	AAC				
IEEE 802.11ac WiFi (20MHz, MCS7, 99pc dc)   WLAN   8.29	10557	AAC				
IEEE 802.11ac WiFi (20MHz, MCS7, 99pc dc)   WLAN   8.29	10557	AAC				
IEEE 802.11ac WiFi (20MHz, MCS7, 99pc dc)   WLAN   8.29 ± 9.6 9     IEEE 802.11ac WiFi (20MHz, MCS8, 99pc dc)   WLAN   8.38 ± 9.6 9     IEEE 802.11ac WiFi (40MHz, MCS0, 99pc dc)   WLAN   8.45 ± 9.6 9     IEEE 802.11ac WiFi (40MHz, MCS1, 99pc dc)   WLAN   8.45 ± 9.6 9     IEEE 802.11ac WiFi (40MHz, MCS2, 99pc dc)   WLAN   8.32 ± 9.6 9     IEEE 802.11ac WiFi (40MHz, MCS2, 99pc dc)   WLAN   8.32 ± 9.6 9     IEEE 802.11ac WiFi (40MHz, MCS4, 99pc dc)   WLAN   8.54 ± 9.6 9     IEEE 802.11ac WiFi (40MHz, MCS4, 99pc dc)   WLAN   8.39 ± 9.6 9     IEEE 802.11ac WiFi (40MHz, MCS7, 99pc dc)   WLAN   8.39 ± 9.6 9     IEEE 802.11ac WiFi (40MHz, MCS7, 99pc dc)   WLAN   8.46 ± 9.6 9     IEEE 802.11ac WiFi (40MHz, MCS8, 99pc dc)   WLAN   8.65 ± 9.6 9     IEEE 802.11ac WiFi (80MHz, MCS9, 99pc dc)   WLAN   8.65 ± 9.6 9     IEEE 802.11ac WiFi (80MHz, MCS9, 99pc dc)   WLAN   8.47 ± 9.6 9     IEEE 802.11ac WiFi (80MHz, MCS1, 99pc dc)   WLAN   8.47 ± 9.6 9     IEEE 802.11ac WiFi (80MHz, MCS1, 99pc dc)   WLAN   8.35 ± 9.6 9     IEEE 802.11ac WiFi (80MHz, MCS3, 99pc dc)   WLAN   8.35 ± 9.6 9     IEEE 802.11ac WiFi (80MHz, MCS3, 99pc dc)   WLAN   8.35 ± 9.6 9     IEEE 802.11ac WiFi (80MHz, MCS3, 99pc dc)   WLAN   8.35 ± 9.6 9     IEEE 802.11ac WiFi (80MHz, MCS3, 99pc dc)   WLAN   8.37 ± 9.6 9     IEEE 802.11ac WiFi (80MHz, MCS3, 99pc dc)   WLAN   8.37 ± 9.6 9     IEEE 802.11ac WiFi (80MHz, MCS3, 99pc dc)   WLAN   8.38 ± 9.6 9     IEEE 802.11ac WiFi (80MHz, MCS4, 99pc dc)   WLAN   8.38 ± 9.6 9     IEEE 802.11ac WiFi (80MHz, MCS4, 99pc dc)   WLAN   8.36 ± 9.6 9     IEEE 802.11ac WiFi (80MHz, MCS4, 99pc dc)   WLAN   8.37 ± 9.6 9     IEEE 802.11ac WiFi (80MHz, MCS4, 99pc dc)   WLAN   8.39 ± 9.6 9     IEEE 802.11ac WiFi (80MHz, MCS6, 99pc dc)   WLAN   8.42 ± 9.6 9     IEEE 802.11ac WiFi (80MHz, MCS6, 99pc dc)   WLAN   8.42 ± 9.6 9     IEEE 802.11ac WiFi (80MHz, MCS6, 99pc dc)   WLAN   8.44 ± 9.6 9     IEEE 802.11ac WiFi (80MHz, MCS6, 99pc dc)   WLAN   8.45 ± 9.6 9     IEEE 802.11ac WiFi (80MHz, MCS6, 99pc dc)   WLAN   8.48 ± 9.6 9	10556	AAC				
IEEE 802.11ac WiFi (20MHz, MCS7, 99pc dc)   WLAN   8.29	10555	AAC				-
IEEE 802.11ac WiFi (20MHz, MCS7, 99pc dc)   WLAN   8.29	10554	AAC				
IEEE 802.11ac WiFi (20MHz, MCS7, 99pc dc)   WLAN   8.29	10552	AAB				
IEEE 802.11ac WiFi (20MHz, MCS7, 99pc dc)   WLAN   8.29	10552	AAB				
IEEE 802.11ac WiFi (20MHz, MCS7, 99pc dc)	10551	AAB				
IEEE 802.11ac WiFi (20MHz, MCS7, 99pc dc)   WLAN   8.29	10550	AAB		112		
IEEE 802.11ac WiFi (20MHz, MCS7, 99pc dc)   WLAN   8.29	10547	AAB				
IEEE 802.11ac WiFi (20MHz, MCS7, 99pc dc)   WLAN   8.29	10546	AAB		200 400 1001		
IEEE 802.11ac WiFi (20MHz, MCS7, 99pc dc)	10546	AAB				
IEEE 802.11ac WiFi (20MHz, MCS7, 99pc dc)   WLAN   8.29	10545	AAB				
IEEE 802.11ac WiFi (20MHz, MCS7, 99pc dc)   WLAN   8.29	10544	AAB				
IEEE 802.11ac WiFi (20MHz, MCS7, 99pc dc)   WLAN   8.29 ± 9.6 9     IEEE 802.11ac WiFi (20MHz, MCS8, 99pc dc)   WLAN   8.38 ± 9.6 9     IEEE 802.11ac WiFi (40MHz, MCS0, 99pc dc)   WLAN   8.45 ± 9.6 9     IEEE 802.11ac WiFi (40MHz, MCS1, 99pc dc)   WLAN   8.45 ± 9.6 9     IEEE 802.11ac WiFi (40MHz, MCS2, 99pc dc)   WLAN   8.32 ± 9.6 9     IEEE 802.11ac WiFi (40MHz, MCS2, 99pc dc)   WLAN   8.44 ± 9.6 9     IEEE 802.11ac WiFi (40MHz, MCS4, 99pc dc)   WLAN   8.54 ± 9.6 9     IEEE 802.11ac WiFi (40MHz, MCS4, 99pc dc)   WLAN   8.54 ± 9.6 9     IEEE 802.11ac WiFi (40MHz, MCS6, 99pc dc)   WLAN   8.39 ± 9.6 9     IEEE 802.11ac WiFi (40MHz, MCS7, 99pc dc)   WLAN   8.39 ± 9.6 9     IEEE 802.11ac WiFi (40MHz, MCS7, 99pc dc)   WLAN   8.46 ± 9.6 9     IEEE 802.11ac WiFi (40MHz, MCS7, 99pc dc)   WLAN   8.46 ± 9.6 9     IEEE 802.11ac WiFi (40MHz, MCS7, 99pc dc)   WLAN   8.46 ± 9.6 9     IEEE 802.11ac WiFi (40MHz, MCS7, 99pc dc)   WLAN   8.46 ± 9.6 9     IEEE 802.11ac WiFi (40MHz, MCS7, 99pc dc)   WLAN   8.46 ± 9.6 9     IEEE 802.11ac WiFi (40MHz, MCS7, 99pc dc)   WLAN   8.46 ± 9.6 9     IEEE 802.11ac WiFi (40MHz, MCS7, 99pc dc)   WLAN   8.46 ± 9.6 9	10542	AAB	IEEE 802.11ac WIFI (40MHz, MCS8, 99pc dc)			
IEEE 802.11ac WiFi (20MHz, MCS7, 99pc dc)   WLAN   8.29	10541	AAB				
IEEE 802.11ac WiFi (20MHz, MCS7, 99pc dc)   WLAN   8.29 ± 9.6 9     IEEE 802.11ac WiFi (20MHz, MCS8, 99pc dc)   WLAN   8.38 ± 9.6 9     IEEE 802.11ac WiFi (40MHz, MCS0, 99pc dc)   WLAN   8.45 ± 9.6 9     IEEE 802.11ac WiFi (40MHz, MCS1, 99pc dc)   WLAN   8.45 ± 9.6 9     IEEE 802.11ac WiFi (40MHz, MCS2, 99pc dc)   WLAN   8.32 ± 9.6 9     IEEE 802.11ac WiFi (40MHz, MCS3, 99pc dc)   WLAN   8.44 ± 9.6 9     IEEE 802.11ac WiFi (40MHz, MCS3, 99pc dc)   WLAN   8.44 ± 9.6 9     IEEE 802.11ac WiFi (40MHz, MCS4, 99pc dc)   WLAN   8.54 ± 9.6 9     IEEE 802.11ac WiFi (40MHz, MCS4, 99pc dc)   WLAN   8.54 ± 9.6 9     IEEE 802.11ac WiFi (40MHz, MCS4, 99pc dc)   WLAN   8.54 ± 9.6 9     IEEE 802.11ac WiFi (40MHz, MCS4, 99pc dc)   WLAN   8.54 ± 9.6 9	10540	AAB				
IEEE 802.11ac WiFi (20MHz, MCS7, 99pc dc)	10530	AAB				
IEEE 802.11ac WiFi (20MHz, MCS7, 99pc dc)	10538	AAB				
IEEE 802.11ac WiFi (20MHz, MCS7, 99pc dc)     WLAN     8.29     ± 9.6 9       IEEE 802.11ac WiFi (20MHz, MCS8, 99pc dc)     WLAN     8.38     ± 9.6 9       IEEE 802.11ac WiFi (40MHz, MCS0, 99pc dc)     WLAN     8.45     ± 9.6 9       IEEE 802.11ac WiFi (40MHz, MCS1, 99pc dc)     WLAN     8.45     ± 9.6 9	10537	AAB		100000000000000000000000000000000000000		
IEEE 802.11ac WiFi (20MHz, MCS7, 99pc dc)     WLAN     8.29     ± 9.6 9       IEEE 802.11ac WiFi (20MHz, MCS8, 99pc dc)     WLAN     8.38     ± 9.6 9       IEEE 802.11ac WiFi (40MHz, MCS0, 99pc dc)     WLAN     8.45     ± 9.6 9	10536	AAB				
IEEE 802.11ac WiFi (20MHz, MCS7, 99pc dc)         WLAN         8.29         ± 9.6 °           IEEE 802.11ac WiFi (20MHz, MCS8, 99pc dc)         WLAN         8.38         ± 9.6 °	10535	AAB				
IEEE 802.11ac WiFi (20MHz, MCS7, 99pc dc) WLAN 8.29 ± 9.6 9	10534	AAB				
	10533	AAB		The second secon		
	10532	AAB				
	10531	AAB			-	
THE PART OF THE PA		AAB	IEEE 802.11ac WiFi (20MHz, MCS4, 99pc dc)	WLAN		
IEEE 802.11ac	10531		IEEE 802.11ac		WiFi (20MHz, MCS4, 99pc dc) WLAN	WiFi (20MHz, MCS4, 99pc dc) WLAN 8.36

Page 15 of 21



10670	rvvi				
10070	AAA	Bluetooth Low Energy	Bluetooth	2.19	±9.6 %
10662	AAA	Pulse Waveform (200Hz, 80%)	Test	0.97	± 9.6 %
10661	AAA	Pulse Waveform (200Hz, 60%)	Test	2.22	± 9.6 %
10660	AAA	Pulse Waveform (200Hz, 40%)	Test	3.98	± 9.6 %
10659	AAA	Pulse Waveform (200Hz, 20%)	Test	6.99	± 9.6 %
10658	AAA	Pulse Waveform (200Hz, 10%)	Test	10.00	± 9.6 %
10655	AAE	LTE-TDD (OFDMA, 20 MHz, E-TM 3.1, Clipping 44%)	LTE-TDD	7.21	±9.6 %
10654	AAD	LTE-TDD (OFDMA, 15 MHz, E-TM 3.1, Clipping 44%)	LTE-TDD	6.96	± 9.6 %
10653	AAE	LTE-TDD (OFDMA, 10 MHz, E-TM 3.1, Clipping 44%)	LTE-TDD	7.42	± 9.6 %
10652	AAE	LTE-TDD (OFDMA, 5 MHz, E-TM 3.1, Clipping 44%)	LTE-TDD	6.91	± 9.6 %
10648	AAA	CDMA2000 (1x Advanced)	CDMA2000	3.45	± 9.6 %
10647	AAF	LTE-TDD (SC-FDMA, 1 RB, 20 MHz, QPSK, UL Sub=2,7)	LTE-TDD	11.96	±9.6 %
10646	AAG	LTE-TDD (SC-FDMA, 1 RB, 5 MHz, QPSK, UL Sub=2,7)	LTE-TDD	11.96	±9.6 %
10645	AAC	IEEE 802.11ac WiFi (160MHz, MCS9, 90pc dc)	WLAN	9.11	±9.69
10644	AAC	IEEE 802.11ac WiFi (160MHz, MCS8, 90pc dc)	WLAN	9.05	±9.6 %
10643	AAC	IEEE 802.11ac WiFi (160MHz, MCS7, 90pc dc)	WLAN	8.89	± 9.6 %
10642	AAC	IEEE 802.11ac WiFi (160MHz, MCS6, 90pc dc)	WLAN	9.06	± 9.6 %
10641	AAC	IEEE 802.11ac WIFI (160MHz, MCS5, 90pc dc)	WLAN	9.06	± 9.6 9
10640	AAC	IEEE 802.11ac WiFi (160MHz, MCS4, 90pc dc)	WLAN	8.98	± 9.6 9
10639	AAC	IEEE 802.11ac WiFi (160MHz, MCS3, 90pc dc)	WLAN	8.85	±9.69
10638	AAC	IEEE 802.11ac WIFI (160MHz, MCS2, 90pc dc)	WLAN	8.86	± 9.6 9
10637	AAC	IEEE 802.11ac WiFi (160MHz, MCS1, 90pc dc)	WLAN	8.79	± 9.6 9
10636	AAC	IEEE 802.11ac WiFi (160MHz, MCS0, 90pc dc)	WLAN	8.83	± 9.6 9
10635	AAB	IEEE 802.11ac WiFi (80MHz, MCS9, 90pc dc)	WLAN	8.81	± 9.6 %
10634	AAB	IEEE 802.11ac WiFi (80MHz, MCS8, 90pc dc)	WLAN	8.80	±9.6 9
10633	AAB	IEEE 802.11ac WiFi (80MHz, MCS7, 90pc dc)	WLAN	8.83	±9.69
10632	AAB	IEEE 802.11ac WiFi (80MHz, MCS6, 90pc dc)	WLAN	8.74	±9.6
10631	AAB	IEEE 802.11ac WiFi (80MHz, MCS5, 90pc dc)	WLAN	8.81	±9.6 9
10630	AAB	IEEE 802.11ac WiFi (80MHz, MCS4, 90pc dc)	WLAN	8.72	±9.6
10629	AAB	IEEE 802.11ac WiFi (80MHz, MC33, 90pc dc)	WLAN	8.71 8.85	± 9.6 9
10627	AAB	IEEE 802.11ac WIFI (80MHz, MCS1, 90pc dc)	WLAN	8.88	±9.6
10627	AAB	IEEE 802.11ac WiFi (80MHz, MCS0, 90pc dc)	WLAN	8.83	±9.6
10625	AAB	IEEE 802.11ac WiFi (40MHz, MCS9, 90pc dc)		8.96	±9.6
10625	AAB	IEEE 802.11ac WiFi (40MHz, MCS9, 90pc dc)	WLAN	8.96	±9.69
10624	AAB	IEEE 802.11ac WiFi (40MHz, MCS8, 90pc dc)		8.82	± 9.6 °
10623	AAB	IEEE 802.11ac WiFi (40MHz, MCS7, 90pc dc)	WLAN		±9.6
10622	AAB	IEEE 802.11ac WiFi (40MHz, MCS6, 90pc dc)	WLAN	8.68	
10621	AAB	IEEE 802.11ac WiFi (40MHz, MCS5, 90pc dc)	WLAN	8.87	±9.6
10620	AAB	IEEE 802.11ac WiFi (40MHz, MCS4, 90pc dc)	WLAN	8.87	
10619	AAB	IEEE 802.11ac WiFi (40MHz, MCS3, 90pc dc)	WLAN	8.58 8.86	± 9.6 °
10618	AAB	IEEE 802.11ac WiFi (40MHz, MCS1, 90pc dc)	WLAN	8.81	±9.6
10617	AAB	IEEE 802,11ac WiFi (40MHz, MCS1, 90pc dc)	WLAN.	8,82	±9.6
10616	AAB	IEEE 802.11ac WiFi (40MHz, MCS0, 90pc dc)	WLAN.	8.82	±9.6
10615	AAB	IEEE 802.11ac WiFi (20MHz, MCS7, 90pc dc)	WLAN	8.59	± 9.6
10614	AAB	IEEE 802.11ac WiFi (20MHz, MCS6, 90pc dc)	WLAN	8.94	± 9.6 9
10613	AAB	IEEE 802,11ac WiFi (20MHz, MCS5, 90pc dc)	WLAN	8.77	± 9.6 °
10612	AAB	IEEE 802,11ac WiFi (20MHz, MCS4, 90pc dc) IEEE 802,11ac WiFi (20MHz, MCS5, 90pc dc)	WLAN	8.70	± 9.6 9
10610	AAB	IEEE 802.11ac WiFi (20MHz, MCS3, 90pc dc)	WLAN	8.78	± 9.6
10609	AAB	IEEE 802.11ac WiFi (20MHz, MCS2, 90pc dc)	WLAN	8.57	± 9.6
10608	AAB	IEEE 802.11ac WiFi (20MHz, MCS1, 90pc dc)	WLAN	8.77	± 9.6 °
10607	AAB	IEEE 802.11ac WiFi (20MHz, MCS0, 90pc dc)	WLAN	8.64	± 9.6 °
10606	AAB	IEEE 802.11n (HT Mixed, 40MHz, MCS7, 90pc dc)	WLAN	8.82	± 9.6 °
10605	AAB	IEEE 802.11n (HT Mixed, 40MHz, MCS6, 90pc dc)	WLAN	8.97	± 9.6
10604	AAB	IEEE 802.11n (HT Mixed, 40MHz, MCS5, 90pc dc)	WLAN	8.76	± 9.6
10603	AAB	IEEE 802.11n (HT Mixed, 40MHz, MCS4, 90pc dc)	WLAN	9.03	± 9.6
10602	AAB	IEEE 802.11n (HT Mixed, 40MHz, MCS3, 90pc dc)	WLAN	8.94	± 9.6
10601	AAB	IEEE 802.11n (HT Mixed, 40MHz, MCS2, 90pc dc)	WLAN	8.82	± 9.6
10600	AAB	IEEE 802.11n (HT Mixed, 40MHz, MCS1, 90pc dc)	WLAN	8.88	± 9.6
10599	AAB	IEEE 802.11n (HT Mixed, 40MHz, MCS0, 90pc dc)	WLAN	8.79	± 9.6
10598	AAB	IEEE 802.11n (HT Mixed, 20MHz, MCS7, 90pc dc)	WLAN	8.50	± 9.6
	-	IEEE 802.11n (HT Mixed, 20MHz, MCS6, 90pc dc)	WLAN	8.72	± 9.6
10597	AAB				

Page 16 of 21



10672	AAA	IEEE 802.11ax (20MHz, MCS1, 90pc dc)	WLAN	8.57	± 9.6 %
10673	AAA	IEEE 802.11ax (20MHz, MCS2, 90pc dc)	WLAN	8.78	± 9.6 %
10674	AAA	IEEE 802.11ax (20MHz, MCS3, 90pc dc)	WLAN	8.74	± 9.6 %
-	AAA	IEEE 802.11ax (20MHz, MCS4, 90pc dc)	WLAN	8.90	± 9.6 %
10676	AAA	IEEE 802.11ax (20MHz, MCS5, 90pc dc)	WLAN	8.77	± 9.6 %
10677	AAA	IEEE 802.11ax (20MHz, MCS6, 90pc dc)	WLAN	8.73	± 9.6 %
10679	AAA	IEEE 802.11ax (20MHz, MCS7, 90pc dc)	WLAN	8.78	± 9.6 %
10680	AAA	IEEE 802.11ax (20MHz, MCS8, 90pc dc)	WLAN	8.89	± 9.6 %
10681	AAA	IEEE 802.11ax (20MHz, MCS9, 90pc dc) IEEE 802.11ax (20MHz, MCS10, 90pc dc)	WLAN	8.80	± 9.6 %
10682	AAA	IEEE 802.11ax (20MHz, MCS10, 90pc dc)	WLAN	8.62	± 9.6 %
10683	AAA	IEEE 802.11ax (20MHz, MCS11, 90pc dc)	WLAN	8.83	± 9.6 %
10684	AAA	IEEE 802.11ax (20MHz, MCS0, 99pc dc)	WLAN WLAN	8.42	± 9.6 %
10685	AAA	IEEE 802.11ax (20MHz, MCS2, 99pc dc)	WLAN	8.26	± 9.6 %
10686	AAA	IEEE 802.11ax (20MHz, MCS3, 99pc dc)	WLAN	8.33 8.28	±9.6 %
10687	AAA	IEEE 802.11ax (20MHz, MCS4, 99pc dc)	WLAN	8.45	±9.6 %
10688	AAA	IEEE 802.11ax (20MHz, MCS5, 99pc dc)	WLAN	8.29	±9.6 %
10689	AAA	IEEE 802.11ax (20MHz, MCS6, 99pc dc)	WLAN	8.55	±9.6 %
10690	AAA	TEEE 802.11ax (20MHz, MCS7, 99pc dc)	WLAN	8.29	± 9.6 % ± 9.6 %
10691	AAA	IEEE 802.11ax (20MHz, MCS8, 99pc dc)	WLAN	8.25	± 9.6 %
10692	AAA	IEEE 802.11ax (20MHz, MCS9, 99pc dc)	WLAN	8.29	±9.6 %
10693	AAA	IEEE 802.11ax (20MHz, MCS10, 99pc dc)	WLAN	8.25	±9.6 %
10694	AAA	IEEE 802.11ax (20MHz, MCS11, 99pc dc)	WLAN	8.57	± 9.6 %
10695	AAA	IEEE 802.11ax (40MHz, MCS0, 90pc dc)	WLAN	8.78	±9.6 %
10696	AAA	IEEE 802.11ax (40MHz, MCS1, 90pc dc)	WLAN	8.91	± 9.6 %
10697	AAA	IEEE 802.11ax (40MHz, MCS2, 90pc dc)	WLAN	8.61	±9.6 %
10698	AAA	IEEE 802.11ax (40MHz, MCS3, 90pc dc)	WLAN	8.89	±9.6 %
10699	AAA	IEEE 802.11ax (40MHz, MCS4, 90pc dc)	WLAN	8.82	± 9.6 %
10700	AAA	IEEE 802.11ax (40MHz, MCS5, 90pc dc)	WLAN	8.73	± 9.6 %
10701	AAA	IEEE 802.11ax (40MHz, MCS6, 90pc dc)	WLAN	8.86	± 9.6 %
10702	AAA	IEEE 802.11ax (40MHz, MCS7, 90pc dc)	WLAN	8.70	± 9.6 %
10703	AAA	IEEE 802.11ax (40MHz, MCS8, 90pc dc)	WLAN.	8,82	± 9.6 %
10704	AAA	IEEE 802.11ax (40MHz, MCS9, 90pc dc)	WLAN	8.56	± 9.6 %
10705	AAA	IEEE 802.118x (40MHz, MCS10, 90pc dc)	WLAN	8.69	± 9.6 %
10706	AAA	IEEE 802.11ax (40MHz, MCS11, 90pc do)	WLAN	8.66	±9.6 %
10707	AAA	IEEE 802.11ax (40MHz, MCS0, 99pc dc)	WLAN	8.32	±9.6 %
10708	AAA	IEEE 802.11ax (40MHz, MCS1, 99pc dc)	WLAN	8.55	± 9.6 %
10709	AAA	IEEE 802.11ax (40MHz, MCS2, 99pc dc)	WLAN	8.33	±9.6 %
10710	AAA	IEEE 802.11ax (40MHz, MCS3, 99pc dc)	WLAN	8.29	±9.6 %
10711	AAA	IEEE 802.11ax (40MHz, MCS4, 99pc dc)	WLAN	8.39	±9.6 %
10712	AAA	IEEE 802.11ax (40MHz, MCS5, 99pc dc)	WLAN	8.67	±9.6 %
10713	AAA	IEEE 802.11ax (40MHz, MCS6, 99pc dc)	WLAN	8.33	±9.6 %
10715	AAA	IEEE 802.11ax (40MHz, MCS7, 99pc dc)	WLAN	8.26	±9.6 %
10716	AAA	IEEE 802.11ax (40MHz, MCS8, 99pc dc)	WLAN	8.45	±9.6 %
10717	AAA	IEEE 802.11ax (40MHz, MCS9, 99pc dc)	WLAN	8.30	±9.6 %
10718	AAA	IEEE 802.11ax (40MHz, MCS10, 99pc dc) IEEE 802.11ax (40MHz, MCS11, 99pc dc)	WLAN	8.48	± 9.6 %
10719	AAA	IEEE 802,11ax (40MHz, MCS) 1, 99pc dc)	WLAN	8.24	± 9.6 %
10720	AAA	IEEE 802.11ax (80MHz, MCS1, 90pc dc)	WLAN	8.81	± 9.6 %
10721	AAA	IEEE 802.11ax (80MHz, MCS1, 90pc dc)	WLAN	8.87	±9.6 %
10722	AAA	IEEE 802.11ax (80MHz, MCS2, 90pc dc)	WLAN	8.76	± 9.6 %
10723	AAA	IEEE 802.11ax (80MHz, MCS4, 90pc dc)	WLAN	8.55	±9.6 %
10724	AAA	IEEE 802.11ax (80MHz, MCS5, 90pc dc)	WLAN	8.70	±9.6 %
10725	AAA	IEEE 802.11ax (80MHz, MCS6, 90pc dc)	WLAN	8.90 8.74	±9.6 %
10726	AAA	IEEE 802.11ax (80MHz, MCS7, 90pc dc)	WLAN	8.72	±9.6 %
10727	AAA	IEEE 802.11ax (80MHz, MCS8, 90pc dc)	WLAN	8.66	±9.6 %
10728	AAA	IEEE 802.11ax (80MHz, MCS9, 90pc dc)	WLAN	8.65	± 9.6 %
10729	AAA	IEEE 802.11ax (80MHz, MCS10, 90pc dc)	WLAN	8.64	±9.6 %
10730	AAA	IEEE 802.11ax (80MHz, MCS11, 90pc dc)	WLAN	8.67	±9.6 %
10731	AAA	IEEE 802.11ax (80MHz, MCS0, 99pc dc)	WLAN	8.42	±9.6 %
10732	AAA	IEEE 802.11ax (80MHz, MCS1, 99pc dc)	WLAN	8.46	± 9.6 %
10733	AAA	IEEE 802.11ax (80MHz, MCS2, 99pc dc)	WLAN	8.40	± 9.6 %
10734	AAA	IEEE 802.11ax (80MHz, MCS3, 99pc dc)	WLAN	8.25	±9.6 %
		IEEE 802.11ax (80MHz, MCS4, 99pc dc)	110000	0.20	2 3.0 70

Page 17 of 21



10736	AAA	IEEE 802.11ax (80MHz, MCS5, 99pc dc)	WLAN	8.27	± 9.6 %
10737	AAA	IEEE 802.11ax (80MHz, MCS6, 99pc dc)	WLAN	8.36	± 9.6 %
10738	AAA	IEEE 802.11ax (80MHz, MCS7, 99pc dc)	WLAN	8.42	± 9.6 %
10739	AAA	IEEE 802.11ax (80MHz, MCS8, 99pc dc)	WLAN	8.29	± 9.6 %
10740	AAA	IEEE 802.11ax (80MHz, MCS9, 99pc dc)	WLAN	8.48	± 9.6 %
10741	AAA	IEEE 802.11ax (80MHz, MCS10, 99pc dc)	WLAN	8.40	± 9.6 %
10742	AAA	IEEE 802.11ax (80MHz, MCS11, 99pc dc)	WLAN	8.43	± 9.6 %
10743	AAA	IEEE 802.11ax (160MHz, MCS0, 90pc dc)	WLAN	8.94	± 9.6 %
10744	AAA	IEEE 802.11ax (160MHz, MCS1, 90pc dc)	WLAN	9.16	± 9.6 %
10745	AAA	IEEE 802.11ax (160MHz, MCS2, 90pc dc)	WLAN	8.93	± 9.6 %
10746	AAA	IEEE 802.11ax (160MHz, MCS3, 90pc dc)	WLAN	9.11	± 9.6 %
10747	AAA	IEEE 802.11ax (160MHz, MCS4, 90pc dc)	WLAN	9.04	± 9.6 %
10748	AAA	IEEE 802.11ax (160MHz, MCS5, 90pc dc)	WLAN	8.93	± 9.6 %
10749	AAA	IEEE 802.11ax (160MHz, MCS6, 90pc dc)	WLAN	8.90	± 9.6 %
10750	AAA	IEEE 802.11ax (160MHz, MCS7, 90pc dc)	WLAN	8.79	± 9.6 %
10751	AAA	IEEE 802.11ax (160MHz, MCS8, 90pc dc)	WLAN	8.82	± 9.6 %
10752	AAA	IEEE 802.11ax (160MHz, MCS9, 90pc dc)	WLAN	8.81	± 9.6 %
10753	AAA	IEEE 802,11ax (160MHz, MCS10, 90pc dc)	WLAN	9.00	
10754	AAA	IEEE 802.11ax (160MHz, MCS11, 90pc dc)	WLAN		± 9.6 %
10755	AAA	IEEE 802.11ax (160MHz, MCS0, 99pc dc)	WLAN	8.94	± 9.6 %
10756	AAA	IEEE 802.11ax (160MHz, MCS1, 99pc dc)	WLAN	8.64	± 9.6 %
10757	AAA	IEEE 802.11ax (160MHz, MCS2, 99pc dc)		8.77	± 9.6 %
10758	AAA	IEEE 802.11ax (160MHz, MCS3, 99pc dc)	WLAN	8.77	± 9.6 %
10759	AAA	IEEE 802.11ax (160MHz, MCS4, 99pc dc)	WLAN	8.69	± 9.6 %
10760	AAA		WLAN	8.58	±9.6 %
10761		IEEE 802.11ax (160MHz, MCS5, 99pc dc)	WLAN	8.49	±9.6%
	AAA	IEEE 802.11ax (160MHz, MCS6, 99pc dc)	WLAN	8.58	±9.6 %
10762	AAA	IEEE 802.11ax (160MHz, MCS7, 99pc dc)	WLAN	8,49	± 9.6 %
10763	AAA	IEEE 802.11ax (160MHz, MCS8, 99pc dc)	WLAN	8.53	± 9.6 %
10764	AAA	IEEE 802.11ax (160MHz, MCS9, 99pc dc)	WLAN	8.54	±9.6 %
10765	AAA	IEEE 802.11ax (160MHz, MCS10, 99pc dc)	WLAN	8.54	± 9.6 %
10766	AAA	IEEE 802,11ax (160MHz, MCS11, 99pc dc)	WLAN	8.51	±9.6 %
10767	AAC	5G NR (CP-OFDM, 1 RB, 5 MHz, QPSK, 15 kHz)	5G NR FR1 TDD	7.99	± 9.6 %
10768	AAC	5G NR (CP-OFDM, 1 RB, 10 MHz, QPSK, 15 kHz)	5G NR FR1 TDD	8.01	±9.6 %
10769	AAC	5G NR (CP-OFDM, 1 RB, 15 MHz, QPSK, 15 kHz)	5G NR FR1 TDD	8.01	± 9.6 %
10770	AAC	5G NR (CP-OFDM, 1 RB, 20 MHz, QPSK, 15 kHz)	5G NR FR1 TDD	8.02	±9.6 %
10771	AAC	5G NR (CP-OFDM, 1 RB, 25 MHz, QPSK, 15 kHz)	5G NR FR1 TDD	8.02	±9.6 %
10772	AAC	5G NR (CP-OFDM, 1 RB, 30 MHz, QPSK, 15 kHz)	5G NR FR1 TDD	8.23	±9.6%
10773	AAC	5G NR (CP-OFDM, 1 RB, 40 MHz, QPSK, 15 kHz)	5G NR FR1 TDD	8.03	±9.6 %
10774	AAC	5G NR (CP-OFDM, 1 RB, 50 MHz, QPSK, 15 kHz)	5G NR FR1 TDD	8.02	±9.6%
10775	AAB	5G NR (CP-OFDM, 50% RB, 5 MHz, QPSK, 15 kHz)	5G NR FR1 TDD	8.31	± 9.6 %
10776	AAC	5G NR (CP-OFDM, 50% RB, 10 MHz, QPSK, 15 kHz)	5G NR FR1 TDD	8.30	±9.6 %
10777	AAB	5G NR (CP-OFDM, 50% RB, 15 MHz, QPSK, 15 kHz)	5G NR FR1 TDD	8.30	±9.6 %
10778	AAC	5G NR (CP-OFDM, 50% RB, 20 MHz, QPSK, 15 kHz)	5G NR FR1 TDD	8.34	±9.6 %
10779	AAB	5G NR (CP-OFDM, 50% RB, 25 MHz, QPSK, 15 kHz)	5G NR FR1 TDD	8.42	± 9.6 %
10780	AAC	5G NR (CP-OFDM, 50% RB, 30 MHz, QPSK, 15 kHz)	5G NR FR1 TDD	8.38	± 9.6 %
10781	AAC	5G NR (CP-OFDM, 50% RB, 40 MHz, QPSK, 15 kHz)	5G NR FR1 TDD	8.38	±9.6 %
10781 10782	AAC	5G NR (CP-OFDM, 50% RB, 40 MHz, QPSK, 15 kHz) 5G NR (CP-OFDM, 50% RB, 50 MHz, QPSK, 15 kHz)		8.38	±9.6 %
			5G NR FR1 TDD 5G NR FR1 TDD 5G NR FR1 TDD	8.43	± 9.6 %
10782 10783	AAC	5G NR (CP-OFDM, 50% RB, 50 MHz, QPSK, 15 kHz)	5G NR FR1 TDD 5G NR FR1 TDD	8.43 8.31	±9.6 % ±9.6 %
10782 10783 10784	AAC	5G NR (CP-OFDM, 50% RB, 50 MHz, QPSK, 15 kHz) 5G NR (CP-OFDM, 100% RB, 5 MHz, QPSK, 15 kHz) 5G NR (CP-OFDM, 100% RB, 10 MHz, QPSK, 15 kHz)	5G NR FR1 TDD 5G NR FR1 TDD 5G NR FR1 TDD	8.43 8.31 8.29	±9.6 % ±9.6 % ±9.6 %
10782	AAC AAC	5G NR (CP-OFDM, 50% RB, 50 MHz, QPSK, 15 kHz) 5G NR (CP-OFDM, 100% RB, 5 MHz, QPSK, 15 kHz) 5G NR (CP-OFDM, 100% RB, 10 MHz, QPSK, 15 kHz) 5G NR (CP-OFDM, 100% RB, 15 MHz, QPSK, 15 kHz)	5G NR FR1 TDD 5G NR FR1 TDD 5G NR FR1 TDD 5G NR FR1 TDD	8.43 8.31 8.29 8.40	±9.6 % ±9.6 % ±9.6 % ±9.6 %
10782 10783 10784 10785 10786	AAC AAC AAC	5G NR (CP-OFDM, 50% RB, 50 MHz, QPSK, 15 kHz) 5G NR (CP-OFDM, 100% RB, 5 MHz, QPSK, 15 kHz) 5G NR (CP-OFDM, 100% RB, 10 MHz, QPSK, 15 kHz) 5G NR (CP-OFDM, 100% RB, 15 MHz, QPSK, 15 kHz) 5G NR (CP-OFDM, 100% RB, 20 MHz, QPSK, 15 kHz)	5G NR FR1 TDD 5G NR FR1 TDD 5G NR FR1 TDD 5G NR FR1 TDD 5G NR FR1 TDD	8.43 8.31 8.29 8.40 8.35	± 9.6 % ± 9.6 % ± 9.6 % ± 9.6 % ± 9.6 %
10782 10783 10784 10785 10786	AAC AAC AAC AAC AAC	5G NR (CP-OFDM, 50% RB, 50 MHz, QPSK, 15 kHz) 5G NR (CP-OFDM, 100% RB, 5 MHz, QPSK, 15 kHz) 5G NR (CP-OFDM, 100% RB, 10 MHz, QPSK, 15 kHz) 5G NR (CP-OFDM, 100% RB, 15 MHz, QPSK, 15 kHz) 5G NR (CP-OFDM, 100% RB, 20 MHz, QPSK, 15 kHz) 5G NR (CP-OFDM, 100% RB, 25 MHz, QPSK, 15 kHz)	5G NR FR1 TDD 5G NR FR1 TDD	8.43 8.31 8.29 8.40 8.35 8.44	± 9.6 % ± 9.6 % ± 9.6 % ± 9.6 % ± 9.6 % ± 9.6 %
10782 10783 10784 10785 10786 10787	AAC AAC AAC AAC AAC AAC	5G NR (CP-OFDM, 50% RB, 50 MHz, QPSK, 15 kHz) 5G NR (CP-OFDM, 100% RB, 5 MHz, QPSK, 15 kHz) 5G NR (CP-OFDM, 100% RB, 10 MHz, QPSK, 15 kHz) 5G NR (CP-OFDM, 100% RB, 15 MHz, QPSK, 15 kHz) 5G NR (CP-OFDM, 100% RB, 20 MHz, QPSK, 15 kHz) 5G NR (CP-OFDM, 100% RB, 30 MHz, QPSK, 15 kHz) 5G NR (CP-OFDM, 100% RB, 30 MHz, QPSK, 15 kHz)	5G NR FR1 TDD 5G NR FR1 TDD	8.43 8.31 8.29 8.40 8.35 8.44 8.39	± 9.6 % ± 9.6 % ± 9.6 % ± 9.6 % ± 9.6 % ± 9.6 %
10782 10783 10784 10785 10786 10787 10788 10789	AAC AAC AAC AAC AAC AAC	5G NR (CP-OFDM, 50% RB, 50 MHz, QPSK, 15 kHz) 5G NR (CP-OFDM, 100% RB, 5 MHz, QPSK, 15 kHz) 5G NR (CP-OFDM, 100% RB, 10 MHz, QPSK, 15 kHz) 5G NR (CP-OFDM, 100% RB, 15 MHz, QPSK, 15 kHz) 5G NR (CP-OFDM, 100% RB, 20 MHz, QPSK, 15 kHz) 5G NR (CP-OFDM, 100% RB, 25 MHz, QPSK, 15 kHz)	5G NR FR1 TDD 5G NR FR1 TDD	8.43 8.31 8.29 8.40 8.35 8.44 8.39 8.37	± 9.6 % ± 9.6 % ± 9.6 % ± 9.6 % ± 9.6 % ± 9.6 % ± 9.6 %
10782 10783 10784 10785	AAC AAC AAC AAC AAC AAC AAC	5G NR (CP-OFDM, 50% RB, 50 MHz, QPSK, 15 kHz) 5G NR (CP-OFDM, 100% RB, 5 MHz, QPSK, 15 kHz) 5G NR (CP-OFDM, 100% RB, 10 MHz, QPSK, 15 kHz) 5G NR (CP-OFDM, 100% RB, 15 MHz, QPSK, 15 kHz) 5G NR (CP-OFDM, 100% RB, 25 MHz, QPSK, 15 kHz) 5G NR (CP-OFDM, 100% RB, 25 MHz, QPSK, 15 kHz) 5G NR (CP-OFDM, 100% RB, 20 MHz, QPSK, 15 kHz) 5G NR (CP-OFDM, 100% RB, 30 MHz, QPSK, 15 kHz) 5G NR (CP-OFDM, 100% RB, 40 MHz, QPSK, 15 kHz)	5G NR FR1 TDD	8.43 8.31 8.29 8.40 8.35 8.44 8.39 8.37 8.39	±9.6 % ±9.6 % ±9.6 % ±9.6 % ±9.6 % ±9.6 % ±9.6 % ±9.6 %
10782 10783 10784 10785 10786 10787 10788 10789	AAC AAC AAC AAC AAC AAC AAC AAC	5G NR (CP-OFDM, 50% RB, 50 MHz, QPSK, 15 kHz) 5G NR (CP-OFDM, 100% RB, 5 MHz, QPSK, 15 kHz) 5G NR (CP-OFDM, 100% RB, 10 MHz, QPSK, 15 kHz) 5G NR (CP-OFDM, 100% RB, 15 MHz, QPSK, 15 kHz) 5G NR (CP-OFDM, 100% RB, 20 MHz, QPSK, 15 kHz) 5G NR (CP-OFDM, 100% RB, 25 MHz, QPSK, 15 kHz) 5G NR (CP-OFDM, 100% RB, 30 MHz, QPSK, 15 kHz) 5G NR (CP-OFDM, 100% RB, 30 MHz, QPSK, 15 kHz) 5G NR (CP-OFDM, 100% RB, 50 MHz, QPSK, 15 kHz) 5G NR (CP-OFDM, 100% RB, 50 MHz, QPSK, 15 kHz)	5G NR FR1 TDD	8.43 8.31 8.29 8.40 8.35 8.44 8.39 8.37 8.39 7.83	±9.6 % ±9.6 % ±9.6 % ±9.6 % ±9.6 % ±9.6 % ±9.6 % ±9.6 %
10782 10783 10784 10785 10786 10787 10788 10789 10790 10791	AAC AAC AAC AAC AAC AAC AAC AAC AAC	5G NR (CP-OFDM, 50% RB, 50 MHz, QPSK, 15 kHz) 5G NR (CP-OFDM, 100% RB, 5 MHz, QPSK, 15 kHz) 5G NR (CP-OFDM, 100% RB, 10 MHz, QPSK, 15 kHz) 5G NR (CP-OFDM, 100% RB, 15 MHz, QPSK, 15 kHz) 5G NR (CP-OFDM, 100% RB, 20 MHz, QPSK, 15 kHz) 5G NR (CP-OFDM, 100% RB, 20 MHz, QPSK, 15 kHz) 5G NR (CP-OFDM, 100% RB, 30 MHz, QPSK, 15 kHz) 5G NR (CP-OFDM, 100% RB, 30 MHz, QPSK, 15 kHz) 5G NR (CP-OFDM, 100% RB, 40 MHz, QPSK, 15 kHz) 5G NR (CP-OFDM, 100% RB, 50 MHz, QPSK, 15 kHz) 5G NR (CP-OFDM, 10 MR, 50 MHz, QPSK, 30 kHz) 5G NR (CP-OFDM, 1 RB, 50 MHz, QPSK, 30 kHz)	5G NR FR1 TDD	8.43 8.31 8.29 8.40 8.35 8.44 8.39 8.37 8.39 7.83 7.92	±9.6 % ±9.6 % ±9.6 % ±9.6 % ±9.6 % ±9.6 % ±9.6 % ±9.6 % ±9.6 %
10782 10783 10784 10785 10786 10787 10788 10789 10790 10791 10792	AAC AAC AAC AAC AAC AAC AAC AAC AAC AAC	5G NR (CP-OFDM, 50% RB, 50 MHz, QPSK, 15 kHz) 5G NR (CP-OFDM, 100% RB, 5 MHz, QPSK, 15 kHz) 5G NR (CP-OFDM, 100% RB, 10 MHz, QPSK, 15 kHz) 5G NR (CP-OFDM, 100% RB, 15 MHz, QPSK, 15 kHz) 5G NR (CP-OFDM, 100% RB, 20 MHz, QPSK, 15 kHz) 5G NR (CP-OFDM, 100% RB, 20 MHz, QPSK, 15 kHz) 5G NR (CP-OFDM, 100% RB, 30 MHz, QPSK, 15 kHz) 5G NR (CP-OFDM, 100% RB, 30 MHz, QPSK, 15 kHz) 5G NR (CP-OFDM, 100% RB, 50 MHz, QPSK, 15 kHz) 5G NR (CP-OFDM, 18B, 50 MHz, QPSK, 15 kHz) 5G NR (CP-OFDM, 18B, 50 MHz, QPSK, 30 kHz) 5G NR (CP-OFDM, 1 RB, 51 MHz, QPSK, 30 kHz) 5G NR (CP-OFDM, 1 RB, 10 MHz, QPSK, 30 kHz)	5G NR FR1 TDD	8.43 8.31 8.29 8.40 8.35 8.44 8.37 8.37 8.39 7.83 7.92	±9.6 % ±9.6 %
10782 10783 10784 10785 10786 10787 10788 10789 10790 10791 10792 10793 10794	AAC	5G NR (CP-OFDM, 50% RB, 50 MHz, QPSK, 15 kHz) 5G NR (CP-OFDM, 100% RB, 5 MHz, QPSK, 15 kHz) 5G NR (CP-OFDM, 100% RB, 10 MHz, QPSK, 15 kHz) 5G NR (CP-OFDM, 100% RB, 15 MHz, QPSK, 15 kHz) 5G NR (CP-OFDM, 100% RB, 25 MHz, QPSK, 15 kHz) 5G NR (CP-OFDM, 100% RB, 25 MHz, QPSK, 15 kHz) 5G NR (CP-OFDM, 100% RB, 25 MHz, QPSK, 15 kHz) 5G NR (CP-OFDM, 100% RB, 30 MHz, QPSK, 15 kHz) 5G NR (CP-OFDM, 100% RB, 50 MHz, QPSK, 15 kHz) 5G NR (CP-OFDM, 1 RB, 50 MHz, QPSK, 30 kHz) 5G NR (CP-OFDM, 1 RB, 15 MHz, QPSK, 30 kHz) 5G NR (CP-OFDM, 1 RB, 15 MHz, QPSK, 30 kHz) 5G NR (CP-OFDM, 1 RB, 15 MHz, QPSK, 30 kHz) 5G NR (CP-OFDM, 1 RB, 15 MHz, QPSK, 30 kHz)	5G NR FR1 TDD	8.43 8.31 8.29 8.40 8.35 8.44 8.37 8.39 7.83 7.92 7.95 7.82	±9.6 % ±9.6 %
10782 10783 10784 10785 10786 10786 10787 10788 10789 10790 10790 10791 10792 10793 10794 10795	AAC AAC AAC AAC AAC AAC AAC AAC AAC AAC	5G NR (CP-OFDM, 50% RB, 50 MHz, QPSK, 15 kHz) 5G NR (CP-OFDM, 100% RB, 5 MHz, QPSK, 15 kHz) 5G NR (CP-OFDM, 100% RB, 10 MHz, QPSK, 15 kHz) 5G NR (CP-OFDM, 100% RB, 15 MHz, QPSK, 15 kHz) 5G NR (CP-OFDM, 100% RB, 20 MHz, QPSK, 15 kHz) 5G NR (CP-OFDM, 100% RB, 25 MHz, QPSK, 15 kHz) 5G NR (CP-OFDM, 100% RB, 30 MHz, QPSK, 15 kHz) 5G NR (CP-OFDM, 100% RB, 30 MHz, QPSK, 15 kHz) 5G NR (CP-OFDM, 100% RB, 40 MHz, QPSK, 15 kHz) 5G NR (CP-OFDM, 100% RB, 50 MHz, QPSK, 15 kHz) 5G NR (CP-OFDM, 1 RB, 5 MHz, QPSK, 30 kHz) 5G NR (CP-OFDM, 1 RB, 15 MHz, QPSK, 30 kHz) 5G NR (CP-OFDM, 1 RB, 15 MHz, QPSK, 30 kHz) 5G NR (CP-OFDM, 1 RB, 20 MHz, QPSK, 30 kHz) 5G NR (CP-OFDM, 1 RB, 20 MHz, QPSK, 30 kHz) 5G NR (CP-OFDM, 1 RB, 25 MHz, QPSK, 30 kHz)	5G NR FR1 TDD	8.43 8.31 8.29 8.40 8.35 8.44 8.39 7.83 7.92 7.95 7.82 7.84	±9.6 % ±9.6 %
10782 10783 10784 10784 10785 10786 10787 10788 10789 10790 10791 10792 10793 10794 10795	AAC	5G NR (CP-OFDM, 50% RB, 50 MHz, QPSK, 15 kHz) 5G NR (CP-OFDM, 100% RB, 5 MHz, QPSK, 15 kHz) 5G NR (CP-OFDM, 100% RB, 10 MHz, QPSK, 15 kHz) 5G NR (CP-OFDM, 100% RB, 15 MHz, QPSK, 15 kHz) 5G NR (CP-OFDM, 100% RB, 20 MHz, QPSK, 15 kHz) 5G NR (CP-OFDM, 100% RB, 20 MHz, QPSK, 15 kHz) 5G NR (CP-OFDM, 100% RB, 30 MHz, QPSK, 15 kHz) 5G NR (CP-OFDM, 100% RB, 30 MHz, QPSK, 15 kHz) 5G NR (CP-OFDM, 100% RB, 40 MHz, QPSK, 15 kHz) 5G NR (CP-OFDM, 100% RB, 50 MHz, QPSK, 15 kHz) 5G NR (CP-OFDM, 1 RB, 5 MHz, QPSK, 30 kHz) 5G NR (CP-OFDM, 1 RB, 10 MHz, QPSK, 30 kHz) 5G NR (CP-OFDM, 1 RB, 25 MHz, QPSK, 30 kHz) 5G NR (CP-OFDM, 1 RB, 25 MHz, QPSK, 30 kHz) 5G NR (CP-OFDM, 1 RB, 25 MHz, QPSK, 30 kHz) 5G NR (CP-OFDM, 1 RB, 25 MHz, QPSK, 30 kHz) 5G NR (CP-OFDM, 1 RB, 25 MHz, QPSK, 30 kHz) 5G NR (CP-OFDM, 1 RB, 25 MHz, QPSK, 30 kHz)	5G NR FR1 TDD	8.43 8.31 8.29 8.40 8.35 8.44 8.39 7.83 7.92 7.95 7.82 7.84 7.82	±9.6 % ±9.6 %
10782 10783 10784 10785 10786 10786 10787 10788 10789 10790 10790 10791 10792 10793 10794 10795	AAC	5G NR (CP-OFDM, 50% RB, 50 MHz, QPSK, 15 kHz) 5G NR (CP-OFDM, 100% RB, 5 MHz, QPSK, 15 kHz) 5G NR (CP-OFDM, 100% RB, 10 MHz, QPSK, 15 kHz) 5G NR (CP-OFDM, 100% RB, 15 MHz, QPSK, 15 kHz) 5G NR (CP-OFDM, 100% RB, 20 MHz, QPSK, 15 kHz) 5G NR (CP-OFDM, 100% RB, 25 MHz, QPSK, 15 kHz) 5G NR (CP-OFDM, 100% RB, 30 MHz, QPSK, 15 kHz) 5G NR (CP-OFDM, 100% RB, 30 MHz, QPSK, 15 kHz) 5G NR (CP-OFDM, 100% RB, 40 MHz, QPSK, 15 kHz) 5G NR (CP-OFDM, 100% RB, 50 MHz, QPSK, 15 kHz) 5G NR (CP-OFDM, 1 RB, 5 MHz, QPSK, 30 kHz) 5G NR (CP-OFDM, 1 RB, 15 MHz, QPSK, 30 kHz) 5G NR (CP-OFDM, 1 RB, 15 MHz, QPSK, 30 kHz) 5G NR (CP-OFDM, 1 RB, 20 MHz, QPSK, 30 kHz) 5G NR (CP-OFDM, 1 RB, 20 MHz, QPSK, 30 kHz) 5G NR (CP-OFDM, 1 RB, 25 MHz, QPSK, 30 kHz)	5G NR FR1 TDD	8.43 8.31 8.29 8.40 8.35 8.44 8.39 7.83 7.92 7.95 7.82 7.84	±9.6 % ±9.6 %

Page 18 of 21



10801	AAC	5G NR (CP-OFDM, 1 RB, 80 MHz, QPSK, 30 kHz)	5G NR FR1 TDD	7.89	± 9.6 %
10802	AAC	5G NR (CP-OFDM, 1 RB, 90 MHz, QPSK, 30 kHz)	5G NR FR1 TDD	7.87	± 9.6 %
10803	AAC	5G NR (CP-OFDM, 1 RB, 100 MHz, QPSK, 30 kHz)	5G NR FR1 TDD	7.93	± 9.6 %
10805	AAC	5G NR (CP-OFDM, 50% RB, 10 MHz, QPSK, 30 kHz)	5G NR FR1 TDD	8.34	± 9.6 %
10806	AAC	5G NR (CP-OFDM, 50% RB, 15 MHz, QPSK, 30 kHz)	5G NR FR1 TDD	8.37	± 9.6 %
10809	AAC	5G NR (CP-OFDM, 50% RB, 30 MHz, QPSK, 30 kHz)	5G NR FR1 TDD	8.34	± 9.6 %
10810	AAC	5G NR (CP-OFDM, 50% RB, 40 MHz, QPSK, 30 kHz)	5G NR FR1 TDD	8.34	± 9.6 %
10812	AAC	5G NR (CP-OFDM, 50% RB, 60 MHz, QPSK, 30 kHz)	5G NR FR1 TDD	8.35	± 9.6 %
10817	AAC	5G NR (CP-OFDM, 100% RB, 5 MHz, QPSK, 30 kHz)	5G NR FR1 TDD	8.35	
10818	AAC	5G NR (CP-OFDM, 100% RB, 10 MHz, QPSK, 30 kHz)	5G NR FR1 TDD	8.34	± 9.6 %
10819	AAC	5G NR (CP-OFDM, 100% RB, 15 MHz, QPSK, 30 kHz)	5G NR FR1 TDD		
10820	AAC	5G NR (CP-OFDM, 100% RB, 20 MHz, QPSK, 30 kHz)	5G NR FR1 TDD	8.33	± 9.6 %
10821	AAC	5G NR (CP-OFDM, 100% RB, 25 MHz, QPSK, 30 kHz)	5G NR FR1 TDD	8.30	± 9.6 %
10822	AAC	5G NR (CP-OFDM, 100% RB, 30 MHz, QPSK, 30 KHz)	5G NR FR1 TDD	8.41	± 9.6 %
10823	AAC	5G NR (CP-OFDM, 100% RB, 40 MHz, QPSK, 30 kHz)			±9.6 %
10824	AAC	5G NR (CP-OFDM, 100% RB, 50 MHz, QPSK, 30 KHz)	5G NR FR1 TDD	8.36	± 9.6 %
10825	AAC	5G NR (CP-OFDM, 100% RB, 50 MHz, QPSK, 30 KHz)	5G NR FR1 TDD	8.39	± 9.6 %
10827	AAC		5G NR FR1 TDD	8.41	±9.6 %
10828	AAC	5G NR (CP-OFDM, 100% RB, 80 MHz, QPSK, 30 KHz)	5G NR FR1 TDD	8.42	±9.6 %
1 200		5G NR (CP-OFDM, 100% RB, 90 MHz, QPSK, 30 kHz)	5G NR FR1 TDD	8.43	±9.6 %
10829	AAC	5G NR (CP-OFDM, 100% RB, 100 MHz, QPSK, 30 kHz)	5G NR FR1 TDD	8.40	±9.6 %
10830	AAC	5G NR (CP-OFDM, 1 RB, 10 MHz, QPSK, 60 kHz)	5G NR FR1 TDD	7.63	± 9.6 %
10831	AAC	5G NR (CP-OFDM, 1 RB, 15 MHz, QPSK, 60 kHz)	5G NR FR1 TDD	7.73	± 9.6 %
10832	AAC	5G NR (CP-OFDM, 1 RB, 20 MHz, QPSK, 60 kHz)	5G NR FR1 TDD	7.74	± 9.6 %
10833	AAC	5G NR (CP-OFDM, 1 RB, 25 MHz, QPSK, 60 kHz)	5G NR FR1 TDD	7.70	± 9.6 %
10834	AAC	5G NR (CP-OFDM, 1 RB, 30 MHz, QPSK, 60 kHz)	5G NR FR1 TDD	7.75	± 9.6 %
10835	AAC	5G NR (CP-OFDM, 1 RB, 40 MHz, QPSK, 60 kHz)	5G NR FR1 TDD	7.70	± 9.6 %
10836	AAC	5G NR (CP-OFDM, 1 RB, 50 MHz, QPSK, 60 kHz)	5G NR FR1 TDD	7.66	± 9.6 %
10837	AAC	5G NR (CP-OFDM, 1 RB, 60 MHz, QPSK, 60 kHz)	5G NR FR1 TDD	7.68	± 9.6 %
10839	AAC	5G NR (CP-OFDM, 1 RB, 80 MHz, QPSK, 60 kHz)	5G NR FR1 TDD	7.70	± 9.6 %
10840	AAC	5G NR (CP-OFDM, 1 RB, 90 MHz, QPSK, 60 kHz)	5G NR FR1 TDD	7.67	± 9.6 %
10841	AAC	5G NR (CP-OFDM, 1 RB, 100 MHz, QPSK, 60 kHz)	5G NR FR1 TDD	7.71	± 9.6 %
10843	AAC	5G NR (CP-OFDM, 50% RB, 15 MHz, QPSK, 60 kHz)	5G NR FR1 TDD	8.49	±9.6 %
10844	AAC	5G NR (CP-OFDM, 50% RB, 20 MHz, QPSK, 60 kHz)	5G NR FR1 TDD	8.34	±9.6 %
10846	AAC	5G NR (CP-OFDM, 50% RB, 30 MHz, QPSK, 60 kHz)	5G NR FR1 TDD	8.41	±9.6 %
10854	AAC	5G NR (CP-OFDM, 100% RB, 10 MHz, QPSK, 60 kHz)	5G NR FR1 TDD	8.34	±9.6 %
10855	AAC	5G NR (CP-OFDM, 100% RB, 15 MHz, QPSK, 60 kHz)	5G NR FR1 TDD	8.36	±9.6 %
10856	AAC	5G NR (CP-OFDM, 100% RB, 20 MHz, QPSK, 60 kHz)	5G NR FR1 TDD	8.37	±9.6 %
10857	AAC	5G NR (CP-OFDM, 100% RB, 25 MHz, QPSK, 60 kHz)	5G NR FR1 TDD	8.35	±9.6 %
10858	AAC	5G NR (CP-OFDM, 100% RB, 30 MHz, QPSK, 60 kHz)	5G NR FR1 TDD	8.36	±9.6 %
10859	AAC	5G NR (CP-OFDM, 100% RB, 40 MHz, QPSK, 60 kHz)	5G NR FR1 TDD	8.34	± 9.6 %
10860	AAC	5G NR (CP-OFDM, 100% RB, 50 MHz, QPSK, 60 kHz)	5G NR FR1 TDD	8.41	± 9.6 %
10861	AAC	5G NR (CP-OFDM, 100% RB, 60 MHz, QPSK, 60 kHz)	5G NR FR1 TDD	8.40	
10863	AAC	5G NR (CP-OFDM, 100% RB, 80 MHz, QPSK, 60 kHz)	5G NR FR1 TDD	8.41	±9.6 %
10864	AAC	5G NR (CP-OFDM, 100% RB, 90 MHz, QPSK, 60 kHz)	5G NR FR1 TDD		±9.6 %
10865	AAC	5G NR (CP-OFDM, 100% RB, 100 MHz, QPSK, 60 kHz)	5G NR FR1 TDD	8.37	± 9.6 %
10866	AAC	5G NR (DFT-s-OFDM, 1 RB, 100 MHz, QPSK, 30 KHz)		8.41	±9.6 %
10868	AAC	5G NR (DFT-s-OFDM, 100% RB, 100 MHz, QPSK, 30 kHz)	5G NR FR1 TDD	5.68	± 9.6 %
10869	AAD	5G NR (DFT-s-OFDM, 100% RB, 100 MHz, QPSK, 30 KHz)	5G NR FR1 TDD	5.89	±9.6 %
10870	AAD		5G NR FR2 TDD	5,75	±9.6 %
10871		5G NR (DFT-s-OFDM, 100% RB, 100 MHz, QPSK, 120 kHz)	5G NR FR2 TDD	5.86	±9.6 %
	AAD	5G NR (DFT-s-OFDM, 1 RB, 100 MHz, 16QAM, 120 kHz)	5G NR FR2 TDD	5.75	±9.6 %
10872	AAD	5G NR (DFT-s-OFDM, 100% RB, 100 MHz, 16QAM, 120 kHz)	5G NR FR2 TDD	6.52	± 9.6 %
10873	AAD	5G NR (DFT-s-OFDM, 1 RB, 100 MHz, 64QAM, 120 kHz)	5G NR FR2 TDD	6.61	± 9.6 %
10874	AAD	5G NR (DFT-s-OFDM, 100% RB, 100 MHz, 64QAM, 120 kHz)	5G NR FR2 TDD	6.65	±9.6 %
10875	AAD	5G NR (CP-OFDM, 1 RB, 100 MHz, QPSK, 120 kHz)	5G NR FR2 TDD	7.78	± 9.6 %
10876	AAD	5G NR (CP-OFDM, 100% RB, 100 MHz, QPSK, 120 kHz)	5G NR FR2 TDD	8.39	±9.6 %
10877	AAD	5G NR (CP-OFDM, 1 RB, 100 MHz, 16QAM, 120 kHz)	5G NR FR2 TDD	7.95	± 9.6 %
10878	AAD	5G NR (CP-OFDM, 100% RB, 100 MHz, 16QAM, 120 kHz)	5G NR FR2 TDD	8.41	±9.6 %
10879	AAD	5G NR (CP-OFDM, 1 RB, 100 MHz, 64QAM, 120 kHz)	5G NR FR2 TDD	8.12	±9.6 %
10880	AAD	5G NR (CP-OFDM, 100% RB, 100 MHz, 64QAM, 120 kHz)	5G NR FR2 TDD	8.38	± 9.6 %
10881	AAD	5G NR (DFT-s-OFDM, 1 RB, 50 MHz, QPSK, 120 kHz)	5G NR FR2 TDD	5.75	± 9.6 %
10882	AAD	5G NR (DFT-s-OFDM, 100% RB, 50 MHz, QPSK, 120 kHz)	5G NR FR2 TDD	5.96	± 9.6 %
10883	AAD	5G NR (DFT-s-OFDM, 1 RB, 50 MHz, 16QAM, 120 kHz)	5G NR FR2 TDD	6.57	± 9.6 %
10001	AAD	5G NR (DFT-5-OFDM, 100% RB, 50 MHz, 16QAM, 120 kHz)	5G NR FR2 TDD	6.53	± 9.6 %
10884	1 0 100				



10886	AAD	5G NR (DFT-s-OFDM, 100% RB, 50 MHz, 64QAM, 120 kHz)	5G NR FR2 TDD	6.65	± 9.6 %
10887	AAD	5G NR (CP-OFDM, 1 RB, 50 MHz, QPSK, 120 kHz)	5G NR FR2 TDD	7.78	± 9.6 %
10888	AAD	5G NR (CP-OFDM, 100% RB, 50 MHz, QPSK, 120 kHz)	5G NR FR2 TDD	8.35	± 9.6 %
10889	AAD	5G NR (CP-OFDM, 1 RB, 50 MHz, 16QAM, 120 kHz)	5G NR FR2 TDD	8.02	± 9.6 %
10890	AAD	5G NR (CP-OFDM, 100% RB, 50 MHz, 16QAM, 120 kHz)	5G NR FR2 TDD	8.40	± 9.6 %
10891	AAD	5G NR (CP-OFDM, 1 RB, 50 MHz, 64QAM, 120 kHz)	5G NR FR2 TDD	8.13	± 9.6 %
10892	AAD	5G NR (CP-OFDM, 100% RB, 50 MHz, 64QAM, 120 kHz)	5G NR FR2 TDD	8.41	± 9.6 %
10897	AAA	5G NR (DFT-s-OFDM, 1 RB, 5 MHz, QPSK, 30 kHz)	5G NR FR1 TDD	5.66	± 9.6 %
10898	AAA	5G NR (DFT-s-OFDM, 1 RB, 10 MHz, QPSK, 30 kHz)	5G NR FR1 TDD	5.67	± 9.6 %
10899	AAA	5G NR (DFT-s-OFDM, 1 RB, 15 MHz, QPSK, 30 kHz)	5G NR FR1 TDD	5.67	± 9.6 %
10900	AAA	5G NR (DFT-s-OFDM, 1 RB, 20 MHz, QPSK, 30 kHz)	5G NR FR1 TDD	5.68	± 9.6 %
10901	AAA	5G NR (DFT-s-OFDM, 1 RB, 25 MHz, QPSK, 30 kHz)	5G NR FR1 TDD	5.68	± 9.6 %
10902	AAA	5G NR (DFT-s-OFDM, 1 RB, 30 MHz, QPSK, 30 kHz)	5G NR FR1 TDD	5.68	± 9.6 %
10903	AAA	5G NR (DFT-s-OFDM, 1 RB, 40 MHz, QPSK, 30 kHz)	5G NR FR1 TDD	5.68	± 9.6 %
10904	AAA	5G NR (DFT-s-OFDM, 1 RB, 50 MHz, QPSK, 30 kHz)	5G NR FR1 TDD	5.68	± 9.6 %
10905	AAA	5G NR (DFT-s-OFDM, 1 RB, 60 MHz, QPSK, 30 kHz)	5G NR FR1 TDD	5.68	± 9.6 %
10906	AAA	5G NR (DFT-s-OFDM, 1 RB, 80 MHz, QPSK, 30 kHz)	5G NR FR1 TDD	5.68	± 9.6 %
10907	AAA	5G NR (DFT-s-OFDM, 50% RB, 5 MHz, QPSK, 30 kHz)	5G NR FR1 TDD		± 9.6 %
10908	AAA	5G NR (DFT-s-OFDM, 50% RB, 10 MHz, QPSK, 30 kHz)	5G NR FR1 TDD	5.78	
10909	AAA	5G NR (DFT-s-OFDM, 50% RB, 15 MHz, QPSK, 30 kHz)		5.93	± 9.6 %
			5G NR FR1 TDD	5.96	± 9.6 %
10910	AAA	5G NR (DFT-s-OFDM, 50% RB, 20 MHz, QPSK, 30 kHz)	5G NR FR1 TDD	5.83	± 9.6 %
		5G NR (DFT-s-OFDM, 50% RB, 25 MHz, QPSK, 30 kHz)	5G NR FR1 TDD	5,93	±9.6 %
10912	AAA	5G NR (DFT-s-OFDM, 50% RB, 30 MHz, QPSK, 30 kHz)	5G NR FR1 TDD	5.84	± 9.6 %
10913	AAA	5G NR (DFT-s-OFDM, 50% RB, 40 MHz, QPSK, 30 kHz)	5G NR FR1 TDD	5.84	± 9.6 %
10914	AAA	5G NR (DFT-s-OFDM, 50% RB, 50 MHz, QPSK, 30 kHz)	5G NR FR1 TDD	5.85	± 9.6 %
10915	AAA	5G NR (DFT-s-OFDM, 50% RB, 60 MHz, QPSK, 30 kHz)	5G NR FR1 TDD	5.83	± 9.6 %
10916	AAA	5G NR (DFT-s-OFDM, 50% RB, 80 MHz, QPSK, 30 kHz)	5G NR FR1 TDD	5.87	± 9.6 %
10917	AAA	5G NR (DFT-s-OFDM, 50% RB, 100 MHz, QPSK, 30 kHz)	5G NR FR1 TDD	5.94	± 9.6 %
10918	AAA	5G NR (DFT-s-OFDM, 100% RB, 5 MHz, QPSK, 30 kHz)	5G NR FR1 TDD	5.86	±9.6 %
10919	AAA	5G NR (DFT-s-OFDM, 100% RB, 10 MHz, QPSK, 30 kHz)	5G NR FR1 TDD	5.86	±9.6%
10920	AAA	5G NR (DFT-s-OFDM, 100% RB, 15 MHz, QPSK, 30 kHz)	5G NR FR1 TDD	5.87	±9.6 %
10921	AAA	5G NR (DFT-s-OFDM, 100% RB, 20 MHz, QPSK, 30 kHz)	5G NR FR1 TDD	5.84	± 9.6 %
10922	AAA	5G NR (DFT-s-OFDM, 100% RB, 25 MHz, QPSK, 30 kHz)	5G NR FR1 TDD	5.82	±9.6 %
10923	AAA	5G NR (DFT-3-OFDM, 100% RB, 30 MHz, QP3K, 30 kHz)	5G NR FR1 TDD	5.84	± 9.6 %
10924	AAA	5G NR (DFT-s-OFDM, 100% RB, 40 MHz, QPSK, 30 kHz)	5G NR FR1 TDD	5.84	±9.6%
10925	AAA	5G NR (DFT-s-OFDM, 100% RB, 50 MHz, QPSK, 30 kHz)	5G NR FR1 TDD	5.95	±9.6%
10926	AAA	5G NR (DFT-s-OFDM, 100% RB, 60 MHz, QPSK, 30 kHz)	5G NR FR1 TDD	5.84	± 9.6 %
10927	AAA	5G NR (DFT-s-OFDM, 100% RB, 80 MHz, QPSK, 30 kHz)	5G NR FR1 TDD	5.94	±9.6 %
10928	AAA	5G NR (DFT-s-OFDM, 1 RB, 5 MHz, QPSK, 15 kHz)	5G NR FR1 FDD	5.52	±9.6 %
10929	AAA	5G NR (DFT-s-OFDM, 1 RB, 10 MHz, QPSK, 15 kHz)	5G NR FR1 FDD	5.52	±9.6 %
10930	AAA.	5G NR (DFT-s-OFDM, 1 RB, 15 MHz, QPSK, 15 kHz)	5G NR FR1 FDD	5.52	± 9.6 %
10931	AAA.	5G NR (DFT-s-OFDM, 1 RB, 20 MHz, QPSK, 15 kHz)	5G NR FR1 FDD	5.51	± 9.6 %
10932	AAA.	5G NR (DFT-s-OFDM, 1 RB, 25 MHz, QPSK, 15 kHz)	5G NR FR1 FDD	5.51	± 9.6 %
10933	AAA	5G NR (DFT-s-OFDM, 1 RB, 30 MHz, QPSK, 15 kHz)	5G NR FR1 FDD	5.51	± 9.6 %
10934	AAA	5G NR (DFT-s-OFDM, 1 RB, 40 MHz, QPSK, 15 kHz)	5G NR FR1 FDD	5.51	±9.6 %
10935	AAA	5G NR (DFT-s-OFDM, 1 RB, 50 MHz, QPSK, 15 kHz)	5G NR FR1 FDD	5.51	
0936	AAA	5G NR (DFT-s-OFDM, 1 RB, 50 MHz, QPSK, 15 kHz)	5G NR FR1 FDD		±9.6 %
10936	AAA	5G NR (DFT-s-OFDM, 50% RB, 5 MHz, QPSK, 15 kHz)		5.90	± 9.6 %
10938	AAA		5G NR FR1 FDD	5.77	±9.6 %
	AAA	5G NR (DFT-s-OFDM, 50% RB, 15 MHz, QPSK, 15 kHz)	5G NR FR1 FDD	5.90	± 9.6 %
10939		5G NR (DFT-s-OFDM, 50% RB, 20 MHz, QPSK, 15 kHz)	5G NR FR1 FDD	5.82	±9.6 %
10940	AAA	5G NR (DFT-s-OFDM, 50% RB, 25 MHz, QPSK, 15 kHz)	5G NR FR1 FDD	5.89	±9.6 %
10941	AAA	5G NR (DFT-s-OFDM, 50% RB, 30 MHz, QPSK, 15 kHz)	5G NR FR1 FDD	5.83	±9.6%
0942	AAA	5G NR (DFT-s-OFDM, 50% RB, 40 MHz, QPSK, 15 kHz)	5G NR FR1 FDD	5.85	±9.6 %
10943	AAA	5G NR (DFT-s-OFDM, 50% RB, 50 MHz, QPSK, 15 kHz)	5G NR FR1 FDD	5.95	±9.6%
10944	AAA	5G NR (DFT-s-OFDM, 100% RB, 5 MHz, QPSK, 15 kHz)	5G NR FR1 FDD	5,81	± 9.6 %
0945	AAA	5G NR (DFT-s-OFDM, 100% RB, 10 MHz, QPSK, 15 kHz)	5G NR FR1 FDD	5,85	±9.6 %
10946	AAA	5G NR (DFT-s-OFDM, 100% RB, 15 MHz, QPSK, 15 kHz)	5G NR FR1 FDD	5,83	±9.6 %
10947	AAA	5G NR (DFT-s-OFDM, 100% RB, 20 MHz, QPSK, 15 kHz)	5G NR FR1 FDD	5.87	±9.6 %
10948	AAA	5G NR (DFT-s-OFDM, 100% RB, 25 MHz, QPSK, 15 kHz)	5G NR FR1 FDD	5.94	±9.6 %
10949	AAA	5G NR (DFT-s-OFDM, 100% RB, 30 MHz, QPSK, 15 kHz)	5G NR FR1 FDD	5.87	±9.6 %
	AAA	5G NR (DFT-s-OFDM, 100% RB, 40 MHz, QPSK, 15 kHz)	5G NR FR1 FDD	5.94	± 9.6 %
10950					
	AAA	5G NR (DFT-s-OFDM, 100% RB, 50 MHz, QPSK, 15 kHz)	5G NR FR1 FDD	5.92	+ 4 15 %
10950 10951 10952	AAA	5G NR (DFT-s-OFDM, 100% RB, 50 MHz, QPSK, 15 kHz) 5G NR DL (CP-OFDM, TM 3.1, 5 MHz, 64-QAM, 15 kHz)	5G NR FR1 FDD 5G NR FR1 FDD	5.92 8.25	±9.6 % ±9.6 %

Certificate No: EX3-7610\_Aug20/2

Page 20 of 21



EX3DV4- SN:7610

August 31, 2020

10954	AAA	5G NR DL (CP-OFDM, TM 3.1, 15 MHz, 64-QAM, 15 kHz)	5G NR FR1 FDD	8.23	± 9.6 %
10955	AAA	5G NR DL (CP-OFDM, TM 3.1, 20 MHz, 64-QAM, 15 kHz)	5G NR FR1 FDD	8.42	± 9.6 %
10956	AAA	5G NR DL (CP-OFDM, TM 3.1, 5 MHz, 64-QAM, 30 kHz)	5G NR FR1 FDD	8.14	± 9.6 %
10957	AAA	5G NR DL (CP-OFDM, TM 3.1, 10 MHz, 64-QAM, 30 kHz)	5G NR FR1 FDD	8.31	± 9.6 %
10958	AAA	5G NR DL (CP-OFDM, TM 3.1, 15 MHz, 64-QAM, 30 kHz)	5G NR FR1 FDD	8.61	± 9.6 %
10959	AAA	5G NR DL (CP-OFDM, TM 3.1, 20 MHz, 64-QAM, 30 kHz)	5G NR FR1 FDD	8.33	± 9.6 %
10960	AAA	5G NR DL (CP-OFDM, TM 3.1, 5 MHz, 64-QAM, 15 kHz)	5G NR FR1 TDD	9.32	± 9.6 %
10961	AAA	5G NR DL (CP-OFDM, TM 3.1, 10 MHz, 64-QAM, 15 kHz)	5G NR FR1 TDD	9.36	± 9.6 %
10962	AAA	5G NR DL (CP-OFDM, TM 3.1, 15 MHz, 64-QAM, 15 kHz)	5G NR FR1 TDD	9.40	± 9.6 %
10963	AAA	5G NR DL (CP-OFDM, TM 3.1, 20 MHz, 64-QAM, 15 kHz)	5G NR FR1 TDD	9.55	±9.6 %
10964	AAA	5G NR DL (CP-OFDM, TM 3.1, 5 MHz, 64-QAM, 30 kHz)	5G NR FR1 TDD	9.29	± 9.6 %
10965	AAA	5G NR DL (CP-OFDM, TM 3.1, 10 MHz, 64-QAM, 30 kHz)	5G NR FR1 TDD	9.37	±9.6 %
10966	AAA	5G NR DL (CP-OFDM, TM 3.1, 15 MHz, 64-QAM, 30 kHz)	5G NR FR1 TDD	9.55	± 9.6 %
10967	AAA	5G NR DL (CP-OFDM, TM 3.1, 20 MHz, 64-QAM, 30 kHz)	5G NR FR1 TDD	9.42	±9.6%
10968	AAA	5G NR DL (CP-OFDM, TM 3.1, 100 MHz, 64-QAM, 30 kHz)	5G NR FR1 TDD	9.49	±9.6 %

E Uncertainty is determined using the max, deviation from linear response applying rectangular distribution and is expressed for the square of the field value.



Calibration Laboratory of Schmid & Partner Engineering AG Zeughausstrasse 43, 8004 Zurich, Switzerland





S Schweizerischer Kalibrierdienst Service suisse d'étalonnage Servizio svizzaro di taratura S Swiss Calibration Service

Accreditation No.: SCS 0108

Accredited by the Swiss Accreditation Service (SAS)

The Swiss Accreditation Service is one of the signatories to the EA

Multilateral Agreement for the recognition of calibration certificates

Certificate No: D2450V2-920\_Aug20

Client DT&C (Dymstec)

CALIBRATION CERTIFICATE D2450V2 - SN:920 Object QA CAL-05:V11 Calibration procedure(s) Calibration Procedure for SAR Validation Sources between 0.7-3 GHz Calibration date: August 18, 2020 This calibration certificate documents the traceability to national standards, which realize the physical units of measurements (S1). The measurements and the uncertainties with confidence probability are given on the following pages and are part of the certificate. All calibrations have been conducted in the closed laboratory facility: environment temperature (22 ± 3)°C and humidity < 70%. Calibration Equipment used (M&TE critical for calibration) Cal Date (Certificate No.) Scheduled Calibration Primary Standards SN: 104778 01-Apr-20 (No. 217-03100/03101) Apr-21 Power meter NRP Apr-21 01-Apr-20 (No. 217-03100) Power sensor NRP-Z91 SN: 103244 Power sensor NRP-Z91 SN: 103245 01-Apr-20 (No. 217-03101) Apr-21 SN: BH9394 (20k) 31-Mar-20 (No. 217-03106) Apr-21 Reference 20 dB Attenuator SN: 310982 / 06327 31-Mar-20 (No. 217-03104) Apr-21 Type-N mismatch combination 29-Jun-20 (No. EX3-7349 Jun20) Jun-21 Reference Probe EX3DV4 SN: 7349 DAE4 SN: 601 27-Dec-19 (No. DAE4-601\_Dec19) Dec-20 Check Date (in house) Scheduled Check ID # Secondary Standards 30-Oct-14 (in house check Feb-19) In house check: Oct-20 Power moter E4419B SN: GB39512475 Power sensor HP 8481A SN: US37292783 07-Oct-15 (in house check Oct-18) In house check: Oct-20 Power sensor HP 8481A SN: MY41092317 07-Oct-15 (in house check Oct-18) In house check: Oct-20 RF generator R&S SMT-06 In house check: Oct-20 SN: 100972 15-Jun-15 (in house check Oct-18) in house check: Oct-20 Network Analyzer Aglient EB358A SN: US41080477 31-Mar-14 (in house check Oct-19) Function Name Calibrated by: Jeffrey Katzman. Laboratory Technician Approved by: Katja Pokovic Technical Manager Isaued: August 18, 2020 This calibration cartificate shall not be reproduced except in full without written approval of the laboratory.

Certificate No: D2450V2-920\_Aug20

Page 1 of 8



Calibration Laboratory of Schmid & Partner Engineering AG Zeughausstrasse 43, 8004 Zurich, Switzerland





S Schweizerischer Kalibrierdienut
Service suisse d'étalonnage
Servizie svizzere di taratura
S Swiss Calibration Service

Accreditation No.: SCS 0108

Accredited by the Swiss Accreditation Service (SAS)

The Swiss Accreditation Service is one of the aignatories to the EA Multilateral Agreement for the recognition of calibration certificates

Glossary:

TSL tissue simulating liquid

ConvF sensitivity in TSL / NORM x,y,z N/A not applicable or not measured

Calibration is Performed According to the Following Standards:

 a) IEEE Std 1528-2013, "IEEE Recommended Practice for Determining the Peak Spatial-Averaged Specific Absorption Rate (SAR) in the Human Head from Wireless Communications Devices: Measurement Techniques", June 2013

 b) IEC 62209-1, "Measurement procedure for the assessment of Specific Absorption Rate (SAR) from hand-held and body-mounted devices used next to the ear (frequency range of 300 MHz to 6 GHz)", July 2016

 EC 62209-2, "Procedure to determine the Specific Absorption Rate (SAR) for wireless communication devices used in close proximity to the human body (frequency range of 30 MHz to 6 GHz)", March 2010

d) KDB 865664, "SAR Measurement Requirements for 100 MHz to 6 GHz"

#### Additional Documentation:

e) DASY4/5 System Handbook

#### Methods Applied and Interpretation of Parameters:

- Measurement Conditions: Further details are available from the Validation Report at the end
  of the certificate. All figures stated in the certificate are valid at the frequency indicated.
- Antenna Parameters with TSL: The dipole is mounted with the spacer to position its feed
  point exactly below the center marking of the flat phantom section, with the arms oriented
  parallel to the body axis.
- Feed Point Impedance and Return Loss: These parameters are measured with the dipole
  positioned under the liquid filled phantom. The impedance stated is transformed from the
  measurement at the SMA connector to the feed point. The Return Loss ensures low
  reflected power. No uncertainty required.
- Electrical Delay: One-way delay between the SMA connector and the antenna feed point.
   No uncertainty required.
- . SAR measured: SAR measured at the stated antenna input power.
- SAR normalized: SAR as measured, normalized to an input power of 1 W at the antenna connector.
- SAR for nominal TSL parameters: The measured TSL parameters are used to calculate the nominal SAR result.

The reported uncertainty of measurement is stated as the standard uncertainty of measurement multiplied by the coverage factor k=2, which for a normal distribution corresponds to a coverage probability of approximately 95%.

Certificate No: D2450V2-920\_Aug20

Page 2 of 8



## **Measurement Conditions**

DASY system configuration, as far as not given on page 1.

DASY Version	DASY5	V52.10.4
Extrapolation	Advanced Extrapolation	
Phantom	Modular Flat Phantom	
Distance Dipole Center - TSL	10 mm	with Spacer
Zoom Scan Resolution	dx, dy, dz = 5 mm	
Frequency	2450 MHz ± 1 MHz	

# Head TSL parameters

The following parameters and calculations were applied.

	Temperature	Permittivity	Conductivity
Nominal Head TSL parameters	22.0 °C	39.2	1.80 mho/m
Measured Head TSL parameters	(22.0 ± 0.2) °C	38.9 ± 6 %	1.84 mho/m ± 6 %
Head TSL temperature change during test	< 0.5 °C		-

#### SAR result with Head TSL

SAR averaged over 1 cm <sup>3</sup> (1 g) of Head TSL	Condition	
SAR measured	250 mW input power	13.2 W/kg
SAR for nominal Head TSL parameters	normalized to 1W	52.0 W/kg ± 17.0 % (k=2)

SAR averaged over 10 cm <sup>3</sup> (10 g) of Head TSL	condition	
SAR measured	250 mW input power	6.11 W/kg
SAR for nominal Head TSL parameters	normalized to 1W	24.3 W/kg ± 16.5 % (k=2)

# **Body TSL parameters**

The following parameters and calculations were applied.

	Temperature	Permittivity	Conductivity	
Nominal Body TSL parameters	22.0 °C	52.7	1.95 mho/m	
Measured Body TSL parameters	(22.0 ± 0.2) °C	51.5 ± 6 %	2.03 mho/m ± 6 %	
Body TSL temperature change during test	< 0.5 °C	- Marien		

## SAR result with Body TSL

SAR averaged over 1 cm3 (1 g) of Body TSL	Condition	
SAR measured	250 mW input power	13.0 W/kg
SAR for nominal Body TSL parameters	normalized to 1W	50.6 W/kg ± 17.0 % (k=2)

SAR averaged over 10 cm3 (10 g) of Body TSL	condition	
SAR measured	250 mW input power	6.08 W/kg
SAR for nominal Body TSL parameters	normalized to 1W	24.0 W/kg ± 16.5 % (k=2)

Certificate No: D2450V2-920\_Aug20

Page 3 of 8



# Appendix (Additional assessments outside the scope of SCS 0108)

#### Antenna Parameters with Head TSL

Impedance, transformed to feed point	56.1 Ω + 1,9 ]Ω
Return Loss	- 24.4 dB

#### Antenna Parameters with Body TSL

Impedance, transformed to feed point	$51.8 \Omega + 4.6 j\Omega$	
Return Loss	- 26.3 dB	

## General Antenna Parameters and Design

 -	
	1.154 ns
-	2117.

After long term use with 100W radiated power, only a slight warming of the dipole near the feedpoint can be measured.

The dipole is made of standard semirigid coaxial cable. The center conductor of the feeding line is directly connected to the second arm of the dipole. The antenna is therefore short-circuited for DC-signals. On some of the dipoles, small end caps are added to the dipole arms in order to improve matching when loaded according to the position as explained in the "Measurement Conditions" paragraph. The SAR data are not affected by this change. The overall dipole length is still according to the Standard.

No excessive force must be applied to the dipole arms, because they might bend or the soldered connections near the feedpoint may be damaged.

#### Additional EUT Data

Manufactured by	SPEAG

Certificate No: D2450V2-920\_Aug20

Page 4 of 8



#### DASY5 Validation Report for Head TSL

Date: 18.08.2020

Test Laboratory: SPEAG, Zurich, Switzerland

DUT: Dipole 2450 MHz; Type: D2450V2; Serial: D2450V2 - SN:920

Communication System: UID 0 - CW; Frequency: 2450 MHz

Medium parameters used: f = 2450 MHz;  $\sigma$  = 1.84 S/m;  $\epsilon_r$  = 38.9;  $\rho$  = 1000 kg/m<sup>3</sup>

Phantom section: Flat Section

Measurement Standard: DASY5 (IEEE/IEC/ANSI C63.19-2011)

#### DASY52 Configuration:

- Probe: EX3DV4 SN7349; ConvF(7.74, 7.74, 7.74) @ 2450 MHz; Calibrated: 29.06.2020
- Sensor-Surface: 1.4mm (Mechanical Surface Detection)
- Electronics: DAE4 Sn601; Calibrated: 27.12.2019
- Phantom: Flat Phantom 5.0 (front); Type: QD 000 P50 AA; Serial: 1001
- DASY52 52.10.4(1527); SEMCAD X 14.6.14(7483)

## Dipole Calibration for Head Tissue/Pin=250 mW, d=10mm/Zoom Scan (7x7x7)/Cube 0:

Measurement grid: dx=5mm, dy=5mm, dz=5mm

Reference Value = 114.7 V/m; Power Drift = -0.02 dB


Peak SAR (extrapolated) = 25.5 W/kg

SAR(1 g) = 13.2 W/kg; SAR(10 g) = 6.11 W/kg

Smallest distance from peaks to all points 3 dB below = 9 mm

Ratio of SAR at M2 to SAR at M1 = 51.5%

Maximum value of SAR (measured) = 21.4 W/kg

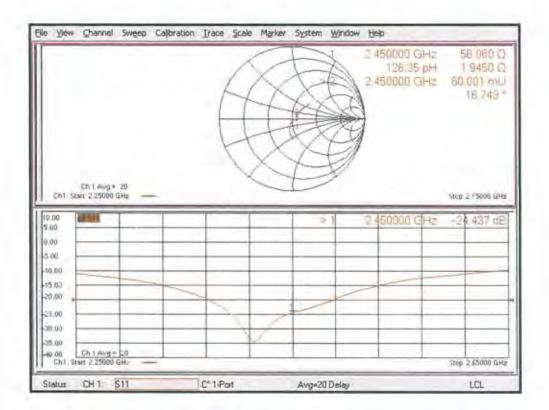


Certificate No: D2450V2-920\_Aug20

Page 5 of 8



#### Impedance Measurement Plot for Head TSL



Certificate No: D2450V2-920\_Aug20

Page 6 of 8



## DASY5 Validation Report for Body TSL

Date: 18.08.2020

Test Laboratory: SPEAG, Zurich, Switzerland

DUT: Dipole 2450 MHz; Type: D2450V2; Serial: D2450V2 - SN:920

Communication System: UID 0 - CW; Frequency: 2450 MHz

Medium parameters used: f = 2450 MHz;  $\alpha = 2.03$  S/m;  $\epsilon_c = 51.5$ ;  $\rho = 1000$  kg/m<sup>3</sup>

Phantom section: Flat Section

Measurement Standard: DASY5 (IEEE/IEC/ANSI C63.19-2011)

#### DASY52 Configuration:

Probe: EX3DV4 - SN7349; ConvF(7.82, 7.82, 7.82) @ 2450 MHz; Calibrated: 29.06.2020

Sensor-Surface: 1.4mm (Mechanical Surface Detection)

Electronics: DAE4 Sn601; Calibrated: 27.12.2019

Phantom: Flat Phantom 5.0 (back); Type: QD 000 P50 AA; Serial: 1002

DASY52 52.10.4(1527); SEMCAD X 14.6.14(7483)

# Dipole Calibration for Body Tissue/Pin=250 mW, d=10mm/Zoom Scan (7x7x7)/Cube 0:

Measurement grid: dx=5mm, dy=5mm, dz=5mm Reference Value = 107.5 V/m; Power Drift = -0.08 dB

Peak SAR (extrapolated) = 24.5 W/kg

SAR(1 g) = 13.0 W/kg; SAR(10 g) = 6.08 W/kg

Smallest distance from peaks to all points 3 dB below = 8.9 mm

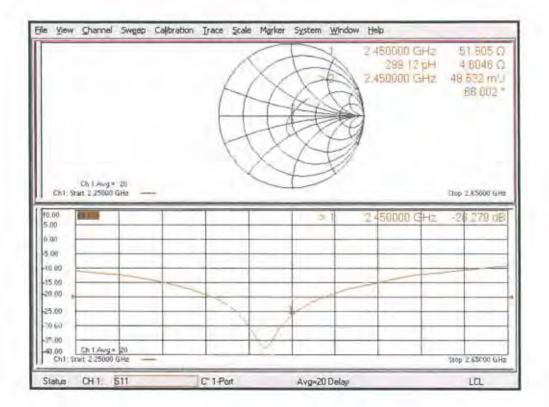
Ratio of SAR at M2 to SAR at M1 = 53.8% Maximum value of SAR (measured) = 20.4 W/kg



Certificate No: D2450V2-920 Aug20



## Impedance Measurement Plot for Body TSL



Certificate No: D2450V2-920\_Aug20

Page 8 of 8



# APPENDIX D: SAR TISSUE SPECIFICATIONS

Measurement Procedure for Tissue verification:

- 1) The network analyzer and probe system were configured and calibrated.
- 2) The probe was immersed in the tissue. The tissue was placed in a nonmetallic container.
  Trapped air bubbles beneath the flange were minimized by placing the probe at a slight angle.
- 3) The complex admittance with respect to the probe aperture was measured.
- 4) The complex relative permittivity  $\varepsilon_r$  can be calculated from the below equation (Pournaropoulos and Misra):

$$Y = \frac{j2\omega\varepsilon_{r}\varepsilon_{0}}{\left[\ln(b/a)\right]^{2}} \int_{a}^{b} \int_{a}^{b} \int_{0}^{\pi} \cos\phi' \frac{\exp\left[-j\omega r(\mu_{0}\varepsilon_{r}\varepsilon_{0})^{1/2}\right]}{r} d\phi' d\rho' d\rho$$

where Y is the admittance of the probe in contact with the sample, the primed and unprimed coordinates refer to source and observation points, respectively,  $r^2 = \rho^2 + \rho'^2 - 2\rho\rho'\cos\phi'$ ,  $\omega$  is the angular frequency, and  $j = \sqrt{-1}$ .

Table D-1 Composition of the Tissue Equivalent Matter

Frequency (MHz)	2 450			
Tissue	Head			
Ingredients (% by weight)				
Bactericide	-			
DGBE	-			
HEC	-			
NaCl	0.1			
Sucrose	-			
Tween 20	45.0			
Water	54.9			

Table D-2 Recommended Tissue Dielectric Parameters (IEC 62209-1)

Frequency	Relative permittivity	Conductivity (a)		
MHz	£,	S/m		
300	45,3	0.87		
450	43,5	0.87		
750	41,9	0,89		
835	41,5	0,90		
900	41,5	0,97		
1 450	40,5	1,20		
f 500	40.4	1,23		
1.640	40.2	1,31		
1.750	40.1	1,37		
1 800	40,0	1,40		
1 900	40,0	1,40		
2 000	40,0	1,40		
2 100	39,8	1,49		
2 300	39.5	1,67		
2 450	39.2	1,80		
2 600	39.0	1,96		
3 000	38,5	2,40		
3 500	37,9	2.91		
4 000	37,4	3,43		
4 500	36,8	3.94		
5 000	36.2	4.45		
5 200	36,0	4,66		
5 400	35.8	4.86		
5 600	35.5	5.07		
5 800	35,3	5.27		
6 000	35.1	5.48		




Figure D-1 Liquid Height for Head & Body Position (SAM Twin Phantom)





Figure D-2 Liquid Height for Body Position (ELI Phantom)





#### APPENDIX E: SAR SYSTEM VALIDATION

Per FCC KDB Publication 865664 D02v01r02, SAR system validation status should be documented to confirm measurement accuracy. The SAR systems (including SAR probes, system components and software versions) used for this device were validated against its performance specifications prior to the SAR measurements.

Reference dipoles were used with the required tissue-equivalent media for system validation, according to the procedures outlined in FCC KDB Publication 865664 D01v01r04 and IEEE 1528-2013. Since SAR probe calibrations are frequency dependent, each probe calibration point was validated at a frequency within the valid frequency range of the probe calibration point, using the system that normally operates with the probe for routine SAR measurements and according to the required tissue-equivalent media.

A tabulated summary of the system validation status including the validation date(s), measurement frequencies, SAR probes and tissue dielectric parameters has been included.

	SAR Freq. System (MHz)		Probe SN					CW VALIDATION			MOD. VALIDATION		
SAR System		Date			e Cal int	Cond. (σ)	Perm. (εr)	SENSITIVITY	PROBE LINEARITY	PROBE ISOTROPY	MOD. TYPE	DUTY FACTO R	PAR
3	750	2021.09.14	7610	750	Head	0.891	41.798	Pass	Pass	Pass	N/A	N/A	N/A
3	900	2021.09.14	7610	900	Head	0.958	41.845	Pass	Pass	Pass	GMSK	PASS	N/A
3	1750	2021.09.15	7610	1750	Head	1.375	39.833	Pass	Pass	Pass	N/A	N/A	N/A
3	1950	2021.09.15	7610	1950	Head	1.405	40.014	Pass	Pass	Pass	GMSK	Pass	N/A
3	2450	2021.09.16	7610	2450	Head	1.807	39.688	Pass	Pass	Pass	OFDM/TDD	Pass	N/A

Table E-1 SAR System Validation Summary - 1g / 10g

Note: Wile the probes have been calibrated for both CW and modulated signals, all measurements were performed using communication systems calibrated for CW signals only. Modulations in the table above represent test configurations for which the measurement system has been validated per FCC KDB Publication 865664 D01v01r04 for scenarios when CW probe calibrations are used with other signal types. SAR systems were validated for modulated signals with a periodic duty cycle, such as GMSK, or with a high peak to average ratio (> 5 dB), such as OFDM according to FCC KDB Publication 865664 D01v01r04.