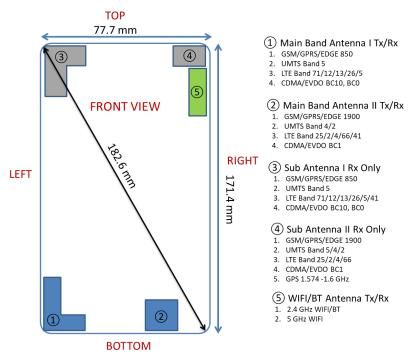
APPENDIX E: DUT ANTENNA DIAGRAM & SAR TEST SETUP PHOTOGRAPHS

FCC ID: ZNFQ730TM	Proceed to be part of @ element	SAR EVALUATION REPORT	LG	Approved by: Quality Manager
Test Dates:	DUT Type:			APPENDIX E:
02/24/20 - 03/19/20	Portable Handset			Page 1 of 12



Note: Exact antenna dimensions and separation distances are shown in the Technical Descriptions in the FCC Filing.

Figure E-1
DUT Antenna Locations

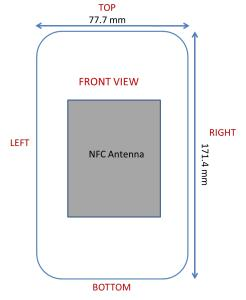




Figure E-2 NFC Antenna Locations

FCC ID: ZNFQ730TM	PCTEST: SAR EVALUATION REPORT LG	Approved by: Quality Manager
Test Dates:	DUT Type:	APPENDIX E:
02/24/20 - 03/19/20	Portable Handset	Page 2 of 12




SAR Test Setup Photo 1 – Right Cheek



SAR Test Setup Photo 2 - Right Tilt

FCC ID: ZNFQ730TM	PCTEST* Proud to be part of ® element	SAR EVALUATION REPORT	① LG	Approved by: Quality Manager
Test Dates:	DUT Type:			APPENDIX E:
02/24/20 - 03/19/20	Portable Handset			Page 3 of 12



SAR Test Setup Photo 3 – Left Cheek



SAR Test Setup Photo 4 - Left Tilt

FCC ID: ZNFQ730TM	Proud to be past of @ element	SAR EVALUATION REPORT	L G	Approved by: Quality Manager
Test Dates:	DUT Type:			APPENDIX E:
02/24/20 - 03/19/20	Portable Handset			Page 4 of 12



SAR Test Setup Photo 5 - Back Side at 10 mm



SAR Test Setup Photo 6 - Back Side at 1 mm

FCC ID:	ZNFQ730TM	Proceed to be port of @ element	SAR EVALUATION REPORT	LG	Approved by: Quality Manager
Test Dat	tes:	DUT Type:			APPENDIX E:
02/24/20		Portable Handset			Page 5 of 12



SAR Test Setup Photo 7 - Back Side at 0 mm



SAR Test Setup Photo 8 – Front Side at 10 mm

FCC ID: ZNFQ730TM	PCTEST*	SAR EVALUATION REPORT	(LG	Approved by: Quality Manager
Test Dates:	DUT Type:			APPENDIX E:
02/24/20 - 03/19/20	Portable Handset			Page 6 of 12



SAR Test Setup Photo 9 - Front Side at 2 mm



SAR Test Setup Photo 10 - Front Side at 0 mm

FCC ID: ZNFQ730TM	PCTEST*	SAR EVALUATION REPORT	LG	Approved by: Quality Manager
Test Dates:	DUT Type:			APPENDIX E:
02/24/20 - 03/19/20	Portable Handset			Page 7 of 12




SAR Test Setup Photo 11 - Top Edge at 10 mm



SAR Test Setup Photo 12 - Top Edge at 0 mm

Quality Manager
APPENDIX E:
Page 8 of 12



SAR Test Setup Photo 13 – Bottom Edge at 10 mm



SAR Test Setup Photo 14 – Bottom Edge at 5 mm

FCC ID: ZNFQ730TM	PCTEST*	SAR EVALUATION REPORT	LG	Approved by: Quality Manager
Test Dates:	DUT Type:			APPENDIX E:
02/24/20 - 03/19/20	Portable Handset			Page 9 of 12




SAR Test Setup Photo 15 – Bottom Edge at 0 mm



SAR Test Setup Photo 16 - Right Edge at 10 mm

FCC ID: ZNFQ730TM	PCTEST* Proud to be part of @ element	SAR EVALUATION REPORT	① LG	Approved by: Quality Manager
Test Dates:	DUT Type:			APPENDIX E:
02/24/20 - 03/19/20	Portable Handset			Page 10 of 12



SAR Test Setup Photo 17 - Right Edge at 0 mm



SAR Test Setup Photo 18 - Left Edge at 10 mm

FCC ID: ZNFQ730TM	Product to be port of @ element	SAR EVALUATION REPORT	LG	Approved by: Quality Manager
Test Dates: 02/24/20 - 03/19/20	DUT Type: Portable Handset			APPENDIX E: Page 11 of 12



SAR Test Setup Photo 19 - Horizontal and Vertical Lines

FCC ID: ZNFQ730TM	Proud to be part of element	SAR EVALUATION REPORT	LG	Approved by: Quality Manager
Test Dates:	DUT Type:			APPENDIX E:
02/24/20 - 03/19/20	Portable Handset			Page 12 of 12