TEST PHOTOGRAPHS 17.

See following Attached Pages for setup photographs.

| FCC ID: ZNFQ720CS | HAC (RF EMISSIONS) TEST REPORT | | (LG | Approved by: Quality Manager | |
|---------------------|--------------------------------|------------------|-------------|---------------------------------|--|
| Filename: | Test Dates: | DUT Type: | | Page 67 of 69 | |
| 1M1903280046-10.ZNF | 04/01/2019 - 04/04/2019 | Portable Handset | | rage of 0109 | |




Figure 17-1
Ear Reference Point HAC Phantom Alignment




Figure 17-2 HAC Phantom Plane Alignment

| FCC ID: ZNFQ720CS | HAC (RF EMISSIONS) TEST REPORT | | ① LG | Approved by: Quality Manager |
|---------------------|--------------------------------|------------------|------|---------------------------------|
| Filename: | Test Dates: | DUT Type: | | Dags 60 of 60 |
| 1M1903280046-10.ZNF | 04/01/2019 - 04/04/2019 | Portable Handset | | Page 68 of 69 |

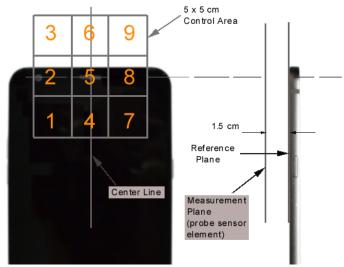


Figure 17-3 5x5 Scan grid above WD



Figure 17-4 E-Field WD Scan overlay

| FCC ID: ZNFQ720CS | HAC (RF EMISSIONS) TEST REPORT | | ① LG | Approved by: Quality Manager |
|---------------------|--------------------------------|------------------|------|---------------------------------|
| Filename: | Test Dates: | DUT Type: | | Page 69 of 69 |
| 1M1903280046-10.ZNF | 04/01/2019 - 04/04/2019 | Portable Handset | | rage 69 01 69 |