17. TEST PHOTOGRAPHS

See following Attached Pages for setup photographs.

| FCC ID: ZNFQ710WA | | HAC (RF EMISSIONS) TEST REPORT | 🕒 LG | Approved by: Quality Manager |
|------------------------------|-------------------------|--------------------------------|------|---------------------------------|
| Filename: | Test Dates: | DUT Type: | | Page 72 of 74 |
| 1M1804120069-11-R1.ZNF | 05/07/2018 - 05/09/2018 | Portable Handset | | raye 12 01 14 |
| © 2018 PCTEST Engineering La | REV 3.2.M 04/17/2018 | | | |

© 2018 PCTEST Engineering Laboratory, Inc. All rights reserved. Unless otherwise specified, no part of this report may be reproduced or utilized in any part, form or by any means, electronic or mechanical, including photocopying and microfilm, without permission in writing from PCTEST Engineering Laboratory, Inc. If you have any questions about this international copyright or have an enquiry about obtaining additional rights to this report or assembly of contents thereof, please contact INFO@PCTEST.COM.



Figure 17-1 Ear Reference Point HAC Phantom Alignment




Figure 17-2 HAC Phantom Plane Alignment

| FCC ID: ZNFQ710WA | HAC (RF EMISSIONS) TEST REPORT | | 🕒 LG | Approved by: Quality Manager |
|-----------------------------|--------------------------------|------------------|------|---------------------------------|
| Filename: | Test Dates: | DUT Type: | | Daga 72 of 74 |
| 1M1804120069-11-R1.ZNF | 05/07/2018 - 05/09/2018 | Portable Handset | | Page 73 of 74 |
| © 2018 PCTEST Engineering L | REV 3.2 M | | | |

© 2018 PCTEST Engineering Laboratory, Inc.

© 2018 PCTEST Engineering Laboratory, Inc. All rights reserved. Unless otherwise specified, no part of this report may be reproduced or utilized in any part, form or by any means, electronic or mechanical, including photocopying and microfilm, without permission in writing from PCTEST Engineering Laboratory, Inc. If you have any questions about this international copyright or have an enquiry about obtaining additional rights to this report or assembly of contents thereof, please contact INFO@PCTEST.COM.

REV 3.2.M 04/17/2018

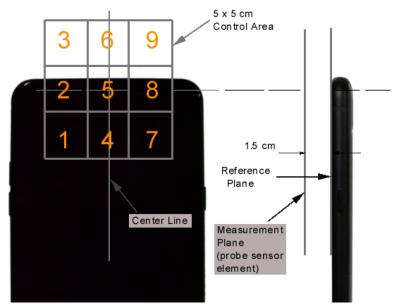


Figure 17-3 5x5 Scan grid above WD (Acoustic Centered scan area pictured)




Figure 17-4 E-Field WD Scan overlay (T-Coil Centered scan area pictured)

| FCC ID: ZNFQ710WA | | IAC (RF EMISSIONS) TEST REPORT | 🕒 LG | Approved by: Quality Manager |
|--|-------------------------|--------------------------------|------|---------------------------------|
| Filename: | Test Dates: | DUT Type: | | Dego 74 of 74 |
| 1M1804120069-11-R1.ZNF | 05/07/2018 - 05/09/2018 | Portable Handset | | Page 74 of 74 |
| © 2018 PCTEST Engineering Laboratory, Inc. | | | | REV 3.2.M |

REV 3.2.M 04/17/2018

© 2018 PCTEST Engineering Laboratory, Inc. All rights reserved. Unless otherwise specified, no part of this report may be reproduced or utilized in any part, form or by any means, electronic or mechanical, including photocopying and microfilm, without permission in writing from PCTEST Engineering Laboratory, Inc. If you have any questions about this international copyright or have an enquiry about obtaining additional rights to this report or assembly of contents thereof, please contact INFO@PCTEST.COM.