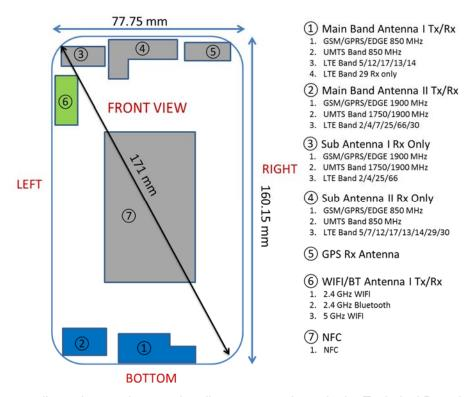
APPENDIX F: DUT ANTENNA DIAGRAM & SAR TEST SETUP PHOTOGRAPHS

FCC ID:	ZNFQ710WA	PCTEST*	SAR EVALUATION REPORT	LG	Approved by: Quality Manager
Test Date	s:	DUT Type:			APPENDIX F:
04/22/18 -	05/01/18	Portable Handset			Page 1 of 11



Note: Exact antenna dimensions and separation distances are shown in the Technical Descriptions in the FCC Filing.

Figure F-1
DUT Antenna Locations




SAR Test Setup Photo 1: Right Cheek

FCC ID: ZNFQ710WA	SERVING LADRAGE, INC.	AR EVALUATION REPORT	LG	Approved by: Quality Manager
Test Dates:	DUT Type:			APPENDIX F:
04/22/18 - 05/01/18	Portable Handset			Page 2 of 11




SAR Test Setup Photo 2: Right Tilt




SAR Test Setup Photo 3: Left Cheek

FCC ID:	ZNFQ710WA	PCTEST:	SAR EVALUATION REPORT	LG	Approved by: Quality Manager
Test Date:	s:	DUT Type:			APPENDIX F:
04/22/18 -	05/01/18	Portable Handset			Page 3 of 11



SAR Test Setup Photo 4: Left Tilt



SAR Test Setup Photo 5: Back at 1.0 cm

FCC ID:	ZNFQ710WA	PCTEST*	SAR EVALUATION REPORT	① LG	Approved by: Quality Manager
Test Dates	: :	DUT Type:			APPENDIX F:
04/22/18 - 0	05/01/18	Portable Handset			Page 4 of 11



SAR Test Setup Photo 6: Front at 1.0 cm




SAR Test Setup Photo 7: Top at 1.0 cm

FCC ID: ZN	IFQ710WA	PCTEST*	SAR EVALUATION REPORT	① LG	Approved by: Quality Manager
Test Dates:		DUT Type:			APPENDIX F:
04/22/18 - 05/01	1/18	Portable Handset			Page 5 of 11



SAR Test Setup Photo 8: Bottom at 1.0 cm




SAR Test Setup Photo 9: Left at 1.0 cm

FCC ID: 2	ZNFQ710WA	PCTEST*	SAR EVALUATION REPORT	LG	Approved by: Quality Manager
Test Dates:		DUT Type:			APPENDIX F:
04/22/18 - 05	5/01/18	Portable Handset			Page 6 of 11




SAR Test Setup Photo 10: Back at 0.0 cm




SAR Test Setup Photo 11: Back at 0.2 cm

FCC ID: ZNFQ710WA	PCTEST*	SAR EVALUATION REPORT	LG	Approved by: Quality Manager
Test Dates:	DUT Type:			APPENDIX F:
04/22/18 - 05/01/18	Portable Handset			Page 7 of 11



SAR Test Setup Photo 12: Front at 0.0 cm



SAR Test Setup Photo 13: Front at 0.2 cm

FCC ID:	ZNFQ710WA	PCTEST	SAR EVALUATION REPORT	① LG	Approved by: Quality Manager
Test Date	s:	DUT Type:			APPENDIX F:
04/22/18 -	05/01/18	Portable Handset			Page 8 of 11




SAR Test Setup Photo 14: Top at 0.0 cm




SAR Test Setup Photo 15: Bottom at 0.0 cm

FCC ID:	ZNFQ710WA	PCTEST	SAR EVALUATION REPORT	LG	Approved by: Quality Manager
Test Dates	s:	DUT Type:			APPENDIX F:
04/22/18 -	05/01/18	Portable Handset			Page 9 of 11



SAR Test Setup Photo 16: Left at 0.0 cm

FCC ID: ZNFQ	710WA	PCTEST	SAR EVALUATION REPORT	① LG	Approved by: Quality Manager
Test Dates:		DUT Type:			APPENDIX F:
04/22/18 - 05/01/18	3	Portable Handset			Page 10 of 11



SAR Test Setup Photo 17: Vertical and Horizontal Reference Lines

FCC ID: ZNFQ710WA	PCTEST	SAR EVALUATION REPORT	LG	Approved by: Quality Manager
Test Dates:	DUT Type:			APPENDIX F:
04/22/18 - 05/01/18	Portable Handset			Page 11 of 11