16. External Photos





Rear View



Antenna Locations & Separation Distances 17.

Mobile Hotspot & NFC 지원 모델 P880g Antenna Distance LGE Internal Use Only Top Top 53.8mm 1.8mm 1.8mm 58.6mm 7.3mm 1 BT/WLAN Ant 42.0mm **(4)** (RX&TX) 2 GPS Ant (RX) 3)Main Ant 132.4 mm 132.4 mm (RX&TX) ①BT/WLAN Ant -GSM850/1900 (RX&TX) -WCDMA1700/2100 2 GPS Ant (RX) 3 Main Ant Left Left (RX&TX) -GSM850/1900 Front -WCDMA1700/2100 4NFC Ant(RX&TX) 120.7mm 94.3mm 107.1mm Front 14.0mm 3 (3) 3.3mm 6.2mm 1.6mm 1.6mm Bottom Bottom 68.1 mm 68.1 mm

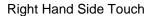
Be First, Do it Right, Work Smart!

-1-

18. **Setup Photos**









Right Hand Side Tilt (15°)




FORM NO: CCSUP4031C

47173 BENICIA STREET, FREMONT, CA 94538, USA TEL: (510) 771-1000 FAX: (510) 661-0888 This report shall not be reproduced except in full, without the written approval of UL CCS.




Body - Rear w/ 10 mm Separation (w/ Headset)

47173 BENICIA STREET, FREMONT, CA 94538, USA TEL: (510) 771-1000 FAX: (510) 661-0888 This report shall not be reproduced except in full, without the written approval of UL CCS.






Body - Edge 2 w/ 10 mm Separation



FORM NO: CCSUP4031C

Body - Edge 3 w/ 10 mm Separation



Body - Edge 4 w/ 10 mm Separation



END OF REPORT

FORM NO: CCSUP4031C

47173 BENICIA STREET, FREMONT, CA 94538, USA TEL: (510) 771-1000 FAX: (510) 661-0888 This report shall not be reproduced except in full, without the written approval of UL CCS.