## **13. TEST SETUP PHOTOGRAPHS**

FCC ID: ZNFMS695		HAC (T-COIL) TEST REPORT	🕕 LG	Reviewed by: Quality Manager
Filename:	Test Dates:	EUT Type:		Page 36 of 38
0Y1112192177.ZNF	12/24/2011	Portable Handset		
© 2012 PCTEST Engineering Laboratory, Inc.				REV 6.4C

REV 6.4C 04/05/10




Figure 13-1 Test Setup for Wireless Device


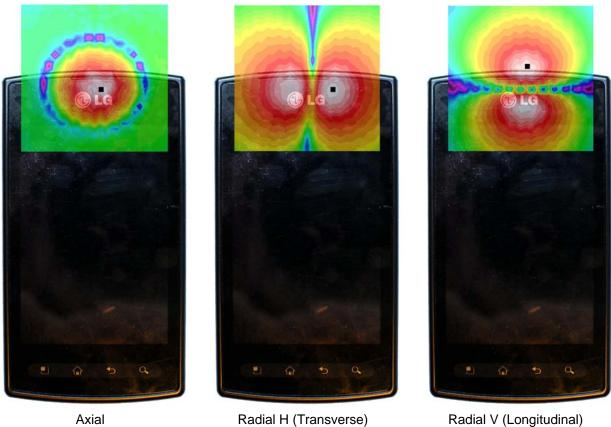


Figure 13-2 Test Setup for Wireless Device

FCC ID: ZNFMS695		HAC (T-COIL) TEST REPORT	🕕 LG	Reviewed by: Quality Manager	
Filename:	Test Dates:	EUT Type:		Page 37 of 38	
0Y1112192177.ZNF	12/24/2011	Portable Handset			
© 2012 DOTEST Engineering Laboratory Inc.					

© 2012 PCTEST Engineering Laboratory, Inc.



Radial H (Transverse) R Figure 13-3 T-Coil Scan Overlay Magnetic Field Distributions

Note: Final measurement locations are indicated by a cursor on the contour plots.

FCC ID: ZNFMS695		HAC (T-COIL) TEST REPORT	🕒 LG	Reviewed by: Quality Manager
Filename:	Test Dates:	EUT Type:		Page 38 of 38
0Y1112192177.ZNF	12/24/2011	Portable Handset		
© 2012 PCTEST Engineering Laboratory, Inc.				REV 6.4C