TEST PHOTOGRAPHS 17.

See following Attached Pages for setup photographs.

FCC ID: ZNFMS695		HAC (RF EMISSIONS) TEST REPORT	🕒 LG	Reviewed by: Quality Manager
HAC Filename:	Test Dates:	EUT Type:		Page 78 of 80
0Y1112192176.ZNF	12/27/2011	Portable Handset		
© 2012 PCTEST Engineering	REV 8.40			




Figure 17-1 Ear Reference Point HAC Phantom Alignment




Figure 17-2 HAC Phantom Plane Alignment

FCC ID: ZNFMS695		HAC (RF EMISSIONS) TEST REPORT	🕒 LG	Reviewed by: Quality Manager	
HAC Filename:	Test Dates:	EUT Type:		Dega 70 of 90	
0Y1112192176.ZNF	12/27/2011	Portable Handset		Page 79 of 80	
© 2012 DCTEST Engineering					

© 2012 PCTEST Engineering Laboratory, Inc.

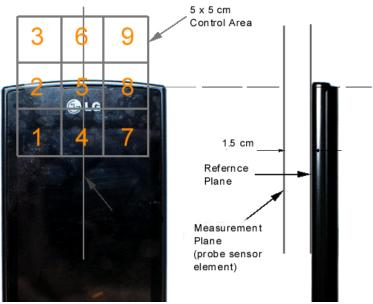


Figure 17-3 5x5 Scan grid above WD



Figure 17-4 E-Field WD Scan overlay



Figure 17-5 H-Field WD Scan overlay

FCC ID: ZNFMS695		HAC (RF EMISSIONS) TEST REPORT	🕚 LG	Reviewed by: Quality Manager	
HAC Filename:	Test Dates:	EUT Type:		Dage 90 of 90	
0Y1112192176.ZNF	12/27/2011	Portable Handset		Page 80 of 80	
© 2012 PCTEST Engineering I		REV 8.4C			

© 2012 PCTEST Engineering Laboratory, Inc.