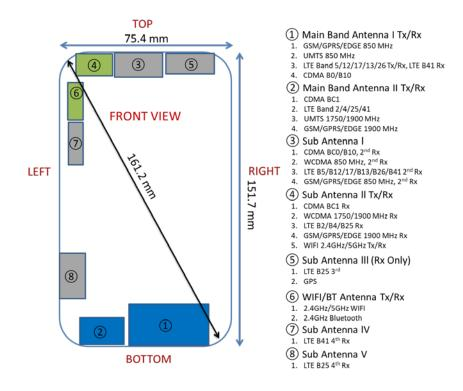
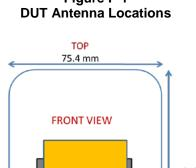
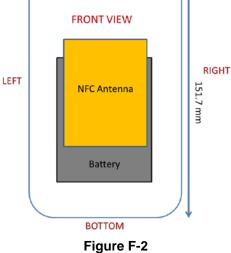
APPENDIX F: DUT ANTENNA DIAGRAM & SAR TEST SETUP PHOTOGRAPHS

	FCC ID ZNFLS998		SAR EVALUATION REPORT	🕕 LG	Approved by: Quality Manager
	Test Dates:	DUT Type:			APPENDIX F:
	07/24/17 - 08/14/17	Portable Handset			Page 1 of 10
© 201	7 PCTEST Engineering Laboratory,	Inc.			REV 18.3 M 01/30/2017




Note: Exact antenna dimensions and separation distances are shown in the Technical Descriptions in the FCC Filing. Figure F-1






NFC Antenna Locations

	FCC ID ZNFLS998		SAR EVALUATION REPORT	🕕 LG	Approved by: Quality Manager
	Test Dates:	DUT Type:			APPENDIX F:
	07/24/17 - 08/14/17	Portable Handset			Page 2 of 10
© 201	© 2017 PCTEST Engineering Laboratory, Inc.				REV 18.3 M 01/30/2017




SAR Test Setup Photo 1: Right Cheek




SAR Test Setup Photo 2: Right Tilt

	FCC ID ZNFLS998		SAR EVALUATION REPORT	🕕 LG	Approved by: Quality Manager
	Test Dates:	DUT Type:			APPENDIX F:
	07/24/17 - 08/14/17	Portable Handset			Page 3 of 10
© 201	7 PCTEST Engineering Laboratory,	Inc.			REV 18.3 M 01/30/2017




SAR Test Setup Photo 3: Left Cheek




SAR Test Setup Photo 4: Left Tilt

	FCC ID ZNFLS998		SAR EVALUATION REPORT	🕕 LG	Approved by: Quality Manager
	Test Dates:	DUT Type:			APPENDIX F:
	07/24/17 - 08/14/17	Portable Handset			Page 4 of 10
© 201	7 PCTEST Engineering Laboratory,	Inc.			REV 18.3 M 01/30/2017



SAR Test Setup Photo 5: Back at 1.0 cm



SAR Test Setup Photo 6: Back at 0.0 cm

	FCC ID ZNFLS998		SAR EVALUATION REPORT	🕕 LG	Approved by: Quality Manager
	Test Dates:	DUT Type:			APPENDIX F:
	07/24/17 - 08/14/17	Portable Handset			Page 5 of 10
© 201	7 PCTEST Engineering Laboratory,	Inc.			REV 18.3 M 01/30/2017



SAR Test Setup Photo 7: Front at 1.0 cm



SAR Test Setup Photo 8: Front at 0.0 cm

	FCC ID ZNFLS998		SAR EVALUATION REPORT	🕕 LG	Approved by: Quality Manager
	Test Dates:	DUT Type:			APPENDIX F:
	07/24/17 - 08/14/17	Portable Handset			Page 6 of 10
© 201	7 PCTEST Engineering Laboratory,	Inc.			REV 18.3 M 01/30/2017




SAR Test Setup Photo 9: Top at 1.0 cm




SAR Test Setup Photo 10: Top at 0.0 cm

	FCC ID ZNFLS998		SAR EVALUATION REPORT	🕕 LG	Approved by: Quality Manager
	Test Dates:	DUT Type:			APPENDIX F:
	07/24/17 - 08/14/17	Portable Handset			Page 7 of 10
© 201	7 PCTEST Engineering Laboratory,	Inc.			REV 18.3 M 01/30/2017



SAR Test Setup Photo 11: Bottom at 1.0 cm



SAR Test Setup Photo 12: Right at 1.0 cm

	FCC ID ZNFLS998		SAR EVALUATION REPORT	🕕 LG	Approved by: Quality Manager
	Test Dates:	DUT Type:			APPENDIX F:
	07/24/17 - 08/14/17	Portable Handset			Page 8 of 10
© 201	7 PCTEST Engineering Laboratory,	Inc.			REV 18.3 M 01/30/2017



SAR Test Setup Photo 13: Left at 1.0 cm



SAR Test Setup Photo 14: Left at 0.0 cm

	FCC ID ZNFLS998		SAR EVALUATION REPORT	🕒 LG	Approved by: Quality Manager
	Test Dates:	DUT Type:			APPENDIX F:
	07/24/17 - 08/14/17	Portable Handset			Page 9 of 10
© 201	7 PCTEST Engineering Laboratory,	Inc.			REV 18.3 M 01/30/2017



SAR Test Setup Photo 15: Vertical and Horizontal Reference Lines

	FCC ID ZNFLS998		SAR EVALUATION REPORT	🕕 LG	Approved by: Quality Manager
	Test Dates:	DUT Type:			APPENDIX F:
	07/24/17 - 08/14/17	Portable Handset			Page 10 of 10
201	7 PCTEST Engineering Laboratory,	Inc.			REV 18.3 M 01/30/2017

©