## **13. TEST SETUP PHOTOGRAPHS**

FCC ID: ZNFLS980		HAC (T-COIL) TEST REPORT	🕒 LG	Reviewed by: Quality Manager
Filename:	Test Dates:	EUT Type:		Dage 20 of 41
0Y1307031185.ZNF	7/1/2013	Portable Handset		Page 39 of 41
© 2013 PCTEST Engineeri	BEV 7 0U			

© 2013 PCTEST Engineering Laboratory, Inc.




Figure 13-1 Test Setup for Wireless Device




Figure 13-2 Test Setup for Wireless Device

FCC ID: ZNFLS980		HAC (T-COIL) TEST REPORT	🕒 LG	Reviewed by: Quality Manager	
Filename:	Test Dates:	EUT Type:		Dere 40 of 41	
0Y1307031185.ZNF	7/1/2013	Portable Handset		Page 40 of 41	
© 2013 PCTEST Engineering Laboratory Inc.					

© 2013 PCTEST Engineering Laboratory, Inc.




Figure 13-3 T-Coil Scan Overlay Magnetic Field Distributions

Note: Final measurement locations are indicated by a cursor on the contour plots.

FCC ID: ZNFLS980		HAC (T-COIL) TEST REPORT	🕒 LG	Reviewed by: Quality Manager
Filename:	Test Dates:	EUT Type:		Page 41 of 41
0Y1307031185.ZNF	7/1/2013	Portable Handset		Fage 41 01 41
© 2013 PCTEST Engineering Laboratory, Inc.				