

## HCT CO., LTD.

## CERTIFICATE OF COMPLIANCE FCC Class II Permissive Change

Applicant Name: LG Electronics MobileComm U.S.A., Inc.

Address: 10101 Old Grove Road, San Diego, CA 92131

Date of Issue: March 02, 2012 Location: HCT CO., LTD., 105-1, Jangam-ri, Majang-Myeon, Icheon-si, Kyunggi-Do, Korea Test Report No.: HCTR1203FR02 HCT FRN: 0005866421

## FCC ID:

## ZNFLS840

#### **APPLICANT:** LG Electronics MobileComm U.S.A., Inc.

FCC Model(s):	LS840	
Additional FCC Model(s):	LGLS840, LG-LS84	0
EUT Type:	GSM/WCDMA/LTE	Phone with Bluetooth / WLAN
FCC Classification:	Licensed Portable T	ransmitter Held to Ear (PCE)
FCC Rule Part(s):	§2 , §24	
Tx Frequency:	1852.5 MHz – 1912.	5 MHz (LTE – Band25)
Max. RF Output Power:	Band 25, 5 MHz :	0.505 W EIRP (QPSK) (27.03 dBm) 0.486 W EIRP (16-QAM)(26.87 dBm)
Emission Designator(s):	Band 25, 5 MHz :	4M52G7D (QPSK) / 4M55W7D (16-QAM)

The measurements shown in this report were made in accordance with the procedures specified in §2.947. I assume full responsibility for the accuracy and completeness of these measurements, and for the qualifications of all persons taking them. HCT CO., LTD. Certifies that no party to this application has subject to a denial of Federal benefits that includes FCC benefits pursuant to section 5301 of the Anti-Drug Abuse Act of 1998,21 U.S. C.853(a)

Report prepared by

: Hyo/Sun Kwak Test engineer of RF Team

Approved by

: Sang Jun Lee Manager of RF Team

This report only responds to the tested sample and may not be reproduced, except in full, without written approval of the HCT Co., Ltd.

FCC Class II Permissive Change REPORT		www.hct.co.kr	
Test Report No. HCTR1203FR02	Date of Issue: March 02, 2012	EUT Type: GSM/WCDMA/LTE Phone with Bluetooth / WLAN	FCC ID: ZNFLS840
		Page 1 of 45	



# **Version**

TEST REPORT NO.	DATE	DESCRIPTION
HCTR1203FR02	March 02, 2012	First Approval Report

FCC Class II Permissive Change REPORT			www.hct.co.kr
Test Report No. HCTR1203FR02	Date of Issue: March 02, 2012	EUT Type: GSM/WCDMA/LTE Phone with Bluetooth / WLAN	FCC ID: ZNFLS840



# **Table of Contents**

1.	GENERAL INFORMATION	4
2. I	NTRODUCTION	5
	2.1. EUT DESCRIPTION	5
	2.2. MEASURING INSTRUMENT CALIBRATION	5
	2.3. TEST FACILITY	5
3. E	DESCRIPTION OF TESTS	6
	3.1 EFFECTIVE RADIATED POWER/EQUIVALENT ISOTROPIC RADIATED POWER	6
	3.2 OCCUPIED BANDWIDTH	7
	3.3 BLOCK B FREQUENCY RANGE (704 – 710 and 734 – 740 MHz)	8
	3.4 AWS – MOBILE FREQUENCY BLOCKS	8
	3.5 CELLULAR – MOBILE FREQUENCY BLOCKS	8
	3.6 PEAK-AVERAGE RATIO.	9
	3.7 SPURIOUS AND HARMONIC EMISSIONS AT ANTENNA TERMINAL	9
	3.8 RADIATED SPURIOUS AND HARMONIC EMISSIONS 1	0
	3.9 FREQUENCY STABILITY / VARIATION OF AMBIENT TEMPERATURE1	1
4. L	IST OF TEST EQUIPMENT 1	2
5. 8	SUMMARY OF TEST RESULTS	3
6. 5	SAMPLE CALCULATION	4
7. 1	EST DATA 1	5
	7.1 CONDUCTED OUTPUT POWER 1	5
	7.2 EQUIVALENT ISOTROPIC RADIATED POWER OUTPUT 1	7
	7.3 RADIATED SPURIOUS EMISSIONS 1	9
	7.3.1 RADIATED SPURIOUS EMISSIONS (Band 25) 1	9
	7.3.2 RADIATED SPURIOUS EMISSIONS (Band 25) 2	20
	7.4 FREQUENCY STABILITY / VARIATION OF AMBIENT TEMPERATURE	!1
	7.4.1 FREQUENCY STABILITY (LTE Band 25) 2	!1
	7.5 PEAK-TO-AVERAGE RATIO	2
8. 1	EST PLOTS	:3

	FCC Class II Permissive Change REPORT		
Test Report No. HCTR1203FR02	Date of Issue: March 02, 2012	EUT Type: GSM/WCDMA/LTE Phone with Bluetooth / WLAN	FCC ID: ZNFLS840



## **MEASUREMENT REPORT**

## 1. GENERAL INFORMATION

Applicant Name:	LG Electronics Mobile	Comm U.S.A., Inc.
Address:	10101 Old Grove Roa	id, San Diego, CA 92131
FCC ID:	ZNFLS840	
Application Type:	FCC Class II Permiss	ive Change
FCC Classification:	Licensed Portable Tra	ansmitter Held to Ear (PCE)
FCC Rule Part(s):	§2 , §24	
EUT Type:	GSM/WCDMA/LTE P	hone with Bluetooth / WLAN
FCC Model(s):	LS840	
Additional FCC Model(s):	LGLS840, LG-LS840	
Tx Frequency:	1852.5 MHz – 1912.5	MHz (LTE – Band25)
Max. RF Output Power:	Band 25, 5 MHz :	0.505 W EIRP (QPSK) (27.03 dBm) 0.486 W EIRP (16-QAM)(26.87 dBm)
Emission Designator(s):	Band 25, 5 MHz :	4M52G7D (QPSK) / 4M55W7D (16-QAM)
Date(s) of Tests:	February 20, 2012	~ February 29, 2012
Antenna Specification	Manufacturer: Mobited	ch
	Antenna type: Direct F Peak Gain: -1.11 dBi	Printed Antenna

	F	CC Class II Permissive Change REPORT	www.hct.co.kr
Test Report No.	Date of Issue:	EUT Type: GSM/WCDMA/LTE Phone with Bluetooth / WLAN	FCC ID:
HCTR1203FR02	March 02, 2012		ZNFLS840



## 2. INTRODUCTION

### 2.1. EUT DESCRIPTION

The LS840 Cellular/PCS BC 10 CDMA and LTE Phone with Bluetooth and WLAN consists of Cellular CDMA, PCS CDMA, 1xRTT and EVDO Rev.0,A.

### 2.2. MEASURING INSTRUMENT CALIBRATION

The measuring equipment, which was utilized in performing the tests documented herein, has been calibrated in accordance with the manufacturer's recommendations for utilizing calibration equipment, which is traceable to recognized national standards.

### 2.3. TEST FACILITY

The SAC(Semi-Anechoic Chamber) and conducted measurement facility used to collect the radiated data are located at the 105-1, Jangam-ri, Majang-Myeon, Icheon-si, Kyunggi-Do, 467-811, Korea. The site is constructed in conformance with the requirements of ANSI C63.4 and CISPR Publication 22. Detailed description of test facility was submitted to the Commission and accepted dated March 02, 2011 (Registration Number: 90661)

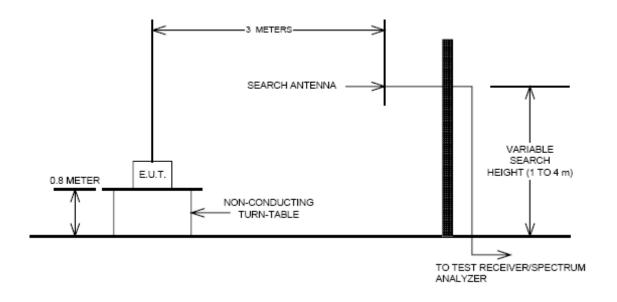
FCC Class II Permissive Change REPORT			www.hct.co.kr
Test Report No.	Date of Issue:	EUT Type: GSM/WCDMA/LTE Phone with Bluetooth / WLAN	FCC ID:
HCTR1203FR02	March 02, 2012		ZNFLS840



## **3. DESCRIPTION OF TESTS**

## 3.1 EFFECTIVE RADIATED POWER/EQUIVALENT ISOTROPIC RADIATED POWER

### Test Set-up



#### **Test Procedure**

Radiated emission measurements were performed at an Fully-anechoic chamber.

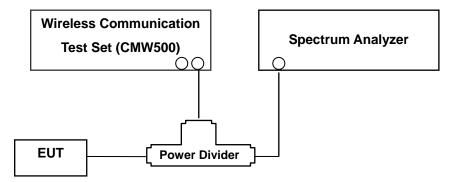
The equipment under test is placed on a non-conductive table 3-meters from the receive antenna. A turntable was rotated 360° and the receiving antenna scanned from 1-4m in order to capture the maximum emission. A half wave dipole was substituted in place of the EUT. This dipole antenna was driven by a signal generator and the previously recorded signal was duplicated.

The maximum EIRP was calculated by adding the forward power to the calibrated source plus its appropriate gain value. These steps were carried out with the receiving antenna in both vertical and horizontal polarization. For readings above 1GHz, the above procedure is repeated using horn antennas and the difference between the gain of the horn and an isotropic antenna are taken into consideration

FCC Class II Permissive Change REPORT			www.hct.co.kr
Test Report No.	Date of Issue:	EUT Type: GSM/WCDMA/LTE Phone with Bluetooth / WLAN	FCC ID:
HCTR1203FR02	March 02, 2012		ZNFLS840



#### Test set-up



(Configuration of conducted Emission measurement) Test Procedure

The EUT was setup to maximum output power at its lowest channel. The occupied bandwidth was measured using a spectrum analyzer. The measurements are repeated for the highest and a middle channel. The EUT's occupied bandwidth is measured as the width of the signal between two points, one below the carrier center frequency and one above the carrier frequency, outside of which all emissions are attenuated at least 26 dB below the transmitter power. Plots of the EUT's occupied bandwidth are shown herein.

FCC Class II Permissive Change REPORT			www.hct.co.kr
Test Report No.	Date of Issue:	EUT Type: GSM/WCDMA/LTE Phone with Bluetooth / WLAN	FCC ID:
HCTR1203FR02	March 02, 2012		ZNFLS840

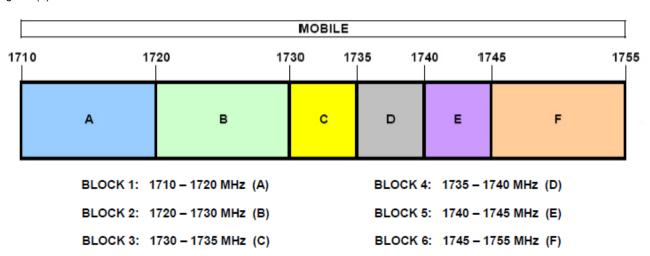


### 3.3 BLOCK B FREQUENCY RANGE (704 - 710 and 734 - 740 MHz)

§27.5(c)

Three paired channel blocks of 12 MHz each are available for assignment as follows : Block A: 698 - 704 MHz and 728 - 734 MHz ; Block B : 704 - 710 MHz and 734 - 740 MHz ; and Block C : 710 - 716 MHz and 740 - 746 MHz. Two unpaired channel blocks of 6 MHz each are available for assignment as follows : Block D : 716 - 722 MHz ; and Block E : 722 - 728 MHz.

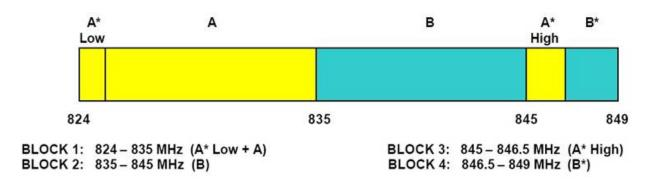
## 3.4 AWS - MOBILE FREQUENCY BLOCKS



§27.5(h)

### 3.5 CELLULAR - MOBILE FREQUENCY BLOCKS

§22.917(a)



FCC Class II Permissive Change REPORT			www.hct.co.kr
Test Report No. HCTR1203FR02	Date of Issue: March 02, 2012	EUT Type: GSM/WCDMA/LTE Phone with Bluetooth / WLAN	FCC ID: ZNFLS840



§27.50(d)(5)

A peak to average ratio measurement is performed at the conducted port of the EUT. The spectrum analyzers Complementary Cumulative Distribution Function (CCDF) measurement profile is used to determine the largest deviation between the average and the peak power of the EUT in a giver bandwidth. The CCDF curve shows how much time the peak waveform spends at or above a given average power level. The percent of time the signal spends at or above the level defines the probability for that particular power level.

## 3.7 SPURIOUS AND HARMONIC EMISSIONS AT ANTENNA TERMINAL.

**Test Procedure** 

The level of the carrier and the various conducted spurious and harmonic frequencies is measured by means of a calibrated spectrum analyzer.

The EUT was setup to maximum output power at its lowest channel. The Resolution BW of the analyzer is set to 1 % of the emission bandwidth to show compliance with the - 13 dBm limit, in the 1 MHz bands immediately outside and adjacent to the edge of the frequency block. The 1 MHz RBW was used to scan from 30 MHz to 26.5 GHz. A display line was placed at - 13 dBm to show compliance. The high, lowest and a middle channel were tested for out of band measurements.

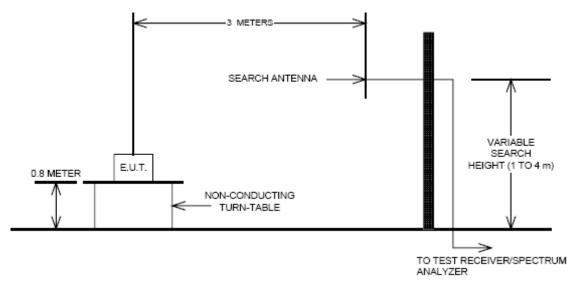
- Band Edge Requirement : In the 1MHz bands immediately outside and adjacent to the frequency block, a resolution bandwidth of at least 1 percent of the emission bandwidth of the fundamental emission of the transmitter may be employed to measure the out of band Emissions. Limit, -13dBm.

FCC Class II Permissive Change REPORT				
Test Report No.	Date of Issue:	EUT Type: GSM/WCDMA/LTE Phone with Bluetooth / WLAN	FCC ID:	
HCTR1203FR02	March 02, 2012		ZNFLS840	



## 3.8 RADIATED SPURIOUS AND HARMONIC EMISSIONS

Test Set-up



The measurement facilities used for this test have been documented in previous filings with the commission pursuant to section § 2.948. The Fully-anechoic chamber meets requirements in ANSI C63.4 –2003. A mast capable of lifting the receiving antenna from a height of one to four meters is used together with a rotatable platform mounted at three from the antenna mast.

- 1) The unit mounted on a turntable 1.5 m × 1.0 m × 0.80 m is 0.8 meter above test site ground level.
- 2) During the emission test, the turntable is rotated and the EUT is manipulated to find the configuration resulting in maximum emission under normal condition of installation and operation.
- 3) The antenna height and polarization are also varied from 1 to 4 meters until the maximum signal is found.
- 4) The spectrum shall be scanned up to the 10<sup>th</sup> harmonic of the fundamental frequency.

#### Test Procedure

The equipment under test is placed on a non-conductive table 3-meters from the receive antenna. A turntable was rotated 360° and the receiving antenna scanned from 1-4m in order to capture the maximum emission. A half wave dipole was substituted in place of the EUT. This dipole antenna was driven by a signal generator and the previously recorded signal was duplicated.

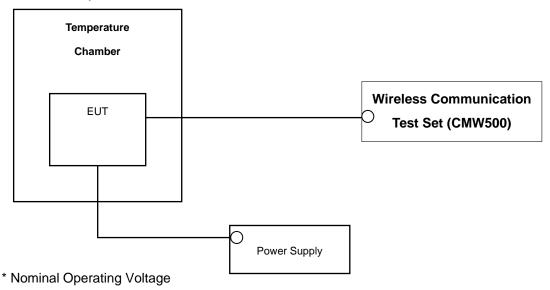
The maximum EIRP was calculated by adding the forward power to the calibrated source plus its appropriate gain value. These steps were carried out with the receiving antenna in both vertical and horizontal polarization. For readings above 1GHz, the above procedure is repeated using horn antennas and the difference between the gain of the horn and an isotropic antenna are taken into consideration.

FCC Class II Permissive Change REPORT				
	e of Issue: ch 02, 2012	EUT Type: GSM/WCDMA/LTE Phone with Bluetooth / WLAN	FCC ID: ZNFLS840	



### **3.9 FREQUENCY STABILITY / VARIATION OF AMBIENT TEMPERATURE**

## Test Set-up



#### Test Procedure

The frequency stability of the transmitter is measured by:

a.) Temperature: The temperature is varied from - 30 °C to + 50 °C using an environmental chamber.

b.) **Primary Supply Voltage:** The primary supply voltage is varied from battery end point to 115 % of the voltage normally at the input to the device or at the power supply terminals if cables are not normally supplied.

Specification — the frequency stability shall be sufficient to ensure that the fundamental emission stays within the authorized frequency block. The frequency stability of the transmitter shall be maintained within  $\pm$  0.000 25 %( $\pm$  2.5 ppm) of the center frequency.

#### Time Period and Procedure:

The carrier frequency of the transmitter is measured at room temperature (20°C to provide a reference).

1. The equipment is turned on in a "standby" condition for one minute before applying power to the transmitter. Measurement of the carrier frequency of the transmitter is made within one minute after applying power to the transmitter.

2. Frequency measurements are made at 10°C intervals ranging from -30°C to +50°C. A period of at least one halfhour is provided to allow stabilization of the equipment at each temperature level.

#### NOTE: The EUT is tested down to the battery endpoint.

FCC Class II Permissive Change REPORT				
Test Report No.	Date of Issue:	EUT Type: GSM/WCDMA/LTE Phone with Bluetooth / WLAN	FCC ID:	
HCTR1203FR02	March 02, 2012		ZNFLS840	



## **4. LIST OF TEST EQUIPMENT**

Manufacture	Model/ Equipment	Serial Number	Calibration Interval	Calibration Due
R&S	N9020A	MY51110020	Annual	09/23/2012
Agilent	E9327A/ Power Sensor	MY4442009	Annual	05/02/2012
R&S	CMW500/ Base Station	1201.0002K50_10395	Annual	04/20/2012
MITEQ	AMF-6D-001180-35-20P/AMP	1081666	Annual	09/24/2012
Wainwright	WHK1.2/15G-10EF/H.P.F	2	Annual	05/02/2012
Wainwright	WHK3.3/18G-10EF/H.P.F	1	Annual	05/02/2012
Agilent	11636B/ Power Divider	11377	Annual	11/07/2012
Digital	EP-3010/ Power Supply	3110117	Annual	11/07/2012
Schwarzbeck	UHAP/ Dipole Antenna	557	Biennial	05/03/2012
Schwarzbeck	UHAP/ Dipole Antenna	558	Biennial	05/03/2012
Korea Engineering	KR-1005L / Chamber	KRAB05063-3CH	Annual	11/07/2012
Schwarzbeck	BBHA 9120D/ Horn Antenna	147	Biennial	04/13/2012
Agilent	E4440A/Spectrum Analyzer	US45303008	Annual	05/02/2012
WEINSCHEL	ATTENUATOR	BR0592	Annual	11/07/2012
REOHDE&SCHWARZ	FSP30/Spectrum Analyzer	839117/011	Annual	03/23/2012
Agilent	8960 (E5515C)/ Base Station	GB44400269	Annual	02/10/2013

FCC Class II Permissive Change REPORT					
Test Report No. HCTR1203FR02	Date of Issue: March 02, 2012	EUT Type: GSM/WCDMA/LTE Phone with Bluetooth / WLAN	FCC ID: ZNFLS840		
Dogo 12 of 45					



## **5. SUMMARY OF TEST RESULTS**

FCC Part Section(s)	Test Description	Test Limit	Test Condition	Test Result
2.1049, 24.238(a)	Occupied Bandwidth	N/A		PASS
2.1051, 24.238(a)	Band Edge / Spurious and Harmonic Emissions at Antenna Terminal.	Edge and for all out-of-band		PASS
2.1046	Conducted Output Power	N/A	CONDUCTED	PASS
24.232(d)	Peak- to- Average Ratio < 13 dB			FASS
2.1055, 24.235	Frequency stability / variation of ambient temperature	< 2.5 ppm		PASS
24.232(c)	Equivalent Isotropic Radiated Power	< 2 Watts max. EIRP	RADIATED	PASS
2.1053, 24.238(a)	Radiated Spurious and Harmonic Emissions	< 43 + 10log <sub>10</sub> (P[Watts]) for all out-of band emissions	KADIATED	PASS

FCC Class II Permissive Change REPORT					
Test Report No. HCTR1203FR02	Date of Issue: March 02, 2012	EUT Type: GSM/WCDMA/LTE Phone with Bluetooth / WLAN	FCC ID: ZNFLS840		



## **6. SAMPLE CALCULATION**

## A. EIRP Sample Calculation

Mode	Ch./ Freq.		Measured	Substitude	Ant Coin		Pol.	EIRP	
wode	channel	Freq.(MHz)	Level(dBm)	LEVEL(dBm)	(dBm)	C.L	P0I.	w	dBm
LTE	26065	1852.5	-16.48	17.23	10.40	2.83	Н	0.301	24.79

#### EIRP = SubstitudeLEVEL(dBm) + Ant. Gain – CL(Cable Loss)

1) The EUT mounted on a wooden tripod is 0.8 meter above test site ground level.

2) During the test, the turn table is rotated and the antenna height is also varied from 1 to 4 meters until the maximum signal is found.

3) Record the field strength meter's level.

4) Replace the EUT with dipole/Horn antenna that is connected to a calibrated signal generator.

5) Increase the signal generator output till the field strength meter's level is equal to the item (3).

6) The signal generator output level with Ant. Gain and cable loss are the rating of effective radiated power (**EIRP**).

## **B. Emission Designator**

### **QPSK Modulation**

#### Emission Designator = 8M95G7D

- LTE BW = 8.95 MHz
- G = Phase Modulation
- 7 = Quantized/Digital Info
- D = Amplitude/Angle Modulated

### **16QAM Modulation**

#### Emission Designator = 8M94W7D

LTE BW = 8.94 MHz

- D = Amplitude/Angle Modulated
- 7 = Quantized/Digital Info
- W = Combination (Audio/Data)

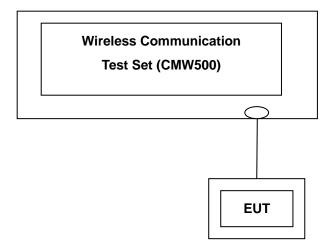
FCC Class II Permissive Change REPORT					
Test Report No. HCTR1203FR02	Date of Issue: March 02, 2012	EUT Type: GSM/WCDMA/LTE Phone with Bluetooth / WLAN	FCC ID: ZNFLS840		



## 7. TEST DATA

## 7.1 CONDUCTED OUTPUT POWER

A base station simulator was used to establish communication with the EUT. The base station simulator parameters were set to produce the maximum power from the EUT. This device was tested under all configurations and the highest power is reported. Conducted Output Powers of EUT are reported below.



Test Result

Band	Band Frequency(Mhz)	Channel	Resource Block Size	Resource Average Po Block		wer [dBm]
				Offset	QPSK	16-QAM
			1	0	23.35	22.41
LTE		26065	1	24	23.48	22.56
LTE 1852.5	26065	12	6	22.48	21.29	
			25	0	22.44	21.51

LTE Conducted Average Output Powers (5 MHz Band 25 LTE)

Band	Band Frequency(Mhz) Channe	Channel	Resource	Resource Block	Average Power [dBm]	
			Block Size	Offset	QPSK	16-QAM
		20205	1	0	23.50	22.33
			1	24	23.51	22.45
LTE 1882.5	26365	12	6	22.56	21.50	
			25	0	22.49	21.62

LTE Conducted Average Output Powers (5 MHz Band 25 LTE)

FCC Class II Permissive Change REPORT					
Test Report No. HCTR1203FR02	Date of Issue: March 02, 2012	EUT Type: GSM/WCDMA/LTE Phone with Bluetooth / WLAN	FCC ID: ZNFLS840		
Dage 45 of 45					



Band	Frequency(Mhz)	Channel	Resource Block		Average Po	wer [dBm]
			Block Size	Offset	QPSK	16-QAM
		26665	1	0	23.70	22.51
LTE	1912.5		1	24	23.70	22.66
	LIE 1912.5		12	6	22.59	21.60
			25	0	22.57	21.73

LTE Conducted Average Output Powers (5 MHz Band 25 LTE)

Note : Detecting mode is average.

FCC Class II Permissive Change REPORT					
Test Report No.	Date of Issue:	EUT Type: GSM/WCDMA/LTE Phone with Bluetooth / WLAN	FCC ID:		
HCTR1203FR02	March 02, 2012		ZNFLS840		



## 7.2 Equivalent isotropic radiated power output

Mode	RB/RB SIZE	Freq (MHz)	Measured	Substitude	Ant.	C.L	Pol	EF	RP
			Level (dBm)	Level (dBm)	Gain(dBi)			w	dBm
		1852.5	-16.48	17.23	10.40	2.83	Н	0.301	24.79
	1/0	1882.5	-15.30	18.58	10.43	2.81	Н	0.417	26.20
		1912.5	-14.57	19.42	10.47	2.86	Н	0.505	27.03
		1852.5	-16.54	17.17	10.40	2.83	Н	0.297	24.73
	1/24	1882.5	-15.12	18.76	10.43	2.81	Н	0.435	26.38
5 MHz BAND		1912.5	-15.23	18.76	10.47	2.86	Н	0.434	26.37
QPSK		1852.5	-15.97	17.74	10.40	2.83	Н	0.339	25.30
GION	12/6	1882.5	-15.31	18.57	10.43	2.81	Н	0.416	26.19
		1912.5	-15.42	18.57	10.47	2.86	Н	0.415	26.18
		1852.5	-16.12	17.59	10.40	2.83	Н	0.327	25.15
	25/0	1882.5	-15.17	18.71	10.43	2.81	Н	0.430	26.33
		1912.5	-15.56	18.43	10.47	2.86	Н	0.402	26.04

Equivalent Isotropic Radiated Power Output Data (Band 25)

Mode	RB/RB SIZE	Freq (MHz)	Measured	Substitude	Ant.	C.L	Pol	Eł	RP
			Level (dBm)	Level (dBm)	Gain(dBi)			w	dBm
		1852.5	-16.77	16.94	10.40	2.83	Н	0.282	24.50
	1/0	1882.5	-15.32	18.56	10.43	2.81	Н	0.415	26.18
		1912.5	-14.78	19.21	10.47	2.86	Н	0.481	26.82
		1852.5	-16.65	17.06	10.40	2.83	Н	0.290	24.62
	1/24	1882.5	-15.30	18.58	10.43	2.81	Н	0.417	26.20
5 MHz BAND		1912.5	-15.22	18.77	10.47	2.86	Н	0.435	26.38
16QAM		1852.5	-15.77	17.94	10.40	2.83	Н	0.355	25.50
IUGAN	12/6	1882.5	-15.14	18.74	10.43	2.81	Н	0.433	26.36
		1912.5	-15.50	18.49	10.47	2.86	Н	0.407	26.10
		1852.5	-15.38	18.33	10.40	2.83	Н	0.388	25.89
	25/0	1882.5	-14.63	19.25	10.43	2.81	Н	0.486	26.87
		1912.5	-15.25	18.74	10.47	2.86	Н	0.432	26.35

Equivalent Isotropic Radiated Power Output Data (Band 25)

FCC Class II Permissive Change REPORT							
Test Report No. HCTR1203FR02	Date of Issue: March 02, 2012	EUT Type: GSM/WCDMA/LTE Phone with Bluetooth / WLAN	FCC ID: ZNFLS840				



#### NOTES:

Effective Radiated Power Output Measurements by Substitution Method according to ANSI/TIA/EIA-603-C-2004, Aug. 17, 2004:

The EUT was placed on a non-conductive styrofoam resin table 3-meters from the receive antenna. The receive antenna height and turntable rotation was adjusted for the highest reading on the receive spectrum analyzer. For 1 MHz BW signals, a peak detector is used, with RBW = VBW = 1 MHz. For 10 MHz BW signals, a peak detector is used, with RBW = VBW = 10 MHz. A half-wave dipole was substituted in place of the EUT. This dipole antenna was driven by a signal generator and the level of the signal generator was adjusted to obtain the same receive spectrum analyzer reading. The conducted power at the terminals of the Horn antenna is measured. The difference between the gain of the horn and an isotropic antenna is taken into consideration and the EIRP is recorded.

Also, we have done x, y, z planes in EUT and horizontal and vertical polarization in detecting antenna. The worst case of the EUT is x plane in LTE mode. Also worst case of detecting Antenna is horizontal polarization in LTE mode.

	FCC Class II Permissive Change REPORT					
Test Report No.	Date of Issue:	EUT Type: GSM/WCDMA/LTE Phone with Bluetooth / WLAN	FCC ID:			
HCTR1203FR02	March 02, 2012		ZNFLS840			



## 7.3 RADIATED SPURIOUS EMISSIONS 7.3.1 RADIATED SPURIOUS EMISSIONS (Band 25)

- OPERATING FREQUENCY : <u>1912.50 MHz</u>
  MEASURED OUTPUT POWER: <u>27.03 dBm = 0.505W</u>
- MODULATION SIGNAL: <u>5 MHz QPSK</u>
- DISTANCE:

LIMIT: - (43 + 10 log10 (W)) =

<u>3 meters</u> - 40.03 dBc

Ch	Freq (MHz)	Measured Level (dBm)	Ant. Gain (dBd)	Substitude Level (dBm)	C.L	Pol	ERP (dBm)	dBc
26665	3,825.0	-42.91	12.40	-44.63	4.88	Н	-37.11	-64.14
26665 (1012 5)	5,737.5	-49.47	12.66	-45.59	6.64	Н	-39.57	-66.60
(1912.5)	7,650.0	-	_	_	-	Ι	_	_

**NOTES:** <u>1. Radiated Spurious Emission Measurements at 3 meters by Substitution Method</u> according to ANSI/TIA/EIA-603-C-2004, Aug. 17, 2004:

2. The magnitude of spurious emissions attenuated more than 20dB below the limit above 5<sup>th</sup> Harmonic for <u>all channel.</u>

3. we have done x, y, z planes in EUT and horizontal and vertical polarization in detecting antenna.

4. Worst case is 1 resource block.

FCC Class II Permissive Change REPORT					
Test Report No.	Date of Issue:	EUT Type: GSM/WCDMA/LTE Phone with Bluetooth / WLAN	FCC ID:		
HCTR1203FR02	March 02, 2012		ZNFLS840		



### 7.3.2 RADIATED SPURIOUS EMISSIONS (Band 25)

- OPERATING FREQUENCY : 1852.50 MHz
- MEASURED OUTPUT POWER: \_\_\_\_\_\_26.87 dBm = 0.486W
- MODULATION SIGNAL: <u>5 MHz 16-QAM</u>
- DISTANCE: <u>3 meters</u>
- LIMIT: (43 + 10 log10 (W)) = <u>- 39.87 dBc</u>

Ch	Freq (MHz)	Measured Level (dBm)	Ant. Gain (dBd)	Substitude Level (dBm)	C.L	Pol	ERP (dBm)	dBc
26065	3,705.0	-47.61	12.36	-49.40	4.87	Н	-41.91	-68.78
26065 (1852 5)	5,557.5	-55.57	12.61	-52.02	6.66	Н	-46.07	-72.94
(1852.5)	7,410.0	_	-	_	_	l	_	-

NOTES: <u>1. Radiated Spurious Emission Measurements at 3 meters by Substitution Method</u>

according to ANSI/TIA/EIA-603-C-2004, Aug. 17, 2004:

2. The magnitude of spurious emissions attenuated more than 20dB below the limit above 5<sup>th</sup> Harmonic for <u>all channel.</u>

3. we have done x, y, z planes in EUT and horizontal and vertical polarization in detecting antenna.

4. Worst case is 25 resource block.

FCC Class II Permissive Change REPORT					
Test Report No.	Date of Issue:	EUT Type: GSM/WCDMA/LTE Phone with Bluetooth / WLAN	FCC ID:		
HCTR1203FR02	March 02, 2012		ZNFLS840		



## 7.4 FREQUENCY STABILITY / VARIATION OF AMBIENT TEMPERATURE 7.4.1 FREQUENCY STABILITY (LTE Band 25)

OPERATING FREQUENCY:

CHANNEL:

REFERENCE VOLTAGE:

DEVIATION LIM IT:

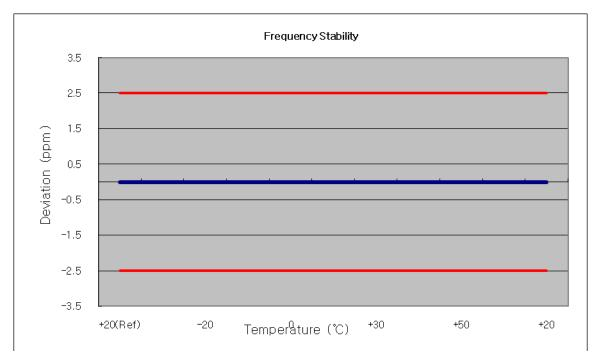
± 0.000 25 % or 2.5 ppm

1882,500,000 Hz

26365

3.7 VDC

Voltage	Power	Temp.	Frequency	Frequency	Deviation	
(%)	(VDC)	(°°)	(Hz)	Error (Hz)	(%)	ppm
100%		+20(Ref)	1882 500 005	0	0.000 000	0.000
100%		-30	1879 999 986	-13.80	-0.000 001	-0.007
100%		-20	1879 999 988	-11.97	-0.000 001	-0.006
100%		-10	1879 999 997	-2.73	0.000 000	-0.001
100%	3.700	0	1879 999 998	-1.92	0.000 000	-0.001
100%		+10	1879 999 993	-7.17	0.000 000	-0.004
100%		+30	1879 999 992	-8.47	0.000 000	-0.004
100%		+40	1879 999 999	-0.70	0.000 000	0.000
100%		+50	1879 999 990	-9.80	-0.000 001	-0.005
115%	4.255	+20	1879 999 993	-7.11	0.000 000	-0.004
Batt. Endpoint	3.400	+20	1879 999 992	-7.55	0.000 000	-0.004



	FCC Class II Permissive Change REPORT					
Test Report No. HCTR1203FR02	Date of Issue: March 02, 2012	EUT Type: GSM/WCDMA/LTE Phone with Bluetooth / WLAN	FCC ID: ZNFLS840			
		Dage 21 of 45				



- Plots of the EUT's Peak- to- Average Ratio are shown Page 24,

Band	Channel	Frequency(MHz)	Bandwidth	Modulation	PAR
LTE BAND 25	26365	1882.5		QPSK	5.11
LIE BAND 25	20300	1002.5	5 MHz	16-QAM	6.17

		FCC Class II Permissive Change REPORT	www.hct.co.kr
Test Report No.	Date of Issue:	EUT Type: GSM/WCDMA/LTE Phone with Bluetooth / WLAN	FCC ID:
HCTR1203FR02	March 02, 2012		ZNFLS840



## **8. TEST PLOTS**



Occupied Bandwidth Plot (5.0 MHz BW, QPSK, Band 25: LOW CH)

#### Occupied Bandwidth Plot (5.0 MHz BW, QPSK, Band 25: LOW CH)

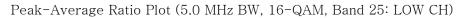
RF 50 Ω AC	+ <b>→</b> #IFGain:Low	SENSE:INT Center Freq: 1.8525 Trig: Free Run #Atten: 14 dB		10	10:27:43 A Radio Std Radio Dev		Frequency
Ref Offset 27.5 dE 0 dB/div Ref 20.00 dBm							
og 10.0 0.00	mm	Mmmmmm	man				Center Fre 1.852500000 GF
10.0				-	www.	Manyan	
0.0							
0.0							CF Ste 1,000000 M
enter 1.853 GHz Res BW 150 kHz		#VBW 430	kHz		Spa Swe	n 10 MHz ep 1 ms	<u>Auto</u> Ma
Occupied Bandwidtl 4.4	₁ 4964 Mŀ	Total F	ower	22.8	dBm		Freq Offs 0 H
Transmit Freq Error	8.659 k	Hz OBW F	Power	99.	00 %		
x dB Bandwidth	4.892 M	Hz x dB		-26.0	0 dB		
SG				STATUS			

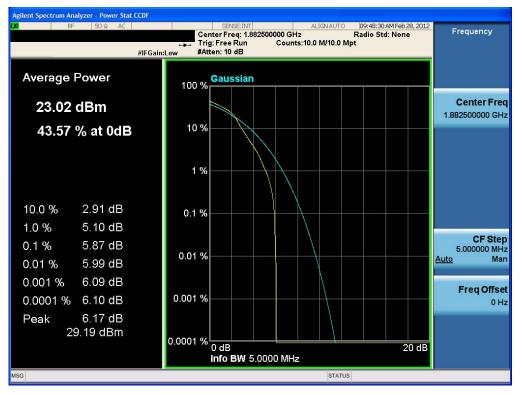
	FCC Class II Permissive Change REPORT					
Test Report No. HCTR1203FR02	Date of Issue: March 02, 2012	EUT Type: GSM/WCDMA/LTE Phone with Bluetooth / WLAN	FCC ID: ZNFLS840			
		Bago 23 of 45				





Peak-Average Ratio Plot (5.0 MHz BW, QPSK, Band 25: LOW CH)





	FCC Class II Permissive Change REPORT					
Test Report No. HCTR1203FR02	Date of Issue: March 02, 2012	EUT Type: GSM/WCDMA/LTE Phone with Bluetooth / WLAN	FCC ID: ZNFLS840			
		Page 24 of 45				





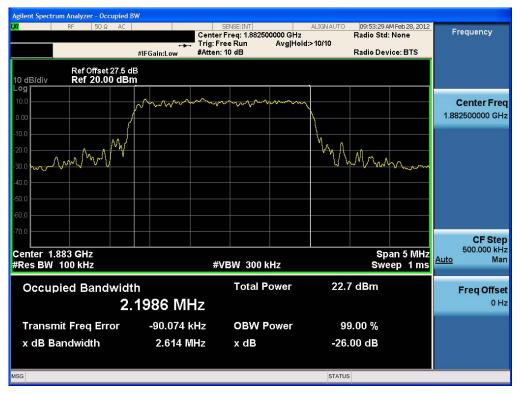
#### Occupied Bandwidth Plot (5.0 MHz BW, 16-QAM, Band 25: LOW CH)

#### Occupied Bandwidth Plot (5.0 MHz BW, 16-QAM, Band 25: LOW CH)

RF 50Ω AC		SENSE:INT	ALIGN AUTO	10:27:24 AM Feb 28, 20:	Frequency
	++ #IFGain:Low	Center Freq: 1.85250000 Trig: Free Run A #Atten: 14 dB	0 GHz vg Hold: 10/10	Radio Std: None Radio Device: BTS	
Ref Offset 27.5 dE 0 dB/div Ref 20.00 dBm					
0.0	mmm	- mar	www		Center Fre
.00					1.852500000 GF
0.0 mmmmmmmmmmmmmmmmmmmmmmmmmmmmmmmmmmm				D. 60.00	
0.0 mm, mm, i mm + + + + + + + + + + + + + + + + +			V	manshin	ማ 
3.0					
J.O					
enter 1.853 GHz				Span 10 MH	CF Ste 1.000000 MF Auto Ma
Res BW 150 kHz		#VBW 430 kHz		Sweep 1 m	s
Occupied Bandwidth		Total Pow	er 22.2	2 dBm	Freq Offs
4.:	5503 MH	IZ			01
Transmit Freq Error	1.473 k	Hz OBW Pow	er 9	9.00 %	
x dB Bandwidth	4.871 M	Hz x dB	-26	00 dB	
G			STATUS		

		FCC Class II Permissive Change REPORT	www.hct.co.kr
Test Report No. HCTR1203FR02	Date of Issue: March 02, 2012	EUT Type: GSM/WCDMA/LTE Phone with Bluetooth / WLAN	FCC ID: ZNFLS840
		Dage 25 of 45	





#### Occupied Bandwidth Plot (5.0 MHz BW, QPSK, Band 25: MID CH)

#### Occupied Bandwidth Plot (5.0 MHz BW, QPSK, Band 25: MID CH)

RF 50 Ω AC		SENSE:INT Center Freq: 1.8 Trig: Free Run			09:54:20 A Radio Std	M Feb 28, 2012 : None	Frequency
	#IFGain:Low	#Atten: 10 dB	Craling	M. 10/10	Radio Dev	vice: BTS	
Ref Offset 27.5 dl 0 dB/div Ref 20.00 dBn							
og 10.0		man man have	Man Arma a				Center Fre
.00		4 - 94 V	· Maril - Garda				1.882500000 GH
0.0	/						
20.0				<u> </u>			
0.0 many month and 0.0				www	no to to to		
0.0							
0.0							
0.0							
0.0							
							CF Ste 1.000000 MH
enter 1.883 GHz Res BW 150 kHz		#VBW 4	30 kHz			n 10 MHz ep 1 ms	<u>Auto</u> Ma
Occupied Bandwidt	h	Tot	al Power	22.0	ð dBm		Freq Offs
4.:	5168 M	Hz					0 H
Transmit Freq Error	3.749	kHz OB	N Power	9	9.00 %		
x dB Bandwidth	4.903	WHz xdl	3	-26	00 dB		
G				STATUS			

		FCC Class II Permissive Change REPORT	www.hct.co.kr
Test Report No. HCTR1203FR02	Date of Issue: March 02, 2012	EUT Type: GSM/WCDMA/LTE Phone with Bluetooth / WLAN	FCC ID: ZNFLS840
		Page 26 of 45	





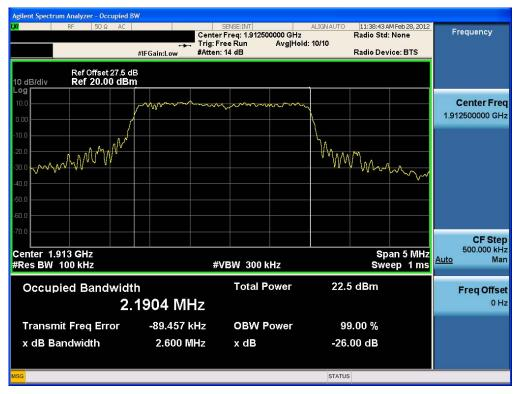
#### Occupied Bandwidth Plot (5.0 MHz BW, 16-QAM, Band 25: MID CH)

#### Occupied Bandwidth Plot (5.0 MHz BW, 16-QAM, Band 25: MID CH)

SG							STAT	10		
x dB Ban	ndwidth		4.880	MHz	x dB		-26	5.00 dB		
Transmit	Freq Erro	or	7.099	kHz	OBW P	ower	ç	99.00 %		
		4.	5270 M	Hz						0 H
Occupie	ed Band	widt	h		Total P	ower	22	.1 dBm		Freq Offs
enter 1.88 Res BW 1				#V	BW 430 k	Hz			an 10 MHz eep 1 ms	Auto Ma
										CF Ste
0.0										
60.0 60.0										
10.0										
30.0 from	www.www	m					1 m	mm	many	
0.0		N					119.			
0.0		^	/							
).00			mm	mon	www.	~~~~~~~~~~~~~~~~~~~~~~~~~~~~~~~~~~~~~~	wy			1.882500000 GH
.og										Center Fre
0 dB/div	Ref Offset: Ref 20.00									
			+ #IFGain:Low	#Atten:		Avg Hold	:>10/10	Radio De	vice: BTS	
	KF JU M	AC		Center	Freq: 1.88250			Radio Sto		Frequency
	RF 50 Ω	AC		0	ENSE:INT		ALIGN AUTO	00:55:04	AM Feb 28, 2012	

	FCC Class II Permissive Change REPORT					
Test Report No. HCTR1203FR02	Date of Issue: March 02, 2012	EUT Type: GSM/WCDMA/LTE Phone with Bluetooth / WLAN	FCC ID: ZNFLS840			
		Bago 27 of 45				





#### Occupied Bandwidth Plot (5.0 MHz BW, QPSK, Band 25: HIGH CH)

#### Occupied Bandwidth Plot (5.0 MHz BW, QPSK, Band 25: HIGH CH)

Ref Offset 27.5 dB								
dB/div Ref 20.00 dBm	·				_			
0.0	many	whithy	man	And and the	m			Center Fr
00					1			1.912500000 G
).0					1			
1.0					1			
					Mu	www	An Manual a	
0.0								
.0								
.0								CF St
enter 1.913 GHz Res BW 150 kHz		#VB	W 430 k	Hz			n 10 MHz ep 1 ms	1.000000 M <u>Auto</u> M
Occupied Bandwidth	1		Total P	ower	22.3	3 dBm		Freq Offs
4.5	5077 M	Hz						0
Transmit Freq Error	-8.883	kHz	OBW P	ower	9	9.00 %		
x dB Bandwidth	4.935	ИHz	x dB		-26	00 dB		

FCC Class II Permissive Change REPORT			www.hct.co.kr
Test Report No. HCTR1203FR02	Date of Issue: March 02, 2012	EUT Type: GSM/WCDMA/LTE Phone with Bluetooth / WLAN	FCC ID: ZNFLS840
		Dogo 28 of 45	





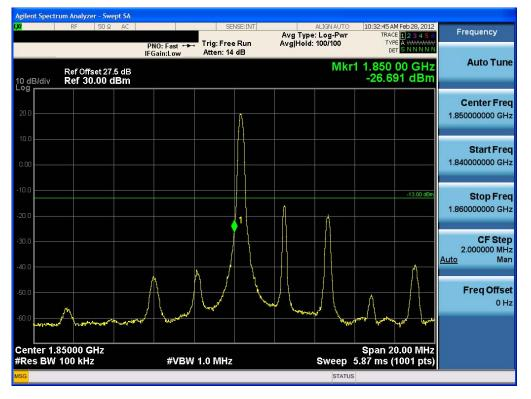
#### Occupied Bandwidth Plot (5.0 MHz BW, 16-QAM, Band 25: HIGH CH)

#### Occupied Bandwidth Plot (5.0 MHz BW, 16-QAM, Band 25: HIGH CH)

RF 50 Ω AC		SENSE:INT Center Freq: 1.912500000 Trig: Free Run Av #Atten: 14 dB	ALIGNAUTO GHz g Hold:>10/10	11:40:04 AM Feb 28, 20 Radio Std: None Radio Device: BTS	<sup>12</sup> Frequency
Ref Offset 27.5 0 dB/div Ref 20.00 dE					
og 0.0 .00	mann	Manna	mm		Center Fre 1.912500000 GH
0.0					
0.0 month and and				and my many	
0.0					
enter 1.913 GHz				Span 10 MH	CF Ste 1.000000 MH
Res BW 150 kHz		#VBW 430 kHz		Sweep 1 m	s Auto Ma
Occupied Bandwic	Ith <b>5225 M</b> H	Total Pow IZ	er 22.	1 dBm	Freq Offs 0 H
Transmit Freq Error	-17.229	Hz OBW Pow	er 9	9.00 %	
x dB Bandwidth	4.867 N	IHz x dB	-26	.00 dB	
G			STATU	s	

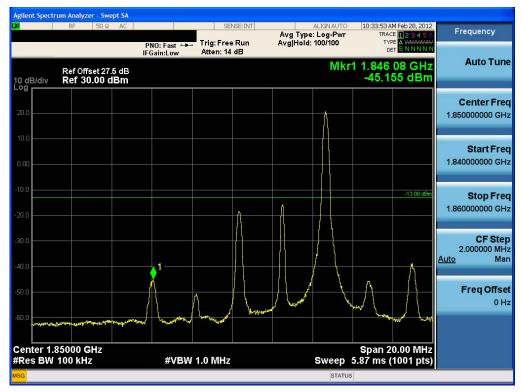
	FCC Class II Permissive Change REPORT		
Test Report No. HCTR1203FR02	Date of Issue: March 02, 2012	EUT Type: GSM/WCDMA/LTE Phone with Bluetooth / WLAN	FCC ID: ZNFLS840
		Baga 20 of 45	





#### Band Edge Plot (5.0 MHz BW, QPSK, Band 25: LOW CH)

#### Band Edge Plot (5.0 MHz BW, QPSK, Band 25: LOW CH)



FCC Class II Permissive Change REPORT			www.hct.co.kr
Test Report No. HCTR1203FR02	Date of Issue: March 02, 2012	EUT Type: GSM/WCDMA/LTE Phone with Bluetooth / WLAN	FCC ID: ZNFLS840
Page 30 of 45			





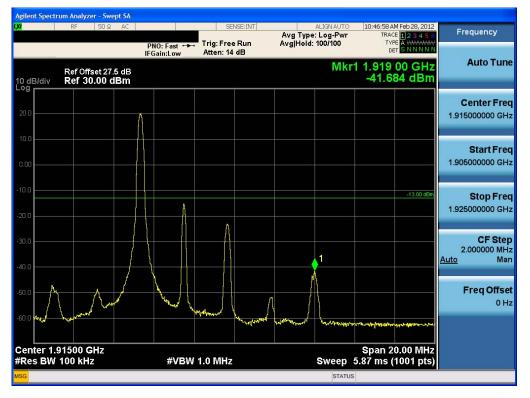
#### Band Edge Plot (5.0 MHz BW, QPSK, Band 25: LOW CH)

#### Band Edge Plot (5.0 MHz BW, QPSK, Band 25: LOW CH)



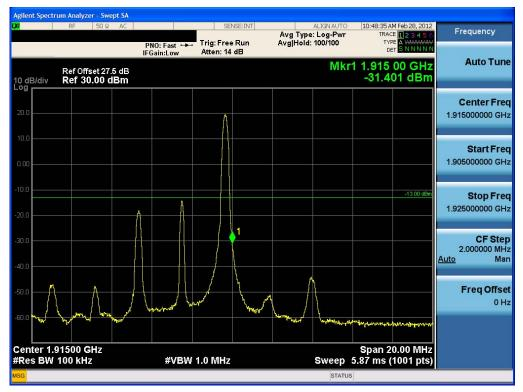
FCC Class II Permissive Change REPORT			www.hct.co.kr
Test Report No. HCTR1203FR02	Date of Issue: March 02, 2012	EUT Type: GSM/WCDMA/LTE Phone with Bluetooth / WLAN	FCC ID: ZNFLS840
Page 31 of 45			





#### Band Edge Plot (5.0 MHz BW, QPSK, Band 25: HIGH CH)

#### Band Edge Plot (5.0 MHz BW, QPSK, Band 25: HIGH CH)



FCC Class II Permissive Change REPORT			www.hct.co.kr
Test Report No. HCTR1203FR02	Date of Issue: March 02, 2012	EUT Type: GSM/WCDMA/LTE Phone with Bluetooth / WLAN	FCC ID: ZNFLS840
Page 22 of 45			





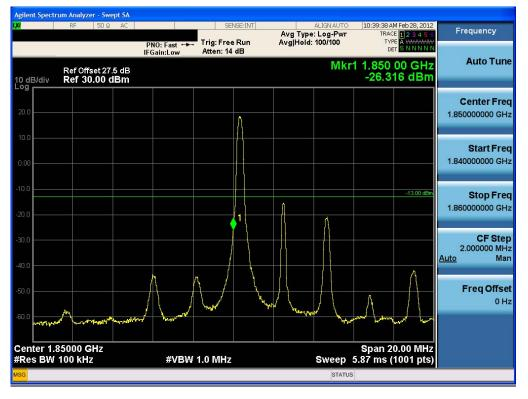
#### Band Edge Plot (5.0 MHz BW, QPSK, Band 25: HIGH CH)

#### Band Edge Plot (5.0 MHz BW, QPSK, Band 25: HIGH CH)



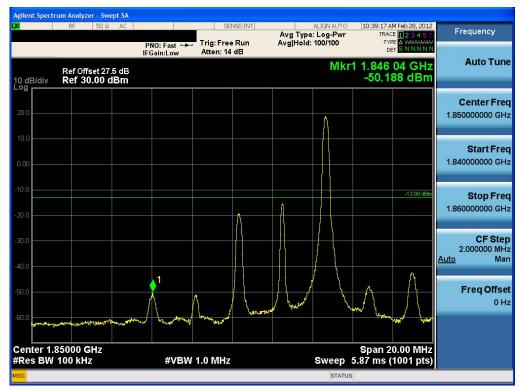
	FCC Class II Permissive Change REPORT		
Test Report No. HCTR1203FR02	Date of Issue: March 02, 2012	EUT Type: GSM/WCDMA/LTE Phone with Bluetooth / WLAN	FCC ID: ZNFLS840
Dage 22 of 45			





#### Band Edge Plot (5.0 MHz BW, 16-QAM, Band 25: LOW CH)

#### Band Edge Plot (5.0 MHz BW, 16-QAM, Band 25: LOW CH)



FCC Class II Permissive Change REPORT			www.hct.co.kr
Test Report No. HCTR1203FR02	Date of Issue: March 02, 2012	EUT Type: GSM/WCDMA/LTE Phone with Bluetooth / WLAN	FCC ID: ZNFLS840
Dogo 24 of 45			





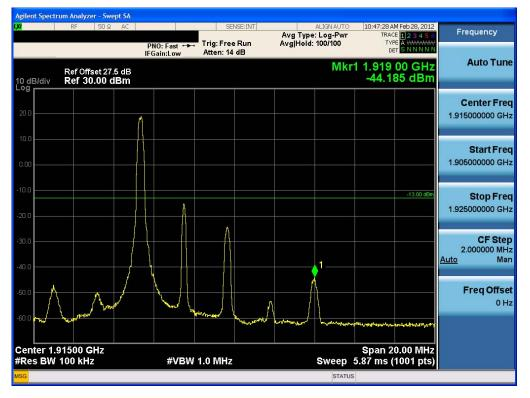
#### Band Edge Plot (5.0 MHz BW, 16-QAM, Band 25: LOW CH)

#### Band Edge Plot (5.0 MHz BW, 16-QAM, Band 25: LOW CH)



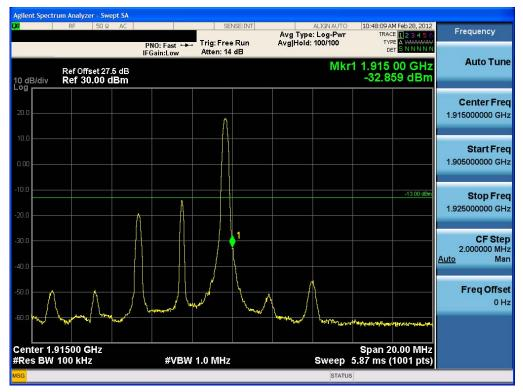
		FCC Class II Permissive Change REPORT	www.hct.co.kr
Test Report No. HCTR1203FR02	Date of Issue: March 02, 2012	EUT Type: GSM/WCDMA/LTE Phone with Bluetooth / WLAN	FCC ID: ZNFLS840
		Dago 25 of 45	





#### Band Edge Plot (5.0 MHz BW, 16-QAM, Band 25: HIGH CH)

#### Band Edge Plot (5.0 MHz BW, 16-QAM, Band 25: HIGH CH)



FCC Class II Permissive Change REPORT			www.hct.co.kr
Test Report No. HCTR1203FR02	Date of Issue: March 02, 2012	EUT Type: GSM/WCDMA/LTE Phone with Bluetooth / WLAN	FCC ID: ZNFLS840
Dage 26 of 45			





#### Band Edge Plot (5.0 MHz BW, 16-QAM, Band 25: HIGH CH)

#### Band Edge Plot (5.0 MHz BW, 16-QAM, Band 25: HIGH CH)



FCC Class II Permissive Change REPORT			www.hct.co.kr
Test Report No. HCTR1203FR02	Date of Issue: March 02, 2012	EUT Type: GSM/WCDMA/LTE Phone with Bluetooth / WLAN	FCC ID: ZNFLS840





#### Conducted Spurious Plot (5.0 MHz BW, QPSK, Band 25: LOW CH)

#### Conducted Spurious Plot (5.0 MHz BW, QPSK, Band 25: LOW CH)



FCC Class II Permissive Change REPORT			www.hct.co.kr
Test Report No. HCTR1203FR02	Date of Issue: March 02, 2012	EUT Type: GSM/WCDMA/LTE Phone with Bluetooth / WLAN	FCC ID: ZNFLS840
		Dage 29 of 45	





#### Conducted Spurious Plot (5.0 MHz BW, QPSK, Band 25: MID CH)

#### Conducted Spurious Plot (5.0 MHz BW, QPSK, Band 25: MID CH)



FCC Class II Permissive Change REPORT			www.hct.co.kr
Test Report No. HCTR1203FR02	Date of Issue: March 02, 2012	EUT Type: GSM/WCDMA/LTE Phone with Bluetooth / WLAN	FCC ID: ZNFLS840
		Dogo 20 of 45	





#### Conducted Spurious Plot (5.0 MHz BW, QPSK, Band 25: MID CH)

#### Conducted Spurious Plot (5.0 MHz BW, QPSK, Band 25: MID CH)



FCC Class II Permissive Change REPORT			www.hct.co.kr
Test Report No. HCTR1203FR02	Date of Issue: March 02, 2012	EUT Type: GSM/WCDMA/LTE Phone with Bluetooth / WLAN	FCC ID: ZNFLS840
		Dogo 40 of 45	





#### Conducted Spurious Plot (5.0 MHz BW, QPSK, Band 25: HIGH CH)

#### Conducted Spurious Plot (5.0 MHz BW, QPSK, Band 25: HIGH CH)



FCC Class II Permissive Change REPORT			www.hct.co.kr
Test Report No. HCTR1203FR02	Date of Issue: March 02, 2012	EUT Type: GSM/WCDMA/LTE Phone with Bluetooth / WLAN	FCC ID: ZNFLS840
		Page 41 of 45	





#### Conducted Spurious Plot (5.0 MHz BW, 16-QAM, Band 25: LOW CH)

#### Conducted Spurious Plot (5.0 MHz BW, 16-QAM, Band 25: LOW CH)



FCC Class II Permissive Change REPORT			www.hct.co.kr
Test Report No. HCTR1203FR02	Date of Issue: March 02, 2012	EUT Type: GSM/WCDMA/LTE Phone with Bluetooth / WLAN	FCC ID: ZNFLS840
		Dage 42 of 45	





#### Conducted Spurious Plot (5.0 MHz BW, 16-QAM, Band 25: MID CH)

#### Conducted Spurious Plot (5.0 MHz BW, 16-QAM, Band 25: MID CH)



FCC Class II Permissive Change REPORT			www.hct.co.kr
Test Report No. HCTR1203FR02	Date of Issue: March 02, 2012	EUT Type: GSM/WCDMA/LTE Phone with Bluetooth / WLAN	FCC ID: ZNFLS840
		Dogo 12 of 15	





#### Conducted Spurious Plot (5.0 MHz BW, 16-QAM, Band 25: MID CH)

#### Conducted Spurious Plot (5.0 MHz BW, 16-QAM, Band 25: MID CH)



FCC Class II Permissive Change REPORT			www.hct.co.kr
Test Report No. HCTR1203FR02	Date of Issue: March 02, 2012	EUT Type: GSM/WCDMA/LTE Phone with Bluetooth / WLAN	FCC ID: ZNFLS840
		Page 44 of 45	





#### Conducted Spurious Plot (5.0 MHz BW, 16-QAM, Band 25: HIGH CH)

#### Conducted Spurious Plot (5.0 MHz BW, 16-QAM, Band 25: HIGH CH)



FCC Class II Permissive Change REPORT			www.hct.co.kr
Test Report No. HCTR1203FR02	Date of Issue: March 02, 2012	EUT Type: GSM/WCDMA/LTE Phone with Bluetooth / WLAN	FCC ID: ZNFLS840
		Page 45 of 45	