

HCT CO., LTD.

CERTIFICATE OF COMPLIANCE

FCC Class II Permissive Change

Applicant Name:

LG Electronics MobileComm U.S.A., Inc.

Date of Issue: March 02, 2012

Location:

Address:

10101 Old Grove Road, San Diego, CA 92131

HCT CO., LTD., 105-1, Jangam-ri, Majang-Myeon, Icheon-

si, Kyunggi-Do, Korea

Test Report No.: HCTR1203FR01

HCT FRN: 0005866421

FCC ID:

ZNFLS840

APPLICANT:

LG Electronics MobileComm U.S.A., Inc.

FCC Model(s):

LS840

Additional FCC Model(s):

LGLS840, LG-LS840

EUT Type:

Cellular/PCS BC 10 CDMA and LTE Phone with Bluetooth and WLAN

Tx Frequency:

824.70 - 848.31 MHz (CDMA)

1 851.25 - 1 908.75 MHz (PCS CDMA)

Rx Frequency:

869.70 — 893.31 MHz (CDMA)

1 931.25 — 1 988.75 MHz (PCS CDMA)

Max. RF Output Power:

0.353 W ERP CDMA (25.48 dBm)/ 1.028 W EIRP PCS CDMA (30.12 dBm)

0.146 W EIRP CDMA EVDO (21.64 dBm)/ 0.330 W EIRP PCS EVDO (25.19 dBm)

Emission Designator(s):

1M28F9W (CDMA), 1M28F9W (PCS CDMA),

1M27F9W (CDMA EVDO), 1M28F9W (PCS CDMA EVDO)

FCC Classification:

PCS Licensed Transmitter Held to Ear (PCE)

FCC Rule Part(s):

§22, §24, §2

The measurements shown in this report were made in accordance with the procedures specified in §2.947. I assume full responsibility for the accuracy and completeness of these measurements, and for the qualifications of all persons taking them.

HCT CO., LTD. Certifies that no party to this application has subject to a denial of Federal benefits that includes FCC benefits pursuant to section 5301 of the Anti-Drug Abuse Act of 1998,21 U.S. C.853(a)

Report prepared by : Hyo Sun Kwak

Test engineer of RF Team

Approved by Sang Jun Lee

Manager of RF Team

This report only responds to the tested sample and may not be reproduced, except in full, without written approval of the HCT Co., Ltd.

	FCC Class II Permissive Change REPORT		
Test Report No.	Date of Issue:	FUT Towns O. H. L. (POO PO 40 OPMA LITTE PLANT AND	FCC ID:
HCTR1203FR01	March 02, 2012	EUT Type: Cellular/PCS BC 10 CDMA and LTE Phone with Bluetooth and WLAN	ZNFLS840



Version

TEST REPORT NO.	DATE	DESCRIPTION
HCTR1203FR01	March 02, 2012	- First Approval Report

FCC Class II Permissive Change REPORT			www.hct.co.kr
Test Report No.	Date of Issue:	ELIT Tomas Callidad DOO DO 40 ODMA and LTE Phana with Phatacath and MI AN	FCC ID:
HCTR1203FR01	March 02, 2012	EUT Type: Cellular/PCS BC 10 CDMA and LTE Phone with Bluetooth and WLAN	ZNFLS840



Table of Contents

1. GENERAL INFORMATION	4
2. INTRODUCTION	5
2.1. EUT DESCRIPTION	5
2.2. MEASURING INSTRUMENT CALIBRATION	E
2.3. TEST FACILITY	E
3. DESCRIPTION OF TESTS	e
3.1 EFFECTIVE RADIATED POWER/EQUIVALENT ISOTROPIC RADIATED POWER	e
3.2 PEAK- TO- AVERAGE RATIO	7
3.3 OCCUPIED BANDWIDTH	8
3.4 SPURIOUS AND HARMONIC EMISSIONS AT ANTENNA TERMINAL	g
3.5 RADIATED SPURIOUS AND HARMOMIC EMISSIONS	1 (
3.6 FREQUENCY STABILITY / VARIATION OF AMBIENT TEMPERATURE	1 1
4. LIST OF TEST EQUIPMENT	
5. SUMMARY OF TEST RESULTS	1 3
6. SAMPLE CALCULATION	1 4
7. TEST DATA	1 5
7.1 CONDUCTED OUTPUT POWER	1 5
7.2 PEAK-TO-AVERAGE RATIO	1 5
7.3 OCCUPIED BANDWIDTH	1 6
7.4 CONDUCTED SPURIOUS EMISSIONS	1 7
7.4.1 Band Edge	1 7
7.5 EFFECTIVE RADIATED POWER OUTPUT	1 8
7.6 EQUIVALENT ISOTROPIC RADIATED POWER	1 9
7.7 RADIATED SPURIOUS EMISSIONS	2 (
7.7.1 RADIATED SPURIOUS EMISSIONS (CDMA Mode)	2 (
7.7.2 RADIATED SPURIOUS EMISSIONS (PCS Mode)	2 1
7.8 FREQUENCY STABILITY / VARIATION OF AMBIENT TEMPERATURE	2 2
7.8.1 FREQUENCY STABILITY (CDMA)	2 2
7.8.2 FREQUENCY STABILITY (PCS CDMA)	2 3
8. TEST PLOTS	2 4

FCC Class II Permissive Change REPORT			www.hct.co.kr
Test Report No.	Date of Issue:	ELIT Tomas Callidad DOO DO 40 ODMA and LTE Phana with Phatacath and MI AN	FCC ID:
HCTR1203FR01	March 02, 2012	EUT Type: Cellular/PCS BC 10 CDMA and LTE Phone with Bluetooth and WLAN	ZNFLS840



MEASUREMENT REPORT

1. GENERAL INFORMATION

Applicant Name: LG Electronics MobileComm U.S.A., Inc.

Address: 10101 Old Grove Road, San Diego, CA 92131

FCC ID: ZNFLS840

Application Type: FCC Class II Permissive Change

FCC Classification: PCS Licensed Transmitter Held to Ear (PCE)

FCC Rule Part(s): §22, §24, §2,

EUT Type: Cellular/PCS BC 10 CDMA and LTE Phone with Bluetooth and WLAN

FCC Model(s): LS840

Additional FCC Model(s): LGLS840, LG-LS840

Tx Frequency: 824.70 — 848.31 MHz (CDMA)

1 851.25 — 1 908.75 MHz (PCS CDMA)

Rx Frequency: 869.70 — 893.31 MHz (CDMA)

1 931.25 — 1 988.75 MHz (PCS CDMA)

Max. RF Output Power: 0.353 W ERP CDMA (25.48 dBm)/ 1.028 W EIRP PCS CDMA (30.12 dBm)

0.146 W EIRP CDMA EVDO (21.64 dBm)/ 0.330 W EIRP PCS EVDO (25.19 dBm)

Emission Designator(s): 1M28F9W (CDMA), 1M28F9W (PCS CDMA),

1M27F9W (CDMA EVDO), 1M28F9W (PCS CDMA EVDO)

Antenna Specification Manufacturer: Shanghai Amphenol Airwave

Antenna type: INTERNAL Antenna

Peak Gain: -2.90 dBi

Date(s) of Tests: February 20, 2012 ~ February 29, 2012



2. INTRODUCTION

2.1. EUT DESCRIPTION

The LS840 Cellular/PCS BC 10 CDMA and LTE Phone with Bluetooth and WLAN consists of Cellular CDMA, PCS CDMA, 1xRTT and EVDO Rev.0,A.

2.2. MEASURING INSTRUMENT CALIBRATION

The measuring equipment, which was utilized in performing the tests documented herein, has been calibrated in accordance with the manufacturer's recommendations for utilizing calibration equipment, which is traceable to recognized national standards.

2.3. TEST FACILITY

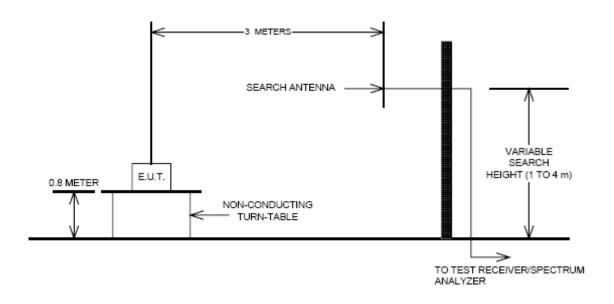
The SAC(Semi-Anechoic Chamber) and conducted measurement facility used to collect the radiated data are located at the 105-1, Jangam-ri, Majang-Myeon, Icheon-si, Kyunggi-Do, 467-811, Korea. The site is constructed in conformance with the requirements of ANSI C63.4 and CISPR Publication 22. Detailed description of test facility was submitted to the Commission and accepted dated March 02, 2011 (Registration Number: 90661)



3. DESCRIPTION OF TESTS

3.1 EFFECTIVE RADIATED POWER/EQUIVALENT ISOTROPIC RADIATED POWER

Test Set-up



Test Procedure

Radiated emission measurements were performed at an SAC(Semi-Anechoic Chamber)

The equipment under test is placed on a non-conductive styrofoam resin table 3-meters from the receive antenna. A styrofoam turntable was rotated 360° and the receiving antenna scanned from 1-4m in order to capture the maximum emission. A half wave dipole was substituted in place of the EUT. This dipole antenna was driven by a signal generator and the previously recorded signal was duplicated.

The maximum EIRP was calculated by adding the forward power to the calibrated source plus its appropriate gain value. These steps were carried out with the receiving antenna in both vertical and horizontal polarization. For readings above 1GHz, the above procedure is repeated using horn antennas and the difference between the gain of the horn and an isotropic antenna are taken into consideration.

FCC Class II Permissive Change REPORT			www.hct.co.kr
Test Report No.	Date of Issue:	EUT Type: Cellular/PCS BC 10 CDMA and LTE Phone with Bluetooth and WLAN	FCC ID:
HCTR1203FR01	March 02, 2012		ZNFLS840



3.2 PEAK- TO- AVERAGE RATIO

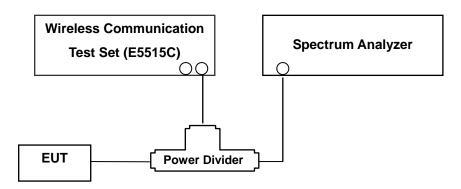
A peak to average ratio measurement is performed at the conducted port of the EUT. For CDMA and WCDMA signals, the spectrum analyzers Complementary Cumulative Distribution Function (CCDF) measurement profile is used to determine the largest deviation between the average and the peak power of the EUT in a given bandwidth. The CCDF curve shows how much time the peak waveform spends at or above a given average power level. The percent of time the signal spends at or above the level defines the probability for that particular power level. For GSM signals, an average and a peak trace are used on a spectrum analyzer to determine the largest deviation between the average and the peak power of the EUT in a bandwidth greater than the emission bandwidth. Plots of the EUT's Peak- to- Average Ratio are shown herein.

FCC Class II Permissive Change REPORT			www.hct.co.kr
Test Report No.	Date of Issue:	ELIT Tymes Callydes/DOC DO 40 ODMA and LTE Discussible Discuss of AMI AN	FCC ID:
HCTR1203FR01	March 02, 2012	EUT Type: Cellular/PCS BC 10 CDMA and LTE Phone with Bluetooth and WLAN	ZNFLS840



3.3 OCCUPIED BANDWIDTH.

Test set-up



(Configuration of conducted Emission measurement)
Test Procedure

The EUT was setup to maximum output power at its lowest channel. The occupied bandwidth was measured using a spectrum analyzer. The measurements are repeated for the highest and a middle channel. The EUT's occupied bandwidth is measured as the width of the signal between two points, one below the carrier center frequency and one above the carrier frequency, outside of which all emissions are attenuated at least 26 dB below the transmitter power. Plots of the EUT's occupied bandwidth are shown herein.

FCC Class II Permissive Change REPORT			www.hct.co.kr
Test Report No.	Date of Issue:	ELIT Tomas Callidad DOO DO 40 ODMA and LTE Phana with Phatacath and MI AN	FCC ID:
HCTR1203FR01	March 02, 2012	EUT Type: Cellular/PCS BC 10 CDMA and LTE Phone with Bluetooth and WLAN	ZNFLS840



3.4 SPURIOUS AND HARMONIC EMISSIONS AT ANTENNA TERMINAL.

Test Procedure

The level of the carrier and the various conducted spurious and harmonic frequencies is measured by means of a calibrated spectrum analyzer.

The EUT was setup to maximum output power at its lowest channel. The Resolution BW of the analyzer is set to 1 % of the emission bandwidth to show compliance with the – 13 dBm limit, in the 1 MHz bands immediately outside and adjacent to the edge of the frequency block. The 1 MHz RBW was used to scan from 30 MHz to 10 GHz. (PCS CDMA Mode: 30 MHz to 20 GHz). A display line was placed at – 13 dBm to show compliance. The high, lowest and a middle channel were tested for out of band measurements.

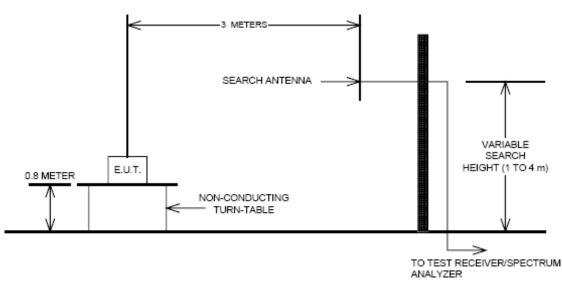
- Band Edge Requirement: In the 1MHz bands immediately outside and adjacent to the frequency block, a resolution bandwidth of at least 1 percent of the emission bandwidth of the fundamental emission of the transmitter may be employed to measure the out of band Emissions. Limit, -13dBm.

FCC Class II Permissive Change REPORT			www.hct.co.kr
Test Report No.	Date of Issue:	FUT Types Callyder/DOC DO 40 ODMA and LTE Disease with Disease the and MI AN	FCC ID:
HCTR1203FR01	March 02, 2012	EUT Type: Cellular/PCS BC 10 CDMA and LTE Phone with Bluetooth and WLAN	ZNFLS840



3.5 RADIATED SPURIOUS AND HARMOMIC EMISSIONS

Test Set-up



The measurement facilities used for this test have been documented in previous filings with the commission pursuant to section § 2.948. The SAC(Semi-Anechoic Chamber) meets requirements in ANSI C63.4 –2003. A mast capable of lifting the receiving antenna from a height of one to four meters is used together with a rotatable styrofoam platform mounted at three from the antenna mast.

- 1) The unit mounted on a styrofoam turntable 1.5 m × 1.0 m × 0.80 m is 0.8 meter above test site ground level.
- During the emission test, the turntable is rotated and the EUT is manipulated to find the configuration resulting in maximum emission under normal condition of installation and operation.
- 3) The antenna height and polarization are also varied from 1 to 4 meters until the maximum signal is found.
- 4) The spectrum shall be scanned up to the 10th harmonic of the fundamental frequency.

Test Procedure

The equipment under test is placed on a non-conductive styrofoam resin table 3-meters from the receive antenna. A styrofoam turntable was rotated 360° and the receiving antenna scanned from 1-4m in order to capture the maximum emission. A half wave dipole was substituted in place of the EUT. This dipole antenna was driven by a signal generator and the previously recorded signal was duplicated.

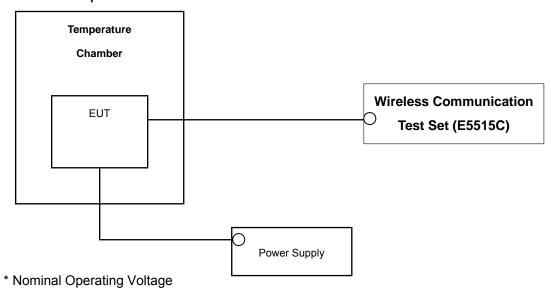
The maximum EIRP was calculated by adding the forward power to the calibrated source plus its appropriate gain value. These steps were carried out with the receiving antenna in both vertical and horizontal polarization. For readings above 1GHz, the above procedure is repeated using horn antennas and the difference between the gain of the horn and an isotropic antenna are taken into consideration.

FCC Class II Permissive Change REPORT			www.hct.co.kr
Test Report No.	Date of Issue:	FUT Types Calliday/DOC DO 40 ODMA and LTF Disagn with Disagnation and MILAN	FCC ID:
HCTR1203FR01	March 02, 2012	EUT Type: Cellular/PCS BC 10 CDMA and LTE Phone with Bluetooth and WLAN	ZNFLS840



3.6 FREQUENCY STABILITY / VARIATION OF AMBIENT TEMPERATURE

Test Set-up



Test Procedure

The frequency stability of the transmitter is measured by:

- a.) Temperature: The temperature is varied from 30 °C to + 50 °C using an environmental chamber.
- b.) **Primary Supply Voltage:** The primary supply voltage is varied from battery end point to 115 % of the voltage normally at the input to the device or at the power supply terminals if cables are not normally supplied.

Specification — the frequency stability shall be sufficient to ensure that the fundamental emission stays within the authorized frequency block. The frequency stability of the transmitter shall be maintained within \pm 0.000 25 %(\pm 2.5 ppm) of the center frequency.

Time Period and Procedure:

The carrier frequency of the transmitter is measured at room temperature (20°C to provide a reference).

- 1. The equipment is turned on in a "standby" condition for one minute before applying power to the transmitter. Measurement of the carrier frequency of the transmitter is made within one minute after applying power to the transmitter.
- 2. Frequency measurements are made at 10° C intervals ranging from -30° C to $+50^{\circ}$ C. A period of at least one half-hour is provided to allow stabilization of the equipment at each temperature level.

NOTE: The EUT is tested down to the battery endpoint.

FCC Class II Permissive Change REPORT			www.hct.co.kr
Test Report No.	Date of Issue:	FUT Types Onlines/DOO DO 40 ODMA and LTF Discussible Discussible and MILAN	FCC ID:
HCTR1203FR01	March 02, 2012	EUT Type: Cellular/PCS BC 10 CDMA and LTE Phone with Bluetooth and WLAN	ZNFLS840



4. LIST OF TEST EQUIPMENT

Manufacture	Model/ Equipment	Serial Number	Calibration Interval	Calibration Due
R&S	N9020A	MY51110020	Annual	09/23/2012
Agilent	E9327A/ Power Sensor	MY4442009	Annual	05/02/2012
R&S	CMW500/ Base Station	1201.0002K50_10395	Annual	04/20/2012
MITEQ	AMF-6D-001180-35-20P/AMP	1081666	Annual	09/24/2012
Wainwright	WHK1.2/15G-10EF/H.P.F	2	Annual	05/02/2012
Wainwright	WHK3.3/18G-10EF/H.P.F	1	Annual	05/02/2012
Agilent	11636B/ Power Divider	11377	Annual	11/07/2012
Digital	EP-3010/ Power Supply	3110117	Annual	11/07/2012
Schwarzbeck	UHAP/ Dipole Antenna	557	Biennial	05/03/2012
Schwarzbeck	UHAP/ Dipole Antenna	558	Biennial	05/03/2012
Korea Engineering	KR-1005L / Chamber	KRAB05063-3CH	Annual	11/07/2012
Schwarzbeck	BBHA 9120D/ Horn Antenna	147	Biennial	04/13/2012
Agilent	E4440A/Spectrum Analyzer	US45303008	Annual	05/02/2012
WEINSCHEL	ATTENUATOR	BR0592	Annual	11/07/2012
REOHDE&SCHWARZ	FSP30/Spectrum Analyzer	839117/011	Annual	03/23/2012
Agilent	8960 (E5515C)/ Base Station	GB44400269	Annual	02/10/2013

FCC Class II Permissive Change REPORT				
Test Report No. HCTR1203FR01	Date of Issue:	ELIT Tymes Callylan (DOC DO 40 ODMA and LTE Disease with Disease the and M/LAN)	FCC ID:	
	March 02, 2012	EUT Type: Cellular/PCS BC 10 CDMA and LTE Phone with Bluetooth and WLAN	ZNFLS840	



5. SUMMARY OF TEST RESULTS

FCC Part Section(s)	Test Description	Test Limit	Test Condition	Test Result
2.1049, 22.917(a), 24.238(a)	Occupied Bandwidth	N/A		PASS
2.1051, 22.917(a), 24.238(a)	Band Edge / Spurious and Harmonic Emissions at Antenna Terminal.	< 43 + 10log ₁₀ (P[Watts]) at Band Edge and for all out-of-band emissions	CONDUCTED	PASS
2.1046	Conducted Output Power	N/A	CONDUCTED	D400
24.232(d)	Peak- to- Average Ratio	< 13 dB		PASS
2.1055, 22.355, 24.235	Frequency stability / variation of ambient temperature	< 2.5 ppm		PASS
22.913(a)(2)	Effective Radiated Power	< 7 Watts max. ERP		PASS
24.232(c)	Equivalent Isotropic Radiated Power	< 2 Watts max. EIRP	RADIATED	PASS
2.1053, 22.917(a), 24.238(a)	Radiated Spurious and Harmonic Emissions	< 43 + 10log ₁₀ (P[Watts]) for all out-of band emissions		PASS

FCC Class II Permissive Change REPORT					
Test Report No. Dat	Date of Issue:	EUT Type: Cellular/PCS BC 10 CDMA and LTE Phone with Bluetooth and WLAN	FCC ID:		
HCTR1203FR01	March 02, 2012	LOT Type. Celidian FCS BC 10 CDWA and ETE FTIONE WITH BIDELOUT AND WEAR	ZNFLS840		



6. SAMPLE CALCULATION

A. ERP Sample Calculation

Mada	Ch./ Freq.		Measured	Substitude	Ant. Gain	C.L	Pol.	EF	RP
Mode	channel	Freq.(MHz)	Level(dBm)	LEVEL(dBm)	Ant. Gain	U.L	POI.	w	dBm
CDMA	384	836.52	-10.96	24.81	2.50	1.19	Н	0.41	26.12

<u>ERP = SubstitudeLEVEL(dBm) + Ant. Gain - CL(Cable Loss)</u>

- 1) The EUT mounted on a wooden tripod is 0.8 meter above test site ground level.
- 2) During the test, the turn table is rotated and the antenna height is also varied from 1 to 4 meters until the maximum signal is found.
- 3) Record the field strength meter's level.
- 4) Replace the EUT with dipole/Horn antenna that is connected to a calibrated signal generator.
- 5) Increase the signal generator output till the field strength meter's level is equal to the item (3).
- 6) The signal generator output level with Ant. Gain and cable loss are the rating of effective radiated power (ERP).

B. Emission Designator CDMA Emission Designator

Emission Designator = 1M27F9W

CDMA BW = 1.27 MHz (Measured at the 99% power bandwidth)

F = Frequency Modulation

9 = Composite Digital Info

W = Combination (Audio/Data)

WCDMA Emission Designator

Emission Designator = 4M17F9W

WCDMA BW = 4.17 MHz

F = Frequency Modulation

9 = Composite Digital Info

W = Combination (Audio/Data)

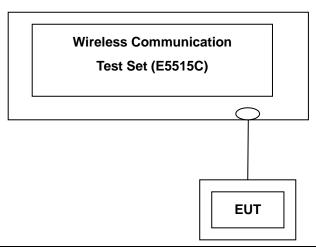
FCC Class II Permissive Change REPORT				
	Date of Issue:	FUT Types Collision (DOC DO 40 ODMA and LTF Disease with Disease the and M/LAN	FCC ID:	
	March 02, 2012	EUT Type: Cellular/PCS BC 10 CDMA and LTE Phone with Bluetooth and WLAN	ZNFLS840	



7. TEST DATA

7.1 CONDUCTED OUTPUT POWER

A base station simulator was used to establish communication with The EUT. The base station simulator parameters were set to produce the maximum power from the EUT. This device was tested under all configurations and the highest power is reported. Conducted Output Powers of EUT are reported below.



Band Channel	SO2	SO2	SO55	SO55	SO75	TDSO SO32	1xEvDO Rev.O	1xEvDO Rev.O	1xEvDO Rev.1	1xEvDO Rev.1	
	RC1/1 (dBm)	RC3/3 (dBm)	RC1/1 (dBm)	RC3/3 (dBm)	RC11 /RC8	RC3/3 (dBm)	(FTAP)	(RTAP)	(FETAP)	(RETAP)	
	1013	24.89	24.76	24.89	24.97	24.70	24.85	24.20	24.20	24.27	24.25
CDMA	384	24.90	24.76	24.88	24.94	24.77	24.99	24.17	24.18	24.16	24.19
	777	24.81	24.87	24.87	24.72	24.74	24.86	24.27	24.22	24.24	24.21
	25	24.80	24.76	24.84	24.86	24.75	24.96	24.12	24.14	24.14	24.11
PCS	600	24.81	24.64	24.65	24.84	24.82	24.84	24.13	24.18	24.21	24.18
	1175	24.83	24.79	24.85	24.87	24.74	24.96	24.19	24.17	24.16	24.15

(Maximum Conducted Output Powers)

Note: Detecting mode is average.

7.2 PEAK-TO-AVERAGE RATIO

- Plots of the EUT's Peak- to- Average Ratio are shown Page 29.

FCC Class II Permissive Change REPORT				
	Date of Issue:	ELIT Times Collision/DOC DO 40 ODMA and LTF Disease with Disease the and M/J AN	FCC ID:	
	March 02, 2012	EUT Type: Cellular/PCS BC 10 CDMA and LTE Phone with Bluetooth and WLAN	ZNFLS840	



7.3 OCCUPIED BANDWIDTH

Band	Channel	Frequency(MHz)	Data (MHz)	
	1013	824.70	1.2844	
CDMA	384	836.52	1.2687	
	777	848.31	1.2770	
CDMA EVDO	1013	824.70	1.2739	
	25	1851.25	1.2782	
PCS	600	1880.00	1.2718	
	1175	1908.75	1.2746	
PCS EVDO	25	1851.25	1.2746	

⁻ Plots of the EUT's Occupied Bandwidth are shown Page 25 ~ 28.

FCC Class II Permissive Change REPORT					
Test Report No. HCTR1203FR01	Date of Issue:	ELIT Times Collision/DOC DO 40 ODMA and LTF Disease with Disease the and M/J AN	FCC ID:		
	March 02, 2012	EUT Type: Cellular/PCS BC 10 CDMA and LTE Phone with Bluetooth and WLAN	ZNFLS840		



7.4 CONDUCTED SPURIOUS EMISSIONS

Band	Channel	Frequency of Maximum Harmonic (GHz)	Maximum Data (dBm)	
	1013	1.6480	-39.72	
CDMA	384	1.6730	-40.40	
	777	1.6970	-39.28	
	25	13.9500	-39.19	
PCS	600	14.3500	-39.15	
	1175	3.8150	-38.55	

⁻ Plots of the EUT's Conducted Spurious Emissions are shown Page 38 \sim 43.

7.4.1 Band Edge

- Plots of the EUT's Band Edge are shown Page 30 \sim 37.

FCC Class II Permissive Change REPORT				
	Date of Issue:	ELIT Tomas Callidad DOO DO 40 ODMA and LTE Phana with Phatacath and MI AN	FCC ID:	
	March 02, 2012	EUT Type: Cellular/PCS BC 10 CDMA and LTE Phone with Bluetooth and WLAN	ZNFLS840	



7.5 EFFECTIVE RADIATED POWER OUTPUT

(CDMA Mode)

	Ch.	Ch./ Freq.		Substitude	Ant.			EF	RP
Mode channel	Freq.(MHz)	Measured Level(dBm)	LEVEL (dBm)	Gain	C.L	Pol.	W	dBm	
	1013	824.70	-11.86	37.04	-10.54	1.61	V	0.308	24.89
CDMA	384	836.52	-11.27	37.65	-10.50	1.67	V	0.353	25.48
	777	848.31	-12.17	36.89	-10.47	1.64	V	0.301	24.78
	1013	824.70	-16.02	32.88	-10.54	1.61	V	0.118	20.73
EVDO	384	836.52	-16.15	32.77	-10.50	1.67	V	0.115	20.60
	777	848.31	-15.31	33.75	-10.47	1.64	V	0.146	21.64

Note: Standard batteries are the only options for this phone

NOTES:

Effective Radiated Power Output Measurements by Substitution Method according to ANSI/TIA/EIA-603-C-2004, Aug. 17, 2004:

The EUT was placed on a non-conductive styrofoam resin table table 3-meters from the receive antenna. The receive antenna height and turntable rotation was adjusted for the highest reading on the receive spectrum analyzer. For CDMA signals, a peak detector is used, with RBW = VBW = 3 MHz. For WCDMA signals, a peak detector is used, with RBW = VBW = 5MHz. For AMPS, GSM, and NADC TDMA signals, a peak detector is used, with RBW = VBW = 1 MHz. A half-wave dipole was substituted in place of the EUT. This dipole antenna was driven by a signal generator and the level of the signal generator was adjusted to obtain the same receive spectrum analyzer reading. The conducted power at the terminals of the dipole is measured. The ERP is recorded.

This device was tested under all configurations and the highest power is reported. Also, we have done x, y, z planes in EUT and horizontal and vertical polarization in detecting antenna. The worst case of the EUT is in y plane in CDMA mode. Also worst case of detecting Antenna is in vertical polarization in CDMA mode.

The EVDO mode testing were performed using FETAP on Rev.A because FETAP on Rev.A is highest power in EVDO mode.

FCC Class II Permissive Change REPORT				
Test Report No.	Date of Issue:	ELIT Tymes Callylay/DCC DC 40 CDMA and LTE Phane with Divistanth and M/ AN	FCC ID:	
HCTR1203FR01	March 02, 2012	EUT Type: Cellular/PCS BC 10 CDMA and LTE Phone with Bluetooth and WLAN	ZNFLS840	



7.6 EQUIVALENT ISOTROPIC RADIATED POWER

(PCS CDMA Mode)

Marala	Ch./ Freq.		Measured	Substitude	Ant Coin	C 1	Pol.	EIRP	
Mode	channel	Freq.(MHz)	Level(dBm)	LEVEL (dBm)	Ant. Gain	C.L	P01.	W	dBm
	25	1,851.25	-12.10	21.61	10.40	2.83	V	0.826	29.17
PCS	600	1,880.00	-11.38	22.50	10.43	2.81	V	1.028	30.12
	1175	1,908.75	-12.90	21.09	10.47	2.86	V	0.741	28.70
	25	1,851.25	-18.25	15.46	10.40	2.83	V	0.200	23.02
EVDO	600	1,880.00	-16.96	16.92	10.43	2.81	V	0.284	24.54
	1175	1,908.75	-16.41	17.58	10.47	2.86	٧	0.330	25.19

Note: Standard batteries are the only options for this phone

NOTES:

Equivalent Isotropic Radiated Power Measurements by Substitution Method according to ANSI/TIA/EIA-603-C-2004, Aug. 17, 2004:

The EUT was placed on a non-conductive styrofoam resin table table 3-meters from the receive antenna. The receive antenna height and turntable rotation was adjusted for the highest reading on the receive spectrum analyzer. For CDMA signals, a peak detector is used, with RBW = VBW = 3 MHz. For WCDMA signals, a peak detector is used, with RBW = VBW = 5MHz. For AMPS, GSM, and NADC TDMA signals, a peak detector is used, with RBW = VBW = 1 MHz. A Horn antenna was substituted in place of the EUT. This Horn antenna was driven by a signal generator and the level of the signal generator was adjusted to obtain the same receive spectrum analyzer reading. The conducted power at the terminals of the Horn antenna is measured. The difference between the gain of the horn and an isotropic antenna is taken into consideration and the EIRP is recorded.

This device was tested under all configurations and the highest power is reported. Also, we have done x, y, z planes in EUT and horizontal and vertical polarization in detecting antenna. And worst case of the EUT is in z plane in PCS mode. Also worst case of detecting Antenna is in vertical in PCS mode.

The EVDO mode testing were performed using FETAP on Rev.A because FETAP on Rev.A is highest power in EVDO mode.

FCC Class II Permissive Change REPORT				
Test Report No.	Date of Issue:	ELIT Tomas Callidad DOO DO 40 ODMA and LTE Phana with Phatacath and MI AN	FCC ID:	
	March 02, 2012	EUT Type: Cellular/PCS BC 10 CDMA and LTE Phone with Bluetooth and WLAN	ZNFLS840	



7.7 RADIATED SPURIOUS EMISSIONS

7.7.1 RADIATED SPURIOUS EMISSIONS (CDMA Mode)

■ MEASURED OUTPUT POWER: 25.48 dBm = 0.353 W

■ MODULATION SIGNAL: <u>CDMA</u>
■ DISTANCE: <u>3 meters</u>

■ LIMIT: - (43 + 10 log10 (W)) = ____38.48 dBc

Ch.	Freq.(MHz)	Measured Level	Ant. Gain	Substitute Level [dBm]	C.L	Pol.	ERP (dBm)	dBc
	1,649.40	-53.46	9.66	-58.09	2.63	V	-51.06	-76.54
1013	2,474.10	_	-	_	-	-	_	_
	3,298.80	_	-	_	-	-	_	_
	1,673.04	-53.72	9.77	-58.42	2.67	Н	-51.32	-76.80
384	2,509.56	-54.63	10.82	-57.74	3.61	Н	-50.53	-76.01
	3,346.08	_	-	_	-	-	_	_
	1,696.62	-52.63	9.94	-57.76	2.61	Н	-50.43	-75.91
777	2,544.93	-55.20	10.83	-58.86	3.57	Н	-51.60	-77.08
	3,393.24	-	-	_	_	_	_	_

NOTES: 1. Radiated Spurious Emission Measurements at 3 meters by Substitution Method according to ANSI/TIA/EIA-603-C-2004, Aug. 17, 2004:

- 2. The magnitude of spurious emissions attenuated more than 20dB below the limit above 5th Harmonic for all channel.
- 3. we have done x, y, z planes in EUT and horizontal and vertical polarization in detecting antenna.

FCC Class II Permissive Change REPORT				
Test Report No.	Date of Issue:	ELIT Tymes Callylan (DOC DO 40 ODMA and LTE Disease with Disease the and M/LAN)	FCC ID:	
HCTR1203FR01	March 02, 2012	EUT Type: Cellular/PCS BC 10 CDMA and LTE Phone with Bluetooth and WLAN	ZNFLS840	



7.7.2 RADIATED SPURIOUS EMISSIONS (PCS Mode)

■ MEASURED OUTPUT POWER: 30.12 dBm = 1.028 W

■ MODULATION SIGNAL: PCS CDMA

■ DISTANCE: 3 meters

■ LIMIT: - (43 + 10 log10 (W)) = ______43.12 dBc

Ch.	Freq.(MHz)	Measured Level	Ant. Gain	Substitute Level [dBm]	C.L	Pol.	ERP (dBm)	dBc
	3,702.50	-49.16	12.36	-50.95	4.87	Н	-43.46	-73.58
25	5,553.75	-54.39	12.61	-50.84	6.66	Н	-44.89	-75.01
	7,405.00	_	-	_	-	-	-	_
	3,760.00	-50.86	12.40	-52.58	4.88	Н	-45.06	-75.18
600	5,640.00	-56.15	12.66	-52.27	6.64	Н	-46.25	-76.37
	7,520.00	_	-	_	_	-	-	_
	3,817.50	-48.72	12.45	-50.95	5.02	Н	-43.52	-73.64
1175	5,726.25	-54.12	12.71	-50.59	6.54	Н	-44.42	-74.54
	7,635.00	_	-	_	-	-	-	-

NOTES: 1. Radiated Spurious Emission Measurements at 3 meters by Substitution Method according to ANSI/TIA/EIA-603-C-2004, Aug. 17, 2004:

- 2. The magnitude of spurious emissions attenuated more than 20dB below the limit above 5th Harmonic for all channel.
- 3. we have done x, y, z planes in EUT and horizontal and vertical polarization in detecting antenna.

FCC Class II Permissive Change REPORT				
Test Report No.	Date of Issue:	ELIT Tymes Callylan (DOC DO 40 ODMA and LTE Disease with Disease the and M/LAN)	FCC ID:	
HCTR1203FR01	March 02, 2012	EUT Type: Cellular/PCS BC 10 CDMA and LTE Phone with Bluetooth and WLAN	ZNFLS840	



7.8 FREQUENCY STABILITY / VARIATION OF AMBIENT TEMPERATURE 7.8.1 FREQUENCY STABILITY (CDMA)

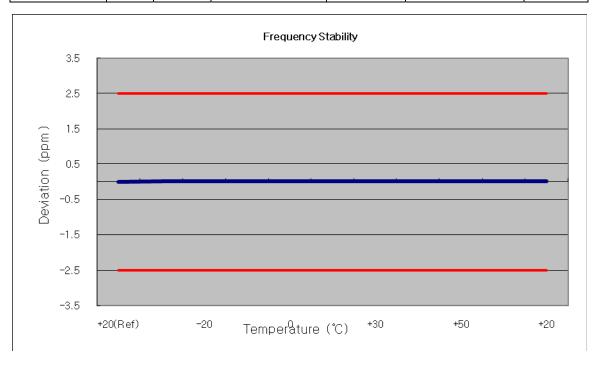
OPERATING FREQUENCY: 836,520,000 Hz

CHANNEL: <u>384</u>

REFERENCE VOLTAGE: 3.7 VDC

DEVIATION LIM IT: <u>± 0.000 25 % or 2.5 ppm</u>

Voltage	Power	Temp.	Frequency	Frequency	Deviation	
(%)	(VDC)	(℃)	(Hz)	Error (Hz)	(%)	ppm
100%		+20(Ref)	836 519 997	0	0.000 000	0.000
100%		-30	836 520 002	4.93	0.000 001	0.006
100%		-20	836 520 002	4.56	0.000 001	0.005
100%		-10	836 520 001	4.10	0.000 000	0.005
100%	3.700	0	836 520 001	3.53	0.000 000	0.004
100%		+10	836 520 000	2.80	0.000 000	0.003
100%		+30	836 520 001	4.04	0.000 000	0.005
100%		+40	836 520 001	3.55	0.000 000	0.004
100%		+50	836 520 001	4.12	0.000 000	0.005
115%	4.255	+20	836 520 003	6.09	0.000 001	0.007
Batt. Endpoint	3.400	+20	836 520 001	3.87	0.000 000	0.005



FCC Class II Permissive Change REPORT				
Test Report No.	Date of Issue:	ELIT Times Collision/DOC DO 40 ODMA and LTF Disease with Disease the and M/J AN	FCC ID:	
HCTR1203FR01	March 02, 2012	EUT Type: Cellular/PCS BC 10 CDMA and LTE Phone with Bluetooth and WLAN	ZNFLS840	



7.8.2 FREQUENCY STABILITY (PCS CDMA)

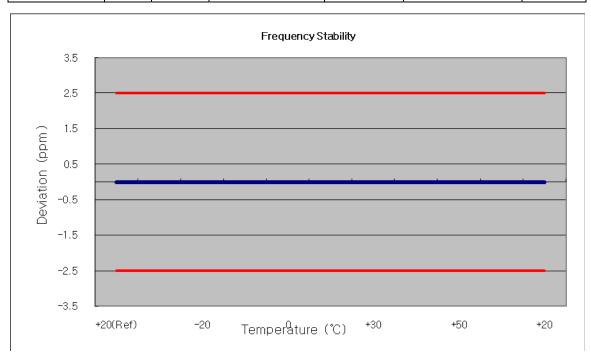
OPERATING FREQUENCY: 1880,000,000 Hz

CHANNEL: ______600

REFERENCE VOLTAGE: 3.7 VDC

DEVIATION LIM IT: <u>± 0.000 25 % or 2.5 ppm</u>

Voltage	Power	Temp.	Frequency	Frequency	Deviation	
(%)	(VDC)	(℃)	(Hz)	Error (Hz)	(%)	ppm
100%		+20(Ref)	1879 999 997	0	0.000 000	0.000
100%		-30	1879 999 996	-4.03	0.000 000	-0.002
100%		-20	1879 999 994	-5.72	0.000 000	-0.003
100%		-10	1879 999 996	-3.63	0.000 000	-0.002
100%	3.700	0	1879 999 994	-6.09	0.000 000	-0.003
100%		+10	1879 999 994	-5.59	0.000 000	-0.003
100%		+30	1879 999 996	-4.43	0.000 000	-0.002
100%		+40	1879 999 996	-4.13	0.000 000	-0.002
100%		+50	1879 999 997	-3.12	0.000 000	-0.002
115%	4.255	+20	1879 999 996	-3.88	0.000 000	-0.002
Batt. Endpoint	3.400	+20	1879 999 997	-3.43	0.000 000	-0.002



FCC Class II Permissive Change REPORT				
Test Report No.	Date of Issue:	ELIT Tomas Callidad DOO DO 40 ODMA and LTE Phana with Phatacath and MI AN	FCC ID:	
	March 02, 2012	EUT Type: Cellular/PCS BC 10 CDMA and LTE Phone with Bluetooth and WLAN	ZNFLS840	

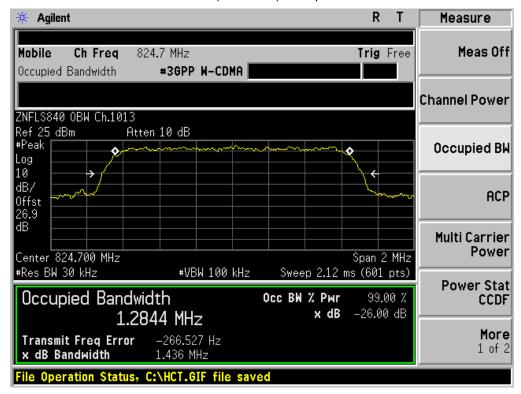


8. TEST PLOTS

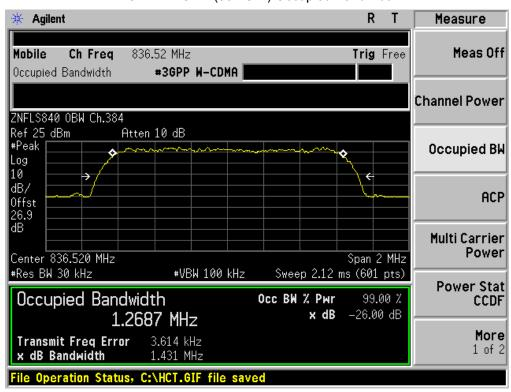
FCC Class II Permissive Change REPORT					
Test Report No. Date of Issue:		FUT Toward Cities (DOO DO 40 ODM) - LITE DI - CITIES CONTRACTOR CO	FCC ID:		
HCTR1203FR01	March 02, 2012	EUT Type: Cellular/PCS BC 10 CDMA and LTE Phone with Bluetooth and WLAN	ZNFLS840		



■ CDMA MODE (1013 CH.) Occupied Bandwidth



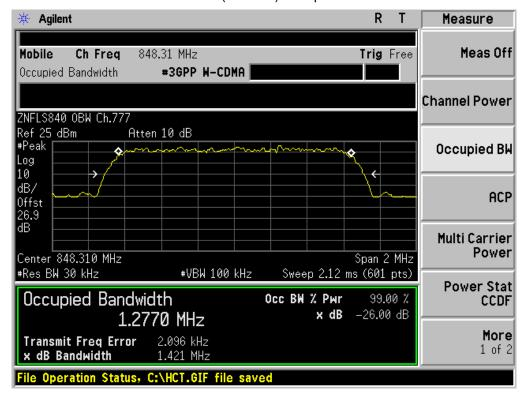
■ CDMA MODE (384 CH.) Occupied Bandwidth



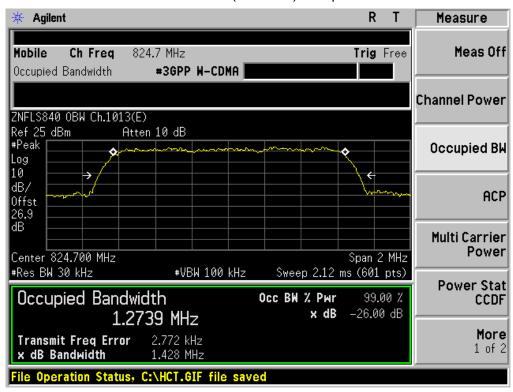
FCC Class II Permissive Change REPORT			www.hct.co.kr
Test Report No.	Date of Issue:	EUT Type: Cellular/PCS BC 10 CDMA and LTE Phone with Bluetooth and WLAN	FCC ID:
HCTR1203FR01	March 02, 2012		ZNFLS840



■ CDMA MODE (777 CH.) Occupied Bandwidth



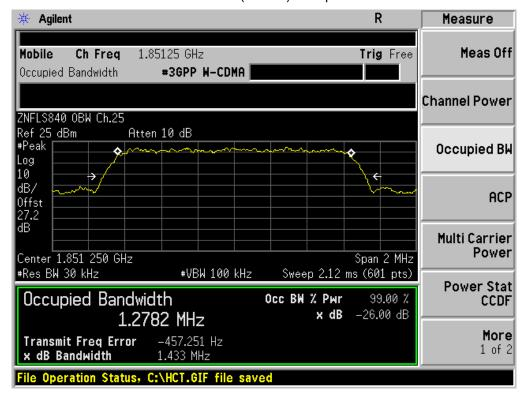
■ CDMA EVDO MODE (1013 CH.) Occupied Bandwidth



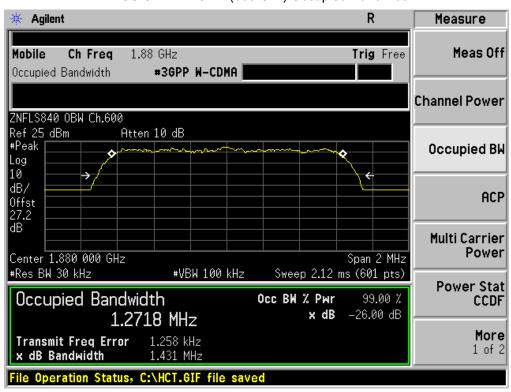
FCC Class II Permissive Change REPORT			www.hct.co.kr
Test Report No.	Date of Issue:	EUT Type: Cellular/PCS BC 10 CDMA and LTE Phone with Bluetooth and WLAN	FCC ID:
HCTR1203FR01	March 02, 2012		ZNFLS840



■ PCS CDMA MODE (25 CH.) Occupied Bandwidth



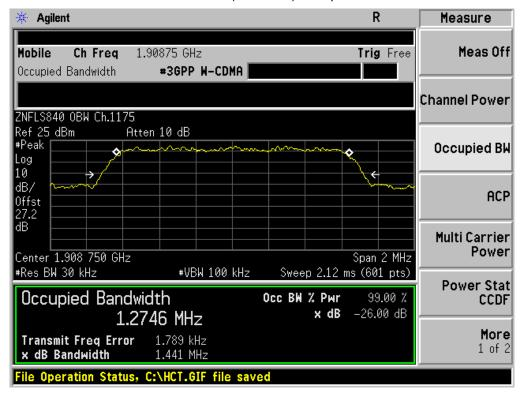
■ PCS CDMA MODE (600 CH.) Occupied Bandwidth



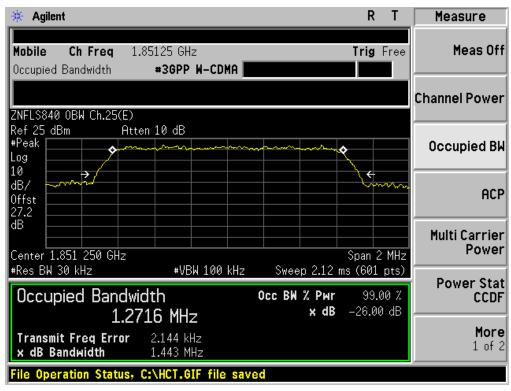
FCC Class II Permissive Change REPORT			www.hct.co.kr
Test Report No.	Date of Issue:	EUT Type: Cellular/PCS BC 10 CDMA and LTE Phone with Bluetooth and WLAN	FCC ID:
HCTR1203FR01	March 02, 2012		ZNFLS840



■ PCS CDMA MODE (1175 CH.) Occupied Bandwidth



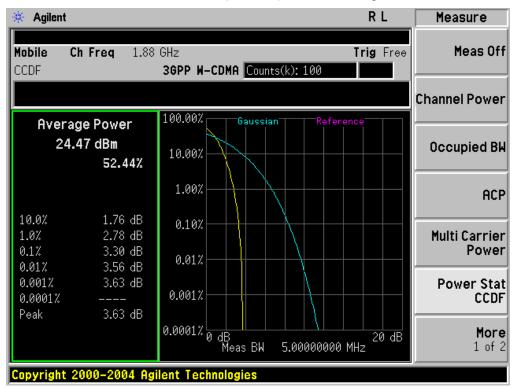
■ PCS CDMA EVDO MODE (25 CH.) Occupied Bandwidth



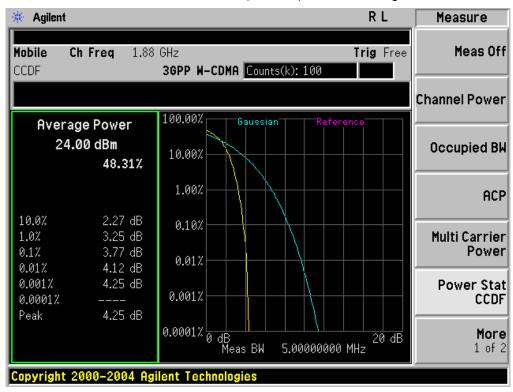
FCC Class II Permissive Change REPORT			www.hct.co.kr
Test Report No.	Date of Issue:	EUT Type: Cellular/PCS BC 10 CDMA and LTE Phone with Bluetooth and WLAN	FCC ID:
HCTR1203FR01	March 02, 2012		ZNFLS840



■ PCS CDMA MODE (600 CH.) Peak-to-Average Ratio



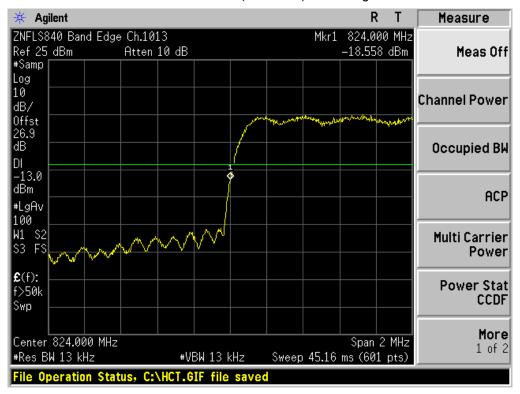
■ PCS CDMA EVDO MODE (600 CH.) Peak-to-Average Ratio



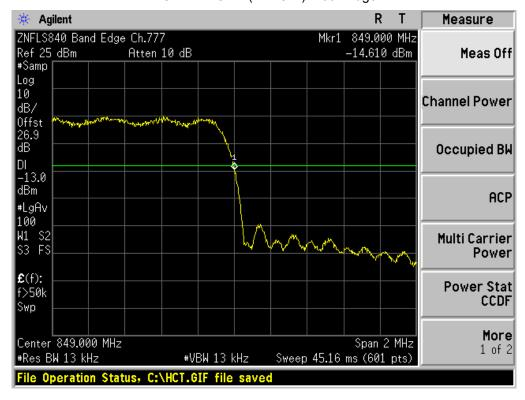
FCC Class II Permissive Change REPORT			www.hct.co.kr
Test Report No.	Date of Issue:	ELIT Tymes Callylan (DOC DO 40 ODMA and LTE Disease with Disease the and M/LAN)	FCC ID:
HCTR1203FR01	March 02, 2012	EUT Type: Cellular/PCS BC 10 CDMA and LTE Phone with Bluetooth and WLAN	ZNFLS840



■ CDMA MODE (1013 CH.) Block Edge



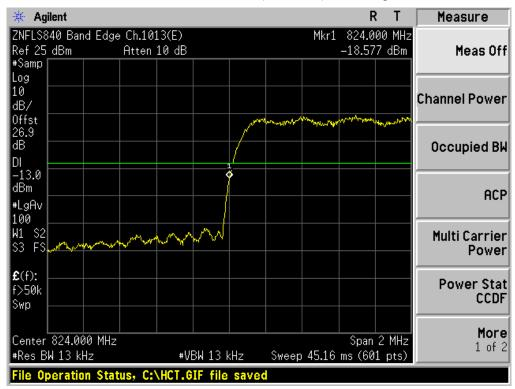
■ CDMA MODE (777 CH.) Block Edge



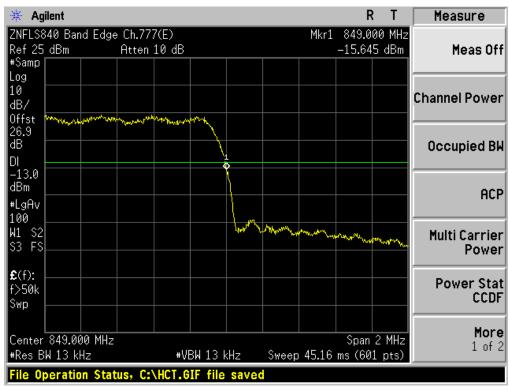
FCC Class II Permissive Change REPORT			www.hct.co.kr
Test Report No.	Date of Issue:	EUT Type: Cellular/PCS BC 10 CDMA and LTE Phone with Bluetooth and WLAN	FCC ID:
HCTR1203FR01	March 02, 2012		ZNFLS840



■ CDMA EVDO MODE (1013 CH.) Block Edge



■ CDMA EVDO MODE (777 CH.) Block Edge



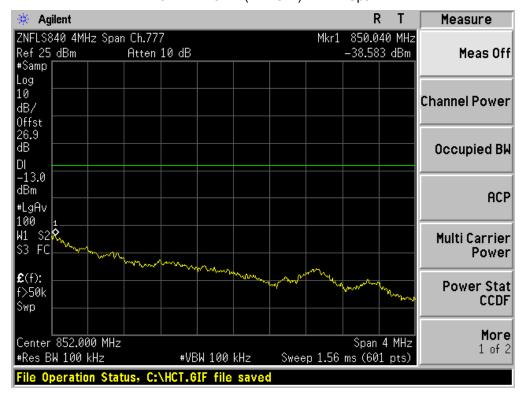
FCC Class II Permissive Change REPORT			www.hct.co.kr
Test Report No.	Date of Issue:	EUT Type: Cellular/PCS BC 10 CDMA and LTE Phone with Bluetooth and WLAN	FCC ID:
HCTR1203FR01	March 02, 2012		ZNFLS840



■ CDMA MODE (1013 CH.) 4 MHz Span



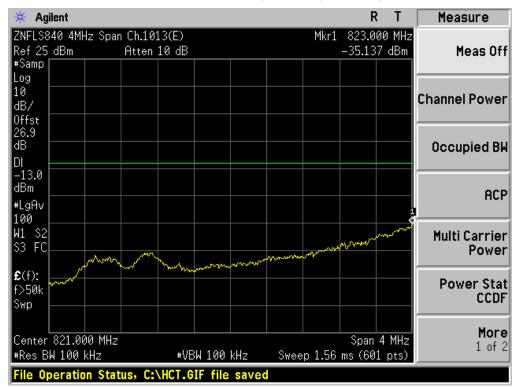
■ CDMA MODE (777 CH.) 4 MHz Span



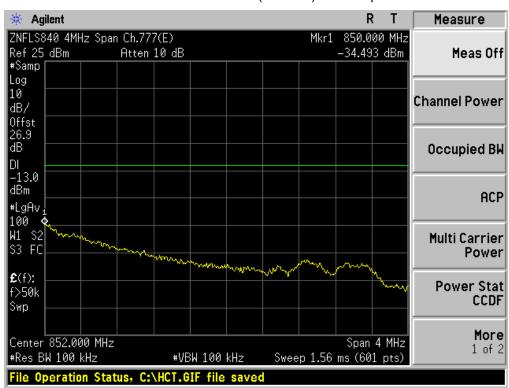
FCC Class II Permissive Change REPORT			www.hct.co.kr
Test Report No.	Date of Issue:	EUT Type: Cellular/PCS BC 10 CDMA and LTE Phone with Bluetooth and WLAN	FCC ID:
HCTR1203FR01	March 02, 2012		ZNFLS840



■ CDMA EVDO MODE (1013 CH.) 4 MHz Span



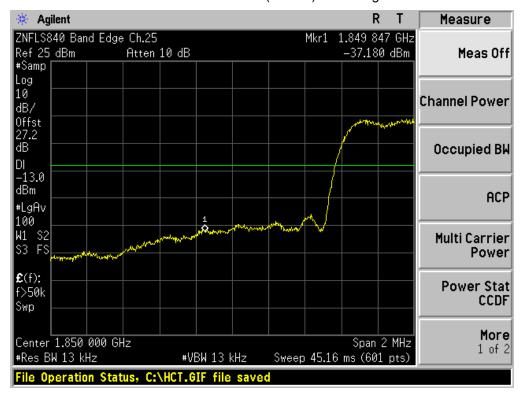
■ CDMA EVDO MODE (777 CH.) 4 MHz Span



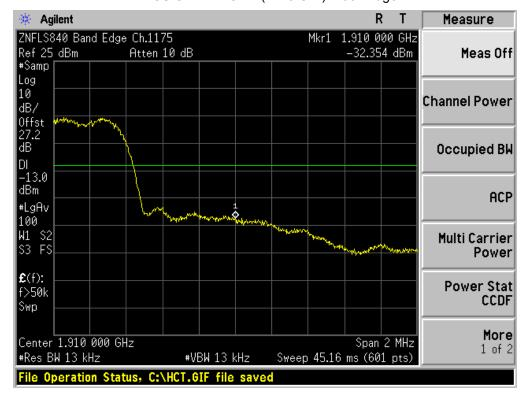
FCC Class II Permissive Change REPORT			www.hct.co.kr
Test Report No.	Date of Issue:	EUT Type: Cellular/PCS BC 10 CDMA and LTE Phone with Bluetooth and WLAN	FCC ID:
HCTR1203FR01	March 02, 2012		ZNFLS840



■ PCS CDMA MODE (25 CH.) Block Edge



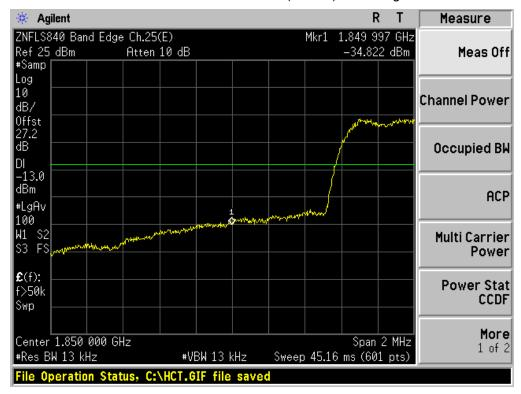
■ PCS CDMA MODE (1175 CH.) Block Edge



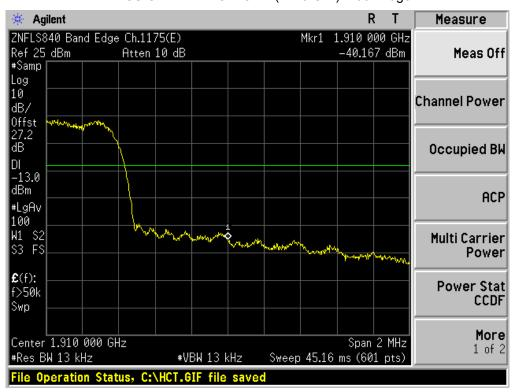
FCC Class II Permissive Change REPORT			www.hct.co.kr
Test Report No.	Date of Issue:	ELIT Tymes Callylan (DOC DO 40 ODMA and LTE Disease with Disease the and M/LAN)	FCC ID:
HCTR1203FR01	March 02, 2012	EUT Type: Cellular/PCS BC 10 CDMA and LTE Phone with Bluetooth and WLAN	ZNFLS840



■ PCS CDMA EVDO MODE (25 CH.) Block Edge



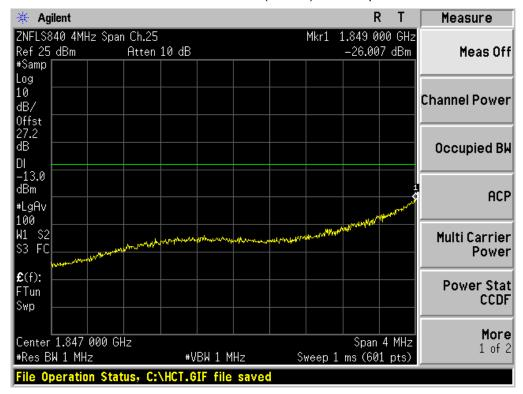
■ PCS CDMA EVDO MODE (1175 CH.) Block Edge



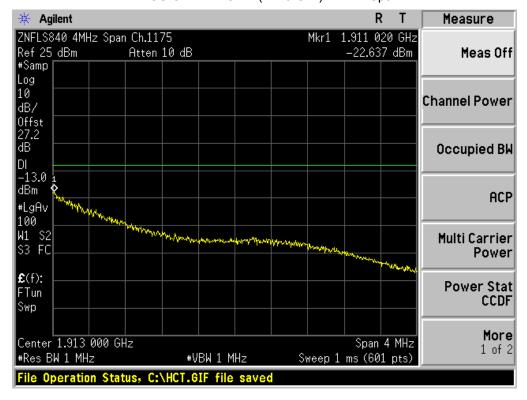
FCC Class II Permissive Change REPORT			www.hct.co.kr
Test Report No.	Date of Issue:	FUT Toward Historica Police Country of the Country	FCC ID:
HCTR1203FR01	March 02, 2012	EUT Type: Cellular/PCS BC 10 CDMA and LTE Phone with Bluetooth and WLAN	ZNFLS840



■ PCS CDMA MODE (25 CH.) 4 MHz Span



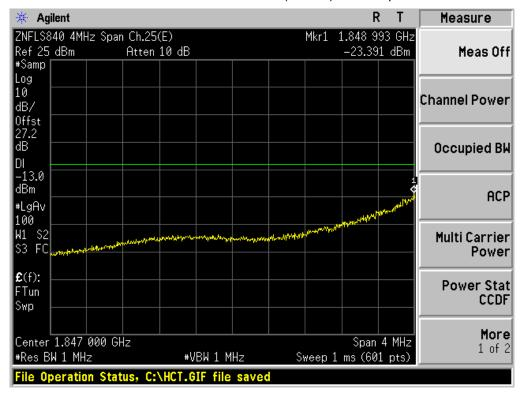
■ PCS CDMA MODE (1175 CH.) 4 MHz Span



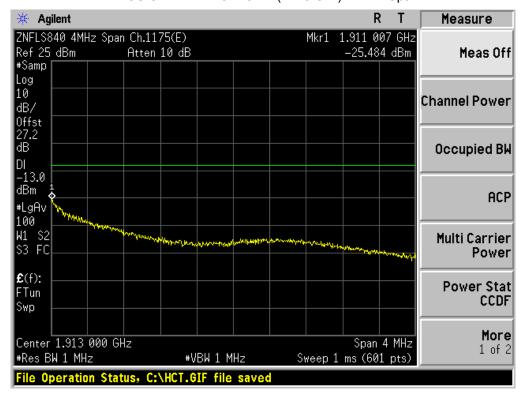
FCC Class II Permissive Change REPORT			www.hct.co.kr
Test Report No.	Date of Issue:	EUT Type: Cellular/PCS BC 10 CDMA and LTE Phone with Bluetooth and WLAN	FCC ID:
HCTR1203FR01	March 02, 2012		ZNFLS840



■ PCS CDMA EVDO MODE (25 CH.) 4 MHz Span



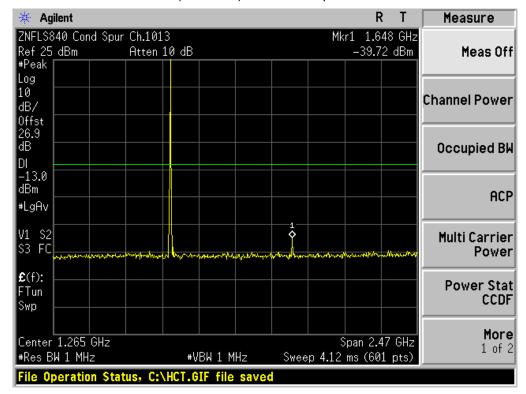
■ PCS CDMA EVDO MODE (1175 CH.) 4 MHz Span



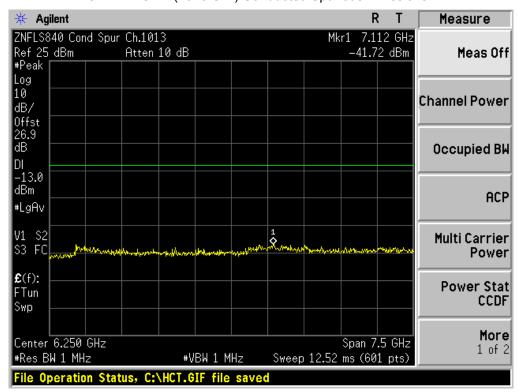
FCC Class II Permissive Change REPORT			www.hct.co.kr
Test Report No.	Date of Issue:	EUT Type: Cellular/PCS BC 10 CDMA and LTE Phone with Bluetooth and WLAN	FCC ID:
HCTR1203FR01	March 02, 2012		ZNFLS840



■ CDMA MODE (1013 CH.) Conducted Spurious Emissions - 1



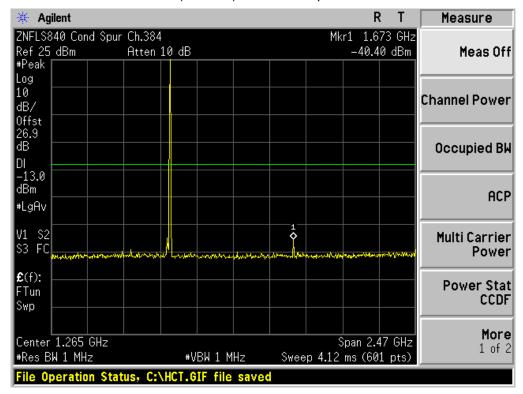
■ CDMA MODE (1013 CH.) Conducted Spurious Emissions - 2



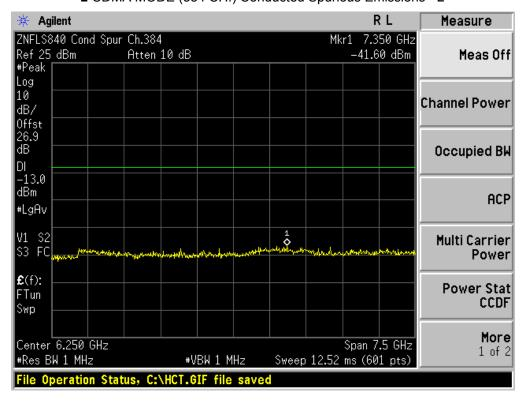
FCC Class II Permissive Change REPORT			www.hct.co.kr
Test Report No. Date of Issue:	FILT Types Callylay/DCC DC 40 CDMA and LTE Dhana with Divetagh and MI AN	FCC ID:	
HCTR1203FR01	March 02, 2012	EUT Type: Cellular/PCS BC 10 CDMA and LTE Phone with Bluetooth and WLAN	ZNFLS840



■ CDMA MODE (384 CH.) Conducted Spurious Emissions - 1



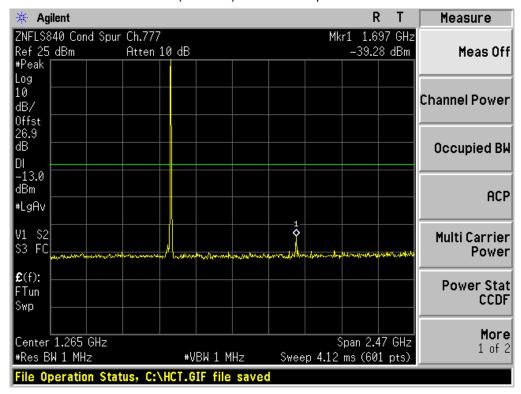
■ CDMA MODE (384 CH.) Conducted Spurious Emissions - 2



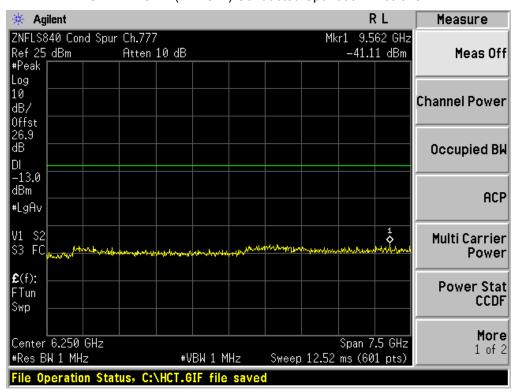
FCC Class II Permissive Change REPORT			www.hct.co.kr
Test Report No. Date of Issue:	Date of Issue:	CLIT Tymes Callyday/DOO DO 40 ODMA and LTF Disage with Disage at AMI AN	FCC ID:
HCTR1203FR01	March 02, 2012	EUT Type: Cellular/PCS BC 10 CDMA and LTE Phone with Bluetooth and WLAN	ZNFLS840



■ CDMA MODE (777 CH.) Conducted Spurious Emissions - 1



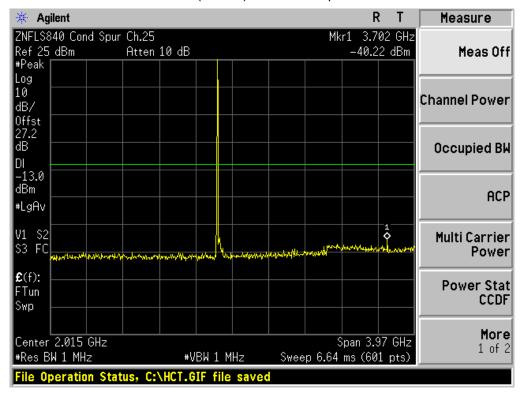
■ CDMA MODE (777 CH.) Conducted Spurious Emissions - 2



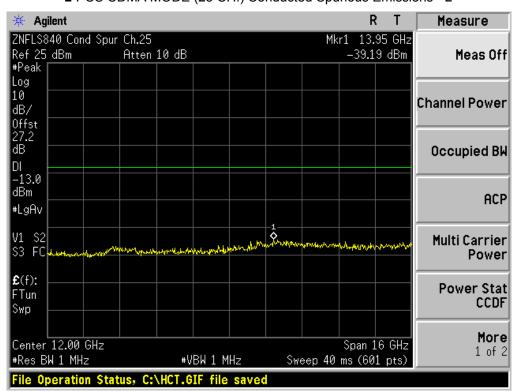
FCC Class II Permissive Change REPORT			www.hct.co.kr
Test Report No. Date of Issue:	FILT Types Callylay/DCC DC 40 CDMA and LTE Dhana with Divetagh and MI AN	FCC ID:	
HCTR1203FR01	March 02, 2012	EUT Type: Cellular/PCS BC 10 CDMA and LTE Phone with Bluetooth and WLAN	ZNFLS840



■ PCS CDMA MODE (25 CH.) Conducted Spurious Emissions - 1



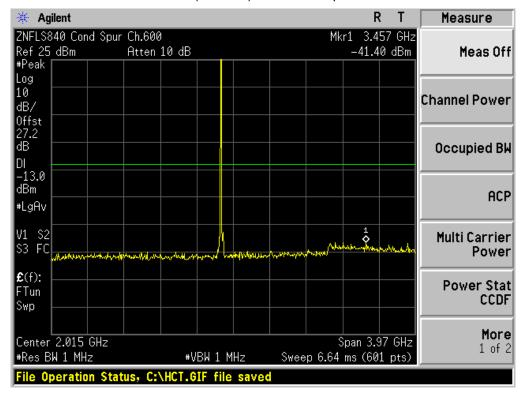
■ PCS CDMA MODE (25 CH.) Conducted Spurious Emissions - 2



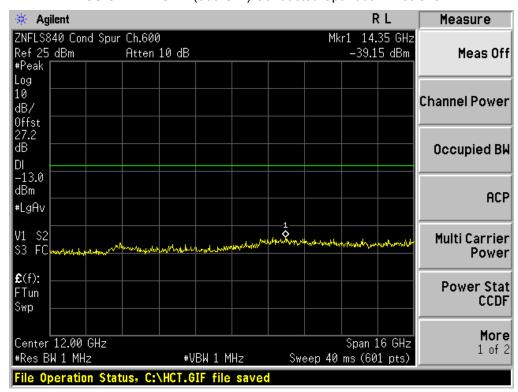
FCC Class II Permissive Change REPORT			www.hct.co.kr
Test Report No.	Date of Issue:	EUT Type: Cellular/PCS BC 10 CDMA and LTE Phone with Bluetooth and WLAN	FCC ID:
HCTR1203FR01	March 02, 2012		ZNFLS840



■ PCS CDMA MODE (600 CH.) Conducted Spurious Emissions - 1



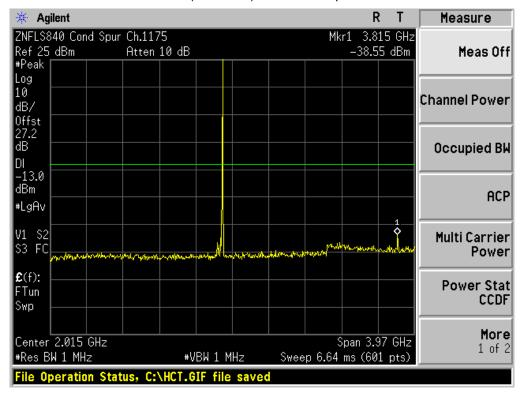
■ PCS CDMA MODE (600 CH.) Conducted Spurious Emissions - 2



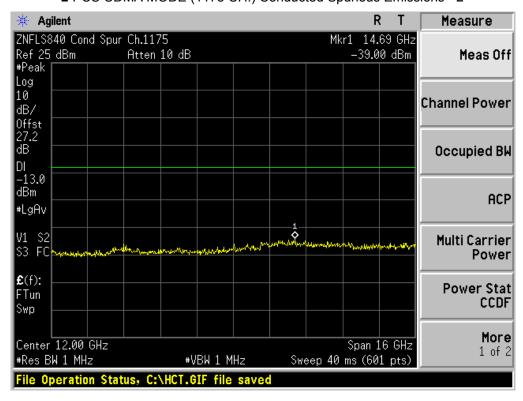
FCC Class II Permissive Change REPORT			www.hct.co.kr
Test Report No.	Date of Issue:	EUT Type: Cellular/PCS BC 10 CDMA and LTE Phone with Bluetooth and WLAN	FCC ID:
HCTR1203FR01	March 02, 2012		ZNFLS840



■ PCS CDMA MODE (1175 CH.) Conducted Spurious Emissions - 1



■ PCS CDMA MODE (1175 CH.) Conducted Spurious Emissions - 2



FCC Class II Permissive Change REPORT			www.hct.co.kr
Test Report No. Date of Issue:	FILT Types Callylay/DCC DC 40 CDMA and LTE Dhana with Divetagh and MI AN	FCC ID:	
HCTR1203FR01	March 02, 2012	EUT Type: Cellular/PCS BC 10 CDMA and LTE Phone with Bluetooth and WLAN	ZNFLS840