17. TEST PHOTOGRAPHS

See following Attached Pages for setup photographs.

FCC ID: ZNFL85C	PCTEST ENGINEERING LABORATORY, INC.	HAC (RF EMISSIONS) TEST REPORT LG	Reviewed by: Quality Manager
HAC Filename:	Test Dates:	EUT Type:	Page 74 of 76
0Y1108221460.ZNF	8/29/2011	Cellular/PCS CDMA/EVDO Phone with BT and WLAN	Fage 74 01 76




Figure 17-1 Ear Reference Point HAC Phantom Alignment




Figure 17-2 HAC Phantom Plane Alignment

FCC ID: ZNFL85C	ENGINEERING LAPORATORY, INC.	HAC (RF EMISSIONS) TEST REPORT LG	Reviewed by: Quality Manager
HAC Filename:	Test Dates:	EUT Type:	Page 75 of 76
0Y1108221460.ZNF	8/29/2011	Cellular/PCS CDMA/EVDO Phone with BT and WLAN	rage 73 01 70

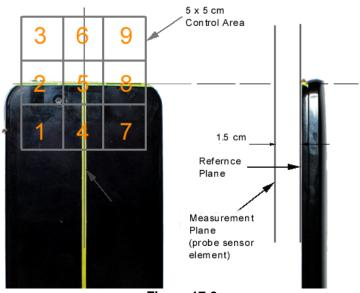


Figure 17-3 5x5 Scan grid above WD



Figure 17-4 E-Field WD Scan overlay



Figure 17-5 H-Field WD Scan overlay

FCC ID: ZNFL85C	ENGINEERING LABORATORY, INC.	HAC (RF EMISSIONS) TEST REPORT	Reviewed by: Quality Manager
HAC Filename:	Test Dates:	EUT Type:	Page 76 of 76
0Y1108221460.ZNF	8/29/2011	Cellular/PCS CDMA/EVDO Phone with BT and WLAN	Fage 10 01 70