TEST PHOTOGRAPHS 17.

See following Attached Pages for setup photographs.

FCC ID: ZNFL83BL	HAC (RF EMISSIONS) TEST REPORT		LG	Approved by: Quality Manager	
Filename:	Test Dates:	DUT Type:		Dogo 64 of 66	
0Y1612272024.ZNF	12/26/2016 - 12/28/2016	Portable Handset		Page 64 of 66	




Figure 17-1
Ear Reference Point HAC Phantom Alignment




Figure 17-2 HAC Phantom Plane Alignment

FCC ID: ZNFL83BL	HAC (RF EMISSIONS) TEST REPORT		① LG	Approved by: Quality Manager
Filename:	Test Dates:	DUT Type:		Dogo GE of GG
0Y1612272024.ZNF	12/26/2016 - 12/28/2016	Portable Handset		Page 65 of 66

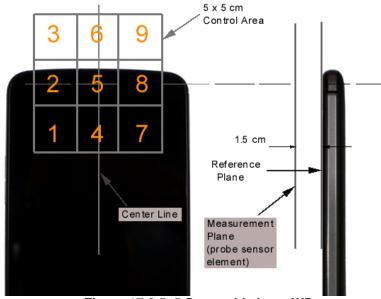


Figure 17-3 5x5 Scan grid above WD (Acoustic Centered Scan area pictured)



Figure 17-4 E-Field WD Scan overlay (T-Coil Centered Scan area pictured)

FCC ID: ZNFL83BL	HAC (RF EMISSIONS) TEST REPORT		① LG	Approved by: Quality Manager
Filename:	Test Dates:	DUT Type:		Dogo 66 of 66
0Y1612272024.ZNF	12/26/2016 - 12/28/2016	Portable Handset		Page 66 of 66