TEST PHOTOGRAPHS 17.

See following Attached Pages for setup photographs.

FCC ID: ZNFL713DL	HAC (RF EMISSIONS) TEST REPORT		LG	Approved by: Quality Manager	
Filename:	Test Dates:	DUT Type:		Page 76 of 78	
1M1803050034-01.ZNF	03/05/2018 - 04/02/2018	Portable Handset		Page 70 01 76	




Figure 17-1 Ear Reference Point HAC Phantom Alignment




Figure 17-2 HAC Phantom Plane Alignment

FCC ID: ZNFL713DL	HAC (RF EMISSIONS) TEST REPORT		LG	Approved by: Quality Manager
Filename:	Test Dates:	DUT Type:		Page 77 of 78
1M1803050034-01.ZNF	03/05/2018 - 04/02/2018	Portable Handset		Fage 11 01 16

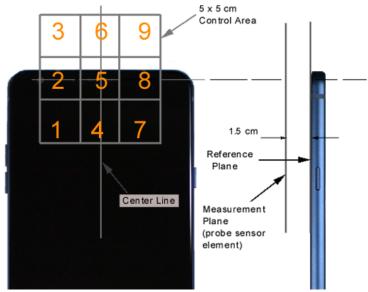


Figure 17-3 5x5 Scan grid above WD (Acoustic Centered scan area pictured)



Figure 17-4 E-Field WD Scan overlay (T-Coil Centered scan area pictured)

FCC ID: ZNFL713DL	HAC (RF EMISSIONS) TEST REPORT		① LG	Approved by: Quality Manager
Filename:	Test Dates:	DUT Type:		Dags 70 of 70
1M1803050034-01.ZNF	03/05/2018 - 04/02/2018	Portable Handset		Page 78 of 78