13. TEST SETUP PHOTOGRAPHS

FCC ID: ZNFL53AL	PCTEST'	HAC (T-COIL) TEST REPORT	E LG	Reviewed by: Quality Manager	
Filename:	Test Dates:	EUT Type:		Page 49 of 51	
0Y1605060894.ZNF	05/11/2016	Portable Handset		Fage 49 01 5 1	




Figure 13-1
Test Setup for Wireless Device





Figure 13-2
Test Setup for Wireless Device

FCC ID: ZNFL53AL	PCTEST*	HAC (T-COIL) TEST REPORT	(E) LG	Reviewed by: Quality Manager	
Filename:	Test Dates:	EUT Type:		Daga FO of F1	
0Y1605060894.ZNF	05/11/2016	Portable Handset		Page 50 of 51	





Axial Radial (Transverse)

Figure 13-3

T-Coil Scan Overlay Magnetic Field Distributions

Note: Final measurement locations are indicated by a cursor on the contour plots.

FCC ID: ZNFL53AL	PCTEST*	HAC (T-COIL) TEST REPORT	(LG	Reviewed by: Quality Manager	
Filename:	Test Dates:	EUT Type:		Dogo E1 of E1	
0Y1605060894.ZNF	05/11/2016	Portable Handset		Page 51 of 51	

© 2016 PCTEST Engineering Laboratory, Inc.

REV 3.1.M 05/09/2016