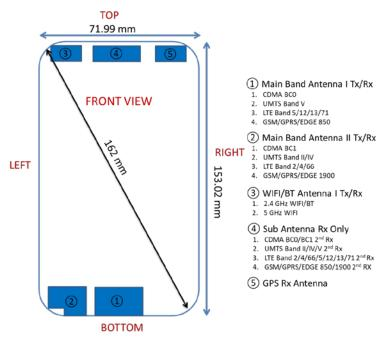

APPENDIX F: DUT ANTENNA DIAGRAM & SAR TEST SETUP PHOTOGRAPHS

FCC ID: ZNFL423DL	PCTEST*	SAR EVALUATION REPORT	LG	Approved by: Quality Manager
Test Dates:	DUT Type:			APPENDIX F:
12/03/18 - 12/26/18	Portable Handset			Page 1 of 12




Note: Exact antenna dimensions and separation distances are shown in the Technical Descriptions in the FCC Filing.

Figure F-1 **DUT Antenna Locations**




SAR Test Setup Photo 1: Left Cheek

	FCC ID: ZNFL423DL	PCTEST*	SAR EVALUATION REPORT	LG	Approved by: Quality Manager
	Test Dates:	DUT Type:			APPENDIX F:
	12/03/18 - 12/26/18	Portable Handset			Page 2 of 12
201	019 PCTEST Engineering Laboratory, Inc.				




SAR Test Setup Photo 2: Left Tilt



SAR Test Setup Photo 3: Right Cheek

FCC ID: ZNFL423DL	@\PCTEST	SAR EVALUATION REPORT	LG	Approved by: Quality Manager
Test Dates:	DUT Type:			APPENDIX F:
12/03/18 - 12/26/18	Portable Handset			Page 3 of 12



SAR Test Setup Photo 4: Right Tilt



SAR Test Setup Photo 5: Back at 1.0 cm

FCC ID: ZNFL423DL	PCTEST:	SAR EVALUATION REPORT	LG	Approved by: Quality Manager
Test Dates:	DUT Type:			APPENDIX F:
12/03/18 - 12/26/18	Portable Handset			Page 4 of 12



SAR Test Setup Photo 6: Back with Headphones at 1.0 cm



SAR Test Setup Photo 7: Back at 0.2 cm

FCC ID: ZNFL423DL	@\PCTEST	SAR EVALUATION REPORT	LG	Approved by: Quality Manager
Test Dates:	DUT Type:			APPENDIX F:
12/03/18 - 12/26/18	Portable Handset			Page 5 of 12



SAR Test Setup Photo 8: Back at 0.0 cm



SAR Test Setup Photo 9: Front at 1.0 cm

FCC ID: ZNFL423DL	PCTEST INDICATED THE	SAR EVALUATION REPORT	① LG	Approved by: Quality Manager
Test Dates:	DUT Type:			APPENDIX F:
12/03/18 - 12/26/18	Portable Handset			Page 6 of 12



SAR Test Setup Photo 10: Front at 0.4 cm




SAR Test Setup Photo 11: Front at 0.0 cm

FCC ID: ZNFL423DL	PCTEST*	SAR EVALUATION REPORT	① LG	Approved by: Quality Manager
Test Dates:	DUT Type:			APPENDIX F:
12/03/18 - 12/26/18	Portable Handset			Page 7 of 12



SAR Test Setup Photo 12: Bottom at 1.0 cm



SAR Test Setup Photo 13: Bottom at 0.4 cm

FCC ID: ZNFL423DL	PCTEST'	SAR EVALUATION REPORT	LG	Approved by: Quality Manager
Test Dates:	DUT Type:			APPENDIX F:
12/03/18 - 12/26/18	Portable Handset			Page 8 of 12



SAR Test Setup Photo 14: Bottom at 0.0 cm



SAR Test Setup Photo 15: Top at 1.0 cm

FCC ID: ZNFL423DL	PCTEST*	SAR EVALUATION REPORT	LG	Approved by: Quality Manager
Test Dates:	DUT Type:			APPENDIX F:
12/03/18 - 12/26/18	Portable Handset			Page 9 of 12



SAR Test Setup Photo 16: Top at 0.0 cm




SAR Test Setup Photo 17: Left at 1.0 cm

FCC ID: ZNFL423DL	PCTEST.	SAR EVALUATION REPORT	LG	Approved by: Quality Manager
Test Dates:	DUT Type:			APPENDIX F:
12/03/18 - 12/26/18	Portable Handset			Page 10 of 12



SAR Test Setup Photo 18: Left at 0.0 cm



SAR Test Setup Photo 19: Right at 1.0 cm

FCC ID: ZNFL423DL	PCTEST*	SAR EVALUATION REPORT	LG	Approved by: Quality Manager
Test Dates:	DUT Type:			APPENDIX F:
12/03/18 - 12/26/18	Portable Handset			Page 11 of 12



SAR Test Setup Photo 20: Vertical and Horizontal Reference Lines

FCC ID: ZNFL423DL	PCTEST	SAR EVALUATION REPORT	LG	Approved by: Quality Manager
Test Dates:	DUT Type:			APPENDIX F:
12/03/18 - 12/26/18	Portable Handset			Page 12 of 12