

Report No.: ZR/2020/6001505

Appendix D

Photographs


- 1. SAR measurement System
- 2. Photographs of Tissue Simulate Liquid
- 3. Photographs of EUT test position
- 4. EUT Constructional Details





Report No.: ZR/2020/6001505

1. SAR measurement System







SGS-CSTC Standards Technical Services Co., Ltd. Shenzhen Branch

Report No.: ZR/2020/6001505

2. Photographs of Tissue Simulate Liquid





SGS-CSTC Standards Technical Services Co., Ltd. Shenzhen Branch

Report No.: ZR/2020/6001505

3. Photographs of EUT test position




Photo 4: Right cheek




Photo 5: Right tilted




Photo 6: Front side 10mm




Photo 7: Back side 10mm








SGS-CSTC Standards Technical Services Co., Ltd. Shenzhen Branch

Report No.: ZR/2020/6001505





SGS-CSTC Standards Technical Services Co., Ltd. Shenzhen Branch

Report No.: ZR/2020/6001505

4. EUT Constructional Details

