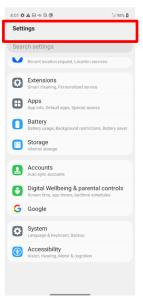
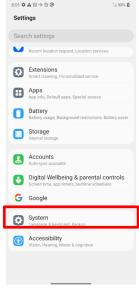
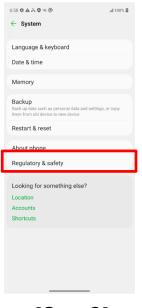
Description of E-Label on the ZNFK330PM

1. FCC ID is applied by E-label on device.









[Step1]

[Step2]

[Step3]

FCC ID

E-Label display	
Step 1	Select Settings
Step 2	Select System
Step 3	Select Regulatory & safety

Description of E-Label on the ZNFK330PM

2. FCC ID is applied on packaging.

FCC ID: ZNFK330PM

3. Instruction of E-label on the user manual

Regulatory information (FCC ID number, etc.)

For regulatory details, go to Settings > System > Regulatory & safety.