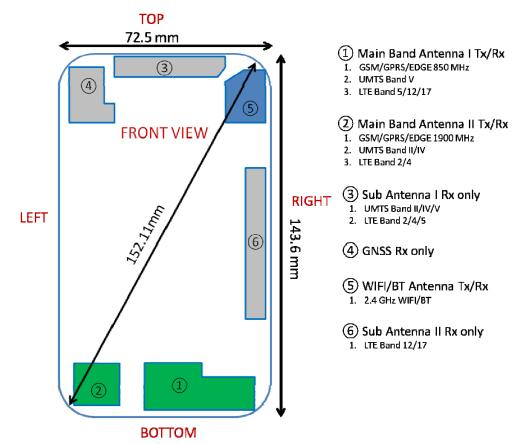
## APPENDIX F: DUT ANTENNA DIAGRAM & SAR TEST SETUP PHOTOGRAPHS

| FCC ID: ZNFK330                            |                  | SAR EVALUATION REPORT | 🕒 LG | <b>Reviewed by:</b><br>Quality Manager |
|--|------------------|-----------------------|------|--|
| Test Dates:                                | DUT Type:        |                       |      | APPENDIX F:                            |
| 11/16/15 – 12/07/15                        | Portable Handset |                       |      | Page 1 of 8                            |
| © 2015 PCTEST Engineering Laboratory, Inc. |                  |                       |      | REV 16.8 M                             |




Note: Exact antenna dimensions and separation distances are shown in the Technical Descriptions in the FCC Filing.

Figure F-1 **DUT Antenna Locations** 

| FCC ID: ZNFK330                            |                  | SAR EVALUATION REPORT | 🕒 LG | <b>Reviewed by:</b><br>Quality Manager |
|--|------------------|-----------------------|------|--|
| Test Dates:                                | DUT Type:        |                       |      | APPENDIX F:                            |
| 11/16/15 – 12/07/15                        | Portable Handset |                       |      | Page 2 of 8                            |
| © 2015 PCTEST Engineering Laboratory, Inc. |                  |                       |      | REV 16.8 M                             |



SAR Test Setup Photo 1: Right Cheek



SAR Test Setup Photo 2: Right Tilt

| FCC ID: ZNFK330                            |                  | SAR EVALUATION REPORT | 🕒 LG | Reviewed by:<br>Quality Manager |
|--|------------------|-----------------------|------|---------------------------------|
| Test Dates:                                | DUT Type:        |                       |      | APPENDIX F:                     |
| 11/16/15 - 12/07/15                        | Portable Handset |                       |      | Page 3 of 8                     |
| © 2015 PCTEST Engineering Laboratory, Inc. |                  |                       |      | REV 16.8 M                      |




SAR Test Setup Photo 3: Left Cheek




SAR Test Setup Photo 4: Left Tilt

| FCC ID: ZNFK330                            |                  | SAR EVALUATION REPORT | 🕒 LG | <b>Reviewed by:</b><br>Quality Manager |
|--|------------------|-----------------------|------|--|
| Test Dates:                                | DUT Type:        |                       |      | APPENDIX F:                            |
| 11/16/15 – 12/07/15                        | Portable Handset |                       |      | Page 4 of 8                            |
| © 2015 PCTEST Engineering Laboratory, Inc. |                  |                       |      | REV 16.8 M                             |




SAR Test Setup Photo 5: Back Side at 1.0 cm



SAR Test Setup Photo 6: Front Side at 1.0 cm

| FCC ID: ZNFK330                            |                  | SAR EVALUATION REPORT | 🕒 LG | Reviewed by:<br>Quality Manager |
|--|------------------|-----------------------|------|---------------------------------|
| Test Dates:                                | DUT Type:        |                       |      | APPENDIX F:                     |
| 11/16/15 - 12/07/15                        | Portable Handset |                       |      | Page 5 of 8                     |
| © 2015 PCTEST Engineering Laboratory, Inc. |                  |                       |      | REV 16.8 M                      |




SAR Test Setup Photo 7: Top Edge at 1.0 cm




SAR Test Setup Photo 8: Bottom Edge at 1.0 cm

| FCC ID: ZNFK330                            | SAR EVALUATION REPORT | LG | Reviewed by: |                 |
|--|-----------------------|----|--------------|-----------------|
|  |                       |    |              | Quality Manager |
| Test Dates:                                | DUT Type:             |    |              | APPENDIX F:     |
| 11/16/15 – 12/07/15                        | Portable Handset      |    |              | Page 6 of 8     |
| © 2015 PCTEST Engineering Laboratory, Inc. |                       |    |              | REV 16.8 M      |



SAR Test Setup Photo 9: Right Edge at 1.0 cm



SAR Test Setup Photo 10: Left Edge at 1.0 cm

| FCC ID: ZNFK330                            |                  | SAR EVALUATION REPORT | 🕒 LG | <b>Reviewed by:</b><br>Quality Manager |
|--|------------------|-----------------------|------|--|
| Test Dates:                                | DUT Type:        |                       |      | APPENDIX F:                            |
| 11/16/15 – 12/07/15                        | Portable Handset |                       |      | Page 7 of 8                            |
| © 2015 PCTEST Engineering Laboratory, Inc. |                  |                       |      | REV 16.8 M                             |



SAR Test Setup Photo 11: Horizontal and Vertical Reference Lines

| FCC ID: ZNFK330                            |                  | SAR EVALUATION REPORT    | 🕒 LG | <b>Reviewed by:</b><br>Quality Manager |
|--|------------------|--------------------------|------|--|
| Test Dates:                                | DUT Type:        |                          |      | APPENDIX F:                            |
| 11/16/15 – 12/07/15                        | Portable Handset |                          |      | Page 8 of 8                            |
| © 2015 PCTEST Engineering Laboratory, Inc. |                  | REV 16.8 M<br>10/16/2015 |      |  |