17. **TEST PHOTOGRAPHS**

See following Attached Pages for setup photographs.

FCC ID: ZNFK200QM	HAC (RF EMISSIONS) TEST REPORT		LG	Approved by: Quality Manager
Filename:	Test Dates:	DUT Type:		Daga 60 of 60
1M2009230153-07.ZNF	10/12/2020 - 10/13/2020	Portable Handset		Page 60 of 62




Figure 17-1 Ear Reference Point HAC Phantom Alignment




Figure 17-2 HAC Phantom Plane Alignment

FCC ID: ZNFK200QM	HAC (RF EMISSIONS) TEST REPORT		① LG	Approved by: Quality Manager
Filename:	Test Dates:	DUT Type:		Dogg 61 of 62
1M2009230153-07.ZNF	10/12/2020 - 10/13/2020	Portable Handset		Page 61 of 62

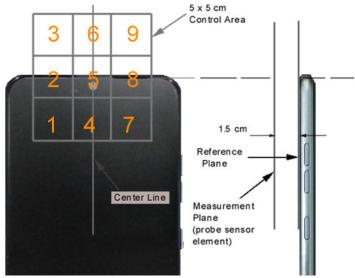


Figure 17-3 5x5 Scan grid above WD (Acoustic Centered scan area pictured)



Figure 17-4 E-Field WD Scan overlay (T-Coil Centered scan area pictured)

FCC ID: ZNFK200QM	PCTEST HAC (RF EMISSIONS) TEST REPORT		LG	Approved by: Quality Manager
Filename:	Test Dates:	DUT Type:		Page 62 of 62
1M2009230153-07.ZNF	10/12/2020 - 10/13/2020	Portable Handset		Fage 02 01 02