## APPENDIX E: DUT ANTENNA DIAGRAM & SAR TEST SETUP PHOTOGRAPHS

FCC ID: ZNFF100VM	PCTEST* Proud to be part of @ element	R EVALUATION REPORT	LG	Approved by:  Quality Manager
Test Dates:	DUT Type:			APPENDIX E:
11/16/20 - 11/17/20	Portable Handset			Page 1 of 9

Note: Exact antenna dimensions and separation distances are shown in the Technical Descriptions in the FCC Filing.

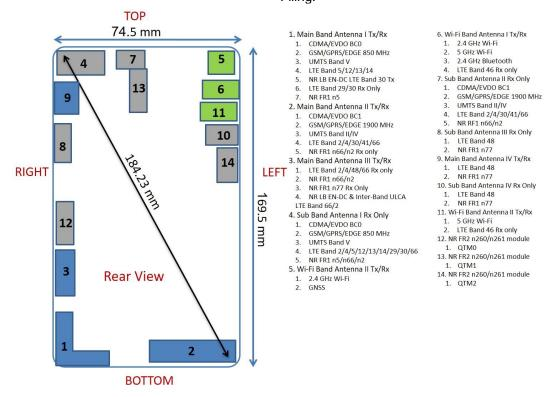


Figure E-1
DUT Antenna Locations

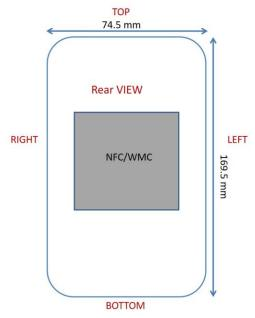




Figure E-2
NFC/WMC/Felica Antenna Location

FCC ID: ZNFF100VM	Proud to be part of @ element	SAR EVALUATION REPORT	LG	Approved by:  Quality Manager
Test Dates:	DUT Type:			APPENDIX E:
11/16/20 - 11/17/20	Portable Handset			Page 2 of 9




SAR Test Setup Photo 1 - Right Cheek




SAR Test Setup Photo 2 - Right Cheek Mechanical Mode Position #3

FCC ID: ZNFF100VM	PCTEST SAR	EVALUATION REPORT	<b>L</b> G	Approved by:  Quality Manager
Test Dates:	DUT Type:			APPENDIX E:
11/16/20 - 11/17/20	Portable Handset			Page 3 of 9




SAR Test Setup Photo 3 - Right Tilt




SAR Test Setup Photo 4 - Left Cheek

FCC ID: ZNFF100VM	Proud to be part of @ element	SAR EVALUATION REPORT	<b>LG</b>	Approved by: Quality Manager
Test Dates:	DUT Type:			APPENDIX E:
11/16/20 - 11/17/20	Portable Handset			Page 4 of 9




SAR Test Setup Photo 5 - Left Cheek with Mechanical Mode Position #3




SAR Test Setup Photo 6 - Left Tilt

FCC ID: ZNFF100VM	Proud to be part of @ element SAR EVALUA	TION REPORT LG	Approved by: Quality Manager
Test Dates:	DUT Type:		APPENDIX E:
11/16/20 - 11/17/20	Portable Handset		Page 5 of 9




SAR Test Setup Photo 7 – Back Side at 10 mm




SAR Test Setup Photo 8 – Front Side at 10 mm

FCC ID: ZNFF100VM	Proud to be part of @element	EVALUATION REPORT	<b>L</b> G	Approved by:  Quality Manager
Test Dates:	DUT Type:			APPENDIX E:
11/16/20 - 11/17/20	Portable Handset			Page 6 of 9




SAR Test Setup Photo 9 - Top Edge at 10 mm



SAR Test Setup Photo 10 - Right Edge at 10 mm

FCC ID: ZNFF100VM	PCTEST*	SAR EVALUATION REPORT	LG	Approved by: Quality Manager
Test Dates:	DUT Type:			APPENDIX E:
11/16/20 - 11/17/20	Portable Handset			Page 7 of 9



SAR Test Setup Photo 11 - Right Edge at 10 mm with Mechanical Mode Position #2






Vertical Reference Line

SAR Test Setup Photo 12: Horizontal and Vertical Reference Lines (Mechanical Mode #1)

FCC ID: ZNFF100VM	Proud to be part of @ element	REPORT <b>L</b> G	Approved by:  Quality Manager
Test Dates:	DUT Type:		APPENDIX E:
11/16/20 - 11/17/20	Portable Handset		Page 8 of 9



SAR Test Setup Photo 13: Horizontal and Vertical Reference Lines (Mechanical Mode #3)

FCC ID: ZNFF100VM	PCTEST° Proud to be part of @ element	SAR EVALUATION REPORT	(LG	Approved by: Quality Manager
Test Dates:	DUT Type:			APPENDIX E:
11/16/20 - 11/17/20	Portable Handset			Page 9 of 9