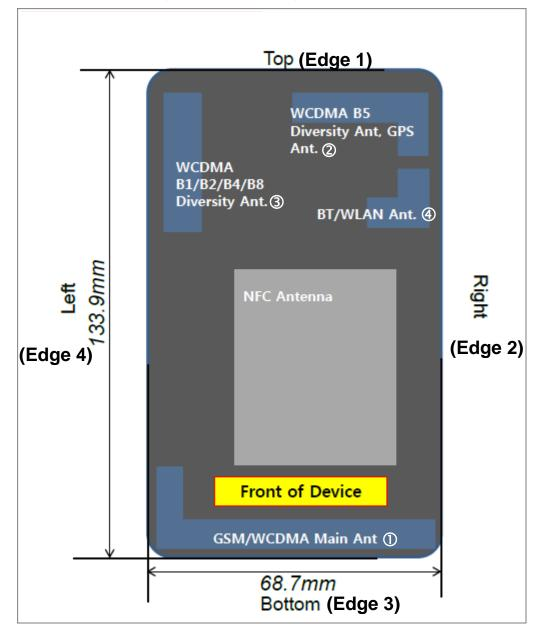
# 16. External Photos

Front View of the DUT



### 17. Antenna Locations

(Refer to Section 8 for antenna separation distances)



Page 114 of 120

## 18. Setup Photos

Left Hand Side Touch



### Left Hand Side Tilt (15°)




Page 115 of 120

UL CCS 47173 BENICIA STREET, FREMONT, CA 94538, USA This report shall not be reproduced except in full, without the written approval of UL CCS. FORM NO: CCSUP4031G TEL: (510) 771-1000 FAX: (510) 661-0888 This report shall not be reproduced except in full, without the written approval of UL CCS.

#### Right Hand Side Touch




Right Hand Side Tilt (15°)




Page 116 of 120UL CCSFORM NO: CCSUP4031G47173 BENICIA STREET, FREMONT, CA 94538, USATEL: (510) 771-1000FAX: (510) 661-0888This report shall not be reproduced except in full, without the written approval of UL CCS.

Body-worn & Hotspot mode - Rear with 10 mm Separation



Body-worn - Rear with 10 mm Separation (with Headset)




Page 117 of 120



UL CCS 47173 BENICIA STREET, FREMONT, CA 94538, USA This report shall not be reproduced except in full, without the written approval of UL CCS. FORM NO: CCSUP4031G TEL: (510) 771-1000 FAX: (510) 661-0888 This report shall not be reproduced except in full, without the written approval of UL CCS.

Page 118 of 120

#### Hotspot mode - Edge 2 with 10 mm Separation



Hotspot mode - Edge 3 with 10 mm Separation



UL CCS 47173 BENICIA STREET, FREMONT, CA 94538, USA This report shall not be reproduced except in full, without the written approval of UL CCS. FORM NO: CCSUP4031G TEL: (510) 771-1000 FAX: (510) 661-0888 This report shall not be reproduced except in full, without the written approval of UL CCS.

Page 119 of 120

Hotspot mode - Edge 4 with 10 mm Separation



**END OF REPORT** 

Page 120 of 120