

HCT CO., LTD.

CERTIFICATE OF COMPLIANCE

FCC Certification

Applicant Name:

LG Electronics MobileComm U.S.A., Inc.

Address:

1000 Sylvan Avenue, Englewood Cliffs NJ 07632

Date of Issue:

December 06, 2013

Test Site/Location:

HCT CO., LTD., 74, Seoicheon-ro 578beon-gil, Majang-

myeon, Icheon-si, Gyeonggi-do, Korea

Report No.: HCTR1311FR20-1

HCT FRN: 0005866421

FCC ID

: ZNFD955

APPLICANT

: LG Electronics MobileComm U.S.A., Inc.

FCC Model(s):

LG-D955

Additional FCC Model(s):

LGD955, D955

EUT Type:

Cellular/PCS GSM/GPRS/EDGE Phone with Bluetooth, WLAN and RFID

RF Output Field Strength

10.20 dBuV/m

Frequency of Operation:

13.560049 MHz

Modulation type

ASK

FCC Classification:

Low Power Communication Device – Transmitter

FCC Rule Part(s):

FCC Part 15.225 Subpart C

Engineering Statement:

The measurements shown in this report were made in accordance with the procedures indicated, and the emissions from this equipment were found to be within the limits applicable. I assume full responsibility for the accuracy and completeness of these measurements, and for the qualifications of all persons taking them.

HCT CO., LTD. Certifies that no party to this application has subject to a denial of Federal benefits that includes FCC benefits pursuant to section 5301 of the Anti-Drug Abuse Act of 1998,21 U.S. C.853(a)

Report prepared by

: Jong Seok Lee

Approved by

: Chang Seok Choi

Test engineer of RF Team

Manager of RF Team

This report only responds to the tested sample and may not be reproduced, except in full, without written approval of the HCT Co., Ltd.

FCC PT.15.225 TEST REPORT	FCC CERTIFICATION REPORT		www.hct.co.kr
Test Report No.	Date of Issue:	EUT Type: Cellular/PCS GSM/GPRS/EDGE Phone with Bluetooth, WLAN and RFID	FCC ID:
HCTR1311FR20-1	December 06, 2013		ZNFD955



Version

TEST REPORT NO.	DATE	DESCRIPTION
HCTR1311FR20	November 28, 2013	- First Approval Report
HCTR1311FR20-1	December 06, 2013	- Revised the Information of EUT Description on Page 04 - Revised EUT Type

FCC PT.15.225 TEST REPORT	FCC CERTIFICATION REPORT		www.hct.co.kr
Test Report No.	Date of Issue:	EUT Type: Cellular/PCS GSM/GPRS/EDGE Phone with Bluetooth, WLAN and RFID	FCC ID:
HCTR1311FR20-1	December 06, 2013		ZNFD955



Table of Contents

1. GENERAL INFORMATION	. 4
2. EUT DESCRIPTION	
3. TEST METHODOLOGY	. 5
3.1 EUT CONFIGURATION	. 5
3.2 EUT EXERCISE	. 5
3.3 GENERAL TEST PROCEDURES	
3.4 DESCRIPTION OF TEST MODES	. 5
3.5 STANDARDS	. 6
4. INSTRUMENT CALIBRATION	
5. FACILITIES AND ACCREDITATIONS	. 7
5.1 FACILITIES	. 7
5.2 EQUIPMENT	
6. ANTENNA REQUIREMENTS	. 7
7. TEST SUMMARY	. 8
8. RADIATED EMISSION MEASUREMENT	
8.1. RADIATED EMISSION 9 kHz – 30 MHz 1	
8.2. RADIATED EMISSION 30 MHz – 1000 MHz 1	3
9. EMISSION BANDWIDTH PLOT 1	4
10. FREQUENCY TOLERANCE 1	5
11. POWERLINE CONDUCTE EMISSIONS 1	6
12. LIST OF TEST EQUIPMENT 2	2 5

FCC PT.15.225 TEST REPORT	FCC CERTIFICATION REPORT		www.hct.co.kr
Test Report No.	Date of Issue:	EUT Type: Cellular/PCS GSM/GPRS/EDGE Phone with Bluetooth, WLAN and RFID	FCC ID:
HCTR1311FR20-1	December 06, 2013		ZNFD955



1. GENERAL INFORMATION

Applicant: LG Electronics MobileComm U.S.A., Inc.

Address: 1000 Sylvan Avenue, Englewood Cliffs NJ 07632

FCC ID: ZNFD955

EUT: Cellular/PCS GSM/GPRS/EDGE Phone with Bluetooth, WLAN and RFID

Model name(s): LG-D955

Additional Model LGD955, D955

name(s):

Date of Test: November 21, 2013 ~ November 25, 2013

Place of Tests: HCT Co., Ltd.

74, Seoicheon-ro 578beon-gil, Majang-myeon, Icheon-si, Gyeonggi-do, Korea

(IC Recognition No.: 5944A-3)

2. EUT DESCRIPTION

Product	Cellular/PCS GSM/GPRS/EDGE Phone with Bluetooth, WLAN and RFID
FCC Model Name	LG-D955
Additional FCC Model Name	LGD955, D955
Power Supply	DC 3.8 V
Battery Type	Li-ion Battery(Standard)
Frequency of Operation	13.560049 MHz
Transmit Power	10.20 dBuV/m
Modulation Type	ASK
Antenna Specification	Manufacturer: IMTECH
	Antenna type: FPCB Antenna

FCC PT.15.225 TEST REPORT	FCC CERTIFICATION REPORT		www.hct.co.kr
Test Report No.	Date of Issue:	EUT Type: Cellular/PCS GSM/GPRS/EDGE Phone with Bluetooth, WLAN and RFID	FCC ID:
HCTR1311FR20-1	December 06, 2013		ZNFD955



3. TEST METHODOLOGY

The measurement procedure described in the American National Standard for Testing Unlicensed Wireless Devices(ANSI C63.10-2009).

3.1 EUT CONFIGURATION

The EUT configuration for testing is installed on RF field strength measurement to meet the Commissions requirement and operating in a manner that intends to maximize its emission characteristics in a continuous normal application.

3.2 EUT EXERCISE

The EUT was operated in the engineering mode to fix the Tx frequency that was for the purpose of the measurements. According to its specifications, the EUT must comply with the requirements of the Section 15.207, 15.209 and 15.225 under the FCC Rules Part 15 Subpart C.

3.3 GENERAL TEST PROCEDURES

Conducted Emissions

The EUT is placed on the turntable, which is 0.8 m above ground plane. According to the requirements in Section 6.2 of ANSI C63.10. (Version :2009) Conducted emissions from the EUT measured in the frequency range between 0.15 MHz and 30MHz using CISPR Quasi-peak and average detector modes.

Radiated Emissions

The EUT is placed on a turn table, which is 0.8 m above ground plane. The turntable shall rotate 360 degrees to determine the position of maximum emission level. EUT is set 3 m away from the receiving antenna, which varied from 1 m to 4 m to find out the highest emission. And also, each emission was to be maximized by changing the polarization of receiving antenna both horizontal and vertical. In order to find out the max. emission, the relative positions of this hand-held transmitter (EUT) was rotated through three orthogonal axes according to the requirements in Section 6.3 of ANSI C63.10. (Version: 2009).

3.4 DESCRIPTION OF TEST MODES

The EUT has been tested under operating condition. Test program used to control the EUT for staying in continuous transmitting and receiving mode is programmed.

FCC PT.15.225 TEST REPORT	FCC CERTIFICATION REPORT		www.hct.co.kr
Test Report No.	Date of Issue:	EUT Type: Cellular/PCS GSM/GPRS/EDGE Phone with Bluetooth, WLAN and RFID	FCC ID:
HCTR1311FR20-1	December 06, 2013		ZNFD955



3.5 STANDARDS

The following tests were conducted on a sample of the equipment for the purpose of demonstrating compliance With

FCC Part 15.Subpart C

Regulation	Measurement standard	Range	
Title 47 of the CFR:2012, Part 15	ANCI CC2 40-2000	42 FF2MI - 42 42 FC7MI -	
Subpart (c), Clause 15.225(a)	ANSI C63.10:2009	13.553MHz to 13.567MHz	
Title 47 of the CFR:2012, Part 15	ANSI C63.10:2009	outside of the 13.110-14.010 MHz band	
Subpart (c), Clause 15.225(d)	ANSI C63.10.2009	outside of the 13.110-14.010 MHz band	
Title 47 of the CFR:2012, Part 15	ANSI C63.10:2009	9kHz to 30MHz	
Subpart (c), Clause 15.209	ANSI C63.10.2009	9KHZ to SUIVIHZ	
Title 47 of the CFR:2012, Part 15	ANSI C63.10:2009	30MHz to 1GHz	
Subpart (c), Clause 15.209	ANSI C65.10.2009		
Title 47 of the CFR:2012, Part 15	ANSI C63.10:2009	150kHz to 30MHz	
Subpart (c), Clause 15.207	ANSI C65.10.2009	I SUKITZ IU SUIVITZ	
Title 47 of the CFR:2012, Part 15	ANSI C63.10:2009	0.01% of nominal	
Subpart (c), Clause 15.225(e)	ANSI C65.10.2009	0.01% of Hominal	
Title 47 of the CFR:2012, Part 15	ANSI C63.10:2009		
Subpart (c), Clause 15.215(c)	ANSI C63. 10.2009	-	

FCC PT.15.225 TEST REPORT		www.hct.co.kr	
Test Report No.	Date of Issue:	EUT Type: Cellular/PCS GSM/GPRS/EDGE Phone with Bluetooth, WLAN and RFID	FCC ID:
HCTR1311FR20-1	December 06, 2013		ZNFD955



4. INSTRUMENT CALIBRATION

The measuring equipment, which was utilized in performing the tests documented herein, has been calibrated in accordance with the manufacturer's recommendations for utilizing calibration equipments, which is traceable to recognized national standards.

5. FACILITIES AND ACCREDITATIONS

5.1 FACILITIES

The 10 m semi anechoic chamber used to collect the Conducted and Radiated data is located at the 74, Seoicheon-ro 578beon-gil, Majang-myeon, Icheon-si, Gyeonggi-do, Korea. Those measurement facilities are constructed in conformance with the requirements of ANSI C63.4. Detailed description of test facilities was submitted to the Commission and accepted dated Sep. 03, 2010 (Registration Number: 90661)

5.2 EQUIPMENT

Radiated emissions are measured with one or more of the following types of Linearly polarized antennas: tuned loop, dipole, bi-conical, log periodic, bi-log, and/or ridged waveguide, horn. Spectrum analyzers with pre-selectors and quasi-peak detectors are used to perform radiated measurements.

Conducted emissions are measured with Line Impedance Stabilization Networks and EMI Test Receivers. Calibrated wideband preamplifiers, coaxial cables, and coaxial attenuators are also used for making measurements.

All receiving equipment conforms to CISPR Publication 16-1, "Radio Interference Measuring Apparatus and Measurement Methods."

6. ANTENNA REQUIREMENTS

According to FCC 47 CFR §15.203:

"An intentional radiator antenna shall be designed to ensure that no antenna other than that furnished by the responsible party can be used with the device. The use of a permanently attached antenna or of an antenna that uses a unique coupling to the intentional radiator shall be considered sufficient to comply with the provisions of this section."

FCC PT.15.225 TEST REPORT	FCC CERTIFICATION REPORT		www.hct.co.kr
Test Report No.	Date of Issue:	EUT Type: Cellular/PCS GSM/GPRS/EDGE Phone with Bluetooth, WLAN and RFID	FCC ID:
HCTR1311FR20-1	December 06, 2013		ZNFD955

^{*} The antennas of this E.U.T are permanently attached.

^{*}The E.U.T Complies with the requirement of §15.203



7. TEST SUMMARY

The results in this report apply only to sample tested

Regulation	Test Type	Range	Result
Title 47 of the CFR:2012, Part 15 Subpart (c), Clause 15.225(a)	Radiated Electric Field Emissions	13.553MHz to 13.567MHz	Pass
Title 47 of the CFR:2012, Part 15 Subpart (c), Clause 15.225(b)	Radiated Electric Field Emissions	13.410MHz to 13.553MHz and 13.567MHz to 13.710MHz	Pass
Title 47 of the CFR:2012, Part 15 Subpart (c), Clause 15.225(c)	Radiated Electric Field Emissions	13.110 MHz to 13.410 MHz and 13.710 MHz to 14.010 MHz	Pass
Title 47 of the CFR:2012, Part 15 Subpart (c), Clause 15.209 (d)	Radiated Electric Field Emissions	9kHz to 30MHz	Pass
Title 47 of the CFR:2012, Part 15 Subpart (c), Clause 15.209	Radiated Electric Field Emissions	30MHz to 1GHz	Pass
Title 47 of the CFR:2012, Part 15 Subpart (c), Clause 15.207	AC power conducted emissions	150kHz to 30MHz	Pass
Title 47 of the CFR:2012, Part 15 Subpart (c), Clause 15.225(e)	Frequency Stability	0.01% of nominal	Pass
Title 47 of the CFR:2012, Part 15 Subpart (c), Clause 15.215(c)	20 dB Bandwidth	-	Pass

FCC PT.15.225 TEST REPORT		FCC CERTIFICATION REPORT			
Test Report No.	Date of Issue:	EUT Type: Cellular/PCS GSM/GPRS/EDGE Phone with Bluetooth, WLAN and RFID	FCC ID:		
HCTR1311FR20-1	December 06, 2013		ZNFD955		



8. RADIATED EMISSION MEASUREMENT

Requirement(s): 15.209, 15.225

Except as provided elsewhere in this paragraph the emissions from an intentional radiator shall not exceed the field strength levels specified in the following table:

Minimum Standard: FCC Part 15.225 / 15.209

Time Tall	Miniman Standard: 1 00 1 art 10:2207 10:203							
Rule Part	Frequency (MHz)	Limit						
	0.009 ~ 0.490	2400/F(kHz)uV/m@300						
	0.490 ~1.705	24000/F(kHz)uV/m@30						
Part 15.209	1.705 ~ 30	30 uV/m@30						
	30 ~ 88	100 ** uV/m@3m						
	88 ~ 216	150 ** uV/m@3m						
	216 ~ 960	200 ** uV/m@3m						
	Above 960	500 uV/m@3m						

^{**} Except as provided in 15.209(g), fundamental emissions from intentional radiators operating under this Section shall not be located in the frequency bands 54-72 MHz, 76-88MHz, 174-216MHz or 470-806MHz. However, operation within these frequency bands is permitted under other sections of this Part, e.g. 15.231 and 15.241.

15.225 Operation within the band 13.110 – 14.010 MHz.

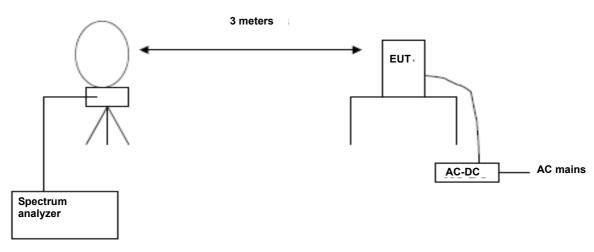
- (a) The field strength of any emissions within the band 13.553-13.567 MHz shall not exceed 15,848 microvolts/meter (= 84 dBuV/m) at 30 meters.
- (b) Within the bands 13.410-13.553 MHz and 13.567-13.710 MHz, the field strength of any emissions shall not exceed 334 microvolts/meter (=50.5dBuV/m) at 30 meters.
- (c) Within the bands 13.110-13.410 MHz and 13.710-14.010 MHz the field strength of any emissions shall not exceed 106 microvolts/meter (=40.5 dBuV/m) at 30 meters.
- (d) The field strength of any emissions appearing outside of the 13.110-14.010 MHz band shall not exceed the general radiated emission limits in § 15.209.
- (e) The frequency tolerance of the carrier signal shall be maintained within +/- 0.01% of the operating frequency over a temperature variation of –20 degrees to +50 degrees C at normal supply voltage, and for a variation in the primary supply voltage from 85% to 115% of the rated supply voltage at a temperature of 20 degrees C. For battery operated equipment, the equipment tests shall be performed using a new battery.
- (f) In the case of radio frequency powered tags designed to operate with a device authorized under this section, the tag may be approved with the device or be considered as a separate device subject to its own authorization. Powered tags approved with a device under a single application shall be labeled with the same identification number as the device.

FCC PT.15.225 TEST REPORT		www.hct.co.kr	
Test Report No.	Date of Issue:	EUT Type: Cellular/PCS GSM/GPRS/EDGE Phone with Bluetooth, WLAN and RFID	FCC ID:
HCTR1311FR20-1	December 06, 2013		ZNFD955



8.1. RADIATED EMISSION 9 kHz - 30 MHz

Test Set-up



Test Procedure

The EUT was placed on a non-conductive table located on a large open test site. The loop antenna was placed at a location 3m from the EUT. Radiated emissions were measured with the loop antenna both parallel and perpendicular to the plane of the EUT loop antenna.

The limit is converted from microvolts/meter to decibel microvolts/meter. Sample Calculation:

Corrected Amplitude = Raw Amplitude(dBµV/m) + ACF(dB) + Cable Loss(dB) - Distance Correction Factor

The spectrum analyzer is set to: Frequency Range = 9 kHz ~ 1GHz

RBW = 9 kHz (9 kHz ~ 30MHz) = 120 kHz (30 MHz ~ 1 GHz)

Trace Mode = max hold Detector Mode = peak / Quasi-peak Sweep time = auto

FCC PT.15.225 TEST REPORT		www.hct.co.kr	
Test Report No.	Date of Issue:	EUT Type: Cellular/PCS GSM/GPRS/EDGE Phone with Bluetooth, WLAN and RFID	FCC ID:
HCTR1311FR20-1	December 06, 2013		ZNFD955



Test Results

13.553 MHz-13.567 MHz								
Frequency	Read Level Ant.Factor+Cable Distance Result Level Limit							
		Loss	Correction					
(MHz)	(dBuV)@3m	(dB/m)	(dB)	(dBuV/m)@30m	(dBuV/m)@30m	(dB)		
13.560049	40.39(H)*	9.81	-40	10.20	84	73.80		
13.560049	35.40(V)*	9.81	-40	5.21	84	78.79		

13.410 MHz-13.553 MHz and 13.567 MHz-13.710 MHz								
Frequency	Read Level Ant.Factor+Cable Distance Result Level Limit							
		Loss	Correction					
(MHz)	(dBuV)@3m	(dB/m)	(dB)	(dBuV/m)@30m	(dBuV/m)@30m	(dB)		
13.553	27.67	9.81	-40	-2.52	50.47	52.99		
13.567	28.67	9.81	-40	-1.52	50.47	51.99		

13.110 MHz – 13.410 MHz and 13.710 MHz-14.010 MHz								
Frequency	Read Level	Ant.Factor+Cable	Distance	Result Level	Limit	Margin		
		Loss	Correction					
(MHz)	(dBuV)@3m	(dB/m)	(dB)	(dBuV/m)@30m	(dBuV/m)@30m	(dB)		
13.2990	10.73	9.81	-40	-19.46	40.51	59.97		
13.7200	11.13	9.81	-40	-19.06	40.51	59.57		

9 kHz -30 MHz								
Frequency	Read Level	Ant.Factor+Cable	Distance	Result Level	Limit	Margin		
		Loss	Correction					
(MHz)	(dBuV)@3m	(dB/m)	(dB)	(dBuV/m)@30m	(dBuV/m)@30m	(dB)		
13.093	12.19	9.81	-40	-18.00	29.54	47.54		
14.410	9.83	9.81	-40	-20.36	29.54	49.9		

FCC PT.15.225 TEST REPORT		www.hct.co.kr	
Test Report No.	Date of Issue:	EUT Type: Cellular/PCS GSM/GPRS/EDGE Phone with Bluetooth, WLAN and RFID	FCC ID:
HCTR1311FR20-1	December 06, 2013		ZNFD955



Note:

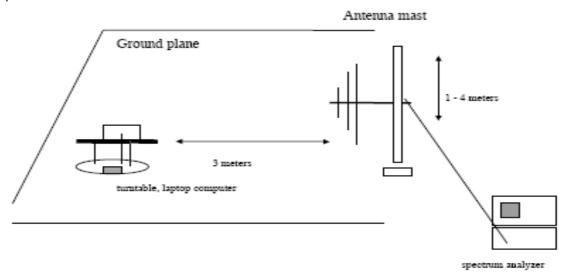
- Distance Correction Below 30MHz = 40log(3m/30m) = 40 dB
 Measurement Distance : 3 m (Below 30 MHz)
- 2. Factor = Antenna Factor + Cable Loss
- 3. Result Level = Read Level + Factor + Distance Correction
- 4. Margin = Limit Result Level
- 5. $(H)^*$ and $(V)^*$ mean antenna polarization.
- 6. Worst case of operating mode is type A, analog mode and 106 kbps.

FCC PT.15.225 TEST REPORT		www.hct.co.kr	
Test Report No.	Date of Issue:	EUT Type: Cellular/PCS GSM/GPRS/EDGE Phone with Bluetooth, WLAN and RFID	FCC ID:
HCTR1311FR20-1	December 06, 2013		ZNFD955



8.2. RADIATED EMISSION 30 MHz - 1000 MHz

Test Set-up



Test Procedures: Radiated emissions were measured according to ANSI C63.10.

The EUT was set to transmit at the highest output power.

The EUT was set 3 meter away from the measuring antenna.

Frequency	Reading	Ant. factor	Cable loss	Ant. POL	Total	Limit	Margin
MHz	dΒμV	dB /m	dB	(H/V)	dB <i>μ</i> V/m	dB <i>μ</i> V/m	dB
36.74	21.09	12.5	0.5	V	34.09	40.0	5.91
36.57	23.42	12.5	0.5	Н	36.42	40.0	3.58
41.09	20.14	13.1	0.6	Н	33.82	40.0	6.18
43.24	21.26	13.3	0.6	V	35.12	40.0	4.88
73.26	23.45	11.0	0.9	Н	35.28	40.0	4.72
142.57	24.72	12.7	1.2	Н	38.59	43.5	4.91

Remark

- 1. Result Level = Read Level + (Antenna Factor+ Cable Loss)
- 2. Margin = Limit Result Level

FCC PT.15.225 TEST REPORT		www.hct.co.kr	
Test Report No.	Date of Issue:	EUT Type: Cellular/PCS GSM/GPRS/EDGE Phone with Bluetooth, WLAN and RFID	FCC ID:
HCTR1311FR20-1	December 06, 2013		ZNFD955



9. EMISSION BANDWIDTH PLOT.

Requirement(s):

Test Set-up: The EUT was connected to a spectrum analyzer.

Test Procedure: The 20 dB bandwidth was measured by using a spectrum analyzer.



FCC PT.15.225 TEST REPORT		www.hct.co.kr	
Test Report No.	Date of Issue:	EUT Type: Cellular/PCS GSM/GPRS/EDGE Phone with Bluetooth, WLAN and RFID	FCC ID:
HCTR1311FR20-1	December 06, 2013		ZNFD955



10. FREQUENCY TOLERANCE

Procedure: Part 15.225, ANSI 63.10

If required, the operating or transmitting frequency of an intentional radiator should be measured in accordance with the following procedure to ensure that the device operates outside certain precluded frequency bands and within the frequency range. No modulation needs to be supplied to the intentional radiator during these tests, unless modulation is required to produce an output, e.g., single-sideband suppressed carrier transmitters.

The frequency stability of the transmitter is measured by:

- a) Temperature: The temperature is varied from -20°C to + 50°C using an environmental chamber.
- b) For battery operated equipment, the equipment tests shall be performed using a new battery.

The frequency tolerance of the carrier signal shall be maintained within +/- 0.01% of the operating frequency.

Measurement Result:

VOLTAGE (%)	POWER	Temperature (°C)	Frequency (MHz)	Frequency Error (Hz)
100%		-20	13.560201	152
100%		-10	13.560167	118
100%		0	13.560113	64
100%	3.8 V	10	13.560070	21
100%	3.6 V	20	13.560049	0
100%		30	13.560077	28
100%		40	13.560123	74
100%		50	13.560172	123
115%	4.37	20	13.560053	4
Batt. Endpoint	3.50	20	13.560060	11

FCC PT.15.225 TEST REPORT		www.hct.co.kr	
Test Report No.	Date of Issue:	EUT Type: Cellular/PCS GSM/GPRS/EDGE Phone with Bluetooth, WLAN and RFID	FCC ID:
HCTR1311FR20-1	December 06, 2013		ZNFD955



11. POWERLINE CONDUCTE EMISSIONS

LIMIT

For an intentional radiator which is designed to be connected to the public utility (AC) power line, the radio frequency voltage that is conducted back onto the AC power line on any frequency or frequencies within the band 150 kHz to 30 MHz shall not exceed 250 microvolt (The limit decreases linearly with the logarithm of the frequency in the range 0.15 MHz to 0.50 MHz). The limits at specific frequency range is listed as follows:

Francisco Donne (MILE)	Limits	(dBµV)
Frequency Range (MHz)	Quasi-peak	Average
0.15 to 0.50	66 to 56	56 to 46
0.50 to 5	56	46
5 to 30	60	50

Compliance with this provision shall be based on the measurement of the radio frequency voltage between each power line (LINE and NEUTRAL) and ground at the power terminals.

Test Configuration

See test photographs attached in Appendix 1 for the actual connections between EUT and support equipment.

TEST PROCEDURE

- 1. The EUT is placed on a wooden table 80 cm above the reference ground plane.
- 2. The EUT is connected via LISN to a test power supply.
- 3. The measurement results are obtained as described below:
- 4. Detectors Quasi Peak and Average Detector.

FCC PT.15.225 TEST REPORT		FCC CERTIFICATION REPORT			
Test Report No.	Date of Issue:	EUT Type: Cellular/PCS GSM/GPRS/EDGE Phone with Bluetooth, WLAN and RFID	FCC ID:		
HCTR1311FR20-1	December 06, 2013		ZNFD955		



Test Plots

Unterminate the Antenna

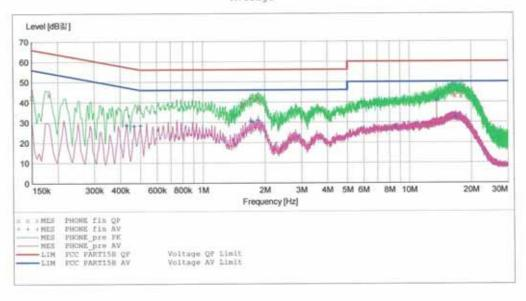
Conducted Emissions (Line 1)

HCT

EMC

LG-D955 EUT: Manufacturer: LG Operating Condition: NFC MODE SHIELD ROOM Test Site: JS LEE Operator: Test Specification: FCC PART15B Comment: H(UNTERMINATED) Start of Test: 2013-11-16 / 11:38:56오전

SCAN TABLE: "FCC CLASS B(H)"
Short Description: FCC CLASS B(H)
Start Stop Step Detector M IF Detector Meas. Transducer Frequency Frequency Width Time Bandw. 150.0 kHz 500.0 kHz 4.0 kHz 10.0 ms 9 kHz None MaxPeak Average 10.0 ms 9 kHz None 500.0 kHz 5.0 MHz 4.0 kHz MaxPeak Average 10.0 ms 9 kHz 30.0 MHz 4.0 kHz MaxPeak None 5.0 MHz Average



MEASUREMENT RESULT: "PHONE fin QP"

2013-11-16	11:41오전					
Frequency MH		Transd dB	Limit dB割	Margin dB	Line	PE
0.15000	1 42.50	9.8	66	23.5		
0.18200	1 43.80	9.8	64	20.5		
0.49000	1 37.20	9.8	56	19.0		
1.56800	0 39.00	9.9	56	17.0		
1.71200	0 41.50	9.9	56	14.5		
1.85600	0 42.10	9.9	56	13.9		
16.31600	0 43.80	10.8	60	16.2		
16.64800	0 43.20	10.8	60	16.8		
17.79200		10.9	60	17.0		

Page 1/2 2013-11-16 11:41오전 HCT EMC LAB

FCC PT.15.225 TEST REPORT		FCC CERTIFICATION REPORT			
Test Report No.	Date of Issue:	EUT Type: Cellular/PCS GSM/GPRS/EDGE Phone with Bluetooth, WLAN and RFID	FCC ID:		
HCTR1311FR20-1	December 06, 2013		ZNFD955		



MEASUREMENT RESULT: "PHONE_fin AV"

2013-11-16	11:41오전					
Frequenc MH		Transd dB	Limit dB智	Margin dB	Line	PE
0.43000	1 28.60	9.8	47	18.6		
0.46600	1 28.10	9.8	47	18.5		
0.50000	0 28.40	9.8	46	17.6		-
1.71200	0 30.60	9.9	46	15.4		
1.75200	0 30.20	9.9	46	15.8		
1.85600	0 31.00	9.9	46	15.0		
8.58400	0 27.50	10.4	50	22.5		
13.56000	0 40.60	10.7	50	9.4		
16.85600	0 32.60	10.8	50	17.4		

Page 2/2 2013-11-16 11:41오전 HCT EMC LAB

FCC PT.15.225 TEST REPORT		FCC CERTIFICATION REPORT		
Test Report No.	Date of Issue:	EUT Type: Cellular/PCS GSM/GPRS/EDGE Phone with Bluetooth, WLAN and RFID	FCC ID:	
HCTR1311FR20-1	December 06, 2013		ZNFD955	



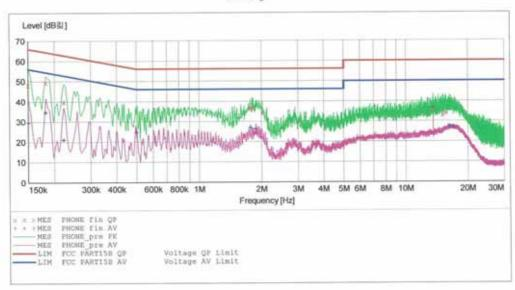
Conducted Emissions (Line 2)

HCT

EMC

EUT: LG-D955 Manufacturer: LG Operating Condition: NFC MODE Test Site: SHIELD ROOM Operator: JS LEE
Test Specification: FCC PART15B
Comment: N(UNTERMINATED)
Start of Test: 2013-11-16 / 11:35:06오전

SCAN TABLE: "FCC CLASS B(N)"
Short Description: FCC CLASS B(N)
Start Stop Step Detector Me IF Bandw. Detector Meas. Transducer Frequency Frequency Width 150.0 kHz 500.0 kHz 4.0 kHz Time MaxPeak 10.0 ms 9 kHz None Average 4.0 kHz MaxPeak 10.0 ms 9 kHz None 500.0 kHz 5.0 MHz Average 5.0 MHz 30.0 MHz 4.0 kHz MaxPeak 10.0 ms 9 kHz None Average



MEASUREMENT RESULT: "PHONE fin QP"

2013-11-16	11:37오전					
Frequency MH:	y Level	Transd dB	Limit dB 副	Margin dB	Line	PE
0.15000	1 48.30	10.0	66	17.7	200	
0.18200	1 49.60	10.0	64	14.8		
0.22200	39.80	10.0	63	22.9		
1.77200	36.50	10.1	56	19.5		
1.80800	37.00	10.1	56	19.0		$- \cdot - \cdot -$
2.02000	34.20	10.1	56	21.8	-	
13.56400	35.80	10.9	60	24.2		
15,04800	33.20	11.0	60	26.8		
15.58800	0 34.10	11.1	60	25.9		

Page 1/2 2013-11-16 11:37 오전 HCT EMC LAB

FCC PT.15.225 TEST REPORT		www.hct.co.kr	
Test Report No.	Date of Issue:	EUT Type: Cellular/PCS GSM/GPRS/EDGE Phone with Bluetooth, WLAN and RFID	FCC ID:
HCTR1311FR20-1	December 06, 2013		ZNFD955



MEASUREMENT RESULT: "PHONE_fin AV"

2013-11-16	11:37오전					
Frequenc MH		Transd dB	Limit dB召	Margin dB	Line	PE
0.15000	1 29.50	10.0	56	26.5		-
0.18200	1 34.70	10.0	54	19.7		
0.22200	1 21.00	10.0	53	31.7		
0.50000	0 24.80	10.0	4.6	21.2		-
1,77200	0 27,00	10.1	46	19.0	-	
1.87600	0 26.40	10.1	4.6	19.6		A 14 (m)
13.56000	0 36.10	10.9	50	13.9	-	
16.32400	0 27.00	11.1	50	23.0		
17.00000	0 26.90	11.1	50	23.1		

Page 2/2 2013-11-16 11:37.오전 HCT EMC LAB

FCC PT.15.225 TEST REPORT		FCC CERTIFICATION REPORT			
Test Report No.	Date of Issue:	EUT Type: Cellular/PCS GSM/GPRS/EDGE Phone with Bluetooth, WLAN and RFID	FCC ID:		
HCTR1311FR20-1	December 06, 2013		ZNFD955		



Terminate the Antenna

Conducted Emissions (Line 1)

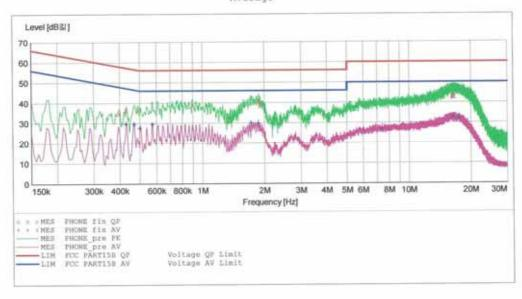
HCT

EMC

LG-D955 EUT: Manufacturer: LG Operating Condition: NFC MODE Test Site: SHIELD ROOM Operator: JS LEE Test Specification: FCC PART15B Comment:

H(TERMINATED) 2013-11-16 / 11:43:41오전 Start of Test:

SCAN TABLE: "FCC CLASS B(H)"
Short Description: FCC
Start Stop Step FCC CLASS B(H) IF Transducer Detector Meas. Bandw. Frequency Frequency Width 150.0 kHz 500.0 kHz 4.0 kHz Time 10.0 ms 9 kHz None MaxPeak Average 10.0 ms 9 kHz None 500.0 kHz 5.0 MHz 4.0 kHz MaxPeak Average 10.0 ms 9 kHz None 5.0 MHz 30.0 MHz 4.0 kHz MaxPeak Average



MEASUREMENT RESULT: "PHONE fin QP"

2013-11-16 11	:46오전					
Frequency MHz	Level dB%	Transd dB	Limit dB製	Margin dB	Line	PE
0.398001	34.90	9.8	58	23.0		
0.430001	36.40	9.8	57	20.8		
0.490001	36.20	9.8	56	20.0		
0.896000	39.00	9.8	56	17.0		
1.872000	40.90	9.9	56	15.1		
1,904000	39.00	9.9	56	17.0		
16.152000	42.50	10.8	60	17.5		
16.276000	43.20	10.8	60	16.8		
16,640000	42.80	10.8	60	17.2		

Page 1/2 2013-11-16 11:46오전 HCT EMC LAB

FCC PT.15.225 TEST REPORT		FCC CERTIFICATION REPORT			
Test Report No.	Date of Issue:	EUT Type: Cellular/PCS GSM/GPRS/EDGE Phone with Bluetooth, WLAN and RFID	FCC ID:		
HCTR1311FR20-1	December 06, 2013		ZNFD955		



MEASUREMENT RESULT: "PHONE_fin AV"

2013-11-16 11		Towned	Limit	Margin	Line	PE
Frequency MHz	Level dB裂	Transd dB	dB 🚮	dB	DATE:	
0.430001	29.50	9.8	47	17.7		10.00.00
0.470001	29.40	9.8	47	17.1		
0.500000	27.60	9.8	46	18.4		
0.576000	29.60	9.8	46	16.4		
1.724000	29.90	9.9	46	16.1		
1.868000	29.70	9.9	46	16.3		
7.408000	26.70	10.3	50	23.3		00.00
16,420000	32.60	10.8	50	17.4		-
17.488000	32.00	10.8	50	18.0	0.00	

Page 2/2 2013-11-16 11:46오전 HCT EMC LAB

FCC PT.15.225 TEST REPORT		FCC CERTIFICATION REPORT			
Test Report No.	Date of Issue:	EUT Type: Cellular/PCS GSM/GPRS/EDGE Phone with Bluetooth, WLAN and RFID	FCC ID:		
HCTR1311FR20-1	December 06, 2013		ZNFD955		



Conducted Emissions (Line 2)

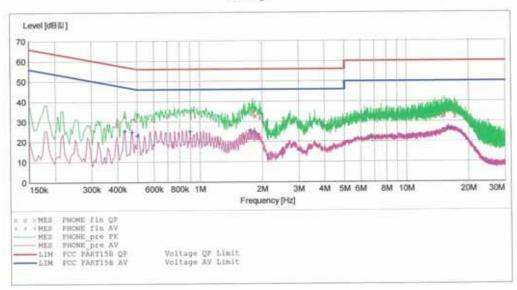
HCT

EMC

EUT: LG-D955 Manufacturer: LG Operating Condition: NFC MODE SHIELD ROOM Test Site: Operator: JS LEE
Test Specification: FCC PART15B
Comment: N(TERMINATED)

Comment: Start of Test: 2013-11-16 / 11:47:25오전

SCAN TABLE: "FCC CLASS B(N)"
Short Description: FCC CLASS B(N)
Start Stop Step Detector Mo IF Transducer Detector Meas. Bandw. Frequency Frequency Width 150.0 kHz 500.0 kHz 4.0 kHz Time MaxPeak 10.0 ms 9 kHz Average 4.0 kHz MaxPeak 10.0 ms 9 kHz None 500.0 kHz 5.0 MHz Average 10.0 ms 9 kHz 5.0 MHz 30.0 MHz 4.0 kHz MaxPeak None Average



MEASUREMENT RESULT: "PHONE fin QP"

2013-11-16 11	:50오전					
Frequency MHz	Level dB製	Transd dB	Limit dB名	Margin dB	Line	PE
0.398001	28.70	10.0	58	29.2		
0.434001	33.00	10.0	57	24.2		
0.490001	31.00	10.0	56	25.1	200	
1.800000	35.20	10.1	56	20.8		$(1,0,0) \in \mathbb{R}^n$
1.848000	33.00	10.1	56	23.0		
1,952000	32,10	10.1	56	23.9		
14.944000	32,60	11.0	60	27.4		
15.260000	33.00	11.1	60	27.0		
17,108000	32,60	11.1	60	27.4		-

Page 1/2 2013-11-16 11:50오전 HCT EMC LAB

FCC PT.15.225 TEST REPORT		FCC CERTIFICATION REPORT			
Test Report No.	Date of Issue:	EUT Type: Cellular/PCS GSM/GPRS/EDGE Phone with Bluetooth, WLAN and RFID	FCC ID:		
HCTR1311FR20-1	December 06, 2013		ZNFD955		



MEASUREMENT RESULT: "PHONE_fin AV"

2013-11-16 1	1:50오전					orman.
Frequency MHz	Level dB%	Transd dB	Limit dB%	Margin dB	Line	PE
0.434001	25.50	10.0	47	21.7		777
0.470001	25.00	10.0	47	21.5		
0.500000	23.00	10.0	46	23.0		
0.900000	25.10	10.0	4.6	20.9		
1.756000	25.60	10.1	46	20.4		
1.836000	25.10	10.1	46	20.9		
6.748000	22.60	10.5	50	27.4		
16.012000	26.30	11.1	50	23.7		
16.596000	26.20	11.1	50	23.8	***	

Page 2/2 2013-11-16 11:50.오전 HCT EMC LAB

FCC PT.15.225 TEST REPORT		FCC CERTIFICATION REPORT			
Test Report No.	Date of Issue:	EUT Type: Cellular/PCS GSM/GPRS/EDGE Phone with Bluetooth, WLAN and RFID	FCC ID:		
HCTR1311FR20-1	December 06, 2013		ZNFD955		



12. LIST OF TEST EQUIPMENT

Manufacturer	Model / Equipment	Calibration Interval	Calibration Due	Serial No.
Rohde & Schwarz	ENV216/ LISN	Annual	02/06/2014	100073
Schwarzbeck	VULB 9160/ TRILOG Antenna	Biennial	12/17/2014	3150
Rohde & Schwarz	ESI 40 / EMI TEST RECEIVER	Annual	04/16/2014	831564103
Agilent	E4440A/ Spectrum Analyzer	Annual	04/25/2014	US45303008
Agilent	N9020A/ SIGNAL ANALYZER	Annual	05/14/2014	MY51110063
HD	MA240/ Antenna Position Tower	N/A	N/A	556
EMCO	1050/ Turn Table	N/A	N/A	114
HD GmbH	HD 100/ Controller	N/A	N/A	13
HD GmbH	KMS 560/ SlideBar	N/A	N/A	12
Rohde & Schwarz	SCU-18/ Signal Conditioning Unit	Annual	09/10/2014	10094
MITEQ	AMF-6B-180265-35-10P / POWER AMP	Annual	04/16/2014	667624
CERNEX	CBL26405040 / POWER AMP	Annual	04/16/2014	19660
Schwarzbeck	BBHA 9120D/ Horn Antenna	Biennial	07/05/2015	1151
Schwarzbeck	BBHA9170 / Horn Antenna(15 GHz ~ 40 GHz)	Biennial	10/30/2014	BBHA9170124
Rohde & Schwarz	FSP / Spectrum Analyzer	Annual	02/08/2014	839117/011
Agilent	E4416A /Power Meter	Annual	10/16/2014	GB41291412
Agilent	E9327A /POWER SENSOR	Annual	04/16/2014	MY4442009
Wainwright Instrument	WHF3.0/18G-10EF / High Pass Filter	Annual	02/08/2014	F6
Wainwright Instrument	WHNX6.0/26.5G-6SS / High Pass Filter	Annual	04/16/2014	1
Wainwright Instrument	WHNX7.0/18G-8SS / High Pass Filter	Annual	04/16/2014	29
Wainwright Instrument	WRCJ2400/2483.5-2370/2520-60/14SS / Band Reject Filter	Annual	03/19/2014	1
Hewlett Packard	11636B/Power Divider	Annual	10/22/2014	11377
Agilent	87300B/Directional Coupler	Annual	12/24/2013	3116A03621
Hewlett Packard	11667B / Power Splitter	Annual	05/29/2014	05001
DIGITAL	EP-3010 /DC POWER SUPPLY	Annual	10/29/2014	3110117
ITECH	IT6720 / DC POWER SUPPLY	Annual	11/05/2014	010002156287001199
TESCOM	TC-3000C / BLUETOOTH TESTER	Annual	04/24/2014	3000C000276
Rohde & Schwarz	CBT / BLUETOOTH TESTER	Annual	04/25/2014	100422
EMCO	6502.LOOP ANTENNA	Biennial	01/11/2014	9009-2536
CERNEX	CBLU1183540 / POWER AMP	Annual	07/24/2014	21691
Agilent	8493C / Attenuator(10 dB)	Annual	07/24/2014	76649
WEINSCHEL	2-3 / Attenuator(3 dB)	Annual	10/28/2014	BR0617

FCC PT.15.225 TEST REPORT		FCC CERTIFICATION REPORT			
Test Report No.	Date of Issue:	EUT Type: Cellular/PCS GSM/GPRS/EDGE Phone with Bluetooth, WLAN and RFID	FCC ID:		
HCTR1311FR20-1	December 06, 2013		ZNFD955		