

HCT CO., LTD.

CERTIFICATE OF COMPLIANCE

FCC Certification(DFS)

Applicant Name:

LG Electronics MobileComm U.S.A., Inc.

Address:

1000 Sylvan Avenue, Englewood Cliffs NJ 07632

Date of Issue:

May 29, 2014

Test Site/Location:

HCT CO., LTD., 74, Seoicheon-ro 578beon-gil, Majang-

myeon, Icheon-si, Gyeonggi-do, Korea

Report No.: HCT-R-1405-F020-1

HCT FRN: 0005866421

: **ZNFD855P** FCC ID

APPLICANT : LG Electronics MobileComm U.S.A., Inc.

FCC Model(s): LG-D855P

Additional FCC Model(s): LG-D855p, D855p, D855p, LGD855p, LGD855p, LG-D855AR, LG-D855ar, LGD855AR, LGD855ar,

D855AR, D855ar

Cellular/PCS GSM/GPRS/EDGE/WCDMA/HSDPA/HSUPA/LTE Phone with Bluetooth, WLAN, NFC **EUT Type:**

802.11a UNII2 Band(9.73 dBm)/ 802.11n 20 MHz BW UNII2 Band(8.45 dBm)/ Max. RF

Output Power: 802.11n 40 MHz BW UNII2 Band(8.42 dBm)/ 802.11ac 20 MHz BW UNII2 Band(8.56 dBm)/

802.11ac 40 MHz BW UNII2 Band(8.28 dBm)/ 802.11ac 80 MHz UNII2 Band(8.79 dBm)

802.11a UNII2e Band(9.27 dBm)/ 802.11n 20 MHz BW UNII2e Band(7.74 dBm)/

802.11n 40 MHz BW UNII2e Band(7.55 dBm)/ 802.11ac 20MHz BW UNII2e Band(8.34 dBm)/ 802.11ac_40 MHz BW_UNII2e Band(7.52 dBm)/ 802.11ac_80 MHz BW_UNII2e Band(8.16 dBm)

Frequency Range: 5260 MHz - 5320 MHz (UNII2 Band)

5500 MHz - 5700 MHz (UNII2e Band)

Modulation type **OFDM**

FCC Classification: Unlicensed National Information Infrastructure (UNII)

FCC Rule Part(s): Part 15.407(DFS)

Engineering Statement:

The measurements shown in this report were made in accordance with the procedures indicated, and the emissions from this equipment were found to be within the limits applicable. I assume full responsibility for the accuracy and completeness of these measurements, and for the qualifications of all persons taking them.

HCT CO., LTD. Certifies that no party to this application has subject to a denial of Federal benefits that includes FCC benefits pursuant to section 5301 of the Anti-Drug Abuse Act of 1998,21 U.S. C.853(a)

Report prepared by

: Kyoung Houn Seo Test engineer of RF Team

: Chang Seok Choi Manager of RF Team

This report only responds to the tested sample and may not be reproduced, except in full, without written approval of the HCT Co., Ltd.

FCC PT.15.407 TEST REPORT		www.hct.co.kr	
Test Report No.	Date of Issue:	EUT Type: Cellular/PCS GSM/GPRS/EDGE/WCDMA/HSDPA/HSUPA/LTE Phone with Bluetooth, WLAN, NFC	FCC ID:
HCT-R-1405-F020-1	May 29, 2014		ZNFD855P



Version

TEST REPORT NO.	DATE	DESCRIPTION
HCT-R-1405-F020	May 21, 2014	- First Approval Report
HCT-R-1405-F020-1 May 29, 2014		- Add the include details identifying WCP on page 4 -Revised the Section 7.6

FCC PT.15.407 TEST REPORT		www.hct.co.kr	
Test Report No.	Date of Issue:	EUT Type: Cellular/PCS GSM/GPRS/EDGE/WCDMA/HSDPA/HSUPA/LTE Phone with Bluetooth, WLAN, NFC	FCC ID:
HCT-R-1405-F020-1	May 29, 2014		ZNFD855P



Table of Contents

1. GENERAL INFORMATION	. 4
2. EUT DESCRIPTION	. 4
3. SCOPE	. 5
4. INSTRUMENT CALIBRATION	. 5
5. FACILITIES AND ACCREDITATIONS	. 5
5.1 FACILITIES	. 5
5.2 EQUIPMENT	. 5
6. SUMMARY OF TEST RESULTS	. 6
7. DESCRIPTION OF DYNAMIC FREQUENCY SELECTION TEST	. 7
7.1 APPLICABILITY	. 7
7.2 REQUIREMENTS	. 7
7.3 DFS DETECTION THRESHOLD VALUES	. 9
7.4 PARAMETERS OF DFS TEST SIGNALS	. 9
7.5 TEST AND MEASUREMENT SYSTEM 1	1 1
7.6 DESCRIPTION OF EUT 1	1 3
7.7 UNII2 TEST RESULT 1	I 4
7.8 UNII2e TEST RESULT	2 0
8. LIST OF TEST EQUIPMENT	2 4

FCC PT.15.407 TEST REPORT		www.hct.co.kr	
Test Report No.	Date of Issue:	EUT Type: Cellular/PCS GSM/GPRS/EDGE/WCDMA/HSDPA/HSUPA/LTE Phone with Bluetooth, WLAN, NFC	FCC ID:
HCT-R-1405-F020-1	May 29, 2014		ZNFD855P



1. GENERAL INFORMATION

Applicant: LG Electronics MobileComm U.S.A., Inc.

Address: 1000 Sylvan Avenue, Englewood Cliffs NJ 07632

FCC ID: ZNFD855P

EUT Type: Cellular/PCS GSM/GPRS/EDGE/WCDMA/HSDPA/HSUPA/LTE Phone with Bluetooth, WLAN,

NFC

Model name(s): LG-D855P

Additional Model name(s): LG-D855p, D855p, D855p, LGD855p, LGD855p, LG-D855AR, LG-D855ar, LGD855AR,

LGD855ar, D855AR, D855ar

Date(s) of Tests: April 09, 2014 ~ May 19, 2014

Place of Tests: HCT Co., Ltd.

74, Seoicheon-ro 578beon-gil, Majang-myeon, Icheon-si, Gyeonggi-do, Korea.

(IC Recognition No.: 5944A-3)

2. EUT DESCRIPTION

EUT Type	Cellular/PCS GSM/GPRS/EDGE/WCDMA/HSDPA/HSUPA/LTE Phone with Bluetooth, WLAN,		
	NFC		
Model Name	LG-D855P		
Additional Model Name	LG-D855p, D855P, D855p, LGD855P, LGD855p, LG-D855AR, LG-D855ar, LGD855AR, LGD855AR, LGD855AR, D855ar		
Power Supply	DC 3.8 V		
Battery type	Li-ion Battery(Standard)		
Frequency Range	5260 MHz - 5320 MHz (UNII2 Band)_20 MHz BW 5500 MHz - 5700 MHz (UNII2e Band)_20 MHz BW where)Not supported 5600 MHz - 5650 MHz 5500 MHz - 5700 MHz (UNII2e Band)_802.11ac where)Not supported 5600 MHz - 5650 MHz		
Max. RF Output Power:	802.11a_UNII2 Band(9.73 dBm)/ 802.11n_20 MHz BW_UNII2 Band(8.45 dBm)/ 802.11n_40 MHz BW_UNII2 Band(8.42 dBm)/ 802.11ac_20 MHz BW_UNII2 Band(8.56 dBm)/ 802.11ac_40 MHz BW_UNII2 Band(8.28 dBm)/ 802.11ac_80 MHz_UNII2 Band(8.79 dBm) 802.11a_UNII2e Band(9.27 dBm)/ 802.11n_20 MHz BW_UNII2e Band(7.74 dBm)/ 802.11n_40 MHz BW_UNII2e Band(7.55 dBm)/ 802.11ac_20MHz BW_UNII2e Band(8.34 dBm)/ 802.11ac_40 MHz BW_UNII2e Band(7.52 dBm)/ 802.11ac_80 MHz BW_UNII2e Band(8.16 dBm)		
Modulation Type	OFDM		
Antenna Specification	Manufacturer: AT&C Co.LTD		
	Antenna type: FPCB Antenna		
	Peak Gain : -0.13 dBi (5470 ~ 5725 MHz) -1.55 dBi (5250 ~ 5350 MHz)		
Wireless Charger Pad	FCC ID: BEJWCP300 Manufacturer: LG Electronics USA		

Note: All test performed with the battery cover already incorporate the NFC antenna and Wireless charging capability.

FCC PT.15.407 TEST REPORT		www.hct.co.kr	
Test Report No.	Date of Issue:	EUT Type: Cellular/PCS GSM/GPRS/EDGE/WCDMA/HSDPA/HSUPA/LTE Phone with Bluetooth, WLAN, NFC	FCC ID:
HCT-R-1405-F020-1	May 29, 2014		ZNFD855P



3. SCOPE

This report has been prepared to demonstrate compliance with the requirements for Dynamic Frequency Selection(DFS) as stated in FCC 06-96. Testing was performed LG-D855P in accordance with the measurement procedure described in Appendix B of FCC 06-96. As of July 20, 2007 all devices operating in the UNII-II Band and /or the UNII-III Bands must comply with the DFS requirements. As the EUT does not have radar detection capability it was evaluated as a Client Only Device.

4. INSTRUMENT CALIBRATION

The measuring equipment, which was utilized in performing the tests documented herein, has been calibrated in accordance with the manufacturer's recommendations for utilizing calibration equipments, which is traceable to recognized national standards.

5. FACILITIES AND ACCREDITATIONS

5.1 FACILITIES

The SAC(Semi-Anechoic Chamber) and conducted measurement facility used to collect the radiated data are located at the 74, Seoicheon-ro 578beon-gil, Majang-myeon, Icheon-si, Gyeonggi-do, Korea The site is constructed in conformance with the requirements of ANSI C63.4. (Version :2003) and CISPR Publication 22. Detailed description of test facility was submitted to the Commission and accepted dated February 28, 2014 (Registration Number: 90661)

5.2 EQUIPMENT

Radiated emissions are measured with one or more of the following types of Linearly polarized antennas: tuned dipole, bi-conical, log periodic, bi-log, and/or ridged waveguide, horn. Spectrum analyzers with pre-selectors and quasi-peak detectors are used to perform radiated measurements. Conducted emissions are measured with Line Impedance Stabilization Networks and EMI Test Receivers. Calibrated wideband preamplifiers, coaxial cables, and coaxial attenuators are also used for making measurements.

All receiving equipment conforms to CISPR Publication 16-1, "Radio Interference Measuring Apparatus and Measurement Methods."

FCC PT.15.407 TEST REPORT		www.hct.co.kr	
Test Report No.	Date of Issue:	EUT Type: Cellular/PCS GSM/GPRS/EDGE/WCDMA/HSDPA/HSUPA/LTE Phone with Bluetooth, WLAN, NFC	FCC ID:
HCT-R-1405-F020-1	May 29, 2014		ZNFD855P



6. SUMMARY OF TEST RESULTS

Ban	nd	Parameter	Limit	Result
UNII2		Channel Move Time	10 seconds	PASS
		Channel Closing Transmission Time	200 ms + aggregate of 60 ms over remaining 10 second period	PASS
		Non-occupancy Period	30 minutes	PASS
		Channel Move Time	10 seconds	PASS
UNII2e	Channel Closing Transmission Time	200 ms + aggregate of 60 ms over remaining 10 second period	PASS	
		Non-occupancy Period	30 minutes	PASS

FCC PT.15.407 TEST REPORT		www.hct.co.kr	
Test Report No.	Date of Issue:	EUT Type: Cellular/PCS GSM/GPRS/EDGE/WCDMA/HSDPA/HSUPA/LTE Phone with Bluetooth, WLAN, NFC	FCC ID:
HCT-R-1405-F020-1	May 29, 2014		ZNFD855P



7. DESCRIPTION OF DYNAMIC FREQUENCY SELECTION TEST

7.1 APPLICABILITY

The following table from FCC 06-96 lists the applicable requirements for the DFS testing. The device evaluated in this report is considered a client device without radar detection capability.

	Operation Mode			
Requirement	Master	Client Without Radar	Client With Radar	
		Detection	Detection	
Non-Occupancy Period	Yes	Not required	Yes	
DFS Detection Threshold	Yes	Not required	Yes	
Channel Availability Check Time	Yes	Not required	Not required	
Uniform Spreading	Yes	Not required	Not required	
U-NII Detection Bandwidth	Yes	Not required	Yes	

Table 1-1. DFS Applicability

	Operation Mode			
Requirement	Master	Client Without Radar	Client With Radar	
		Detection	Detection	
DFS Detection Threshold	Yes	Not required	Yes	
Channel Closing Transmission Time	Yes	Yes	Yes	
Channel Move Time	Yes	Yes	Yes	
U-NII Detection Bandwidth	Yes	Not required	Yes	

Table 1-2. DFS Applicability During Normal Operation

7.2 REQUIREMENTS

Per FCC 06-96 the following are the requirements for Client Devices:

- a) A Client Device will not transmit before having received appropriate control signals from a Master Device.
- b) A Client Device will stop all its transmissions whenever instructed by a Master Device to which it is associated and will meet the Channel Move Time and Channel Closing Transmission Time requirements.
 - The Client Device will not resume any transmissions until it has again received control signals from a Master Device.
- c) If a Client Device is performing In-Service Monitoring and detects a Radar Waveform

FCC PT.15.407 TEST REPORT		FCC CERTIFICATION REPORT	www.hct.co.kr
Test Report No.	Date of Issue:	EUT Type: Cellular/PCS GSM/GPRS/EDGE/WCDMA/HSDPA/HSUPA/LTE Phone with Bluetooth, WLAN, NFC	FCC ID:
HCT-R-1405-F020-1	May 29, 2014		ZNFD855P



- above the DFS Detection Threshold, it will inform the Master Device. This is equivalent to the Master Device detecting the Radar Waveform and d) through f) of section 5.1.1 apply.
- d) Irrespective of Client Device or Master Device detection the Channel Move Time and Channel Closing Transmission Time requirements remain the same.

Channel Move Time and Channel Closing Transmission Time requirements are listed following table.

Parameter	Value
Non-occupancy period	Minimum 30 minutes
Channel Availability Check Time	60 seconds
Channel Move Time	10 seconds
Channel Wove Time	See Note 1.
	200 milliseconds + an
Channel Clasing Transmission Time	Aggregate of 60 milliseconds over
Channel Closing Transmission Time	Remaining 10 second period. See Notes
	1 and 2.
	Minimum 80 % of the U-NII
U-NII Detection Bandwidth	99 % transmission
	Power bandwidth. See Note 3.

Note 1: The instant that the Channel Move Time and the Channel Closing Transmission Time begins is as follows:

- \bullet For the Short Pulse Radar Test Signals this instant is the end of the Burst.
- For the Frequency Hopping radar Test Signal, this instant is the end of the last radar Burst generated.
- For the Long Pulse Radar Test Signal this instant is the end of the 12 second period defining the Radar Waveform.

Note 2: The Channel Closing Transmission Time is comprised of 200 milliseconds starting at

the begging of the Channel Move Time plus any additional intermittent control signals required to facilitate a Channel move (an aggregate of 60 milliseconds) during the remainder of the 10 second period. The aggregate duration of control signals will not count quiet periods in between transmissions.

Note 3: During the U-NII Detection Bandwidth detection test, Radar type 1 is used and for each

frequency step the minimum percentage of detection is 90 percent. Measurements are performed with no data traffic.

Table 1-3: DFS Response requirements

FCC PT.15.407 TEST REPORT		FCC CERTIFICATION REPORT	www.hct.co.kr
Test Report No.	Date of Issue:	EUT Type: Cellular/PCS GSM/GPRS/EDGE/WCDMA/HSDPA/HSUPA/LTE Phone with Bluetooth, WLAN, NFC	FCC ID:
HCT-R-1405-F020-1	May 29, 2014		ZNFD855P



7.3 DFS DETECTION THRESHOLD VALUES

The DFS detection thresholds are defined for Master devices and Client Devices with In-service monitoring. These detection thresholds are listed in the following table.

Maximum Transmit Power	Value (See Notes 1 and 2)
≥ 200 milliwatt	-64 dBm
< 200 milliwatt	-62 dBm

Note 1: This is the level at the input of the receiver assuming a 0 dBi receive antenna.

Note 2: Throughout these test procedures an additional 1 dB has been added to the amplitude of the test transmission waveforms to account for variations in measurement equipment. This will

ensure that the test signal is at or above the detection threshold level to trigger a DFS response.

Table 1-4: Detection Thresholds for Master Devices and Client Devices with Radar Detection

7.4 PARAMETERS OF DFS TEST SIGNALS

As the EUT is a Client Device with no Radar Detection only one type radar pulse is required for the testing. Radar Pulse type 1 was used in the evaluation of the Client device for the purpose of measuring the Channel Move Time and the Channel Closing Transmission Time. Table 3-5 lists the parameters for the Short Pulse Radar Waveforms. A plot of the Radar pulse Type 1 used for testing is included in Section 5.0 of this report.

Radar Type	Pulse Width (μsec)	PRI (µsec)	Number Of Pulses	Minimum Percentage of Successful Detection	Minimum Number of Trials
1	1	1428	18	60 %	30
2	1-5	150-230	23-29	60 %	30
3	6-10	200-500	16-18	60 %	30
4	11-20	200-500	12-16	60 %	30
Aggregate (Rada	ar Types 1-4)		80 %	120	

Table 1-5: Parameters for Short Pulse Radar Waveforms

FCC PT.15.407 TEST REPORT		FCC CERTIFICATION REPORT	www.hct.co.kr
Test Report No.	Date of Issue:	EUT Type: Cellular/PCS GSM/GPRS/EDGE/WCDMA/HSDPA/HSUPA/LTE Phone with Bluetooth, WLAN, NFC	FCC ID:
HCT-R-1405-F020-1	May 29, 2014		ZNFD855P



Radar Type	Pulse Width (µsec)	Chirp Width (MHz)	PRI (µsec)	Number Of Pulses Per Burst	Number Of Burst	Minimum Percentage of Successful Detection	Minimum Number of Trials
5	50 - 100	5 - 20	5 - 20	1 - 3	8 - 20	60 %	30
Table 1-6. Parameters for Long Pulse Radar Waveforms							

		(µsec)		Нор	(kHz)	(msec)	Detection	Trials
6 1 333 9 0.333 300 70 %	6	1	333	9	0.333	300	70 %	30

Table 1-7. Parameters for Long Pulse Radar Waveforms

FCC PT.15.407 TEST REPORT		FCC CERTIFICATION REPORT	www.hct.co.kr
Test Report No.	Date of Issue:	EUT Type: Cellular/PCS GSM/GPRS/EDGE/WCDMA/HSDPA/HSUPA/LTE Phone with Bluetooth, WLAN, NFC	FCC ID:
HCT-R-1405-F020-1	May 29, 2014		ZNFD855P



7.5 TEST AND MEASUREMENT SYSTEM

General Test Setup Procedure:

- 1. Connect FCC approved Master AP to a network, via wired Ethernet, that allows connection to an FTP server.
- 2. Associate the EUT with the Master AP.
- 3. Launch the FTP application on the EUT.
- 4. Connect to the FTP server application to the FTP server hosting the file
- 5. Initiate an FTP download of the file from the host.
- 6. Monitor the channel loading during transfer.
- 7. Reduce the maximum allowed data rate for the Master AP, using the AP's GUI interface.
- 8. Repeat steps 5-7 until the channel loading is as close to 20 % as possible.
- 9. Record the data rate setting on the Master AP and the channel loading.
- 10. While the system is performing an FTP transfer using the settings form item 9 above, perform the Channel Closing Transmission Time and Channel Move Time Measurements as required by FCC 06-96 using a conducted test.

PROCEDURE

The FCC 06-96 describes a radiated test setup and a conducted test setup. A radiated test setup was used for this testing. Figure 3-1 shows the typical test setup. Each one channel selected between 5260 and 5320 MHz, 5500 and 5700 is chosen for the testing.

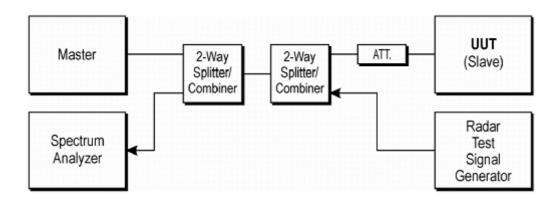


Figure 3-1. Conducted Test Setup for DFS

- 1. The radar pulse generator is setup to provide a pulse at the frequency that the Master and Client are operating. A Type 1 radar pulse with a 1 µs pulse width and a 1428 µs PRI is used for the testing.
- 2. The vector signal generator is adjusted to provide the radar burst (18 pulses) at a level of approximately -62 dBm at the antenna of the Master device.

FCC PT.15.407 TEST REPORT		FCC CERTIFICATION REPORT	www.hct.co.kr
Test Report No.	Date of Issue:	EUT Type: Cellular/PCS GSM/GPRS/EDGE/WCDMA/HSDPA/HSUPA/LTE Phone with Bluetooth, WLAN, NFC	FCC ID:
HCT-R-1405-F020-1	May 29, 2014		ZNFD855P



- 3. The Client Device (EUT) is set up per the diagram in Figure 3-1 and communications between the Master device and the Client is established.
- 4. The MPEG file specified by the FCC ("6½ Magic Hours") is streamed from the "file computer" through the Master to the Slave Device and played in full motion video using Media Player Classic Ver.6.4.8.6 in order to properly load the network.
- 5. The real time spectrum analyzer is set to record about 15 sec window to any transmissions occurring up to and after 10 sec.
- 6. The system is again setup and the monitoring time is shortened in order to capture the Channel Closing Transmission Time. This time is measured to insure that the Client ceases transmission within 200 ms and the aggregate of emissions occurring after 200 ms up to 10 sec do not exceed 60 ms.

(Note: the channel may be different since the Master and Client have changed channels due to the detection of the initial radar pulse.)

7. After the initial radar burst the channel is monitored for 30 minutes to insure no transmissions or beacons occur. A second monitoring setup is used to verify that the Master and Client have both moved to different channels.

SYSTEM CALIBRATION

A-50-ohm load is connected in place of the spectrum analyzer, and the spectrum analyzer is connected to a coaxial cable. The signal generator is set to CW mode. The amplitude of the signal generator is adjusted to yield a level of - 62 dBm as measured on the spectrum analyzer.

Without changing any of the instrument settings, the spectrum analyzer is reconnected to the common port of the spectrum analyzer combiner or divider.

The spectrum analyzer displays the level of the signal generator higher than the client TX level. Because we can not search the signal generator in the spectrum analyzer when the signal generator level is - 62 dBm. The spectrum analyzer will still indicate the level higher than the client TX level.

FCC PT.15.407 TEST REPORT		FCC CERTIFICATION REPORT	www.hct.co.kr
Test Report No.	Date of Issue:	EUT Type: Cellular/PCS GSM/GPRS/EDGE/WCDMA/HSDPA/HSUPA/LTE Phone with Bluetooth, WLAN, NFC	FCC ID:
HCT-R-1405-F020-1	May 29, 2014		ZNFD855P



7.6 DESCRIPTION OF EUT

The EUT operates over the 5470 MHz - 5725 MHz and 5250 MHz - 5350 MHz ranges.

The EUT is a slave device without radar detection.

The EUT antenna has a gain of -0.13 dBi in the 5470 MHz - 5725 MHz band and -1.55 dBi in the 5250 MHz- 5350 MHz band.

The highest power level within these bands in 8.23 dBm EIRP in the 5250 MHz - 5350 MHz band and 9.14 dBm EIRP in the 5470 MHz – 5725 MHz band.

The EUT one transmitter/receiver chain connected to a coaxial cable to perform conducted tests.

TPC is not required since the maximum EIRP is less than 500 mW.

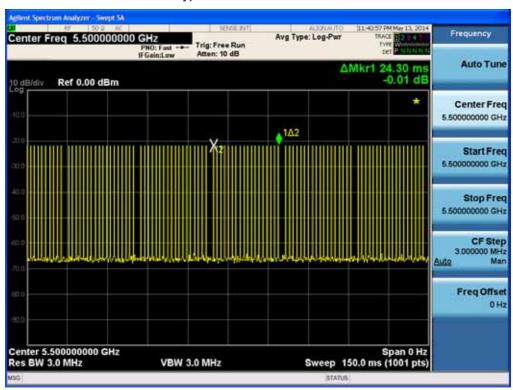
The EUT utilizes the 802.11a/n/ac architecture. Three nominal channel bandwidth is implemented: 20 MHz, 40 MHz and 80 MHz



7.7 UNII2 TEST RESULT

RESULT PLOTS_(UNII2 Band)

Type1 Radar Pulse Number



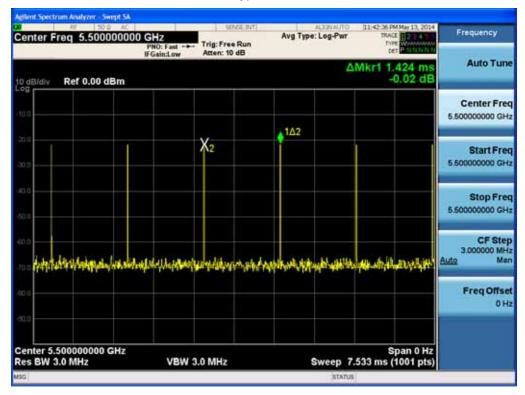
Marker Descriptions:

Number of Pulse Form M1R to M1: 18

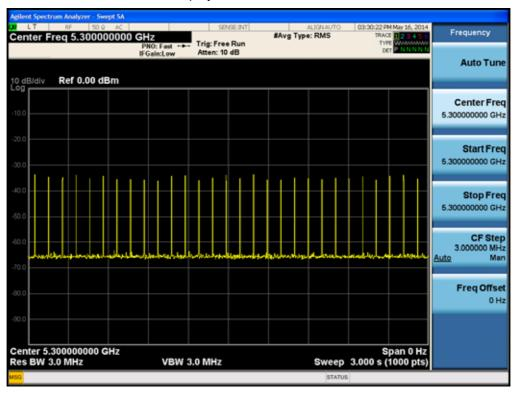
FCC PT.15.407 TEST REPORT		FCC CERTIFICATION REPORT	www.hct.co.kr
Test Report No.	Date of Issue:	EUT Type: Cellular/PCS GSM/GPRS/EDGE/WCDMA/HSDPA/HSUPA/LTE Phone with Bluetooth, WLAN, NFC	FCC ID:
HCT-R-1405-F020-1	May 29, 2014		ZNFD855P



Type1 PRI



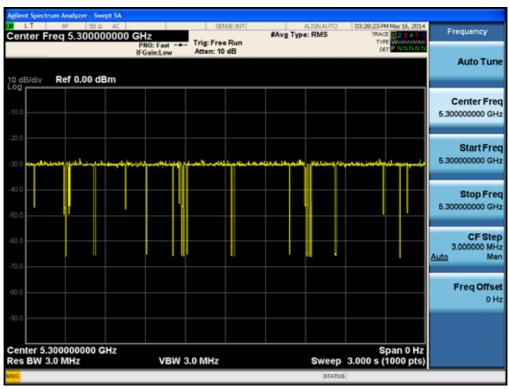
Time Display, Non WLAN Channel Traffic



FCC PT.15.407 TEST REPORT		www.hct.co.kr	
Test Report No.	Date of Issue:	EUT Type: Cellular/PCS GSM/GPRS/EDGE/WCDMA/HSDPA/HSUPA/LTE Phone with Bluetooth, WLAN, NFC	FCC ID:
HCT-R-1405-F020-1	May 29, 2014		ZNFD855P



Time Display, WLAN Channel Traffic (Streaming Video)





Channel Move Time (< 10 sec)



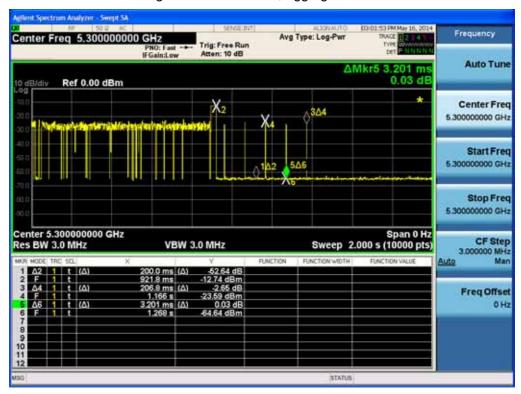
Marker Descriptions:

Time from M1R to M1: 10 s

FCC PT.15.407 TEST REPORT		www.hct.co.kr	
Test Report No.	Date of Issue:	EUT Type: Cellular/PCS GSM/GPRS/EDGE/WCDMA/HSDPA/HSUPA/LTE Phone with Bluetooth, WLAN, NFC	FCC ID:
HCT-R-1405-F020-1	May 29, 2014		ZNFD855P



Channel Closing Transmission Time, Aggregate Time After 200 ms



Calculation of Aggregate Time:

Pulse width = 3.201 ms (Marker5)

Number of pulses occurring after 200 ms from end of burst = 3 (Number from M3 to M4)

Aggregate time from 200 ms to 10 sec after burst = 3 x 3.201 ms = 9.603 ms

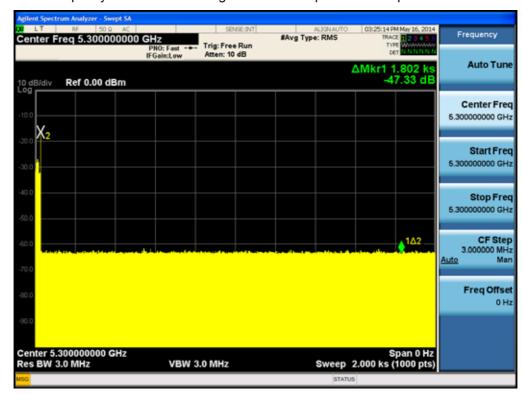
Aggregate Time: 9.603 ms

Limit: 60 ms

FCC PT.15.407 TEST REPORT		www.hct.co.kr	
Test Report No.	Date of Issue:	EUT Type: Cellular/PCS GSM/GPRS/EDGE/WCDMA/HSDPA/HSUPA/LTE Phone with Bluetooth, WLAN, NFC	FCC ID:
HCT-R-1405-F020-1	May 29, 2014		ZNFD855P



Non-occupancy Period - Monitoring live real time spectrum - Elapse time 30 minutes



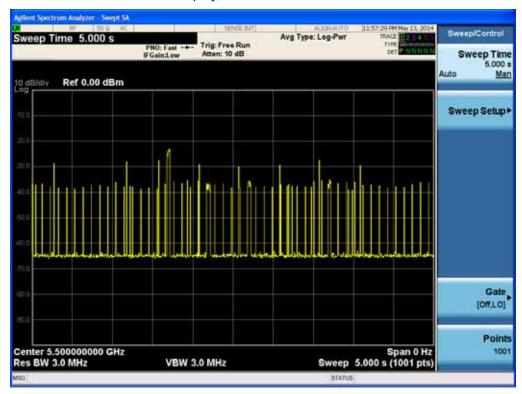
FCC PT.15.407 TEST REPORT		www.hct.co.kr	
Test Report No.	Date of Issue:	EUT Type: Cellular/PCS GSM/GPRS/EDGE/WCDMA/HSDPA/HSUPA/LTE Phone with Bluetooth, WLAN, NFC	FCC ID:
HCT-R-1405-F020-1	May 29, 2014		ZNFD855P



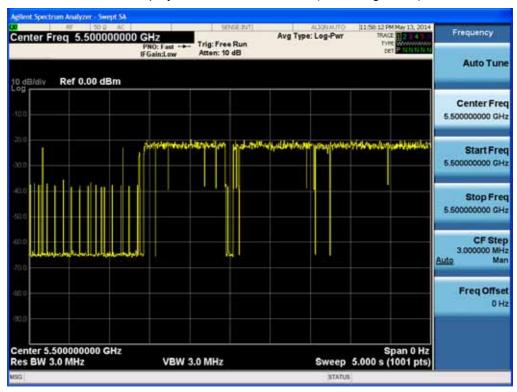
7.8 UNII2e TEST RESULT

RESULT PLOTS_(UNII2e Band)

Time Display, Non WLAN Channel Traffic



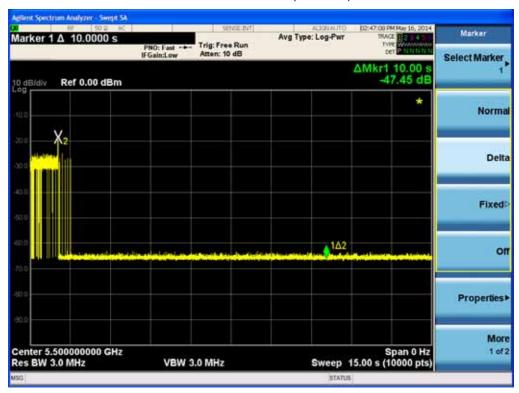
Time Display, WLAN Channel Traffic (Streaming Video)



FCC PT.15.407 TEST REPORT		www.hct.co.kr	
Test Report No.	Date of Issue:	EUT Type: Cellular/PCS GSM/GPRS/EDGE/WCDMA/HSDPA/HSUPA/LTE Phone with Bluetooth, WLAN, NFC	FCC ID:
HCT-R-1405-F020-1	May 29, 2014		ZNFD855P



Channel Move Time (< 10 sec)



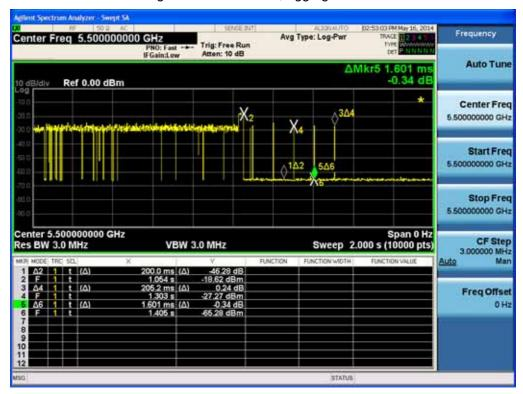
Marker Descriptions:

Time from M1R to M1: 10 s

FCC PT.15.407 TEST REPORT		www.hct.co.kr	
Test Report No.	Date of Issue:	EUT Type: Cellular/PCS GSM/GPRS/EDGE/WCDMA/HSDPA/HSUPA/LTE Phone with Bluetooth, WLAN, NFC	FCC ID:
HCT-R-1405-F020-1	May 29, 2014		ZNFD855P



Channel Closing Transmission Time, Aggregate Time After 200 ms



Calculation of Aggregate Time:

Pulse width = 1.601 ms (Marker5)

Number of pulses occurring after 200 ms from end of burst = 3 (Number from M3 to M4)

Aggregate time from 200 ms to 10 sec after burst = 3 x 1.601 ms = 4.803 ms

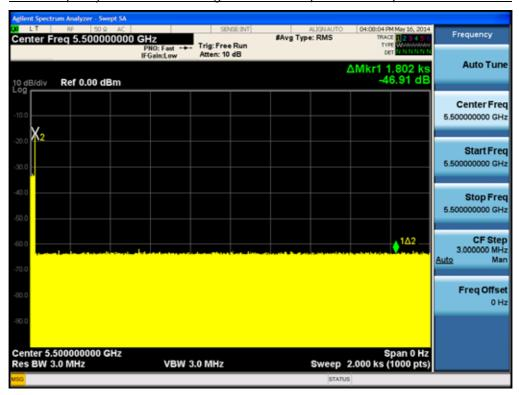
Aggregate Time: 4.803 ms

Limit: 60 ms

FCC PT.15.407 TEST REPORT		www.hct.co.kr	
Test Report No.	Date of Issue:	EUT Type: Cellular/PCS GSM/GPRS/EDGE/WCDMA/HSDPA/HSUPA/LTE Phone with Bluetooth, WLAN, NFC	FCC ID:
HCT-R-1405-F020-1	May 29, 2014		ZNFD855P



Non-occupancy Period – Monitoring live real time spectrum – Elapse time 30 minutes



FCC PT.15.407 TEST REPORT		www.hct.co.kr	
Test Report No.	Date of Issue:	EUT Type: Cellular/PCS GSM/GPRS/EDGE/WCDMA/HSDPA/HSUPA/LTE Phone with Bluetooth, WLAN, NFC	FCC ID:
HCT-R-1405-F020-1	May 29, 2014		ZNFD855P



8. LIST OF TEST EQUIPMENT

Manufacturer	Model / Equipment	Calibration Date	Calibration Interval	Calibration Due	Serial No.
Cisco System	AIR-AP1242AG-K-K9 / Wireless AP	N/A	N/A	N/A	FCW1323U01K
Siece System	(Master Device)	IN/A			FCC ID: LDK102056
	MRLBB/1002 / Wireless AP				CN17DLM0JB
HP	(Master Device)	N/A	N/A	N/A	FCC ID: RTP-
	(Waster Device)				MRLBB1003S
Rohde & Schwarz	SMBV 100A/ Signal Generator	10/28/2013	Annual	10/28/2014	255727
Agilent	N9020A/ SIGNAL ANALYZER	05/14/2014	Annual	05/14/2015	MY51110063
Rohde & Schwarz	FSP / Spectrum Analyzer	01/24/2014	Annual	01/24/2015	839117/011
Agilent	N1911A/Power Meter	01/24/2014	Annual	01/24/2015	MY45100523
Agilent	N1921A /POWER SENSOR	07/11/2013	Annual	07/11/2014	MY45241059
Hewlett Packard	11636B/Power Divider	10/22/2013	Annual	10/22/2014	11377
Agilent	87300B/Directional Coupler	12/18/2013	Annual	12/18/2014	3116A03621
Hewlett Packard	11667B / Power Splitter	05/29/2013	Annual	05/29/2014	05001
DIGITAL	EP-3010 /DC POWER SUPPLY	10/29/2013	Annual	10/29/2014	3110117
ITECH	IT6720 / DC POWER SUPPLY	11/05/2013	Annual	11/05/2014	010002156287001199
Agilent	8493C / Attenuator(10 dB)	07/24/2013	Annual	07/24/2014	76649
CERNEX	CDP06400104R/Power Divider-4way	07/31/2013	Annual	07/31/2014	14696

Note: This equipment (N9020A/ SIGNAL ANALYZER) is used after 05/14/2014 and actual calibration date is 05/14/2014

FCC PT.15.407 TEST REPORT		www.hct.co.kr	
Test Report No.	Date of Issue:	EUT Type: Cellular/PCS GSM/GPRS/EDGE/WCDMA/HSDPA/HSUPA/LTE Phone with Bluetooth, WLAN, NFC	FCC ID:
HCT-R-1405-F020-1	May 29, 2014		ZNFD855P