## APPENDIX F: SAR TEST SETUP PHOTOGRAPHS

FCC ID ZNFD851	SAR EVALUATION REPORT	(L)	Reviewed by:  Quality Manager
Test Dates:	DUT Type:		APPENDIX F:
05/05/14 - 05/21/14	Portable Handset		Page 1 of 13



SAR Test Setup Photo 1: Right Cheek




SAR Test Setup Photo 2: Right Cheek with Folio Accessory, Closed

FCC ID ZNFD851	PCTEST	SAR EVALUATION REPORT	( LG	Reviewed by:  Quality Manager
Test Dates:	DUT Type:			APPENDIX F:
05/05/14 - 05/21/14	Portable Handset			Page 2 of 13



SAR Test Setup Photo 3: Right Cheek with Folio Accessory, Open



SAR Test Setup Photo 4: Right Cheek with Wireless Charging Back Cover

FCC ID ZNFD851	SAR EVALUATION	REPORT ([]) LG	Reviewed by: Quality Manager
Test Dates:	DUT Type:		APPENDIX F:
05/05/14 - 05/21/14	Portable Handset		Page 3 of 13




SAR Test Setup Photo 5: Right Tilt



SAR Test Setup Photo 6: Right Tilt with Folio Accessory, Closed

FCC ID ZNFD851	SAR EVALUATION RE	PORT (I) LG	riewed by: ality Manager
Test Dates:	DUT Type:	APF	PENDIX F:
05/05/14 - 05/21/14	Portable Handset	Pag	e 4 of 13




SAR Test Setup Photo 7: Right Tilt with Folio Accessory, Open



SAR Test Setup Photo 8: Right Tilt with Wireless Charging Back Cover

FCC ID ZNFD851	SAR EVALUATION REPO	Reviewed by: Quality Manage
Test Dates:	DUT Type:	APPENDIX F:
05/05/14 - 05/21/14	Portable Handset	Page 5 of 13




SAR Test Setup Photo 9: Left Cheek



SAR Test Setup Photo 10: Left Cheek with Folio Accessory, Closed

FCC ID ZNFD851	SAR EVALUATION RI	EPORT (15) LG	Reviewed by: Quality Manager
Test Dates:	DUT Type:		APPENDIX F:
05/05/14 - 05/21/14	Portable Handset		Page 6 of 13




SAR Test Setup Photo 11: Left Cheek with Folio Accessory, Open



SAR Test Setup Photo 12: Left Cheek with Wireless Charging Back Cover

FCC ID ZNFD851	PCTEST* SA	R EVALUATION REPORT	(LG	Reviewed by:  Quality Manager
Test Dates:	DUT Type:			APPENDIX F:
05/05/14 - 05/21/14	Portable Handset			Page 7 of 13




SAR Test Setup Photo 13; Left Tilt




SAR Test Setup Photo 14: Back Side at 1.0 cm

FCC ID ZNFD851	SAR EVALUATION REI	PORT <b>(b</b> L <b>G</b>	Reviewed by: Quality Manager
Test Dates:	DUT Type:		APPENDIX F:
05/05/14 - 05/21/14	Portable Handset		Page 8 of 13




SAR Test Setup Photo 15: Back Side with Folio Accessory, Closed at 1.0 cm



SAR Test Setup Photo 16: Back Side with Wireless Charging Back Cover at 1.0 cm

FCC ID ZNFD851	©\PCTEST	SAR EVALUATION REPORT	( LG	Reviewed by:  Quality Manager
Test Dates:	DUT Type:			APPENDIX F:
05/05/14 - 05/21/14	Portable Handset			Page 9 of 13



SAR Test Setup Photo 17: Front Side at 1.0 cm



SAR Test Setup Photo 18: Top Edge at 1.0 cm

FCC ID ZNFD851	SAR EVALUATION RE	PORT <b>(b)</b> LG	Reviewed by: Quality Manager
Test Dates:	DUT Type:		APPENDIX F:
05/05/14 - 05/21/14	Portable Handset		Page 10 of 13



SAR Test Setup Photo 19: Bottom Edge at 1.0 cm




SAR Test Setup Photo 20: Right Edge at 1.0 cm

FCC ID ZNFD851	SAR EVALUATION	I REPORT	Reviewed by: Quality Manager
Test Dates:	DUT Type:	A	PPENDIX F:
05/05/14 - 05/21/14	Portable Handset	F	age 11 of 13




SAR Test Setup Photo 21: Left Edge at 1.0 cm




SAR Test Setup Photo 22: Left Edge with Folio Accessory, Closed at 1.0 cm

FCC ID ZNFD851	SAR EVALUATION REPOR	T 🕒 LG	Reviewed by: Quality Manager
Test Dates:	DUT Type:		APPENDIX F:
05/05/14 - 05/21/14	Portable Handset		Page 12 of 13



SAR Test Setup Photo 23: Left Edge with Wireless Charging Back Cover at 1.0 cm



SAR Test Setup Photo 24: Horizontal and Vertical Reference Lines

FCC ID ZNFD851	SAR EVALUATION REPORT	<b>⊕</b> LG	Reviewed by: Quality Manager
Test Dates:	DUT Type:		APPENDIX F:
05/05/14 - 05/21/14	Portable Handset		Page 13 of 13