
APPENDIX F: SAR TEST SETUP PHOTOGRAPHS

FCC ID: ZNFD801	SAR EVALUATION REPORT	Reviewed by: Quality Manager
Test Dates:	DUT Type:	APPENDIX F:
06/25/13 - 08/06/13	Portable Handset	Page 1 of 7



SAR Test Setup Photo 1 – Right Cheek




SAR Test Setup Photo 2 - Right Tilt

FCC ID: ZNFD801	SAR EVALUATION	REPORT LG	Reviewed by: Quality Manager
Test Dates:	DUT Type:		APPENDIX F:
06/25/13 - 08/06/13	Portable Handset		Page 2 of 7
2013 PCTEST Engineering Laboratory, Inc.		DEV/ 12.5 M	




SAR Test Setup Photo 3 – Left Cheek



SAR Test Setup Photo 4 - Left Tilt

FCC ID: ZNFD801	SAR EVALUATION REPORT	LG	Reviewed by: Quality Manager
Test Dates:	DUT Type:		APPENDIX F:
06/25/13 - 08/06/13	Portable Handset		Page 3 of 7
2012 DCTEST Engineering Loberston, Inc.		DEV/ 12 E M	



SAR Test Setup Photo 5 - Back Side at 1.0 cm



SAR Test Setup Photo 6 - Front Side at 1.0 cm

FCC ID: ZNFD801	SAR EVALU	JATION REPORT	LG	Reviewed by: Quality Manager
Test Dates:	DUT Type:			APPENDIX F:
06/25/13 - 08/06/13	Portable Handset			Page 4 of 7
2013 PCTEST Engineering Laboratory, Inc.		DEV/ 12.5 M		



SAR Test Setup Photo 7 - Top Edge at 1.0 cm



SAR Test Setup Photo 8 – Bottom Edge at 1.0 cm

FCC ID: ZNFD801	SAR EVALUATION REPORT LG	Reviewed by: Quality Manager
Test Dates:	DUT Type:	APPENDIX F:
06/25/13 - 08/06/13	Portable Handset	Page 5 of 7




SAR Test Setup Photo 9 - Right Edge at 1.0 cm



SAR Test Setup Photo 10 - Left Edge at 1.0 cm

FCC ID: ZNFD801	SAR EVALUATION REPORT LG	Reviewed by: Quality Manager
Test Dates:	DUT Type:	APPENDIX F:
06/25/13 - 08/06/13	Portable Handset	Page 6 of 7



SAR Test Setup Photo 11 - DUT Reference Lines

FCC ID: ZNFD801	SAR EVALUATION REPORT LG	Reviewed by: Quality Manager
Test Dates:	DUT Type:	APPENDIX F:
06/25/13 - 08/06/13	Portable Handset	Page 7 of 7