13. TEST SETUP PHOTOGRAPHS

FCC ID: ZNFD800		HAC (T-COIL) TEST REPORT	🕒 LG	Reviewed by: Quality Manager
Filename:	Test Dates:	EUT Type:		Page 36 of 38
0Y1306241082-R1.ZNF	6/26/2013	Portable Handset		Fage 30 01 30
© 2013 PCTEST Engineering Laboratory. Inc.				

© 2013 PCTEST Engineering Laboratory, Inc.




Figure 13-1 Test Setup for Wireless Device




Figure 13-2 Test Setup for Wireless Device

FCC ID: ZNFD800		HAC (T-COIL) TEST REPORT	🕒 LG	Reviewed by: Quality Manager
Filename:	Test Dates:	EUT Type:		Dego 27 of 29
0Y1306241082-R1.ZNF	6/26/2013	Portable Handset		Page 37 of 38
© 2013 PCTEST Engineering Laboratory, Inc.				

© 2013 PCTEST Engineering Laboratory, Inc.




Figure 13-3 T-Coil Scan Overlay Magnetic Field Distributions

Note: Final measurement locations are indicated by a cursor on the contour plots.

FCC ID: ZNFD800		HAC (T-COIL) TEST REPORT	🕒 LG	Reviewed by: Quality Manager
Filename:	Test Dates:	EUT Type:		Page 38 of 38
0Y1306241082-R1.ZNF	6/26/2013	Portable Handset		Fage So UI So
© 2013 PCTEST Engineering Laboratory. Inc.				

ee