

HCT CO., LTD.

CERTIFICATE OF COMPLIANCE

FCC Certification

Applicant Name:

LG Electronics MobileComm U.S.A., Inc.

Address:

1000 Sylvan Avenue, Englewood Cliffs NJ 07632

Date of Issue:

June 30, 2014

Test Site/Location:

HCT CO., LTD., 74, Seoicheon-ro 578beon-gil, Majang-

myeon, Icheon-si, Gyeonggi-do, Korea

Report No.: HCT-R-1406F055

HCT FRN: 0005866421

FCC ID : ZNFD213CJ

APPLICANT: LG Electronics MobileComm U.S.A., Inc.

FCC Model(s): LG-D213cj

Additional FCC Model(s): LGD213cj, D213cj

EUT Type: GSM/WCDMA Phone with Bluetooth4.0, WIFI802.11 b/g/n(2.4GHz_HT20&HT40), VoIP, Hotspot

support

Max. RF Output Power: Wi-Fi 802.11b(22.98 dBm) / Wi-Fi 802.11g (22.16 dBm)

/ Wi-Fi 802.11n_20 MHz (20.97 dBm) / Wi-Fi 802.11n_40 MHz (21.12 dBm)

Frequency Range: 2412 MHz - 2462 MHz (2.4 GHz Band), 2422 MHz - 2452 MHz_40 MHz BW

Modulation type CCK/DSSS/OFDM

FCC Classification: Digital Transmission System(DTS)

FCC Rule Part(s): Part 15.247

Engineering Statement:

The measurements shown in this report were made in accordance with the procedures indicated, and the emissions from this equipment were found to be within the limits applicable. I assume full responsibility for the accuracy and completeness of these measurements, and for the qualifications of all persons taking them.

HCT CO., LTD. Certifies that no party to this application has subject to a denial of Federal benefits that includes FCC benefits pursuant to section 5301 of the Anti-Drug Abuse Act of 1998,21 U.S. C.853(a)

Report prepared by : Kyoung Houn Seo

Test Engineer of RF Team

Approved by : Chang Seok Choi

Manager of RF Team

This report only responds to the tested sample and may not be reproduced, except in full, without written approval of the HCT Co.,

FCC PT.15.247 TEST REPORT	FCC CERTIFICATION REPORT			
Test Report No.	Date of Issue:	EUT Type: GSM/WCDMA Phone with Bluetooth4.0, WIFI802.11 b/g/n(2.4GHz_HT20&HT40), VoIP, Hotspot support	FCC ID:	
HCT-R-1406-F055	June 30, 2014		ZNFD213CJ	



co., Version

TEST REPORT NO.	DATE	DESCRIPTION
HCT-R-1406-F055	June 30, 2014	- First Approval Report

FCC PT.15.247 TEST REPORT		www.hct.co.kr	
Test Report No.	Date of Issue:	EUT Type: GSM/WCDMA Phone with Bluetooth4.0, WIFI802.11 b/g/n(2.4GHz_HT20&HT40),	FCC ID:
HCT-R-1406-F055	June 30, 2014	VoIP, Hotspot support	ZNFD213CJ

Page 2 of 68



Table of Contents

1. GENERAL INFORMATION	4
2. EUT DESCRIPTION	4
3. TEST METHODOLOGY	5
3.1 EUT CONFIGURATION	5
3.2 EUT EXERCISE	5
3.3 GENERAL TEST PROCEDURES	5
3.4 DESCRIPTION OF TEST MODES	5
4. INSTRUMENT CALIBRATION	6
5. FACILITIES AND ACCREDITATIONS	6
5.1 FACILITIES	6
5.2 EQUIPMENT	6
6. ANTENNA REQUIREMENTS	7
7. SUMMARY TEST OF RESULTS	8
8. TEST RESULT	9
8.1 DUTY CYCLE	9
8.2 6dB BANDWIDTH (802.11b/g/n) 1	1 1
8.3 OUTPUT POWER (802.11b/g/n)	1 5
8.4 POWER SPECTRAL DENSITY (802.11b/g/n)	2 6
$8.5~\mathrm{OUT}$ OF BAND EMISSIONS AT THE BAND EDGE/ CONDUCTED SPURIOUS EMISSIONS 3	
8.6 RADIATED MEASUREMENT	
8.6.1 RADIATED SPURIOUS EMISSIONS	
8.6.2 RADIATED RESTRICTED BAND EDGES	
8.7 POWERLINE CONDUCTED EMISSIONS	3 2
9. LIST OF TEST EQUIPMENT	3 7
9.1 LIST OF TEST EQUIPMENT(Conducted Test)	3 7
9.2 LIST OF TEST EQUIPMENT(Radiated Test)	8 6

FCC PT.15.247 TEST REPORT		www.hct.co.kr	
Test Report No.	Date of Issue:	EUT Type: GSM/WCDMA Phone with Bluetooth4.0, WIFI802.11 b/g/n(2.4GHz_HT20&HT40),	FCC ID:
HCT-R-1406-F055	June 30, 2014	VoIP, Hotspot support	ZNFD213CJ

Page 3 of 68



1. GENERAL INFORMATION

Applicant: LG Electronics MobileComm U.S.A., Inc.

Address: 1000 Sylvan Avenue, Englewood Cliffs NJ 07632

FCC ID: ZNFD213CJ

EUT Type: GSM/WCDMA Phone with Bluetooth4.0, WIFI802.11 b/g/n(2.4GHz_HT20&HT40), VoIP, Hotspot support

Model name(s): LG-D213cj

Additional Model name(s): LGD213cj, D213cj

Date(s) of Tests: June 10, 2014 ~ June 26, 2014

Place of Tests: HCT Co., Ltd.

74, Seoicheon-ro 578beon-gil, Majang-myeon, Icheon-si, Gyeonggi-do, Korea

(IC Recognition No.: 5944A-3)

2. EUT DESCRIPTION

EUT Type	LG-D213c					
FCC Model Name	LGD213cj,	_GD213cj, D213cj				
Additional FCC Model Name	GSM/WCE	GSM/WCDMA Phone with Bluetooth4.0, WIFI802.11 b/g/n(2.4GHz_HT20&HT40), VoIP, Hotspot				
	support	support				
Power Supply	DC 3.8 V					
Battery type	Li-ion Batte	Li-ion Battery(Standard)				
Frequency Range	TX: 2412 MHz ~ 2462 MHz, 2422 MHz - 2452 MHz_40 MHz BW					
	RX: 2412 I	MHz ~ 2462 MHz, 2422 MHz - 2452 MHz_40 MHz BW				
Max. RF Output Power	Peak Wi-Fi 802.11b(22.98 dBm) / Wi-Fi 802.11g (22.16 dBm) / Wi-Fi 802.11n_20 MHz (20.97 dBm) / Wi-Fi 802.11n_40 MHz (21.12 dBm)					
	Average Wi-Fi 802.11b(16.95 dBm) / Wi-Fi 802.11g (14.29 dBm) / Wi-Fi 802.11n_20 MHz (13.36 dBm) / Wi-Fi 802.11n_40 MHz (13.50 dBm)					
Modulation Type	DSSS/CCK(802.11b), OFDM(802.11g, 802.11n)					
Antenna Specification	Manufacturer: LS Mtron Co.Ltd.					
	Antenna type: SHEET METAL Antenna					
	Peak Gain	: 0.3 dBi				

FCC PT.15.247 TEST REPORT		www.hct.co.kr	
Test Report No.	Date of Issue:	EUT Type: GSM/WCDMA Phone with Bluetooth4.0, WIFI802.11 b/g/n(2.4GHz_HT20&HT40),	FCC ID:
HCT-R-1406-F055	June 30, 2014	VoIP, Hotspot support	ZNFD213CJ



3. TEST METHODOLOGY

FCC KDB 558074 D01 DTS Meas Guidance v03r02 dated June 05, 2014 entitled "Guidance for Performing Compliance Measurements on Digital Transmission Systems(DTS) and the measurement procedure described in the American National Standard for Testing Unlicensed Wireless Devices(ANSI C63.4-2003) Operating Under §15.247" were used in the measurement.

3.1 EUT CONFIGURATION

The EUT configuration for testing is installed on RF field strength measurement to meet the Commissions requirement and operating in a manner that intends to maximize its emission characteristics in a continuous normal application.

3.2 EUT EXERCISE

The EUT was operated in the engineering mode to fix the Tx frequency that was for the purpose of the measurements. According to its specifications, the EUT must comply with the requirements of the Section 15.207, 15.209 and 15.247 under the FCC Rules Part 15 Subpart C.

3.3 GENERAL TEST PROCEDURES

Conducted Emissions

The EUT is placed on the turntable, which is 0.8 m above ground plane. According to the requirements in Section 13.1.4.1 of ANSI C63.4. (Version :2003) Conducted emissions from the EUT measured in the frequency range between 0.15 MHz and 30MHz using CISPR Quasi-peak and average detector modes.

Radiated Emissions

The EUT is placed on a turn table, which is 0.8 m above ground plane. The turntable shall rotate 360 degrees to determine the position of maximum emission level. EUT is set 3 m away from the receiving antenna, which varied from 1 m to 4 m to find out the highest emission. And also, each emission was to be maximized by changing the polarization of receiving antenna both horizontal and vertical. In order to find out the max. emission, the relative positions of this hand-held transmitter (EUT) was rotated through three orthogonal axes according to the requirements in Section 13.1.4.1 of ANSI C63.4. (Version: 2003)

Conducted Antenna Terminal

See Section from 9.1 to 9.2.(KDB 558074)

3.4 DESCRIPTION OF TEST MODES

The EUT has been tested under operating condition. Test program used to control the EUT for staying in continuous transmitting and receiving mode is programmed.

Channel low, mid and high with highest data rate (worst case) is chosen for full testing.

FCC PT.15.247 TEST REPORT		www.hct.co.kr	
Test Report No. HCT-R-1406-F055	Date of Issue: June 30, 2014	EUT Type: GSM/WCDMA Phone with Bluetooth4.0, WIFl802.11 b/g/n(2.4GHz_HT20&HT40), VoIP, Hotspot support	FCC ID: ZNFD213CJ
1101-11-1400-1 000	Julie 30, 2014	voir, riotapot aupport	ZINI DZ 1000



4. INSTRUMENT CALIBRATION

The measuring equipment, which was utilized in performing the tests documented herein, has been calibrated in accordance with the manufacturer's recommendations for utilizing calibration equipments, which is traceable to recognized national standards.

5. FACILITIES AND ACCREDITATIONS

5.1 FACILITIES

The SAC(Semi-Anechoic Chamber) and conducted measurement facility used to collect the radiated data are located at the 74, Seoicheon-ro 578beon-gil, Majang-myeon, Icheon-si, Gyeonggi-do, Korea. The site is constructed in conformance with the requirements of ANSI C63.4. (Version :2003) and CISPR Publication 22. Detailed description of test facility was submitted to the Commission and accepted dated February 28, 2014 (Registration Number: 90661)

5.2 EQUIPMENT

Radiated emissions are measured with one or more of the following types of Linearly polarized antennas: tuned dipole, bi-conical, log periodic, bi-log, and/or ridged waveguide, horn. Spectrum analyzers with pre-selectors and quasi-peak detectors are used to perform radiated measurements. Conducted emissions are measured with Line Impedance Stabilization Networks and EMI Test Receivers. Calibrated wideband preamplifiers, coaxial cables, and coaxial attenuators are also used for making measurements.

All receiving equipment conforms to CISPR Publication 16-1, "Radio Interference Measuring Apparatus and Measurement Methods."

FCC PT.15.247 TEST REPORT		www.hct.co.kr	
Test Report No.	Date of Issue:	EUT Type: GSM/WCDMA Phone with Bluetooth4.0, WIFI802.11 b/g/n(2.4GHz_HT20&HT40),	FCC ID:
HCT-R-1406-F055	June 30, 2014	VoIP, Hotspot support	ZNFD213CJ

Page 6 of 68



6. ANTENNA REQUIREMENTS

According to FCC 47 CFR §15.203:

"An intentional radiator antenna shall be designed to ensure that no antenna other than that furnished by the responsible party can be used with the device. The use of a permanently attached antenna or of an antenna that uses a unique coupling to the intentional radiator shall be considered sufficient to comply with the provisions of this section."

FCC PT.15.247 TEST REPORT		www.hct.co.kr	
Test Report No.	Date of Issue:	EUT Type: GSM/WCDMA Phone with Bluetooth4.0, WIFI802.11 b/g/n(2.4GHz_HT20&HT40),	FCC ID:
HCT-R-1406-F055	June 30, 2014	VoIP, Hotspot support	ZNFD213CJ

Page 7 of 68

^{*} The antennas of this E.U.T are permanently attached.

^{*}The E.U.T Complies with the requirement of §15.203



7. SUMMARY TEST OF RESULTS

Test Description	FCC Part Section(s)	Test Limit	Test Condition	Test Result
6 dB Bandwidth	§15.247(a)(2)	> 500 kHz		PASS
Conducted Maximum Peak Output Power	§15.247(b)(3)	< 1 Watt	CONDUCTED	PASS
Power Spectral Density	§15.247(e)	< 8 dBm / 3 kHz Band	CONDUCTED	PASS
Band Edge(Out of Band Emissions)	§15.247(d)	Conducted > 20 dBc		PASS
AC Power line Conducted Emissions	§15.207	cf. Section 8.7		PASS
Radiated Spurious Emissions	§15.205, 15.209	cf. Section 8.6.1	RADIATED	PASS
Radiated Restricted Band Edge	§15.247(d), 15.205, 15.209	cf. Section 8.6.2	HADIATED	PASS

FCC PT.15.247 TEST REPORT		www.hct.co.kr	
Test Report No.	Date of Issue:	EUT Type: GSM/WCDMA Phone with Bluetooth4.0, WIFI802.11 b/g/n(2.4GHz_HT20&HT40),	FCC ID:
HCT-R-1406-F055	June 30, 2014	VoIP, Hotspot support	ZNFD213CJ

Page 8 of 68



8. TEST RESULT

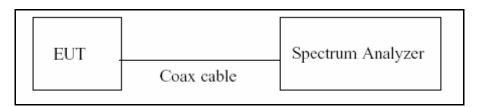
8.1 DUTY CYCLE (802.11b/g/n)

■ TEST PROCEDURE

According to KDB 558074)6)b), issued 06/05/2014)

The zero-span mode on a spectrum analyzer or EMI receiver if the response time and spacing between bins on the sweep are sufficient to permit accurate measurements of the on and off times of the transmitted signal. Set the center frequency of the instrument to the center frequency of the transmission. Set RBW \geq OBW if possible; otherwise, set RBW to the largest available value. Set VBW \geq RBW. Set detector = peak or average. The zero-span measurement method shall not be used unless both RBW and VBW are > 50/T and the number of sweep points across duration T exceeds 100. (For example, if VBW and/or RBW are limited to 3 MHz, then the zero-span method of measuring duty cycle shall not be used if T \leq 16.7 microseconds.)

TEST CONFIGURATION



■ TEST PROCEDURE

The transmitter output is connected to the Spectrum Analyzer. We tested accroding to the zero-span measurement method, 6.0)b) in KDB 558074(issued 06/05/2014)

The largest available value of RBW is 8 MHz and VBW is 50 MHz. The zero-span method of measuring duty cycle shall not be used if $T \le 6.25$ microseconds. (50/6.25 = 8)

The zero-span method was used because all measured T data are > 6.25 microseconds and both RBW and VBW are > 50/T.

- 1. RBW = 8 MHz (the largest availble value)
- 2. $VBW = 8 MHz (\ge RBW)$
- 3. SPAN = 0 Hz
- 4. Detector = Peak
- 5. Number of points in sweep > 100
- 6. Trace mode = Clear write
- 7. Measure T_{total} and T_{on}
- 8. Calculate Duty Cycle = T_{on}/T_{total} and Duty Cycle Factor = 10*log(1/Duty Cycle)

FCC PT.15.247 TEST REPORT		www.hct.co.kr	
Test Report No.	Date of Issue:	EUT Type: GSM/WCDMA Phone with Bluetooth4.0, WIFI802.11 b/g/n(2.4GHz_HT20&HT40),	FCC ID:
HCT-R-1406-F055	June 30, 2014	VoIP, Hotspot support	ZNFD213CJ



■ Duty Cycle Factor

Mode	Data Rate	Ton	T _{total}	Duty Cycle	Duty Cycle Factor
Wode	Dala nale	(ms)	(ms)	Duty Cycle	(dB)
	1 Mbps	12.200	12.300	0.99186992	0.035
	2 Mbps	6.180	6.300	0.98095238	0.084
b	5.5 Mbps	2.370	2.475	0.95757576	0.188
	11 Mbps	1.280	1.380	0.92753623	0.327
	6 Mbs	2.000	2.130	0.93896714	0.273
	9 Mbs	1.330	1.460	0.91095890	0.405
	12 Mbs	1.010	1.140	0.88596491	0.526
_	18 Mbs	0.670	0.795	0.84276730	0.743
g	24 Mbs	0.505	0.635	0.79527559	0.995
	36 Mbs	0.339	0.462	0.73376623	1.344
	48 Mbs	0.258	0.378	0.68253968	1.659
	54 Mbs	0.234	0.360	0.65000000	1.871
	6.5 Mbs	1.868	1.996	0.93587174	0.288
	13 Mbs	0.949	1.085	0.87465438	0.582
	19.5 Mbs	0.650	0.770	0.84415584	0.736
n_20 MHz	26 Mbs	0.490	0.610	0.80327869	0.951
BW	39 Mbs	0.348	0.456	0.76315789	1.174
	52 Mbs	0.266	0.376	0.70744681	1.503
	58.5 Mbs	0.244	0.352	0.69318182	1.592
	65 Mbs	0.222	0.330	0.67272727	1.722
	13.5 Mbps	0.890	1.042	0.85412668	0.685
	27 Mbps	0.450	0.591	0.76142132	1.184
	40.5 Mbps	0.300	0.441	0.68027211	1.673
n_40 MHz	54 Mbps	0.243	0.366	0.66393443	1.779
BW	81 Mbps	0.171	0.294	0.58163265	2.354
	108 Mbps	0.139	0.254	0.54724409	2.618
	121.5 Mbps	0.128	0.243	0.52674897	2.784
	135 Mbps	0.119	0.234	0.50854701	2.937

Note : Duty Cycle Factor = 10*log(1/Duty Cycle). where, Duty Cycle = T_{on} / T_{total}

FCC PT.15.247 TEST REPORT	FCC CERTIFICATION REPORT		www.hct.co.kr
Test Report No.	Date of Issue:	EUT Type: GSM/WCDMA Phone with Bluetooth4.0, WIFI802.11 b/g/n(2.4GHz_HT20&HT40),	FCC ID:
HCT-R-1406-F055	June 30, 2014	VoIP, Hotspot support	ZNFD213CJ



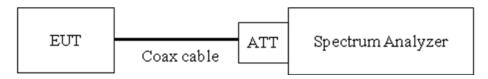
8.2 6dB BANDWIDTH (802.11b/g/n)

Test Requirements and limit, §15.247(a)(2)

The bandwidth at 6dB down from the highest in-band spectral density is measured with a spectrum analyzer connected to the receive antenna while the EUT is operating in transmission mode at the appropriate frequencies.

The minimum permissible 6dB bandwidth is 500 kHz.

TEST CONFIGURATION



■ TEST PROCEDURE

The transmitter output is connected to the Spectrum Analyzer.

The Spectrum Analyzer is set to (Page 5 in KDB 558074, issued 06/05/2014)

RBW = 100 kHz

VBW ≥ 3 x RBW

Detector = Peak

Trace mode = max hold

Sweep = auto couple

Allow the trace to stabilize

Note: We tested 6 dB bandwidth using the automatic bandwidth measurement capability of a spectrum analyzer. X dB is set 6 dB.

FCC PT.15.247 TEST REPORT		www.hct.co.kr	
Test Report No.	Date of Issue:	EUT Type: GSM/WCDMA Phone with Bluetooth4.0, WIFI802.11 b/g/n(2.4GHz_HT20&HT40),	FCC ID:
HCT-R-1406-F055	June 30, 2014	VoIP, Hotspot support	ZNFD213CJ



TEST RESULTS

Conducted 6dB Bandwidth Measurements for 802.11b

802.11b Mode		Measured Bandwidth	Minimum Bandwidth	
Frequency [MHz]	Channel No.	[MHz]	[MHz]	Pass / Fail
2412	1	9.56	0.500	Pass
2437	6	10.02	0.500	Pass
2462	11	9.13	0.500	Pass

Conducted 6dB Bandwidth Measurements for 802.11g

802.11g Mode		Measured Bandwidth	Minimum Bandwidth	
Frequency [MHz]	Channel No.	[MHz]	[MHz]	Pass / Fail
2412	1	15.68	0.500	Pass
2437	6	15.10	0.500	Pass
2462	11	15.17	0.500	Pass

Conducted 6dB Bandwidth Measurements for 802.11n_20 MHz BW

802.11n Mode		Measured Bandwidth	Minimum Bandwidth	
Frequency [MHz]	Channel No.	[MHz]	[MHz]	Pass / Fail
2412	1	16.15	0.500	Pass
2437	6	14.75	0.500	Pass
2462	11	16.68	0.500	Pass

Conducted 6dB Bandwidth Measurements for 802.11n_40 MHz BW

802.11n Mode		Measured Bandwidth	Minimum Bandwidth	
Frequency [MHz]	Channel No.	[MHz]	[MHz]	Pass / Fail
2422	3	35.26	0.500	Pass
2437	6	35.24	0.500	Pass
2452	9	35.19	0.500	Pass

Note: In order to simplify the report, attached plots were only the most wide 6 dB BW channel.

FCC PT.15.247 TEST REPORT	FCC CERTIFICATION REPORT		www.hct.co.kr
Test Report No.	Date of Issue:	EUT Type: GSM/WCDMA Phone with Bluetooth4.0, WIFI802.11 b/g/n(2.4GHz_HT20&HT40),	FCC ID:
HCT-R-1406-F055	June 30, 2014	VoIP, Hotspot support	ZNFD213CJ

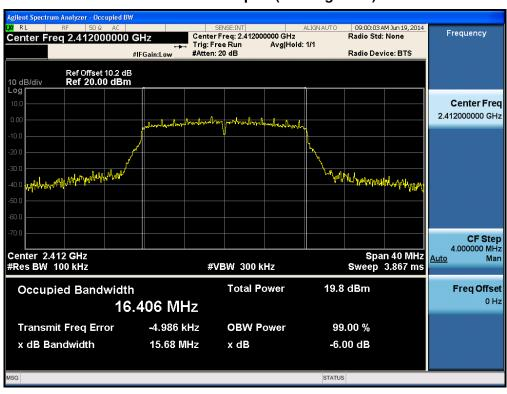


RESULT PLOTS

6dB Bandwidth plot (802.11b-CH 6)



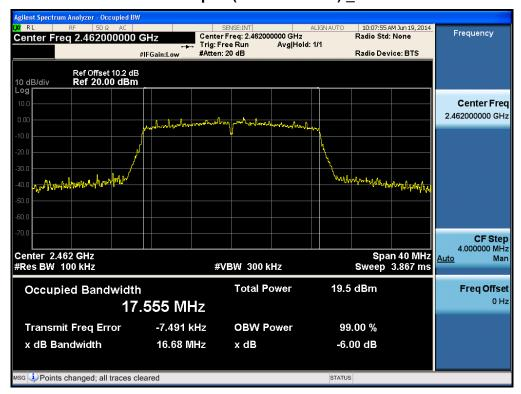
6dB Bandwidth plot (802.11g-CH 1)



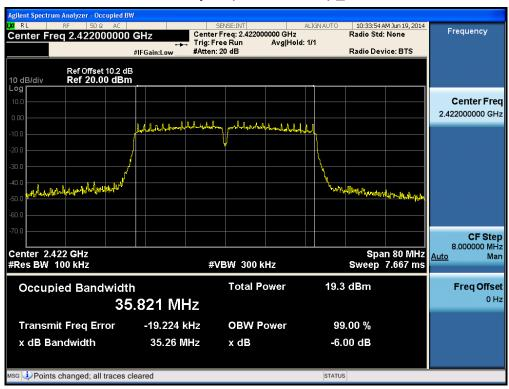
FCC PT.15.247 TEST REPORT		www.hct.co.kr	
Test Report No.	Date of Issue:	EUT Type: GSM/WCDMA Phone with Bluetooth4.0, WIFI802.11 b/g/n(2.4GHz_HT20&HT40),	FCC ID:
HCT-R-1406-F055	June 30, 2014	VoIP, Hotspot support	ZNFD213CJ



6dB Bandwidth plot (802.11n-CH 11) 20 MHz BW



6dB Bandwidth plot (802.11n-CH 3) _40 MHz BW



FCC PT.15.247 TEST REPORT		www.hct.co.kr	
Test Report No.	Date of Issue:	EUT Type: GSM/WCDMA Phone with Bluetooth4.0, WIFI802.11 b/g/n(2.4GHz_HT20&HT40),	FCC ID:
HCT-R-1406-F055	June 30, 2014	VoIP, Hotspot support	ZNFD213CJ

Page 1 4 of 68



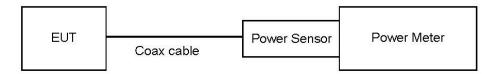
8.3 OUTPUT POWER (802.11b/g/n)

Test Requirements and limit, §15.247(b)(3)

The transmitter output is connected to the input of an RF power sensor. Measurement is made using a broadband power meter capable of making peak and average measurements while the EUT is operating at its maximum duty cycle, at maximum power, and at the appropriate frequencies.

The maximum permissible conducted output power is 1 Watt.

■ TEST CONFIGURATION(20 MHz BW)



■ TEST PROCEDURE(20 MHz BW)

- Peak Power (Procedure 9.1.2 in KDB 558074, issued 06/05/2014)
 - 1. Measure the peak power of the transmitter.
- Average Power (Procedure 9.2.3.1 in KDB 558074, issued 06/05/2014)
 - 1. Measure the duty cycle.
 - 2. Measure the average power of the transmitter. This measurement is an average over both the on and off periods of the transmitter.
 - 3. Add 10 $\log (1/x)$, where x is the duty cycle, to the measured power in order to compute the average power during the actual transmission times.

Note:

1. We apply to the offset in the 2.4 GHz range that was rounded off to the closest tenth dB. So, 20.2 dB is offset for 2.4 GHz Band.

Actual value of loss for the attenuator and cable combination is below table.

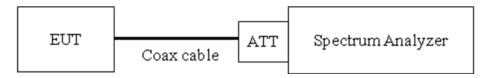
Band	Frequency(MHz)	Loss(dB)
2.4 GHz	2412	20.21
	2437	20.24
	2462	20.24

(Actual value of loss for the attenuator and cable combination)

FCC PT.15.247 TEST REPORT		www.hct.co.kr	
Test Report No.	Date of Issue:	EUT Type: GSM/WCDMA Phone with Bluetooth4.0, WIFI802.11 b/g/n(2.4GHz_HT20&HT40),	FCC ID:
HCT-R-1406-F055	June 30, 2014	VoIP, Hotspot support	ZNFD213CJ



■ TEST CONFIGURATION(40 MHz BW)



■ TEST PROCEDURE(40 MHz BW)

Power sensor(N9121A) is supported only implemented a VBW of 30 MHz. So in case of 40 MHz power measurement, we used the integrated band power method.

The transmitter output is connected to the Spectrum Analyzer. We use the spectrum analyzer's integrated band power measurement function.

The Spectrum Analyzer is set to

Peak Power (Integrated Band Power Method)

RBW = 1 MHz

VBW ≥ 3 x RBW

SPAN ≥ 1.5 x DTS bandwidth

Detector Mode = Peak

Sweep = auto couple

Trace Mode = max hold

Allow trace to fully stabilize.

Use the instrument's band/channel power measurement function with the band limits set equal to the DTS bandwidth edges (for some instruments, this may require a manual override to select peak detector).

Average Power (Procedure 9.2.2.4 in KDB 558074, issued 06/05/2014)

Measure the duty cycle

Set span to at least 1.5 times the OBW

RBW = 1-5 % of the OBW, not to exceed 1 MHz.

VBW ≥ $3 \times RBW$.

Number of points in sweep $\ge 2 \times \text{span} / \text{RBW}$. (This gives bin-to-bin spacing $\le \text{RBW}/2$,

so that narrowband signals are not lost between frequency bins.)

Sweep time = auto.

Detector = RMS(i.e., power averaging)

Do not use sweep triggering. Allow the sweep to "free run".

Trace average at least 100 traces in power averaging(RMS) mode.

Compute power by integrating the spectrum across the OBW of the signal using the instrument's band power measurement function with band limits set equal to the OBW band edges.

Add 10 $\log (1/x)$, where x is the duty cycle, to the measured power in order to compute the average power during the actual transmission times.

FCC PT.15.247 TEST REPORT		www.hct.co.kr	
Test Report No.	Date of Issue:	EUT Type: GSM/WCDMA Phone with Bluetooth4.0, WIFI802.11 b/g/n(2.4GHz_HT20&HT40),	FCC ID:
HCT-R-1406-F055	June 30, 2014	VoIP, Hotspot support	ZNFD213CJ



■ Sample Calculation

Output Power = Reading Value + ATT loss + Cable loss(1 ea) + Duty Cycle Factor Output Power = 10 dBm + 20 dB + 0.8 dB + 0.2 dB = 31.0 dBm

Note:

- 1. Spectrum reading values are not plot data. The power results in plot is already including the actual values of loss for the attenuator and cable combination.
- 2. Spectrum offset = Attenuator loss + Cable loss
- 3. We apply to the offset in the 2.4 GHz range that was rounded off to the closest tenth dB. So, 10.2 dB is offset for 2.4 GHz Band and

Actual value of loss for the attenuator and cable combination is below table.

Band	Band Frequency(MHz)			
	2412	20.21		
2.4 GHz	2437	20.24		
	2462	20.24		

(Actual value of loss for the attenuator and cable combination)

FCC PT.15.247 TEST REPORT		www.hct.co.kr	
Test Report No.	Date of Issue:	EUT Type: GSM/WCDMA Phone with Bluetooth4.0, WIFI802.11 b/g/n(2.4GHz_HT20&HT40),	FCC ID:
HCT-R-1406-F055	June 30, 2014	VoIP, Hotspot support	ZNFD213CJ



■ TEST RESULTS-Peak

Conducted Output Power Measurements (802.11b Mode)

802.11b Mode		Rate	Measured	Limit
Frequency[MHz]	Channel No.	(Mbps)	Power(dBm)	(dBm)
		1 Mbps	18.25	30
2412	1	2 Mbps	18.53	30
2412	ı	5.5 Mbps	19.97	30
		11 Mbps	21.70	30
	6	1 Mbps	19.47	30
2437		2 Mbps	19.75	30
2437		5.5 Mbps	21.32	30
		11 Mbps	22.98	30
		1 Mbps	18.10	30
2462		2 Mbps	18.39	30
2402	11	5.5 Mbps	19.85	30
		11 Mbps	21.54	30

FCC PT.15.247 TEST REPORT		www.hct.co.kr	
Test Report No.	Date of Issue:	EUT Type: GSM/WCDMA Phone with Bluetooth4.0, WIFI802.11 b/g/n(2.4GHz_HT20&HT40),	FCC ID:
HCT-R-1406-F055	June 30, 2014	VoIP, Hotspot support	ZNFD213CJ

Page 1 8 of 68



Conducted Output Power Measurements (802.11g Mode)

802.11g Mode		Rate	Measured	Limit
Frequency[MHz]	Channel No.	(Mbps)	Power(dBm)	(dBm)
		6 Mbps	20.54	30
		9 Mbps	20.58	30
		12 Mbps	20.46	30
2412	1	18 Mbps	20.41	30
2412	1	24 Mbps	20.99	30
		36 Mbps	20.78	30
		48 Mbps	20.85	30
		54 Mbps	20.93	30
		6 Mbps	21.83	30
	6	9 Mbps	21.84	30
		12 Mbps	21.67	30
2437		18 Mbps	21.59	30
2437		24 Mbps	22.16	30
		36 Mbps	22.14	30
		48 Mbps	22.02	30
		54 Mbps	22.05	30
		6 Mbps	20.38	30
		9 Mbps	20.40	30
		12 Mbps	20.22	30
2462	11	18 Mbps	20.23	30
2402	''	24 Mbps	20.76	30
		36 Mbps	20.69	30
		48 Mbps	20.55	30
		54 Mbps	20.56	30

FCC PT.15.247 TEST REPORT		www.hct.co.kr	
Test Report No.	Date of Issue:	EUT Type: GSM/WCDMA Phone with Bluetooth4.0, WIFI802.11 b/g/n(2.4GHz_HT20&HT40),	FCC ID:
HCT-R-1406-F055	June 30, 2014	VoIP, Hotspot support	ZNFD213CJ



Conducted Output Power Measurements (802.11n Mode) _20 MHz BW

802.11n Mode		Rate	Measured	Limit
Frequency[MHz]	Channel No.	(Mbps)	Power(dBm)	(dBm)
		6.5 Mbps	20.55	30
		13 Mbps	20.35	30
		19.5 Mbps	20.38	30
0440	_	26 Mbps	20.97	30
2412	1	39 Mbps	20.72	30
		52 Mbps	20.92	30
		58.5 Mbps	20.88	30
		65 Mbps	20.83	30
		6.5 Mbps	20.76	30
	6	13 Mbps	20.47	30
		19.5 Mbps	20.17	30
0407		26 Mbps	20.71	30
2437		39 Mbps	20.74	30
		52 Mbps	20.83	30
		58.5 Mbps	20.85	30
		65 Mbps	20.77	30
		6.5 Mbps	20.32	30
		13 Mbps	20.16	30
		19.5 Mbps	20.08	30
0460	44	26 Mbps	20.69	30
2462	11	39 Mbps	20.72	30
		52 Mbps	20.82	30
		58.5 Mbps	20.72	30
		65 Mbps	20.52	30

FCC PT.15.247 TEST REPORT		www.hct.co.kr	
Test Report No.	Date of Issue:	EUT Type: GSM/WCDMA Phone with Bluetooth4.0, WIFI802.11 b/g/n(2.4GHz_HT20&HT40),	FCC ID:
HCT-R-1406-F055	June 30, 2014	VoIP, Hotspot support	ZNFD213CJ



Conducted Output Power Measurements (802.11n Mode) _40 MHz BW

802.11n Mode		Rate	Measured	Limit
Frequency[MHz]	Channel No.	(Mbps)	Power(dBm)	(dBm)
		13.5 Mbps	19.79	30
		27 Mbps	19.67	30
		40.5 Mbps	19.56	30
0400		54 Mbps	20.10	30
2422	3	81 Mbps	20.16	30
		108 Mbps	19.72	30
		121.5 Mbps	19.76	30
		135 Mbps	19.74	30
		13.5 Mbps	20.80	30
	6	27 Mbps	20.73	30
		40.5 Mbps	20.60	30
0407		54 Mbps	21.12	30
2437		81 Mbps	21.08	30
		108 Mbps	20.95	30
		121.5 Mbps	20.89	30
		135 Mbps	20.90	30
		13.5 Mbps	19.09	30
		27 Mbps	19.04	30
		40.5 Mbps	19.19	30
2452		54 Mbps	19.47	30
2452	9	81 Mbps	19.44	30
		108 Mbps	19.61	30
		121.5 Mbps	19.54	30
		135 Mbps	19.26	30

FCC PT.15.247 TEST REPORT		www.hct.co.kr	
Test Report No.	Date of Issue:	EUT Type: GSM/WCDMA Phone with Bluetooth4.0, WIFI802.11 b/g/n(2.4GHz_HT20&HT40),	FCC ID:
HCT-R-1406-F055	June 30, 2014	VoIP, Hotspot support	ZNFD213CJ



■ TEST RESULTS-Average

Conducted Output Power Measurements (802.11b Mode)

802.11b Mode					Measured	
Frequency [MHz]	Channel No.	Rate (Mbps)	Measured Power(dBm)	Duty Cycle Factor	Power(dBm) + Duty Cycle Factor	Limit (dBm)
		1 Mbps	15.53	0.035	15.57	30
2412	1	2 Mbps	15.53	0.084	15.61	30
2412	'	5.5 Mbps	15.79	0.188	15.98	30
		11 Mbps	15.57	0.327	15.89	30
	6	1 Mbps	16.72	0.035	16.76	30
0407		2 Mbps	16.68	0.084	16.76	30
2437		5.5 Mbps	16.76	0.188	16.95	30
		11 Mbps	16.52	0.327	16.85	30
		1 Mbps	15.50	0.035	15.53	30
2462	11	2 Mbps	15.45	0.084	15.53	30
		5.5 Mbps	15.48	0.188	15.67	30
		11 Mbps	15.23	0.327	15.56	30

FCC PT.15.247 TEST REPORT		FCC CERTIFICATION REPORT			
Test Report No.	Date of Issue:	EUT Type: GSM/WCDMA Phone with Bluetooth4.0, WIFI802.11 b/g/n(2.4GHz_HT20&HT40),	FCC ID:		
HCT-R-1406-F05	55 June 30, 2014	VoIP, Hotspot support	ZNFD213CJ		



Conducted Output Power Measurements (802.11g Mode)

802.11g N	802.11g Mode				Measured	
Frequency [MHz]	Channel No.	Rate (Mbps)	Measured Power(dBm)	Duty Cycle Factor	Power(dBm) + Duty Cycle Factor	Limit (dBm)
		6 Mbps	12.56	0.273	12.83	30
		9 Mbps	12.55	0.405	12.95	30
		12 Mbps	12.48	0.526	13.01	30
2412	1	18 Mbps	12.24	0.743	12.99	30
2412	•	24 Mbps	12.12	0.995	13.11	30
		36 Mbps	11.81	1.344	13.15	30
		48 Mbps	11.36	1.659	13.01	30
		54 Mbps	11.23	1.871	13.11	30
		6 Mbps	13.89	0.273	14.16	30
	6	9 Mbps	13.80	0.405	14.20	30
		12 Mbps	13.71	0.526	14.23	30
0407		18 Mbps	13.53	0.743	14.27	30
2437		24 Mbps	13.27	0.995	14.26	30
		36 Mbps	12.95	1.344	14.29	30
		48 Mbps	12.63	1.659	14.29	30
		54 Mbps	12.40	1.871	14.27	30
		6 Mbps	12.45	0.273	12.73	30
		9 Mbps	12.38	0.405	12.78	30
		12 Mbps	12.26	0.526	12.78	30
0.400	44	18 Mbps	12.10	0.743	12.84	30
2462	11	24 Mbps	11.88	0.995	12.87	30
		36 Mbps	11.59	1.344	12.93	30
		48 Mbps	11.08	1.659	12.73	30
		54 Mbps	10.98	1.871	12.85	30

FCC PT.15.247 TEST REPORT		www.hct.co.kr	
Test Report No.	Date of Issue:	EUT Type: GSM/WCDMA Phone with Bluetooth4.0, WIFI802.11 b/g/n(2.4GHz_HT20&HT40),	FCC ID:
HCT-R-1406-F055	June 30, 2014	VoIP, Hotspot support	ZNFD213CJ



Conducted Output Power Measurements (802.11n Mode)_ 20 MHz BW

802.11n l	802.11n Mode				Measured	
Frequency [MHz]	Channel No.	Rate (Mbps)	Measured Power(dBm)	Duty Cycle Factor	Power(dBm) + Duty Cycle Factor	Limit (dBm)
		6.5 Mbps	12.65	0.288	12.94	30
		13 Mbps	12.48	0.582	13.07	30
		19.5 Mbps	12.32	0.736	13.06	30
2412	1	26 Mbps	12.18	0.951	13.13	30
2412	•	39 Mbps	11.63	1.174	12.81	30
		52 Mbps	11.41	1.503	12.91	30
		58.5 Mbps	11.30	1.592	12.89	30
		65 Mbps	11.18	1.722	12.90	30
		6.5 Mbps	13.02	0.288	13.30	30
	6	13 Mbps	12.78	0.582	13.36	30
		19.5 Mbps	12.62	0.736	13.36	30
2437		26 Mbps	12.18	0.951	13.13	30
2437		39 Mbps	11.88	1.174	13.05	30
		52 Mbps	11.63	1.503	13.13	30
		58.5 Mbps	11.55	1.592	13.14	30
		65 Mbps	11.40	1.722	13.12	30
		6.5 Mbps	12.31	0.288	12.59	30
		13 Mbps	12.11	0.582	12.69	30
	11	19.5 Mbps	11.93	0.736	12.67	30
2462		26 Mbps	11.81	0.951	12.76	30
		39 Mbps	11.51	1.174	12.69	30
		52 Mbps	11.28	1.503	12.78	30
		58.5 Mbps	11.22	1.592	12.81	30
		65 Mbps	10.84	1.722	12.56	30

FCC PT.15.247 TEST REPORT		FCC CERTIFICATION REPORT			
Test Report No.	Date of Issue:	EUT Type: GSM/WCDMA Phone with Bluetooth4.0, WIFI802.11 b/g/n(2.4GHz_HT20&HT40),	FCC ID:		
HCT-R-1406-F05	55 June 30, 2014	VoIP, Hotspot support	ZNFD213CJ		



Conducted Output Power Measurements (802.11n Mode) _40 MHz BW

802.11n Frequency [MHz]	Mode Channel No.	Rate (Mbps)	Measured Power(dBm)	Duty Cycle Factor	Measured Power(dBm) + Duty Cycle	Limit (dBm)
		12 5 Mbpo	11.47	0.685	Factor 12.15	30
		13.5 Mbps				
		27 Mbps	11.13	1.184	12.31	30
		40.5 Mbps	10.83	1.673	12.51	30
2422	3	54 Mbps	10.54	1.779	12.32	30
		81 Mbps	10.12	2.354	12.47	30
		108 Mbps	9.32	2.618	11.94	30
		121.5 Mbps	9.23	2.784	12.02	30
		135 Mbps	9.12	2.937	12.06	30
	6	13.5 Mbps	12.51	0.685	13.19	30
		27 Mbps	12.12	1.184	13.31	30
		40.5 Mbps	11.83	1.673	13.50	30
0407		54 Mbps	11.49	1.779	13.27	30
2437		81 Mbps	11.14	2.354	13.49	30
		108 Mbps	10.53	2.618	13.14	30
		121.5 Mbps	10.39	2.784	13.18	30
		135 Mbps	10.25	2.937	13.19	30
		13.5 Mbps	10.86	0.685	11.54	30
		27 Mbps	10.46	1.184	11.64	30
		40.5 Mbps	10.17	1.673	11.85	30
	_	54 Mbps	9.94	1.779	11.72	30
2452	9	81 Mbps	9.56	2.354	11.92	30
		108 Mbps	9.19	2.618	11.81	30
		121.5 Mbps	9.02	2.784	11.81	30
		135 Mbps	8.71	2.937	11.64	30

FCC PT.15.247 TEST REPORT		www.hct.co.kr	
Test Report No.	Date of Issue:	EUT Type: GSM/WCDMA Phone with Bluetooth4.0, WIFI802.11 b/g/n(2.4GHz_HT20&HT40),	FCC ID:
HCT-R-1406-F055	June 30, 2014	VoIP, Hotspot support	ZNFD213CJ



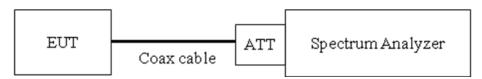
8.4 POWER SPECTRAL DENSITY (802.11b/g/n)

Test Requirements and limit, §15.247(e)

The peak power spectral density is measured with a spectrum analyzer connected to the antenna terminal while the EUT is operating in transmission mode at the appropriate frequencies.

Minimum Standard – the power spectral density conducted from the intentional radiator to the antenna shall not be greater than 8 dBm in any 3 kHz band during any time interval of continuous transmission.

TEST CONFIGURATION



TEST PROCEDURE

We tested according to Procedure 10.2 in KDB 558074, issued 06/05/2014

The spectrum analyzer is set to:

Set analyzer center frequency to DTS channel center frequency.

Span = 1.5 times the DTS channel bandwidth.

 $RBW = 3 kHz \le RBW \le 100 kHz$.

VBW ≥ $3 \times RBW$.

Sweep = auto couple

Detector = peak

Trace Mode = max hold

Allow trace to fully stabilize.

Use the peak marker function to determine the maximum amplitude level within the RBW.

If measured value exceeds limit, reduce RBW (no less than 3 kHz) and repeat.

■ Sample Calculation

PSD = Reading Value + ATT loss + Cable loss(1 ea)

Output Power = -5 dBm + 10 dB + 0.8 dB = 5.8 dBm

Note:

- 1. Spectrum reading values are not plot data. The PSD results in plot is already including the actual values of loss for the attenuator and cable combination.
- 2. Spectrum offset = Attenuator loss + Cable loss
- 3. We apply to the offset in the 2.4 GHz range that was rounded off to the closest tenth dB. So, 10.2 dB is offset for 2.4 GHz Band.

Actual value of loss for the attenuator and cable combination is below table.

FCC PT.15.247 TEST REPORT		FCC CERTIFICATION REPORT	www.hct.co.kr
Test Report No.	Date of Issue:	EUT Type: GSM/WCDMA Phone with Bluetooth4.0, WIFI802.11 b/g/n(2.4GHz_HT20&HT40),	FCC ID:
HCT-R-1406-F055	June 30, 2014	VoIP Hotspot support	ZNED213C ₄ J



Band	Frequency(MHz)	Loss(dB)
	2412	10.21
2.4 GHz	2437	10.24
	2462	10.24

(Actual value of loss for the attenuator and cable combination)

■ TEST RESULTS

Conducted Power Density Measurements

Eroguepov	ency Channel Test Result				
Frequency (MHz)	No.	Mode	PSD	Limit	Pass/Fail
(1411 12)	(1011 12)		(dBm)	(dBm)	
2412	1		-6.607	8	Pass
2437	6	802.11b	-6.707	8	Pass
2462	11		-7.684	8	Pass
2412	1		-11.328	8	Pass
2437	6	802.11g	-10.563	8	Pass
2462	11		-11.316	8	Pass
2412	1	802.11n	-11.707	8	Pass
2437	6	(20 MHz	-12.131	8	Pass
2462	11	BW)	-11.691	8	Pass
2422	3	802.11n	-15.916	8	Pass
2437	6	(40 MHz	-15.521	8	Pass
2452	9	BW)	-17.439	8	Pass

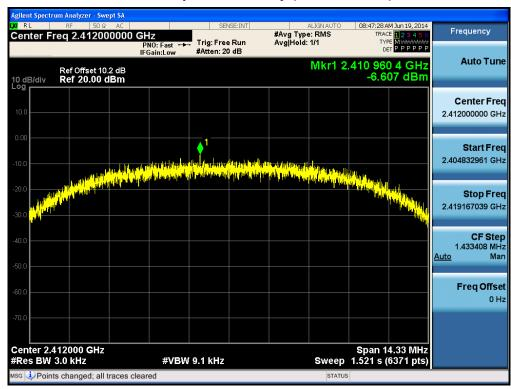
Note: In order to simplify the report, attached plots were only the highest PSD channel.

FCC PT.15.247 TEST REPORT		www.hct.co.kr	
Test Report No.	Date of Issue:	EUT Type: GSM/WCDMA Phone with Bluetooth4.0, WIFI802.11 b/g/n(2.4GHz_HT20&HT40),	FCC ID:
HCT-R-1406-F055	June 30, 2014	VoIP, Hotspot support	ZNFD213CJ

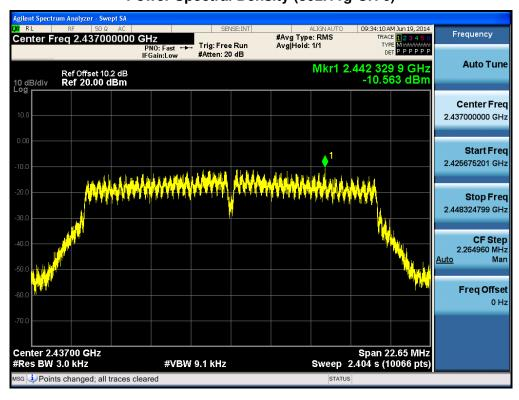


RESULT PLOTS

Power Spectral Density (802.11b-CH 1)



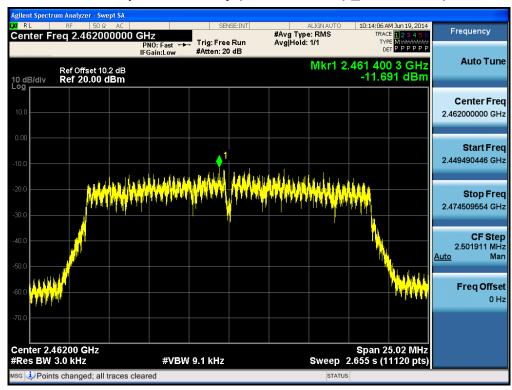
Power Spectral Density (802.11g-CH 6)



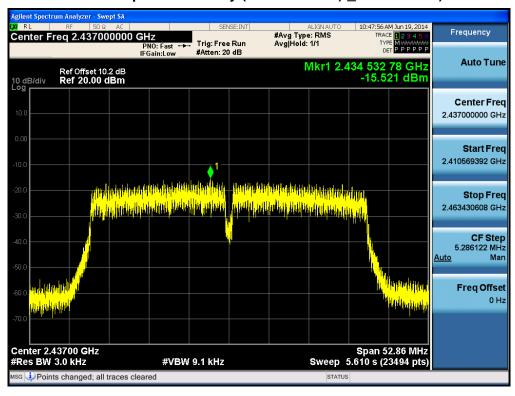
FCC PT.15.247 TEST REPORT		FCC CERTIFICATION REPORT	www.hct.co.kr
Test Report No.	Date of Issue:	EUT Type: GSM/WCDMA Phone with Bluetooth4.0, WIFI802.11 b/g/n(2.4GHz_HT20&HT40),	FCC ID:
HCT-R-1406-F055	June 30, 2014	VoIP, Hotspot support	ZNFD213CJ



Power Spectral Density (802.11n-CH 11) _ 20 MHz BW)



Power Spectral Density (802.11n-CH 6) _ 40 MHz BW)



FCC PT.15.247 TEST REPORT		FCC CERTIFICATION REPORT	www.hct.co.kr
Test Report No.	Date of Issue:	EUT Type: GSM/WCDMA Phone with Bluetooth4.0, WIFI802.11 b/g/n(2.4GHz_HT20&HT40),	FCC ID:
HCT-R-1406-F055	June 30, 2014	VoIP, Hotspot support	ZNFD213CJ

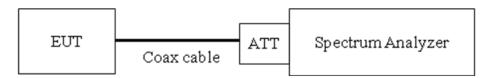


8.5 OUT OF BAND EMISSIONS AT THE BAND EDGE/ CONDUCTED SPURIOUS EMISSIONS Test Requirements and limit, §15.247(d)

In any 100 kHz bandwidth outside the frequency band in which the spread spectrum or digitally modulated intentional radiator is operating, the radio frequency power that is produced by the intentional radiator shall be at least 20 dB below that in the 100 kHz bandwidth within the band that contains the highest level of the desired power, based on either an RF conducted or a radiated measurement, provided the transmitter demonstrates compliance with the peak conducted power limits. If the transmitter complies with the conducted power limits based on the use of RMS averaging over a time interval, as permitted under paragraph (b)(3) of this section, the attenuation required under this paragraph shall be 30 dB instead of 20 dB. Attenuation below the general limits specified in § 15.209(a) is not required. In addition, radiated emissions which fall in the restricted bands, as defined in § 15.205(a), must also comply with the radiated emission limits specified in § 15.205(c)).

Limit: 20 dBc

TEST CONFIGURATION



■ TEST PROCEDURE

The transmitter output is connected to the spectrum analyzer. (Procedure 11.0 in KDB 558074, issued 06/05/2014)

RBW = 100 kHz

VBW ≥ 3 x RBW

Set span to encompass the spectrum to be examined

Detector = Peak

Trace Mode = max hold

Sweep time = auto couple

Ensure that the number of measurement points ≥ Span/RBW

Allow trace to fully stabilize.

Use peak marker function to determine the maximum amplitude level.

Measurements are made over the 30 MHz to 10th harmonic range with the transmitter set to the lowest, middle, and highest channels.

Note:

- 1. The band edge results in plot is already including the actual values of loss for the attenuator and cable combination.
- 2. Spectrum offset = Attenuator loss + Cable loss
- 3. We apply to the offset in the 2.4 GHz range that was rounded off to the closest tenth dB. So, 10.2 dB is

FCC PT.15.247 TEST REPORT		FCC CERTIFICATION REPORT	www.hct.co.kr
Test Report No.	Date of Issue:	EUT Type: GSM/WCDMA Phone with Bluetooth4.0, WIFI802.11 b/g/n(2.4GHz_HT20&HT40),	FCC ID:
HCT-R-1406-F055	June 30, 2014	VoIP, Hotspot support	ZNFD213CJ



offset for 2.4 GHz Band. Actual value of loss for the attenuator and cable combination is below table.

Band	Frequency(MHz)	Loss(dB)
	2412	10.21
2.4 GHz	2437	10.24
	2462	10.24

(Actual value of loss for the attenuator and cable combination)

- 4. In case of conducted spurious emissions test, please check factors blow table.
- 5. In order to simplify the report, attached plots were only the worst case channel.

■ FACTORS FOR FREQUENCY

30 9.95 100 10.01 200 10.03 300 10.04 400 10.05 500 10.04 600 10.03 700 10.09 800 10.10 900 10.08 1000 10.11 2000 10.25 2400* 10.19 2500* 10.26 3000 10.27 4000 10.22 5000 10.48 5700* 10.42 5800* 10.48
200 10.03 300 10.04 400 10.05 500 10.04 600 10.03 700 10.09 800 10.10 900 10.08 1000 10.11 2000 10.25 2400* 10.19 2500* 10.26 3000 10.27 4000 10.22 5000 10.48 5700* 10.42 5800* 10.48
300 10.04 400 10.05 500 10.04 600 10.03 700 10.09 800 10.10 900 10.08 1000 10.11 2000 10.25 2400* 10.19 2500* 10.26 3000 10.27 4000 10.22 5000 10.48 5700* 10.42 5800* 10.48
400 10.05 500 10.04 600 10.03 700 10.09 800 10.10 900 10.08 1000 10.11 2000 10.25 2400* 10.19 2500* 10.26 3000 10.27 4000 10.22 5000 10.48 5700* 10.42 5800* 10.48
500 10.04 600 10.03 700 10.09 800 10.10 900 10.08 1000 10.11 2000 10.25 2400* 10.19 2500* 10.26 3000 10.27 4000 10.22 5000 10.48 5700* 10.42 5800* 10.48
600 10.03 700 10.09 800 10.10 900 10.08 1000 10.11 2000 10.25 2400* 10.19 2500* 10.26 3000 10.27 4000 10.22 5000 10.48 5700* 10.42 5800* 10.48
700 10.09 800 10.10 900 10.08 1000 10.11 2000 10.25 2400* 10.19 2500* 10.26 3000 10.27 4000 10.22 5000 10.48 5700* 10.42 5800* 10.48
800 10.10 900 10.08 1000 10.11 2000 10.25 2400* 10.19 2500* 10.26 3000 10.27 4000 10.22 5000 10.48 5700* 10.42 5800* 10.48
900 10.08 1000 10.11 2000 10.25 2400* 10.19 2500* 10.26 3000 10.27 4000 10.22 5000 10.48 5700* 10.42 5800* 10.48
1000 10.11 2000 10.25 2400* 10.19 2500* 10.26 3000 10.27 4000 10.22 5000 10.48 5700* 10.42 5800* 10.48
2000 10.25 2400* 10.19 2500* 10.26 3000 10.27 4000 10.22 5000 10.48 5700* 10.42 5800* 10.48
2400* 10.19 2500* 10.26 3000 10.27 4000 10.22 5000 10.48 5700* 10.42 5800* 10.48
2500* 10.26 3000 10.27 4000 10.22 5000 10.48 5700* 10.42 5800* 10.48
3000 10.27 4000 10.22 5000 10.48 5700* 10.42 5800* 10.48
4000 10.22 5000 10.48 5700* 10.42 5800* 10.48
5000 10.48 5700* 10.42 5800* 10.48
5700* 10.42 5800* 10.48
5800* 10.48
6000 10.48
7000 10.57
8000 10.45
9000 10.50
10000 10.64
11000 10.69
12000 10.75

FCC PT.15.247 TEST REPORT		FCC CERTIFICATION REPORT	www.hct.co.kr
Test Report No.	Date of Issue:	EUT Type: GSM/WCDMA Phone with Bluetooth4.0, WIFI802.11 b/g/n(2.4GHz_HT20&HT40),	FCC ID:
HCT-R-1406-F055	June 30, 2014	VoIP, Hotspot support	ZNFD213CJ



10.92
11.90
11.00
11.03
10.93
10.96
10.85
12.11
11.17
10.99
11.12
11.10
11.42

Note: 1. '*' is fundamental frequency range.

FCC PT.15.247 TEST REPORT		FCC CERTIFICATION REPORT	www.hct.co.kr
Test Report No.	Date of Issue:	EUT Type: GSM/WCDMA Phone with Bluetooth4.0, WIFI802.11 b/g/n(2.4GHz_HT20&HT40),	FCC ID:
HCT-R-1406-F055	June 30, 2014	VoIP, Hotspot support	ZNFD213CJ

^{2.} Factor = Cable loss + Attenuator loss

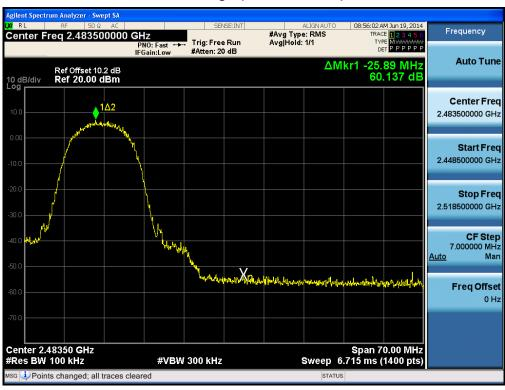


RESULT PLOTS

BandEdge (802.11b-CH1)



BandEdge (802.11b-CH11)



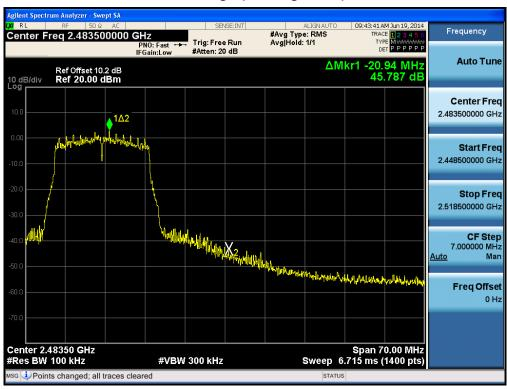
FCC PT.15.247 TEST REPORT		FCC CERTIFICATION REPORT	www.hct.co.kr
Test Report No.	Date of Issue:	EUT Type: GSM/WCDMA Phone with Bluetooth4.0, WIFI802.11 b/g/n(2.4GHz_HT20&HT40),	FCC ID:
HCT-R-1406-F055	June 30, 2014	VoIP, Hotspot support	ZNFD213CJ



BandEdge (802.11g-CH1)



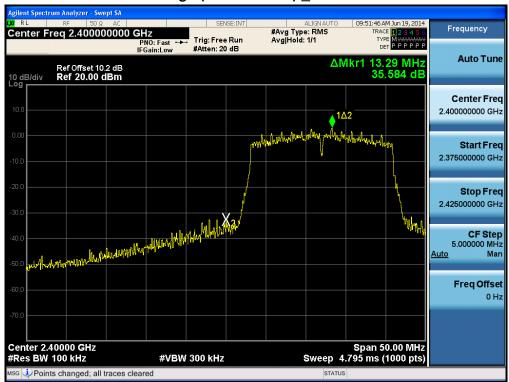
BandEdge (802.11g-CH11)



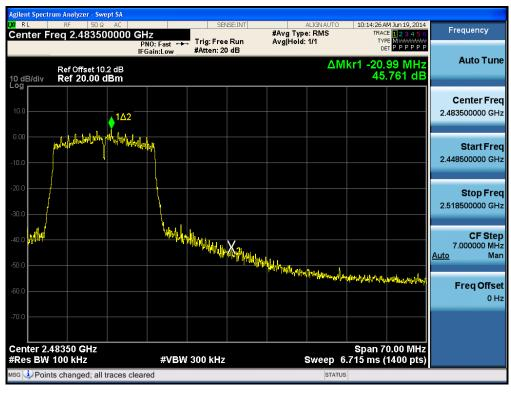
FCC PT.15.247 TEST REPORT		FCC CERTIFICATION REPORT	www.hct.co.kr
Test Report No.	Date of Issue:	EUT Type: GSM/WCDMA Phone with Bluetooth4.0, WIFI802.11 b/g/n(2.4GHz_HT20&HT40),	FCC ID:
HCT-R-1406-F055	June 30, 2014	VoIP, Hotspot support	ZNFD213CJ



Band Edge (802.11n-CH1) _ 20 MHz BW



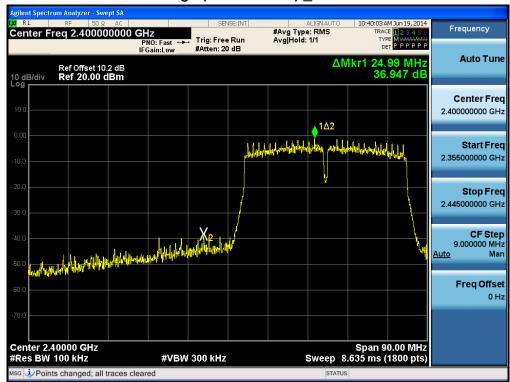
Band Edge (802.11n-CH11) _ 20 MHz BW



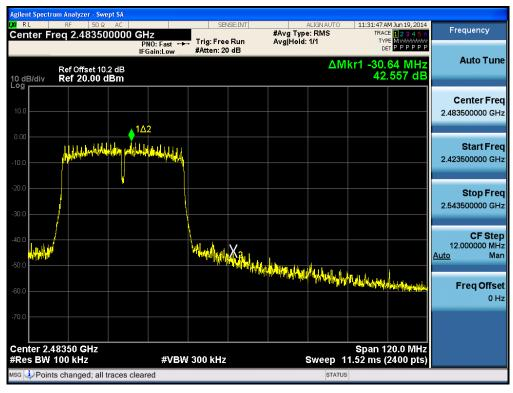
FCC PT.15.247 TEST REPORT		FCC CERTIFICATION REPORT	www.hct.co.kr
Test Report No.	Date of Issue:	EUT Type: GSM/WCDMA Phone with Bluetooth4.0, WIFI802.11 b/g/n(2.4GHz_HT20&HT40),	FCC ID:
HCT-R-1406-F055	June 30, 2014	VoIP, Hotspot support	ZNFD213CJ



Band Edge (802.11n-CH1) _ 40 MHz BW



Band Edge (802.11n-CH11) _ 40 MHz BW

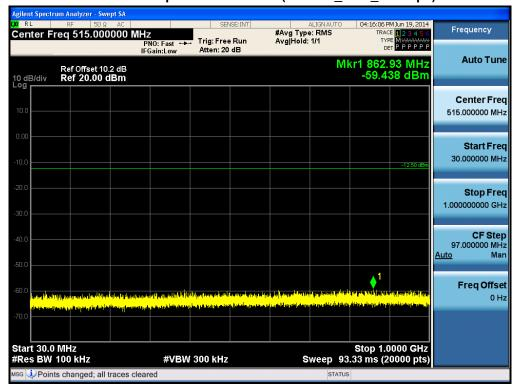


FCC PT.15.247 TEST REPORT		FCC CERTIFICATION REPORT	www.hct.co.kr
Test Report No.	Date of Issue:	EUT Type: GSM/WCDMA Phone with Bluetooth4.0, WIFI802.11 b/g/n(2.4GHz_HT20&HT40),	FCC ID:
HCT-R-1406-F055	June 30, 2014	VoIP, Hotspot support	ZNFD213CJ

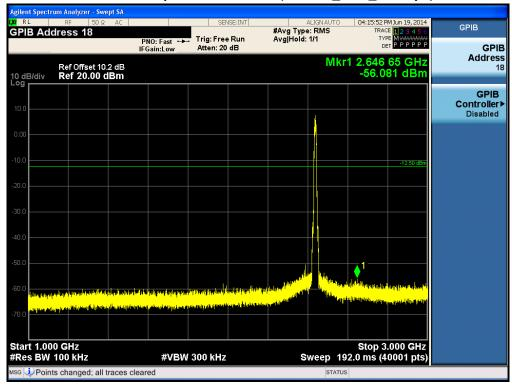


30 MHz ~ 1 GHz

Conducted Spurious Emission (802.11b_Ch.6_11 Mbps)



1 GHz ~ 3 GHz

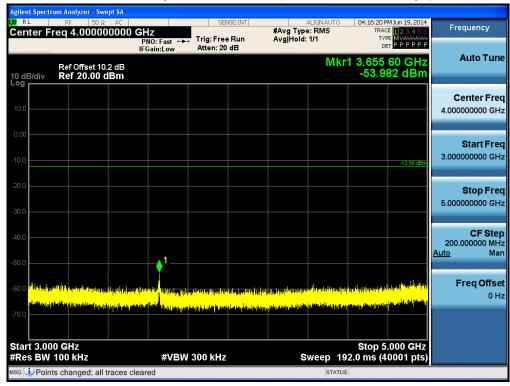


FCC PT.15.247 TEST REPORT	FCC CERTIFICATION REPORT		www.hct.co.kr
Test Report No.	Date of Issue:	EUT Type: GSM/WCDMA Phone with Bluetooth4.0, WIFI802.11 b/g/n(2.4GHz_HT20&HT40),	FCC ID:
HCT-R-1406-F055	June 30, 2014	VoIP, Hotspot support	ZNFD213CJ

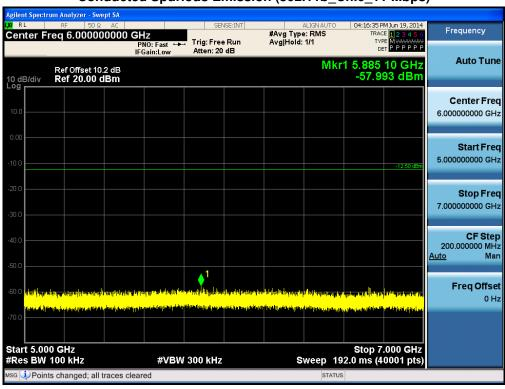


3 GHz ~ 5 GHz

Conducted Spurious Emission (802.11b_Ch.6_11 Mbps)



5 GHz ~ 7 GHz

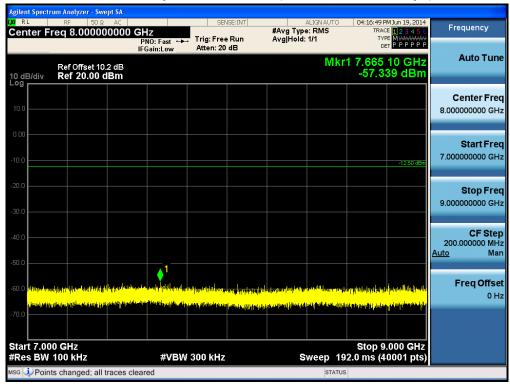


FCC PT.15.247 TEST REPORT	FCC CERTIFICATION REPORT		www.hct.co.kr
Test Report No.	Date of Issue:	EUT Type: GSM/WCDMA Phone with Bluetooth4.0, WIFI802.11 b/g/n(2.4GHz_HT20&HT40),	FCC ID:
HCT-R-1406-F055	June 30, 2014	VoIP, Hotspot support	ZNFD213CJ

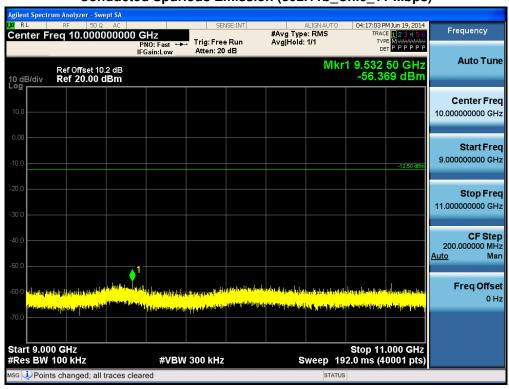


7 GHz ~ 9 GHz

Conducted Spurious Emission (802.11b_Ch.6_11 Mbps)



9 GHz ~ 11 GHz

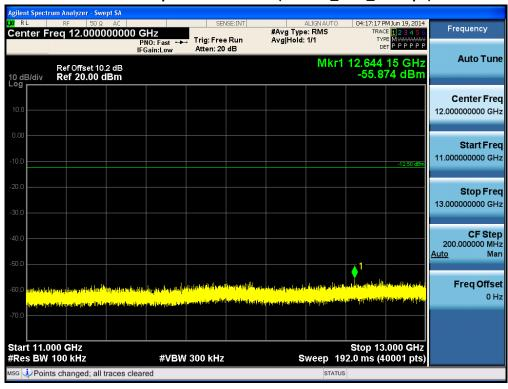


FCC PT.15.247 TEST REPORT	FCC CERTIFICATION REPORT		www.hct.co.kr
Test Report No.	Date of Issue:	EUT Type: GSM/WCDMA Phone with Bluetooth4.0, WIFI802.11 b/g/n(2.4GHz_HT20&HT40),	FCC ID:
HCT-R-1406-F055	June 30, 2014	VoIP, Hotspot support	ZNFD213CJ

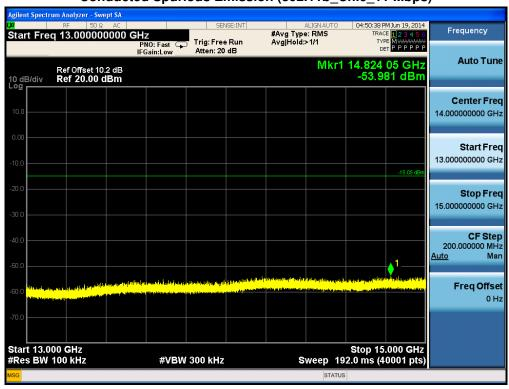


11 GHz ~ 13 GHz

Conducted Spurious Emission (802.11b_Ch.6_11 Mbps)



13 GHz ~ 15 GHz

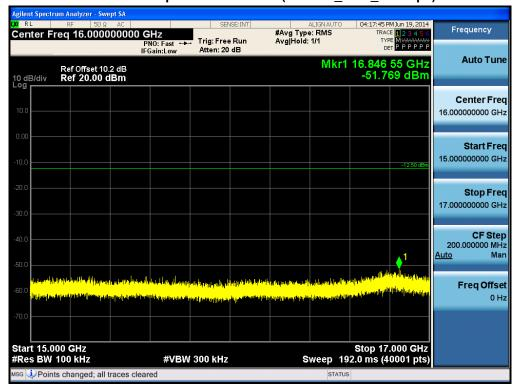


FCC PT.15.247 TEST REPORT	FCC CERTIFICATION REPORT		www.hct.co.kr
Test Report No.	Date of Issue:	EUT Type: GSM/WCDMA Phone with Bluetooth4.0, WIFI802.11 b/g/n(2.4GHz_HT20&HT40),	FCC ID:
HCT-R-1406-F055	June 30, 2014	VoIP, Hotspot support	ZNFD213CJ

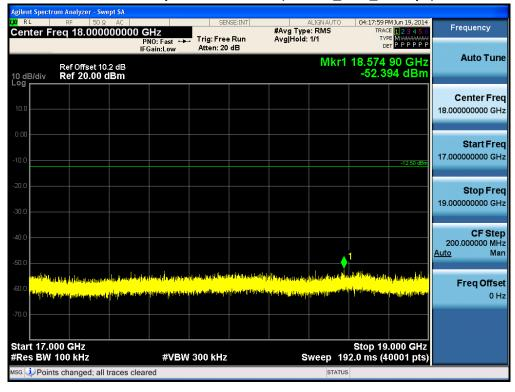


15 GHz ~ 17 GHz

Conducted Spurious Emission (802.11b_Ch.6_11 Mbps)



17 GHz ~ 19 GHz

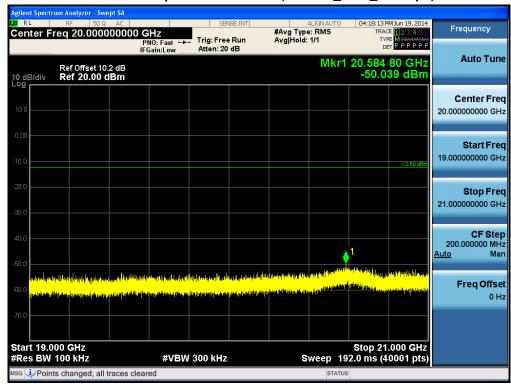


FCC PT.15.247 TEST REPORT	FCC CERTIFICATION REPORT		www.hct.co.kr
Test Report No.	Date of Issue:	EUT Type: GSM/WCDMA Phone with Bluetooth4.0, WIFI802.11 b/g/n(2.4GHz_HT20&HT40),	FCC ID:
HCT-R-1406-F055	June 30, 2014	VoIP, Hotspot support	ZNFD213CJ

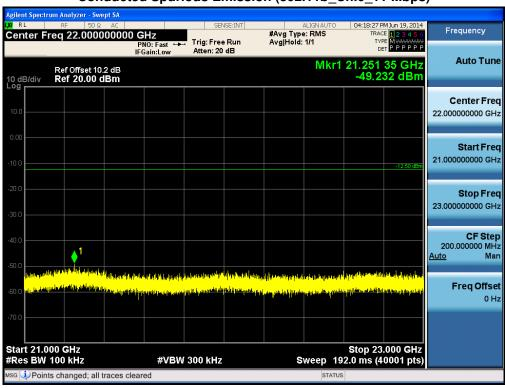


19 GHz ~ 21 GHz

Conducted Spurious Emission (802.11b_Ch.6_11 Mbps)



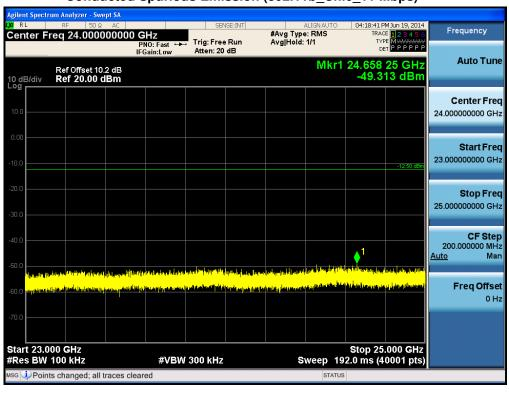
21 GHz ~ 23 GHz



FCC PT.15.247 TEST REPORT	FCC CERTIFICATION REPORT		www.hct.co.kr
Test Report No.	Date of Issue:	EUT Type: GSM/WCDMA Phone with Bluetooth4.0, WIFI802.11 b/g/n(2.4GHz_HT20&HT40),	FCC ID:
HCT-R-1406-F055	June 30, 2014	VoIP, Hotspot support	ZNFD213CJ



23 GHz ~ 25 GHz



FCC PT.15.247 TEST REPORT	FCC CERTIFICATION REPORT		www.hct.co.kr
Test Report No.	Date of Issue:	EUT Type: GSM/WCDMA Phone with Bluetooth4.0, WIFI802.11 b/g/n(2.4GHz_HT20&HT40),	FCC ID:
HCT-R-1406-F055	June 30, 2014	VoIP, Hotspot support	ZNFD213CJ



8.6 RADIATED MEASUREMENT.

8.6.1 RADIATED SPURIOUS EMISSIONS.

Test Requirements and limit, §15.205, §15.209

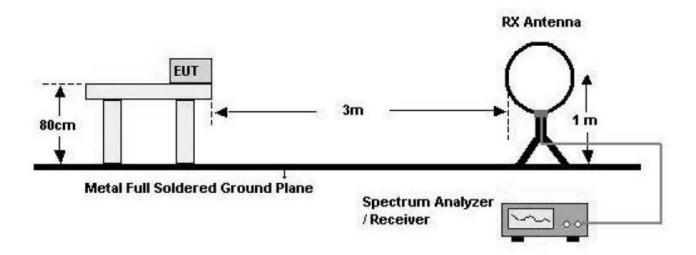
Frequency (MHz)	Field Strength (uV/m)	Measurement Distance (m)
0.009 - 0.490	2400/F(kHz)	300
0.490 - 1.705	24000/F(kHz)	30
1.705 – 30	30	30
30-88	100	3
88-216	150	3
216-960	200	3
Above 960	500	3

FCC PT.15.247 TEST REPORT	FCC CERTIFICATION REPORT		www.hct.co.kr
Test Report No.	Date of Issue:	EUT Type: GSM/WCDMA Phone with Bluetooth4.0, WIFI802.11 b/g/n(2.4GHz_HT20&HT40),	FCC ID:
HCT-R-1406-F055	June 30, 2014	VoIP, Hotspot support	ZNFD213CJ

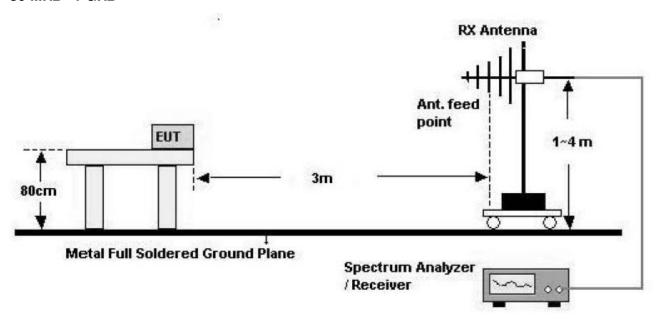


Test Configuration

Below 30 MHz



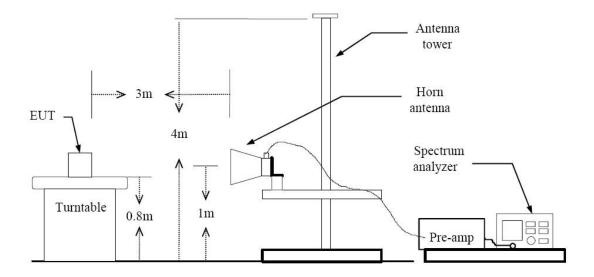
30 MHz - 1 GHz



FCC PT.15.247 TEST REPORT	FCC CERTIFICATION REPORT		www.hct.co.kr
Test Report No.	Date of Issue:	EUT Type: GSM/WCDMA Phone with Bluetooth4.0, WIFI802.11 b/g/n(2.4GHz_HT20&HT40),	FCC ID:
HCT-R-1406-F055	June 30, 2014	VoIP, Hotspot support	ZNFD213CJ



Above 1 GHz



TEST PROCEDURE USED

Method 12.1 in KDB 558074, issued 06/05/2014)

Spectrum Setting

- Peak

Peak emission levels are measured by setting the instrument as follows:

RBW = cf. Table 1.

VBW ≥ $3 \times RBW$.

Detector = Peak.

Sweep time = auto.

Trace mode = max hold.

Allow sweeps to continue until the trace stabilizes.

(Note that the required measurement time may be longer for low duty cycle applications).

Table 1 —RBW as a function of frequency

Frequency	RBW
9-150 kHz	200-300 Hz
0.15-30 MHz	9-10 kHz
30-1000 MHz	100-120 kHz
> 1000 MHz	1 MHz

FCC PT.15.247 TEST REPORT		FCC CERTIFICATION REPORT	
Test Report No.	Date of Issue:	EUT Type: GSM/WCDMA Phone with Bluetooth4.0, WIFI802.11 b/g/n(2.4GHz_HT20&HT40),	FCC ID:
HCT-R-1406-F05	55 June 30, 2014	VoIP, Hotspot support	ZNFD213CJ



- Average

Set RBW = 1 MHz

Set VBW ≥ 1/T.(at least 100 times less than the resolution bandwidth, but no less than 10 Hz.)

Select spectrum analyzer linear display mode.

Detector = Peak.

Sweep time = auto.

Trace mode = max hold.

Note:

- 1. We are performed the RSE and radiated band edge using standard radiated method.
- 2. The actual setting value of VBW for $802.11\ b/g/n$

Mode	Worst Data rate (Mbps)	T _{on}	T _{total}	Duty Cycle (%)	VBW(1/T) (Hz)	The actual setting value of VBW (Hz)
b	1	12.200	12.300	99.19	82	1000
g	6	2.000	2.130	93.90	500	1000
n_20 MHz BW	6.5	1.868	1.996	93.59	535	1000
n_40 MHz BW	13	0.890	1.042	85.41	1124	3000

FCC PT.15.247 TEST REPORT		FCC CERTIFICATION REPORT	www.hct.co.kr
Test Report No.	Date of Issue:	EUT Type: GSM/WCDMA Phone with Bluetooth4.0, WIFI802.11 b/g/n(2.4GHz_HT20&HT40),	FCC ID:
HCT-R-1406-F055	June 30, 2014	VoIP, Hotspot support	ZNFD213CJ



TEST RESULTS

9 kHz - 30MHz

Operation Mode: Normal Mode

Frequency	Reading	Ant. factor	Cable loss	Ant. POL	Total	Limit	Margin		
MHz	dBμV	dB /m	dB	(H/V)	dBμV/m	dBμV/m	dB		
	No Critical peaks found								

Notes:

- 1. Measuring frequencies from 9 kHz to the 30MHz.
- 2. The reading of emissions are attenuated more than 20 dB below the permissible limits or the field strength is too small to be measured.
- 3. Distance extrapolation factor = 40 log (specific distance / test distance) (dB)
- 4. Limit line = specific Limits (dBuV) + Distance extrapolation factor
- 5. We have done x, y, z planes in EUT and horizontal and vertical polarization in detecting antenna.

FCC PT.15.247 TEST REPORT		FCC CERTIFICATION REPORT	www.hct.co.kr
Test Report No.	Date of Issue:	EUT Type: GSM/WCDMA Phone with Bluetooth4.0, WIFI802.11 b/g/n(2.4GHz_HT20&HT40),	FCC ID:
HCT-R-1406-F055	June 30, 2014	VoIP, Hotspot support	ZNFD213CJ



TEST RESULTS

Below 1 GHz

Operation Mode: Normal Mode

Frequency	Reading	Ant. factor	Cable loss	Ant. POL	Total	Limit	Margin		
MHz	$dB\mu V$	dB /m	dB	(H/V)	dBμV/m	dBμV/m	dB		
	No Critical peaks found								

Notes:

- 1. Measuring frequencies from 30 MHz to the 1 GHz.
- 2. Radiated emissions measured in frequency range from 30 MHz to 1000 MHz were made with an instrument using Quasi peak detector mode.
- 3. We have done x, y, z planes in EUT and horizontal and vertical polarization in detecting antenna.



Above 1 GHz

Operation Mode: 802.11 b

Transfer Rate: 1 Mbps

Operating Frequency 2412

Channel No. 01 Ch

Frequency	Reading	AN.+CL-AMP G	ANT. POL	Total	Limit	Margin	Measurement
[MHz]	dBuV	[dB]	[H/V]	[dBuV/m]	[dBuV/m]	[dB]	Туре
4824	51.94	-4.25	V	47.69	73.98	26.29	PK
4824	38.34	-4.25	V	34.09	53.98	19.89	AV
7236	51.57	5.21	V	56.78	73.98	17.20	PK
7236	38.02	5.21	V	43.23	53.98	10.75	AV
4824	52.31	-4.25	Н	48.06	73.98	25.92	PK
4824	38.24	-4.25	Н	33.99	53.98	19.99	AV
7236	51.80	5.21	Н	57.01	73.98	16.97	PK
7236	37.96	5.21	Н	43.17	53.98	10.81	AV

Operation Mode: 802.11 g

Transfer Rate: 6 Mbps

Operating Frequency 2412

Channel No. 01 Ch

Frequency	Reading	AN.+CL-AMP G	ANT. POL	Total	Limit	Margin	Measurement
[MHz]	dBuV	[dB]	[H/V]	[dBuV/m]	[dBuV/m]	[dB]	Туре
4824	51.82	-4.25	V	47.57	73.98	26.41	PK
4824	38.11	-4.25	V	33.86	53.98	20.12	AV
7236	51.87	5.21	V	57.08	73.98	16.90	PK
7236	37.85	5.21	V	43.06	53.98	10.92	AV
4824	51.60	-4.25	Н	47.35	73.98	26.63	PK
4824	38.18	-4.25	Н	33.93	53.98	20.05	AV
7236	51.65	5.21	Н	56.86	73.98	17.12	PK
7236	37.93	5.21	Н	43.14	53.98	10.84	AV

FCC PT.15.247 TEST REPORT		FCC CERTIFICATION REPORT	www.hct.co.kr
Test Report No.	Date of Issue:	EUT Type: GSM/WCDMA Phone with Bluetooth4.0, WIFI802.11 b/g/n(2.4GHz_HT20&HT40),	FCC ID:
HCT-R-1406-F055	June 30, 2014	VoIP, Hotspot support	ZNFD213CJ



Operation Mode: 802.11 n_20 MHz BW

Transfer Rate: 6.5 Mbps

Operating Frequency 2412

Channel No. 01 Ch

Frequency	Reading	AN.+CL-AMP G	ANT. POL	Total	Limit	Margin	Measurement
[MHz]	dBuV	[dB]	[H/V]	[dBuV/m]	[dBuV/m]	[dB]	Type
4824	51.37	-4.25	V	47.12	73.98	26.86	PK
4824	38.09	-4.25	V	33.84	53.98	20.14	AV
7236	51.55	5.21	V	56.76	73.98	17.22	PK
7236	37.97	5.21	V	43.18	53.98	10.80	AV
4824	51.52	-4.25	Н	47.27	73.98	26.71	PK
4824	38.24	-4.25	Н	33.99	53.98	19.99	AV
7236	51.69	5.21	Н	56.90	73.98	17.08	PK
7236	37.95	5.21	Н	43.16	53.98	10.82	AV

Operation Mode: 802.11 n_40 MHz BW

Transfer Rate: 13.5 Mbps

Operating Frequency 2422

Channel No. 03 Ch

Frequency	Reading	AN.+CL-AMP G	ANT. POL	Total	Limit	Margin	Measurement
[MHz]	dBuV	[dB]	[H/V]	[dBuV/m]	[dBuV/m]	[dB]	Type
4844	51.69	-3.90	V	47.79	73.98	26.19	PK
4844	38.02	-3.90	٧	34.12	53.98	19.86	AV
7266	51.52	4.91	V	56.43	73.98	17.55	PK
7266	37.96	4.91	V	42.87	53.98	11.11	AV
4844	51.87	-3.90	Н	47.97	73.98	26.01	PK
4844	38.04	-3.90	Н	34.14	53.98	19.84	AV
7266	51.71	4.91	Н	56.62	73.98	17.36	PK
7266	37.86	4.91	Н	42.77	53.98	11.21	AV

Notes:

- 1. Measuring frequencies from 1 GHz to the 10th harmonic of highest fundamental frequency.
- 2. Measurements above show only up to 6 maximum emissions noted, or would be lesser if no specific emissions from the EUT are recorded (ie: margin > 20 dB from the applicable limit) and considered that's already beyond the background noise floor.

FCC PT.15.247 TEST REPORT		FCC CERTIFICATION REPORT	www.hct.co.kr
Test Report No.	Date of Issue:	EUT Type: GSM/WCDMA Phone with Bluetooth4.0, WIFI802.11 b/g/n(2.4GHz_HT20&HT40),	FCC ID:
HCT-R-1406-F055	June 30, 2014	VoIP, Hotspot support	ZNFD213CJ



- 3. Radiated emissions measured in frequency above 1000MHz were made with an instrument using Peak detector mode and average detector mode of the emission shown in Actual FS column.
- 4. Total = Reading Value + Antenna Factor + Cable Loss Amp Gain
- 5. We have done 802.11b/g/n mode and all data rate. Worst data rate is the lowest data of each mode.
- 6. We have done x, y, z planes in EUT and horizontal and vertical polarization in detecting antenna.

FCC PT.15.247 TEST REPORT		FCC CERTIFICATION REPORT	www.hct.co.kr
Test Report No.	Date of Issue:	EUT Type: GSM/WCDMA Phone with Bluetooth4.0, WIFI802.11 b/g/n(2.4GHz_HT20&HT40),	FCC ID:
HCT-R-1406-F055	June 30, 2014	VoIP, Hotspot support	ZNFD213CJ

Page 5 2 of 68



Operation Mode: 802.11 b

Transfer Rate: 1 Mbps

Operating Frequency 2437

Channel No. 06 Ch

Frequency	Reading	AN.+CL-AMP G	ANT. POL	Total	Limit	Margin	Measurement
[MHz]	dBuV	[dB]	[H/V]	[dBuV/m]	[dBuV/m]	[dB]	Type
4874	51.88	-3.93	V	47.95	73.98	26.03	PK
4874	38.13	-3.93	V	34.20	53.98	19.78	AV
7311	51.29	4.97	V	56.26	73.98	17.72	PK
7311	38.05	4.97	V	43.02	53.98	10.96	AV
4874	51.92	-3.93	Н	47.99	73.98	25.99	PK
4874	38.05	-3.93	Н	34.12	53.98	19.86	AV
7311	51.69	4.97	Н	56.66	73.98	17.32	PK
7311	38.02	4.97	Н	42.99	53.98	10.99	AV

Operation Mode: 802.11 g

Transfer Rate: 6 Mbps

Operating Frequency 2437

Channel No. 06 Ch

Frequency	Reading	AN.+CL-AMP G	ANT. POL	Total	Limit	Margin	Measurement
[MHz]	dBuV	[dB]	[H/V]	[dBuV/m]	[dBuV/m]	[dB]	Type
4874	51.67	-3.93	V	47.74	73.98	26.24	PK
4874	37.74	-3.93	V	33.81	53.98	20.17	AV
7311	51.34	4.97	V	56.31	73.98	17.67	PK
7311	38.01	4.97	V	42.98	53.98	11.00	AV
4874	51.78	-3.93	Н	47.85	73.98	26.13	PK
4874	37.85	-3.93	Н	33.92	53.98	20.06	AV
7311	51.57	4.97	Н	56.54	73.98	17.44	PK
7311	38.05	4.97	Н	43.02	53.98	10.96	AV

FCC PT.15.247 TEST REPORT		FCC CERTIFICATION REPORT	www.hct.co.kr
Test Report No.	Date of Issue:	EUT Type: GSM/WCDMA Phone with Bluetooth4.0, WIFI802.11 b/g/n(2.4GHz_HT20&HT40),	FCC ID:
HCT-R-1406-F055	June 30, 2014	VoIP, Hotspot support	ZNFD213CJ



Operation Mode: 802.11 n_20 MHz BW

Transfer Rate: 6.5 Mbps

Operating Frequency 2437

Channel No. 06 Ch

Frequency	Reading	AN.+CL-AMP G	ANT. POL	Total	Limit	Margin	Measurement
[MHz]	dBuV	[dB]	[H/V]	[dBuV/m]	[dBuV/m]	[dB]	Type
4874	51.98	-3.93	V	48.05	73.98	25.93	PK
4874	37.88	-3.93	V	33.95	53.98	20.03	AV
7311	51.44	4.97	V	56.41	73.98	17.57	PK
7311	38.02	4.97	V	42.99	53.98	10.99	AV
4874	52.03	-3.93	Н	48.10	73.98	25.88	PK
4874	37.97	-3.93	Н	34.04	53.98	19.94	AV
7311	51.54	4.97	Н	56.51	73.98	17.47	PK
7311	38.11	4.97	Н	43.08	53.98	10.90	AV

Operation Mode: 802.11 n_40 MHz BW

Transfer Rate: 13.5 Mbps

Operating Frequency 2437

Channel No. 06 Ch

Frequency	Reading	AN.+CL-AMP G	ANT. POL	Total	Limit	Margin	Measurement
[MHz]	dBuV	[dB]	[H/V]	[dBuV/m]	[dBuV/m]	[dB]	Type
4874	51.51	-3.93	V	47.58	73.98	26.40	PK
4874	37.29	-3.93	V	33.36	53.98	20.62	AV
7311	51.19	4.97	V	56.16	73.98	17.82	PK
7311	37.82	4.97	V	42.79	53.98	11.19	AV
4874	51.65	-3.93	Н	47.72	73.98	26.26	PK
4874	37.68	-3.93	Н	33.75	53.98	20.23	AV
7311	51.33	4.97	Н	56.30	73.98	17.68	PK
7311	37.97	4.97	Н	42.94	53.98	11.04	AV

Notes:

- 1. Measuring frequencies from 1 GHz to the 10th harmonic of highest fundamental frequency.
- 2. Measurements above show only up to 6 maximum emissions noted, or would be lesser if no specific emissions from the EUT are recorded (ie: margin > 20 dB from the applicable limit) and considered that's already beyond the background noise floor.

FCC PT.15.247 TEST REPORT		FCC CERTIFICATION REPORT	www.hct.co.kr
Test Report No.	Date of Issue:	EUT Type: GSM/WCDMA Phone with Bluetooth4.0, WIFI802.11 b/g/n(2.4GHz_HT20&HT40),	FCC ID:
HCT-R-1406-F055	June 30, 2014	VoIP, Hotspot support	ZNFD213CJ



- 3. Radiated emissions measured in frequency above 1000MHz were made with an instrument using Peak detector mode and average detector mode of the emission shown in Actual FS column.
- 4. Total = Reading Value + Antenna Factor + Cable Loss Amp Gain
- 5. We have done 802.11b/g/n mode and all data rate. Worst data rate is the lowest data of each mode.
- 6. We have done x, y, z planes in EUT and horizontal and vertical polarization in detecting antenna.

FCC PT.15.247 TEST REPORT		FCC CERTIFICATION REPORT	www.hct.co.kr
Test Report No.	Date of Issue:	EUT Type: GSM/WCDMA Phone with Bluetooth4.0, WIFI802.11 b/g/n(2.4GHz_HT20&HT40),	FCC ID:
HCT-R-1406-F055	June 30, 2014	VoIP, Hotspot support	ZNFD213CJ



Operation Mode: 802.11 b

Transfer Rate: 1 Mbps

Operating Frequency 2462

Channel No. 11 Ch

Frequency	Reading	AN.+CL-AMP G	ANT. POL	Total	Limit	Margin	Measurement
[MHz]	dBuV	[dB]	[H/V]	[dBuV/m]	[dBuV/m]	[dB]	Type
4924	51.31	-3.75	V	47.56	73.98	26.42	PK
4924	37.32	-3.75	V	33.57	53.98	20.41	AV
7386	51.72	5.60	٧	57.32	73.98	16.66	PK
7386	38.34	5.60	V	43.94	53.98	10.04	AV
4924	50.94	-3.75	Н	47.19	73.98	26.79	PK
4924	37.12	-3.75	Н	33.37	53.98	20.61	AV
7386	51.56	5.60	Н	57.16	73.98	16.82	PK
7386	38.22	5.60	Н	43.82	53.98	10.16	AV

Operation Mode: 802.11 g

Transfer Rate: 6 Mbps

Operating Frequency 2462

Channel No. 11 Ch

Frequency	Reading	AN.+CL-AMP G	ANT. POL	Total	Limit	Margin	Measurement
[MHz]	dBuV	[dB]	[H/V]	[dBuV/m]	[dBuV/m]	[dB]	Type
4924	51.49	-3.75	V	47.74	73.98	26.24	PK
4924	37.45	-3.75	٧	33.70	53.98	20.28	AV
7386	51.88	5.60	V	57.48	73.98	16.50	PK
7386	37.96	5.60	V	43.56	53.98	10.42	AV
4924	51.72	-3.75	Н	47.97	73.98	26.01	PK
4924	37.54	-3.75	Н	33.79	53.98	20.19	AV
7386	52.25	5.60	Н	57.85	73.98	16.13	PK
7386	38.02	5.60	Н	43.62	53.98	10.36	AV

FCC PT.15.247 TEST REPORT		FCC CERTIFICATION REPORT	www.hct.co.kr
Test Report No.	Date of Issue:	EUT Type: GSM/WCDMA Phone with Bluetooth4.0, WIFI802.11 b/g/n(2.4GHz_HT20&HT40),	FCC ID:
HCT-R-1406-F055	June 30, 2014	VoIP, Hotspot support	ZNFD213CJ



Operation Mode: 802.11 n_20 MHz BW

Transfer Rate: 6.5 Mbps

Operating Frequency 2462

Channel No. 11 Ch

Frequency	Reading	AN.+CL-AMP G	ANT. POL	Total	Limit	Margin	Measurement
[MHz]	dBuV	[dB]	[H/V]	[dBuV/m]	[dBuV/m]	[dB]	Type
4924	51.22	-3.75	V	47.47	73.98	26.51	PK
4924	37.06	-3.75	V	33.31	53.98	20.67	AV
7386	52.45	5.60	V	58.05	73.98	15.93	PK
7386	38.02	5.60	V	43.62	53.98	10.36	AV
4924	50.97	-3.75	Н	47.22	73.98	26.76	PK
4924	37.14	-3.75	Н	33.39	53.98	20.59	AV
7386	52.34	5.60	Н	57.94	73.98	16.04	PK
7386	38.30	5.60	Н	43.90	53.98	10.08	AV

Operation Mode: 802.11 n_40 MHz BW

Transfer Rate: 13.5 Mbps

Operating Frequency 2452

Channel No. 09 Ch

Frequency	Reading	AN.+CL-AMP G	ANT. POL	Total	Limit	Margin	Measurement
[MHz]	dBuV	[dB]	[H/V]	[dBuV/m]	[dBuV/m]	[dB]	Type
4904	51.65	-3.70	V	47.95	73.98	26.03	PK
4904	37.69	-3.70	V	33.99	53.98	19.99	AV
7356	51.49	6.00	V	57.49	73.98	16.49	PK
7356	37.47	6.00	V	43.47	53.98	10.51	AV
4904	51.87	-3.70	Н	48.17	73.98	25.81	PK
4904	37.87	-3.70	Н	34.17	53.98	19.81	AV
7356	51.69	6.00	Н	57.69	73.98	16.29	PK
7356	37.94	6.00	Н	43.94	53.98	10.04	AV

Notes:

- 1. Measuring frequencies from 1 GHz to the 10th harmonic of highest fundamental frequency.
- 2. Measurements above show only up to 6 maximum emissions noted, or would be lesser if no specific emissions from the EUT are recorded (ie: margin > 20 dB from the applicable limit) and considered that's already beyond the background noise floor.

FCC PT.15.247 TEST REPORT		FCC CERTIFICATION REPORT	www.hct.co.kr
Test Report No.	Date of Issue:	EUT Type: GSM/WCDMA Phone with Bluetooth4.0, WIFI802.11 b/g/n(2.4GHz_HT20&HT40),	FCC ID:
HCT-R-1406-F055	June 30, 2014	VoIP, Hotspot support	ZNFD213CJ



- 3. Radiated emissions measured in frequency above 1000MHz were made with an instrument using Peak detector mode and average detector mode of the emission shown in Actual FS column.
- 4. Total = Reading Value + Antenna Factor + Cable Loss Amp Gain
- 5. We have done 802.11b/g/n mode and all data rate. Worst data rate is the lowest data of each mode.
- 6. We have done x, y, z planes in EUT and horizontal and vertical polarization in detecting antenna.

FCC PT.15.247 TEST REPORT		FCC CERTIFICATION REPORT		
Test Report No.	Date of Issue:	EUT Type: GSM/WCDMA Phone with Bluetooth4.0, WIFI802.11 b/g/n(2.4GHz_HT20&HT40),	FCC ID:	
HCT-R-1406-F055	June 30, 2014	VoIP, Hotspot support	ZNFD213CJ	

Page 5 8 of 68



8.6.2 RADIATED RESTRICTED BAND EDGES

Test Requirements and limit, §15.247(d) §15.205, §15.209

In any 100 kHz bandwidth outside the frequency band in which the spread spectrum is operating, the radio frequency power that is produced by the intentional radiator shall be at least 20 dB below that in the 100 kHz bandwidth within the band that contains the highest level of the desired power, based on either an RF conducted or a radiated measurement. Attenuation below the general limits specified in Section 15.209(a) is not required. In addition, radiated emissions which fall in the restricted bands, as defined in Section 15.205(a), must also comply with the radiated emission limits specified in section 15.209(a) (See section 15.205(c)).

Operation Mode: 802.11g

Transfer Rate: 6 Mbps

Operating Frequency 2412 MHz, 2462 MHz

Channel No. 01 Ch, 11 Ch

Frequency	Reading	AN.+CL	ANT. POL	Total	Limit	Margin	Measurement
[MHz]	dBuV	[dB]	[H/V]	[dBuV/m]	[dBuV/m]	[dB]	Туре
2390.0	30.34	33.90	Н	64.24	73.98	9.74	PK
2390.0	14.45	33.90	Н	48.35	53.98	5.63	AV
2390.0	28.00	33.90	V	61.90	73.98	12.08	PK
2390.0	13.56	33.90	V	47.46	53.98	6.52	AV
2483.5	27.72	33.99	Н	61.71	73.98	12.27	PK
2483.5	13.59	33.99	Н	47.58	53.98	6.40	AV
2483.5	26.85	33.99	V	60.84	73.98	13.14	PK
2483.5	13.02	33.99	V	47.01	53.98	6.97	AV

FCC PT.15.247 TEST REPORT		FCC CERTIFICATION REPORT	www.hct.co.kr
Test Report No.	Date of Issue:	EUT Type: GSM/WCDMA Phone with Bluetooth4.0, WIFI802.11 b/g/n(2.4GHz_HT20&HT40),	FCC ID:
HCT-R-1406-F055	June 30, 2014	VoIP, Hotspot support	ZNFD213CJ



Operation Mode: 802.11b

Transfer Rate: 1 Mbps

Operating Frequency 2412 MHz, 2462 MHz

Channel No. 01 Ch, 11 Ch

Frequency	Reading	AN.+CL	ANT. POL	Total	Limit	Margin	Measurement
[MHz]	dBuV	[dB]	[H/V]	[dBuV/m]	[dBuV/m]	[dB]	Туре
2390.0	25.38	33.90	Н	59.28	73.98	14.70	PK
2390.0	12.34	33.90	Н	46.24	53.98	7.74	AV
2390.0	24.28	33.90	V	58.18	73.98	15.80	PK
2390.0	11.96	33.90	V	45.86	53.98	8.12	AV
2483.5	25.09	33.99	Н	59.08	73.98	14.90	PK
2483.5	12.31	33.99	Н	46.30	53.98	7.68	AV
2483.5	24.68	33.99	V	58.67	73.98	15.31	PK
2483.5	12.02	33.99	V	46.01	53.98	7.97	AV

Operation Mode: 802.11n_20 MHz

Transfer Rate: 6.5 Mbps

Operating Frequency 2412 MHz, 2462 MHz

Channel No. 01 Ch, 11 Ch

Frequency	Reading	AN.+CL	ANT. POL	Total	Limit	Margin	Measurement
[MHz]	dBuV	[dB]	[H/V]	[dBuV/m]	[dBuV/m]	[dB]	Туре
2390.0	33.02	33.90	Н	66.92	73.98	7.06	PK
2390.0	15.42	33.90	Н	49.32	53.98	4.66	AV
2390.0	31.68	33.90	V	65.58	73.98	8.40	PK
2390.0	14.78	33.90	V	48.68	53.98	5.30	AV
2483.5	29.21	33.99	Н	63.20	73.98	10.78	PK
2483.5	13.60	33.99	Н	47.59	53.98	6.39	AV
2483.5	28.68	33.99	V	62.67	73.98	11.31	PK
2483.5	13.18	33.99	V	47.17	53.98	6.81	AV

FCC PT.15.247 TEST REPORT		FCC CERTIFICATION REPORT	www.hct.co.kr
Test Report No.	Date of Issue:	EUT Type: GSM/WCDMA Phone with Bluetooth4.0, WIFI802.11 b/g/n(2.4GHz_HT20&HT40),	FCC ID:
HCT-R-1406-F055	June 30, 2014	VoIP, Hotspot support	ZNFD213CJ



Operation Mode: 802.11n_40 MHz

Transfer Rate: 13.5 Mbps

Operating Frequency 2422 MHz, 2452 MHz

Channel No. 03 Ch, 09 Ch

Frequency	Reading	AN.+CL	ANT. POL	Total	Limit	Margin	Measurement
[MHz]	dBuV	[dB]	[H/V]	[dBuV/m]	[dBuV/m]	[dB]	Туре
2390.0	29.02	33.90	Н	62.92	73.98	11.06	PK
2390.0	14.06	33.90	Н	47.96	53.98	6.02	AV
2390.0	28.22	33.90	V	62.12	73.98	11.86	PK
2390.0	13.81	33.90	V	47.71	53.98	6.27	AV
2483.5	26.12	33.99	Н	60.11	73.98	13.87	PK
2483.5	13.20	33.99	Н	47.19	53.98	6.79	AV
2483.5	25.67	33.99	V	59.66	73.98	14.32	PK
2483.5	12.86	33.99	V	46.85	53.98	7.13	AV

Notes:

- 1. Total = Reading Value + Antenna Factor + Cable Loss
- 2. We have done 802.11b/g/n mode and all data rate. Worst data rate is the lowest data of each mode.
- 3. We have done x, y, z planes in EUT and horizontal and vertical polarization in detecting antenna.

FCC PT.15.247 TEST REPORT		FCC CERTIFICATION REPORT	www.hct.co.kr
Test Report No.	Date of Issue:	EUT Type: GSM/WCDMA Phone with Bluetooth4.0, WIFI802.11 b/g/n(2.4GHz_HT20&HT40),	FCC ID:
HCT-R-1406-F055	June 30, 2014	VoIP, Hotspot support	ZNFD213CJ



8.7 POWERLINE CONDUCTED EMISSIONS

Test Requirements and limit, §15.207

For an intentional radiator which is designed to be connected to the public utility (AC) power line, the radio frequency voltage that is conducted back onto the AC power line on any frequency or frequencies within the band 150 kHz to 30 MHz shall not exceed 250 microvolts (The limit decreases linearly with the logarithm of the frequency in the range 0.15 MHz to 0.50 MHz). The limits at specific frequency range is listed as follows:

Francisco Donno (MILIO)	Limits (dBμV)				
Frequency Range (MHz)	Quasi-peak	Average			
0.15 to 0.50	66 to 56	56 to 46			
0.50 to 5	56	46			
5 to 30	60	50			

Compliance with this provision shall be based on the measurement of the radio frequency voltage between each power line (LINE and NEUTRAL) and ground at the power terminals.

Test Configuration

See test photographs attached in Appendix 1 for the actual connections between EUT and support equipment.

TEST PROCEDURE

- 1. The EUT is placed on a wooden table 80 cm above the reference ground plane.
- 2. The EUT is connected via LISN to a test power supply.
- 3. The measurement results are obtained as described below:
- 4. Detectors Quasi Peak and Average Detector.
- 5. We are performed the AC Power Line Conducted Emission test for 11 Mbps, Ch.6 and 802.11b Because 802.11b mode is worst case.

FCC PT.15.247 TEST REPORT		FCC CERTIFICATION REPORT	www.hct.co.kr
Test Report No.	Date of Issue:	EUT Type: GSM/WCDMA Phone with Bluetooth4.0, WIFI802.11 b/g/n(2.4GHz_HT20&HT40),	FCC ID:
HCT-R-1406-F055	June 30, 2014	VoIP, Hotspot support	ZNFD213CJ



■ RESULT PLOTS

Conducted Emissions (Line 1)

1/2 EMI Auto Test(2)

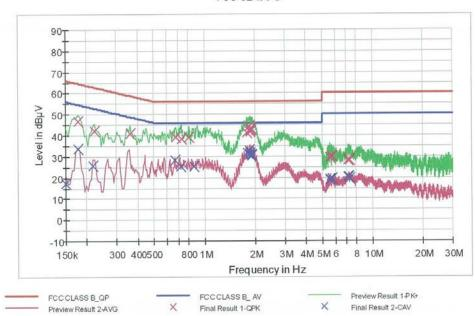
HCT TEST Report

Common Information

LG-D213cj LG

Manufacturer: Test Site: SHIELD ROOM Operating Conditions: WLAN 2.4GHz Operator Name: KH-SEO

FCC CLASS B



Final Result 1

Frequency (MHz)	QuasiPeak (dBµV)	Bandwidth (kHz)	Filter	Line	Corr. (dB)	Margin (dB)	Limit (dBµV)
0.177000	46.5	9.000	Off	L1	9.7	18.1	64.6
0.222000	42.2	9.000	Off	L1	9.7	20.5	62.7
0.361500	41.0	9.000	Off	L1	9.7	17.7	58.7
0.675500	39.1	9.000	Off	L1	9.7	16.9	56.0
0.729500	38.5	9.000	Off	L1	9.7	17.5	56.0
0.810500	39.2	9.000	Off	L1	9.7	16.8	56.0
1.791500	41.4	9.000	Off	L1	9.8	14.6	56.0
1.850000	44.0	9.000	Off	L1	9.8	12.0	56.0
1.863500	42.6	9.000	Off	L1	9.8	13.4	56.0
1.877000	41.7	9.000	Off	L1	9.8	14.3	56.0
1.886000	42.6	9.000	Off	L1	9.8	13.4	56.0
1.895000	43.3	9.000	Off	L1	9.8	12.7	56.0
5.549000	29.4	9.000	Off	L1	10.1	30.6	60.0
5.684000	30.0	9.000	Off	L1	10.2	30.0	60.0
5.729000	30.0	9.000	Off	L1	10.2	30.0	60.0
7.092500	28.4	9.000	Off	L1	10.3	31.6	60.0

9:44:31 6/23/2014

	FCC PT.15.247 TEST REPORT		FCC CERTIFICATION REPORT	www.hct.co.kr
	Test Report No.	Date of Issue:	EUT Type: GSM/WCDMA Phone with Bluetooth4.0, WIFI802.11 b/g/n(2.4GHz_HT20&HT40),	FCC ID:
L	HCT-R-1406-F055	June 30, 2014	VoIP, Hotspot support	ZNFD213CJ



EMI Auto Test(2)

2/2

Frequency (MHz)	QuasiPeak (dBµV)	Bandwidth (kHz)	Filter	Line	Corr. (dB)	Margin (dB)	Limit (dBµV)
7.214000	28.6	9.000	Off	L1	10.3	31.4	60.0
7.322000	28.4	9.000	Off	L1	10.3	31.6	60.0

Final Result 2

Frequency (MHz)	CAverage (dBµV)	Bandwidth (kHz)	Filter	Line	Corr. (dB)	Margin (dB)	Limit (dBµV)
0.150000	17.3	9.000	Off	L1	9.7	38.7	56.0
0.177000	33.5	9.000	Off	L1	9.7	21.1	54.6
0.217500	25.9	9.000	Off	L1	9.7	27.0	52.9
0.666500	28.3	9.000	Off	L1	9.7	17.7	46.0
0.725000	25.2	9.000	Off	L1	9.7	20.8	46.0
0.869000	25.1	9,000	Off	L1	9.7	20.9	46.0
1.818500	31.8	9.000	Off	L1	9.8	14.2	46.0
1.845500	33.0	9.000	Off	L1	9.8	13.0	46.0
1.863500	31.7	9.000	Off	L1	9.8	14.3	46.0
1.877000	30.9	9.000	Off	L1	9.8	15.1	46.0
1.908500	30.5	9.000	Off	L1	9.8	15.6	46.0
1.926500	30.6	9.000	Off	L1	9.8	15.4	46.0
5.549000	19.1	9.000	Off	L1	10.1	30.9	50.0
5.621000	19.2	9.000	Off	L1	10.1	30.8	50.0
5.729000	19.4	9.000	Off	L1	10.2	30.6	50.0
7.092500	20.4	9.000	Off	L1	10.3	29.6	50.0
7.214000	20.4	9.000	Off	L1	10.3	29.6	50.0
7.322000	19.5	9.000	Off	L1	10.3	30.5	50.0

6/23/2014 9:44:31

FCC PT.15.247 TEST REPORT		FCC CERTIFICATION REPORT			
Test Report No.	Date of Issue:	EUT Type: GSM/WCDMA Phone with Bluetooth4.0, WIFI802.11 b/g/n(2.4GHz_HT20&HT40),	FCC ID:		
HCT-R-1406-F055	June 30, 2014	VoIP, Hotspot support	ZNFD213CJ		



Conducted Emissions (Line 2)

1/2 EMI Auto Test(2)

HCT TEST Report

Common Information

EUT:

LG-D213cj

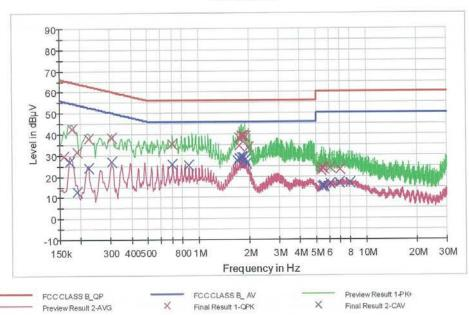
Manufacturer:

LG

Test Site: Operating Conditions:
Operator Name: SHIELD ROOM WLAN 2.4GHz

KH-SEO

FCC CLASS B



Final Result 1

Frequency (MHz)	QuasiPeak (dBµV)	Bandwidth (kHz)	Filter	Line	Corr. (dB)	Margin (dB)	Limit (dBµV)
0.159000	29.5	9.000	Off	N	9.7	36.0	65.5
0.177000	42.5	9.000	Off	N	9.7	22.1	64.6
0.190500	31.7	9.000	Off	N	9.7	32.3	64.0
0.222000	37.7	9.000	Off	N	9.7	25.0	62.7
0.307500	38.4	9.000	Off	N	9.7	21.6	60.0
0.702500	35.3	9.000	Off	N	9.7	20.7	56.0
1.746500	34.6	9.000	Off	N	9.8	21.4	56.0
1.755500	38.3	9.000	Off	N	9.8	17.7	56.0
1.800500	39.0	9.000	Off	N	9.8	17.0	56.0
1.845500	39.3	9.000	Off	N	9.8	16.7	56.0
1.890500	38.5	9.000	Off	N	9.8	17.5	56.0
1.980500	33.7	9.000	Off	N	9.9	22.3	56.0
5.364500	22.7	9.000	Off	N	10.1	37.3	60.0
5.400500	24.1	9.000	Off	N	10.1	35.9	60.0
5.535500	23.6	9.000	Off	N	10.1	36.4	60.0
5,580500	23.7	9.000	Off	N	10.1	36.3	60.0

9:52:33 6/23/2014

FCC PT.15.247 TEST REPORT		FCC CERTIFICATION REPORT	
Test Report No.	Date of Issue:	EUT Type: GSM/WCDMA Phone with Bluetooth4.0, WIFI802.11 b/g/n(2.4GHz_HT20&HT40),	FCC ID:
HCT-R-1406-F055	June 30, 2014	VoIP, Hotspot support	ZNFD213CJ



EMI Auto Test(2)

2/2

Frequency (MHz)	QuasiPeak (dBµV)	Bandwidth (kHz)	Filter	Line	Corr. (dB)	Margin (dB)	Limit (dBµV)
6.053000	24.0	9.000	Off	N	10.2	36.0	60.0
6.939500	23.1	9.000	Off	N	10.3	36.9	60.0

Final Result 2

Frequency (MHz)	CAverage (dBµV)	Bandwidth (kHz)	Filter	Line	Corr. (dB)	Margin (dB)	Limit (dBµV)
0.172500	27.0	9.000	Off	N	9.7	27.8	54.8
0.190500	12.9	9.000	Off	N	9.7	41.1	54.0
0.222000	24.0	9.000	Off	N	9.7	28.7	52.7
0.307500	27.1	9.000	Off	N	9.7	22.9	50.0
0.702500	25.7	9.000	Off	N	9.7	20.3	46.0
0.878000	25.3	9,000	Off	N	9.8	20.7	46.0
1.715000	27.5	9.000	Off	N	9.8	18.5	46.0
1,755500	28.8	9.000	Off	N	9.8	17.2	46.0
1.800500	29.1	9.000	Off	N	9.8	16.9	46.0
1.845500	29.0	9.000	Off	N	9.8	17.0	46.0
1.890500	27.8	9.000	Off	N	9.8	18.2	46.0
1.935500	26.0	9.000	Off	N	9.9	20.0	46.0
5.400500	15.2	9.000	Off	N	10.1	34.8	50.0
5.535500	15.4	9.000	Off	N	10.1	34.6	50.0
5.576000	15.7	9.000	Off	N	10.1	34.3	50.0
6.057500	16.3	9.000	Off	N	10.2	33.7	50.0
6.890000	16.9	9.000	Off	N	10.3	33.1	50.0
7.988000	16.8	9.000	Off	N	10.3	33.2	50.0

6/23/2014 9:52:33

FCC PT.15.247 TEST REPORT	FCC CERTIFICATION REPORT			
Test Report No.	Date of Issue:	EUT Type: GSM/WCDMA Phone with Bluetooth4.0, WIFI802.11 b/g/n(2.4GHz_HT20&HT40),	FCC ID:	
HCT-R-1406-F055	June 30, 2014	VoIP, Hotspot support	ZNFD213CJ	



9. LIST OF TEST EQUIPMENT

9.1 LIST OF TEST EQUIPMENT(Conducted Test)

Manufacturer	Model / Equipment	Calibration Date	Calibration Interval	Calibration Due	Serial No.
Rohde & Schwarz	ENV216/ LISN	01/29/2014	Annual	01/29/2015	100073
Agilent	E4440A/ Spectrum Analyzer	04/09/2014	Annual	04/09/2015	US45303008
Agilent	N9020A/ SIGNAL ANALYZER	05/23/2014	Annual	05/23/2015	MY51110063
Agilent	N1911A/Power Meter	01/24/2014	Annual	01/24/2015	MY45100523
Agilent	N1921A /POWER SENSOR	07/11/2013	Annual	07/11/2014	MY45241059
Hewlett Packard	11636B/Power Divider	10/22/2013	Annual	10/22/2014	11377
Agilent	87300B/Directional Coupler	12/18/2013	Annual	12/18/2014	3116A03621
Hewlett Packard	11667B / Power Splitter	01/27/2014	Annual	01/27/2015	10545
DIGITAL	EP-3010 /DC POWER SUPPLY	10/29/2013	Annual	10/29/2014	3110117
ITECH	IT6720 / DC POWER SUPPLY	11/05/2013	Annual	11/05/2014	0100021562870011 99
TESCOM	TC-3000C / BLUETOOTH TESTER	04/11/2014	Annual	04/11/2015	3000C000276
Rohde & Schwarz	CBT / BLUETOOTH TESTER	05/07/2014	Annual	05/07/2015	100422
Agilent	8493C / Attenuator(10 dB)	07/24/2013	Annual	07/24/2014	76649
WEINSCHEL	2-3 / Attenuator(3 dB)	10/28/2013	Annual	10/28/2014	BR0617

FCC PT.15.247 TEST REPORT		FCC CERTIFICATION REPORT		
Test Report No.	Date of Issue:	EUT Type: GSM/WCDMA Phone with Bluetooth4.0, WIFI802.11 b/g/n(2.4GHz_HT20&HT40),	FCC ID:	
HCT-R-1406-F055	June 30, 2014	VoIP, Hotspot support	ZNFD213CJ	



9.2 LIST OF TEST EQUIPMENT(Radiated Test)

Manufacturer	Model / Equipment	Calibration Date	Calibration Interval	Calibration Due	Serial No.
Cabusambaals	VIII D 0400/TDII 00 Antonno				0150
Schwarzbeck	VULB 9160/ TRILOG Antenna	12/17/2012	Biennial	12/17/2014	3150
Rohde & Schwarz	ESCI / EMI TEST RECEIVER	01/24/2014	Annual	01/24/2015	100584
HD	MA240/ Antenna Position Tower	N/A	N/A	N/A	556
EMCO	1050/ Turn Table	N/A	N/A	N/A	114
HD GmbH	HD 100/ Controller	N/A	N/A	N/A	13
HD GmbH	KMS 560/ SlideBar	N/A	N/A	N/A	12
Rohde & Schwarz	SCU-18/ Signal Conditioning Unit	09/10/2013	Annual	09/10/2014	10094
CERNEX	CBL18265035 / POWER AMP	07/24/2013	Annual	07/24/2014	22966
CERNEX	CBL26405040 / POWER AMP	04/04/2014	Annual	04/04/2015	19660
Schwarzbeck	BBHA 9120D/ Horn Antenna	07/05/2013	Biennial	07/05/2015	1151
0.1	BBHA9170 / Horn Antenna(15 GHz ~ 40	10/00/0010	6	10/00/0014	DDUA0470404
Schwarzbeck	GHz)	10/30/2012	Biennial	10/30/2014	BBHA9170124
Rohde & Schwarz	FSP / Spectrum Analyzer	01/24/2014	Annual	01/24/2015	839117/011
Wainwright	MUITO 0/400 40FF / Ulimb Door Filher	00/00/0044	Ammunal	00/00/0015	FC
Instrument	WHF3.0/18G-10EF / High Pass Filter	02/03/2014	Annual	02/03/2015	F6
Wainwright	MUINIVO 0/00 FO CCC / Uirda Daga Filhar	04/00/0044	Ammunal	04/00/0015	
Instrument	WHNX6.0/26.5G-6SS / High Pass Filter	04/09/2014	Annual	04/09/2015	1
Wainwright	MUNIXZ 0/40C 0CC / High Doop Filter	04/04/0014	Ammunal	04/04/0015	00
Instrument	WHNX7.0/18G-8SS / High Pass Filter	04/04/2014	Annual	04/04/2015	29
Wainwright	WRCJ2400/2483.5-2370/2520-60/14SS	00/04/0014	Ammunal	00/17/0015	
Instrument	/ Band Reject Filter	06/24/2014	Annual	06/17/2015	1
TESCOM	TC-3000C / BLUETOOTH TESTER	04/11/2014	Annual	04/11/2015	3000C000276
Rohde & Schwarz	CBT / BLUETOOTH TESTER	05/07/2014	Annual	05/07/2015	100422
Rohde & Schwarz	LOOP ANTENNA	08/14/2012	Biennial	08/14/2014	100179
CERNEX	CBL06185030 / POWER AMP	07/24/2013	Annual	07/24/2014	22965
CERNEX	CBLU1183540 / POWER AMP	07/24/2013	Annual	07/24/2014	22964

FCC PT.15.247 TEST REPORT	FCC CERTIFICATION REPORT		www.hct.co.kr
Test Report No.	Date of Issue:	EUT Type: GSM/WCDMA Phone with Bluetooth4.0, WIFI802.11 b/g/n(2.4GHz_HT20&HT40),	FCC ID:
HCT-R-1406-F055	June 30, 2014	VoIP, Hotspot support	ZNFD213CJ