13. TEST SETUP PHOTOGRAPHS

FCC ID: ZNFC395		HAC (T-COIL) TEST REPORT	🕕 LG	Reviewed by: Quality Manager
Filename:	Test Dates:	EUT Type:		Page 37 of 39
0Y1112202187.ZNF	12/21/2011	Portable Handset		
© 2012 PCTEST Engineering Laboratory, Inc.				REV 7.0U




Figure 13-1 Test Setup for Wireless Device


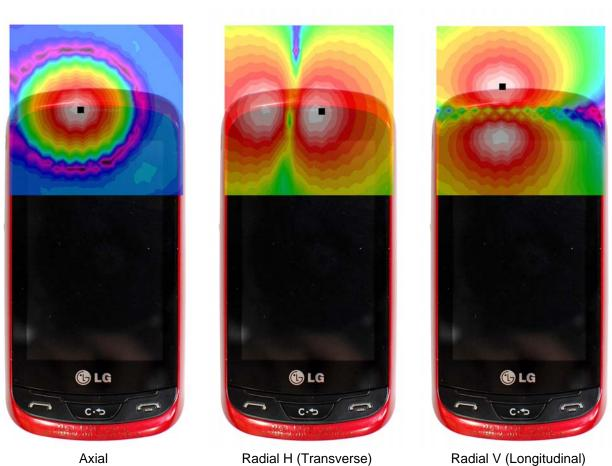


Figure 13-2 Test Setup for Wireless Device

FCC ID: ZNFC395		HAC (T-COIL) TEST REPORT	🕕 LG	Reviewed by: Quality Manager	
Filename:	Test Dates:	EUT Type:		Page 38 of 39	
0Y1112202187.ZNF	12/21/2011	Portable Handset			
© 2012 PCTEST Engineering Laboratory Inc.				REV 7 0U	

© 2012 PCTEST Engineering Laboratory, Inc.



Axial

Radial H (Transverse) F Figure 13-3 T-Coil Scan Overlay Magnetic Field Distributions

Note: Final measurement locations are indicated by a cursor on the contour plots.

FCC ID: ZNFC395		HAC (T-COIL) TEST REPORT	🕒 LG	Reviewed by: Quality Manager
Filename:	Test Dates:	EUT Type:		Page 39 of 39
0Y1112202187.ZNF	12/21/2011	Portable Handset		
© 2012 PCTEST Engineering Laboratory, Inc.				REV 7.0U