## 13. TEST SETUP PHOTOGRAPHS

FCC ID: ZNFAS695	PCTEST*	HAC (T-COIL) TEST REPORT	<b>L</b> G	Reviewed by: Quality Manager
Filename:	Test Dates:	EUT Type:		Page 36 of 38
0Y1203090283 7NF	March 12-13, 2012	Portable Handset		Fage 30 01 30




Figure 13-1 Test Setup for Wireless Device





Figure 13-2 Test Setup for Wireless Device

FCC ID: ZNFAS695	PCTEST	HAC (T-COIL) TEST REPORT	<b>(</b> LG	Reviewed by: Quality Manager	
Filename:	Test Dates:	EUT Type:		Page 37 of 38	
0Y1203090283.ZNF	March 12-13, 2012	Portable Handset			



Radial H (Transverse) R
Figure 13-3
T-Coil Scan Overlay Magnetic Field Distributions

Note: Final measurement locations are indicated by a cursor on the contour plots.

FCC ID: ZNFAS695	PCTEST	HAC (T-COIL) TEST REPORT	<b>(</b> LG	Reviewed by: Quality Manager	
Filename:	Test Dates:	EUT Type:		Page 38 of 38	
0Y1203090283.ZNF	March 12-13, 2012	Portable Handset			