# **FCC RF Test Report**

APPLICANT : Fibocom Wireless Inc.

EQUIPMENT : 5G Module
BRAND NAME : Fibocom
MODEL NAME : FM350-GL

FCC ID : ZMOFM350GL

STANDARD : 47 CFR Part 2, and 90(S)

CLASSIFICATION : PCS Licensed Transmitter (PCB)

The product was received on Mar. 08, 2021 and completely tested on Mar. 20, 2021. We, Sporton International (Shenzhen) Inc., would like to declare that the tested sample has been evaluated in accordance with the procedures given in ANSI C63.26-2015 and shown compliance with the applicable technical standards.

The test results in this report apply exclusively to the tested model / sample. Without written approval of Sporton International (Shenzhen) Inc., the test report shall not be reproduced except in full.

Reviewed by: Derreck Chen / Supervisor

Frie Shih

Donale Chen

Approved by: Eric Shih / Manager

Sporton International (ShenZhen) Inc.

1/F, 2/F, Bldg 5, Shiling Industrial Zone, Xinwei Village, Xili, Nanshan, Shenzhen, 518055
People's Republic of China

Sporton International (ShenZhen) Inc.

TEL: 86-755-8637-9589 FAX: 86-755-8637-9595 FCC ID: ZMOFM350GL Page Number : 1 of 13
Report Issued Date : Apr. 28, 2021
Report Version : Rev. 01

**Report No.: FW130810** 

### **TABLE OF CONTENTS**

RE	VISIO	N HISTORY	3
SL	IMMAF	RY OF TEST RESULT	4
1	GEN	ERAL DESCRIPTION	5
	1.1	Applicant	5
	1.2	Manufacturer	5
	1.3	Feature of Equipment Under Test	5
	1.4	Product Specification of Equipment Under Test	5
	1.5	Modification of EUT	6
	1.6	Testing Site	6
	1.7	Test Software	6
	1.8	Applied Standards	6
2	TEST	CONFIGURATION OF EQUIPMENT UNDER TEST	7
	2.1	Test Mode	7
	2.2	Connection Diagram of Test System	
	2.3	Support Unit used in test configuration and system	
	2.4	Frequency List of Low/Middle/High Channels	
3	TEST	「RESULT	10
	3.1	Field Strength of Spurious Radiation Measurement	10
4	LIST	OF MEASURING EQUIPMENT	12
5	UNC	ERTAINTY OF EVALUATION	13
Α	PPEN	DIX A. TEST RESULTS OF RADIATED TEST	
۸ ٦	DEND	IV P. SETUD BUOTOCD ABUS	
Ar	LEIND	IX B. SETUP PHOTOGRAPHS	

TEL: 86-755-8637-9589 FAX: 86-755-8637-9595 FCC ID: ZMOFM350GL Page Number : 2 of 13
Report Issued Date : Apr. 28, 2021
Report Version : Rev. 01

Report Template No.: BU5-FWLTE Version 2.0

## **REVISION HISTORY**

REPORT NO.	VERSION	DESCRIPTION	ISSUED DATE
FW130810	Rev. 01	Initial issue of report	Apr. 28, 2021

TEL: 86-755-8637-9589 FAX: 86-755-8637-9595 FCC ID: ZMOFM350GL Page Number : 3 of 13
Report Issued Date : Apr. 28, 2021
Report Version : Rev. 01

Report Template No.: BU5-FWLTE Version 2.0

### **SUMMARY OF TEST RESULT**

Report Section	FCC Rule	Description	Limit	Result	Remark
3.1	§2.1053 §90.691	Field Strength of Spurious Radiation	< 43+10log <sub>10</sub> (P[Watts])	PASS	Under limit 49.86 dB at 3259.000 MHz

#### **Declaration of Conformity:**

The test results with all measurement uncertainty excluded are presented in accordance with the regulation limits or requirements declared by manufacturers.

#### **Comments and Explanations:**

The declared of product specification for EUT presented in the report are provided by the manufacturer, and the manufacturer takes all the responsibilities for the accuracy of product specification.

Sporton International (ShenZhen) Inc.

TEL: 86-755-8637-9589 FAX: 86-755-8637-9595 FCC ID: ZMOFM350GL Page Number : 4 of 13
Report Issued Date : Apr. 28, 2021
Report Version : Rev. 01

**Report No.: FW130810** 

### 1 General Description

### 1.1 Applicant

#### Fibocom Wireless Inc.

1101, Tower A, Building 6, Shenzhen International Innovation Valley, Dashi 1st Rd, Nanshan, Shenzhen, China

#### 1.2 Manufacturer

#### Fibocom Wireless Inc.

1101, Tower A, Building 6, Shenzhen International Innovation Valley, Dashi 1st Rd, Nanshan, Shenzhen, China

### 1.3 Feature of Equipment Under Test

	Product Feature
Equipment	5G Module
Brand Name	Fibocom
Model Name	FM350-GL
FCC ID	ZMOFM350GL
EUT supports Radios application	WCDMA/LTE/5G NR
EOT Supports Radios application	GNSS
IMEI Code	Radiation: 882146050002276
HW Version	V1.0.6
SW Version	81600.0000.00.09.03.03
EUT Stage	Identical Prototype

#### Remark:

- 1. The above EUT's information was declared by manufacturer. Please refer to the specifications or user's manual for more detailed description.
- 2. This is a variant report for FM350-GL. The change note could be referred to the product equality declaration which is exhibit separately. Based on the similarity between current and previous project, only the related test cases from original test report (Sporton Report Number FW051802) were verified for the differences.

### 1.4 Product Specification of Equipment Under Test

Product Specification subjective to this standard								
Tx Frequency	814 ~ 824 MHz							
Rx Frequency	859 ~ 869 MHz							
Bandwidth	1.4MHz / 3MHz / 5MHz / 10MHz / 15MHz							
Type of Modulation	QPSK / 16QAM / 64QAM / 256QAM							

Sporton International (ShenZhen) Inc.

TEL: 86-755-8637-9589 FAX: 86-755-8637-9595 FCC ID: ZMOFM350GL Page Number : 5 of 13
Report Issued Date : Apr. 28, 2021
Report Version : Rev. 01

**Report No.: FW130810** 

#### 1.5 Modification of EUT

No modifications are made to the EUT during all test items.

### 1.6 Testing Site

Sporton International (Shenzhen) Inc. is accredited to ISO/IEC 17025:2017 by American Association for Laboratory Accreditation with Certificate Number 5145.01.

Test Firm	Sporton International (Shenzhen) Inc.							
Test Site Location	101, 1st Floor, Block B, Building 1, No. 2, Tengfeng 4th Road, Fenghuang Community, Fuyong Street, Baoan District, Shenzhen City Guangdong Province China 518103 TEL: +86-755-33202398							
Test Site No.	Sporton Site No.	FCC Designation No.	FCC Test Firm Registration No.					
	03CH03-SZ	CN1256	421272					

### 1.7 Test Software

Item	Site	Manufacturer	Name	Version	
1.	03CH03-SZ	AUDIX	E3	6.2009-8-24	

### 1.8 Applied Standards

According to the specifications of the manufacturer, the EUT must comply with the requirements of the following standards:

- 47 CFR Part 2, 90(S)
- ANSI C63.26-2015
- FCC KDB 971168 D01 Power Meas. License Digital Systems v03r01
- FCC KDB 971168 D02 Misc Rev Approv License Devices v02r01

**Remark:** All test items were verified and recorded according to the standards and without any deviation during the test.

**Sporton International (ShenZhen) Inc.** TEL: 86-755-8637-9589

FAX: 86-755-8637-9595 FCC ID: ZMOFM350GL Page Number : 6 of 13
Report Issued Date : Apr. 28, 2021
Report Version : Rev. 01

**Report No.: FW130810** 

# 2 Test Configuration of Equipment Under Test

### 2.1 Test Mode

During all testing, EUT is in link mode with base station emulator at maximum power level. The spurious emission measurements were carried out in semi-anechoic chamber with 3-meter test range, and EUT is rotated on three test planes to find out the worst emission.

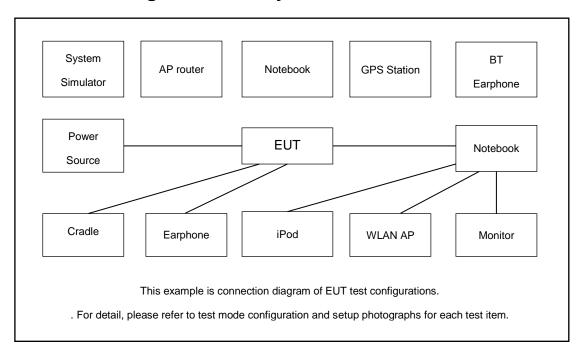
Frequency range investigated for radiated emission is 30 MHz to 9000 MHz.

T	Don't		Bandwidth (MHz)			Modulation			RB#			Test Channel					
Test Items	Band	1.4	3	5	10	15	20	QPS K	16 QAM	64 QAM	256 QAM	1	Half	Full	L	М	Н
Radiated Spurious Emission	26			>	v	v		v				٧			v	v	٧
Note	2. The 3. For (QF	e mark modul PSK/16	"-" m ation QAM	eans of 29 /64C	that t 56QAI (AM),	his ba M, the theref	indwidt maxin ore, ac	th is not a num pow ccording	to engine	QAM is lov	ver than otl					1	•

TEL: 86-755-8637-9589 FAX: 86-755-8637-9595 FCC ID: ZMOFM350GL Page Number : 7 of 13
Report Issued Date : Apr. 28, 2021
Report Version : Rev. 01

Report Template No.: BU5-FWLTE Version 2.0

### 2.2 Connection Diagram of Test System



### 2.3 Support Unit used in test configuration and system

Item Equipment		Equipment	Trade Name	Model No.	FCC ID	Data Cable	Power Cord
	1.	System Simulator	Anritsu	MT8820C	N/A	N/A	Unshielded, 1.8 m
	2.	Test jig	N/A	N/A	N/A	N/A	N/A

TEL: 86-755-8637-9589 FAX: 86-755-8637-9595 FCC ID: ZMOFM350GL Page Number : 8 of 13
Report Issued Date : Apr. 28, 2021
Report Version : Rev. 01

Report Template No.: BU5-FWLTE Version 2.0

# 2.4 Frequency List of Low/Middle/High Channels

	LTE Band 26 Channel and Frequency List								
BW [MHz]	Channel/Frequency(MHz)	Lowest	Middle	Highest					
15	Channel	26765	-	-					
15	Frequency	821.5	-	-					
40	Channel	-	26740	-					
10	Frequency	-	819	-					
5	Channel	26715	26740	26765					
5	Frequency	816.5	819	821.5					
3	Channel	26705	26740	26775					
3	Frequency	815.5	819	822.5					
1.4	Channel	26697	26740	26783					
1.4	Frequency	814.7	819	823.3					

TEL: 86-755-8637-9589 FAX: 86-755-8637-9595 FCC ID: ZMOFM350GL Page Number : 9 of 13
Report Issued Date : Apr. 28, 2021
Report Version : Rev. 01

Report Template No.: BU5-FWLTE Version 2.0

### 3 Test Result

### 3.1 Field Strength of Spurious Radiation Measurement

### .1.1 Description of Field Strength of Spurious Radiated Measurement

The radiated spurious emission was measured by substitution method according to ANSI/TIA-603-E. The power of any emission FCC Part 90.691 on any frequency removed from the assigned frequency by more than 250 percent of the authorized bandwidth at least 43 + 10 log (P) dB. The spectrum is scanned from 30 MHz up to a frequency including its 10th harmonic.

The power of any emission outside of the authorized operating frequency ranges must be attenuated below the transmitter power (P) by a factor of at least 43+10log<sub>10</sub>(P[Watts]) dB. The spectrum is scanned from 30 MHz up to a frequency including its 10th harmonic.

### 3.1.2 Measuring Instruments

The measuring equipment is listed in the section 4 of this test report.

#### 3.1.3 Test Procedures

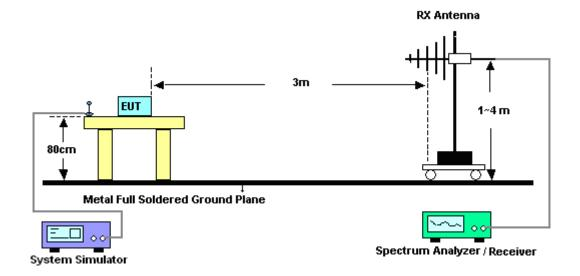
- The EUT was placed on a turntable with 0.8 meter for frequency below 1GHz and 1.5 meter for frequency above 1GHz respectively above ground.
- 2. The EUT was set 3 meters from the receiving antenna, which was mounted on the antenna tower.
- 3. The table was rotated 360 degrees to determine the position of the highest spurious emission.
- 4. The height of the receiving antenna is varied between one meter and four meters to search the maximum spurious emission for both horizontal and vertical polarizations.
- 5. Make the measurement with the spectrum analyzer's RBW = 1MHz, VBW = 3MHz, Sweep = 500ms, Taking the record of maximum spurious emission.
- 6. A horn antenna was substituted in place of the EUT and was driven by a signal generator.
- 7. Tune the output power of signal generator to the same emission level with EUT maximum spurious emission.
- 8. Taking the record of output power at antenna port.
- 9. Repeat step 7 to step 8 for another polarization.
- 10. EIRP (dBm) = S.G. Power Tx Cable Loss + Tx Antenna Gain
- 11. ERP (dBm) = EIRP 2.15
- 12. The RF fundamental frequency should be excluded against the limit line in the operating frequency band.
- 13. The limit line is derived from 43 + 10log(P) dB below the transmitter power P(Watts)

**Report No.: FW130810** 

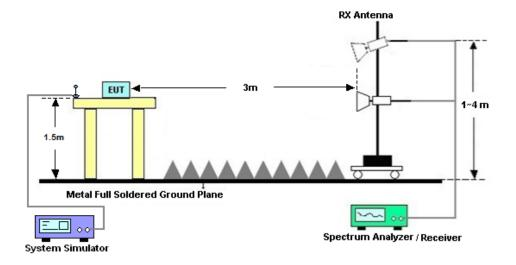
Report Version : Rev. 01

#### 3.1.4 Test Setup

#### For radiated test from 30MHz to 1GHz



#### For radiated test above 1GHz



### 3.1.5 Test Result of Field Strength of Spurious Radiated

Please refer to Appendix A.

TEL: 86-755-8637-9589 FAX: 86-755-8637-9595 FCC ID: ZMOFM350GL Page Number : 11 of 13
Report Issued Date : Apr. 28, 2021
Report Version : Rev. 01

Report Template No.: BU5-FWLTE Version 2.0

# 4 List of Measuring Equipment

Instrument	Manufacturer	Model No.	Serial No.	Characteristics	Calibration Date	Test Date	Due Date	Remark
EXA Spectrum Anaiyzer	KEYSIGHT	N9010A	MY5515024 6	10Hz~44GHz;	Apr. 17, 2020	Mar. 20, 2021	Apr. 16, 2021	Radiation (03CH03-SZ)
Bilog Antenna	TeseQ	CBL6112D	35408	30MHz-2GHz	Jun. 22, 2020	Mar. 20, 2021	Jun. 21, 2021	Radiation (03CH03-SZ)
Double Ridge Horn Antenna	SCHWARZBE CK			1GHz~18GHz	Apr. 30, 2020	Mar. 20, 2021	Apr. 29, 2021	Radiation (03CH03-SZ)
Amplifier	Burgeon	BPA-530	102210	0.01Hz ~3000MHz	Oct. 17, 2020	Mar. 20, 2021	Oct. 16, 2021	Radiation (03CH03-SZ)
HF Amplifier	MITEQ	TTA1840-35 -HG	1871923	18GHz~40GHz	Jul. 21, 2020	Mar. 20, 2021	Jul. 20, 2021	Radiation (03CH03-SZ)
SHF-EHF Horn	com-power	AH-840	101071	18Ghz-40GHz	Apr. 23, 2020	Mar. 20, 2021	Apr. 22, 2021	Radiation (03CH03-SZ)
Amplifier	Agilent Technologies	83017A	MY3950130 2	500MHz~26.5G Hz	Dec. 25, 2020	Mar. 20, 2021	Dec. 24, 2021	Radiation (03CH03-SZ)
AC Power Source	Chroma	61601	6160100019 85	N/A	NCR	Mar. 20, 2021	NCR	Radiation (03CH03-SZ)
Turn Table	EM	EM1000	N/A	0~360 degree	NCR	Mar. 20, 2021	NCR	Radiation (03CH03-SZ)
Antenna Mast	EM	EM1000	N/A	1 m~4 m	NCR	Mar. 20, 2021	NCR	Radiation (03CH03-SZ)

NCR: No Calibration Required

Sporton International (ShenZhen) Inc.

TEL: 86-755-8637-9589 FAX: 86-755-8637-9595 FCC ID: ZMOFM350GL Page Number : 12 of 13
Report Issued Date : Apr. 28, 2021
Report Version : Rev. 01

Report Template No.: BU5-FWLTE Version 2.0

### 5 Uncertainty of Evaluation

The measurement uncertainties shown below were calculated in accordance with the requirements of ANSI 63.26-2015. All the measurement uncertainty value were shown with a coverage K=2 to indicate 95% level of confidence. The measurement data show herein meets or exceeds the CISPR measurement uncertainty values specified in CISPR 16-4-2 and can be compared directly to specified limit to determine compliance.

#### Uncertainty of Radiated Emission Measurement (30 MHz ~ 1000 MHz)

Measuring Uncertainty for a Level of	3 04B
Confidence of 95% (U = 2Uc(y))	3.0dB

#### Uncertainty of Radiated Emission Measurement (1 GHz ~ 18 GHz)

Measuring Uncertainty for a Level of	3.6dB
Confidence of 95% (U = 2Uc(y))	3.0dB

#### Uncertainty of Radiated Emission Measurement (18 GHz ~ 40 GHz)

	<del>-</del>	
Me	easuring Uncertainty for a Level of	3.8dB
	Confidence of 95% (U = $2Uc(y)$ )	3.0UD

Sporton International (ShenZhen) Inc.

TEL: 86-755-8637-9589 FAX: 86-755-8637-9595 FCC ID: ZMOFM350GL Page Number : 13 of 13
Report Issued Date : Apr. 28, 2021
Report Version : Rev. 01

Report Template No.: BU5-FWLTE Version 2.0

# **Appendix A. Test Results of Radiated Test**

# **Radiated Spurious Emission**

LTE Band 26 / 5MHz / QPSK									
Channel	Frequency ( MHz )	ERP (dBm)	Limit ( dBm )	Over Limit ( dB )	SPA Reading (dBm)	S.G. Power ( dBm )	TX Cable loss ( dB )	TX Antenna Gain (dBi)	Polarization (H/V)
	1628.5	-67.20	-13	-54.20	-73.53	-70.43	3.98	9.36	Н
	2442.75	-64.83	-13	-51.83	-75.25	-68.38	4.85	10.55	Н
Lowoot	3257	-63.54	-13	-50.54	-76.28	-68.47	5.50	12.58	Н
Lowest	1628.5	-67.06	-13	-54.06	-73.43	-70.29	3.98	9.36	V
	2442.75	-65.03	-13	-52.03	-75.84	-68.58	4.85	10.55	V
	3257	-63.14	-13	-50.14	-76.40	-68.07	5.50	12.58	V
	1633.5	-67.38	-13	-54.38	-73.69	-70.63	4.00	9.40	Н
	2450.25	-64.60	-13	-51.60	-75.00	-68.17	4.88	10.60	Н
Middle	3267	-63.87	-13	-50.87	-76.53	-68.80	5.52	12.60	Н
Middle	1633.5	-67.04	-13	-54.04	-73.35	-70.29	4.00	9.40	V
	2450.25	-64.33	-13	-51.33	-75.11	-67.90	4.88	10.60	V
	3267	-63.43	-13	-50.43	-76.59	-68.36	5.52	12.60	V
	1638.5	-67.33	-13	-54.33	-73.62	-70.50	4.10	9.42	Н
Highest	2457.75	-65.00	-13	-52.00	-75.38	-68.58	4.90	10.63	Н
	3277	-63.49	-13	-50.49	-76.07	-68.41	5.55	12.62	Н
	1638.5	-67.53	-13	-54.53	-73.79	-70.70	4.10	9.42	V
	2457.75	-64.50	-13	-51.50	-75.25	-68.08	4.90	10.63	V
	3277	-63.31	-13	-50.31	-76.38	-68.23	5.55	12.62	V

Remark: Spurious emissions within 30-1000MHz were found more than 20dB below limit line.

Sporton International (ShenZhen) Inc.

TEL: 86-755-8637-9589 FAX: 86-755-8637-9595 FCC ID: ZMOFM350GL Page Number : A1 of A2
Report Issued Date : Apr. 28, 2021
Report Version : Rev. 01

LTE Band 26 / 10MHz / QPSK									
Channel	Frequency (MHz)	ERP (dBm)	Limit ( dBm )	Over Limit ( dB )	SPA Reading (dBm)	S.G. Power ( dBm )	TX Cable loss ( dB )	TX Antenna Gain (dBi)	Polarization (H/V)
Middle	1629	-66.96	-13	-53.96	-73.28	-70.21	4.00	9.40	Н
	2443.5	-65.12	-13	-52.12	-75.54	-68.69	4.88	10.60	Н
	3258	-63.89	-13	-50.89	-76.62	-68.82	5.52	12.60	Н
	1629	-67.27	-13	-54.27	-73.63	-70.52	4.00	9.40	V
	2443.5	-64.67	-13	-51.67	-75.47	-68.24	4.88	10.60	V
	3258	-63.37	-13	-50.37	-76.62	-68.30	5.52	12.60	V

Remark: Spurious emissions within 30-1000MHz were found more than 20dB below limit line.

LTE Band 26 / 15MHz / QPSK									
Channel	Frequency (MHz)	ERP (dBm)	Limit ( dBm )	Over Limit ( dB )	SPA Reading (dBm)	S.G. Power ( dBm )	TX Cable loss ( dB )	TX Antenna Gain (dBi)	Polarization (H/V)
Lowest	1629.5	-67.15	-13	-54.15	-73.47	-70.38	3.98	9.36	Н
	2444.25	-65.03	-13	-52.03	-75.45	-68.58	4.85	10.55	Н
	3259	-63.69	-13	-50.69	-76.42	-68.62	5.50	12.58	Н
	1629.5	-67.25	-13	-54.25	-73.60	-70.48	3.98	9.36	V
	2444.25	-64.62	-13	-51.62	-75.42	-68.17	4.85	10.55	V
	3259	-62.86	-13	-49.86	-76.10	-67.79	5.50	12.58	V

Remark: Spurious emissions within 30-1000MHz were found more than 20dB below limit line.

TEL: 86-755-8637-9589 FAX: 86-755-8637-9595 FCC ID: ZMOFM350GL Page Number : A2 of A2
Report Issued Date : Apr. 28, 2021
Report Version : Rev. 01