
## TEST SETUP PHOTOGRAPHS & EUT PHOTOGRAPHS Test Setup Photographs LEFT-CHECK TOUCH



LEFT-TILT 15<sup>0</sup>



## RIGHT-CHECK TOUCH



RIGHT-TILT 15<sup>0</sup>




Body Back 10mm



Body Front 10mm





Edge 2(Right)






Edge 4(Left)



# DEPTH OF THE LIQUID IN THE PHANTOM-ZOOM IN

Note : The position used in the measurement were according to IEEE 1528-2003





TOP VIEW OF EUT



#### BOTTOM VIEW OF EUT



FRONT VIEW OF EUT





LEFT VIEW OF EUT




**RIGHT VIEW OF EUT** 




OPEN VIEW OF EUT-1






**OPEN VIEW OF EUT-3** 





**INTERNAL VIEW OF EUT-2** 





### INTERNAL VIEW OF EUT-3