



RADIATED RF MEASUREMENT SETUP

BELOW 1GHz





1-18Gz
















18-40GHz



BELOW 30MHz







AC POWER-LINE CONDUCTED EMISSION SETUP



